Maine Weekly Influenza Surveillance Report

March 26, 2008

Synopsis

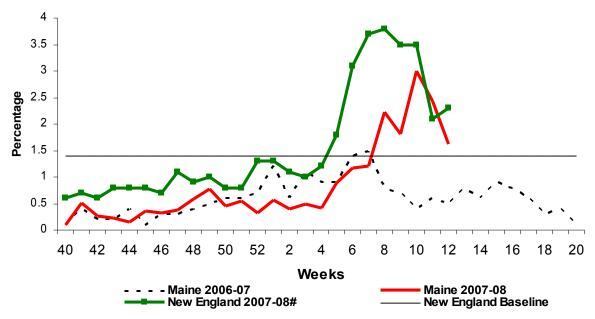
During the week ending March 22, 2008 (MMWR week 12)*, Maine reported widespread influenza activity. Five outbreaks in long term care facilities were reported during week 12 and the <u>number of positive laboratory tests remained elevated</u>.

Moderate Disease Surveillance

Outpatient influenza-like illness (ILI)

During the week ending March 22, 2008 (week 12), 1.6% of outpatient visits reported by eleven Maine Sentinel Providers were for influenza-like illness (ILI), defined as fever ($\geq 100^{\circ} \text{ F} / \geq 37.8^{\circ}$ C) and cough or sore throat in the absence of a known cause. In the New England States, 2.3% of outpatient visits were attributed to influenza-like illness during week 12.

Outpatient Visits for Influenza-like Illness -- Maine, 2006-08



New England is defined as Connecticut, Maine, Massachusetts, New Hampshire, Rhode Island, and Vermont.

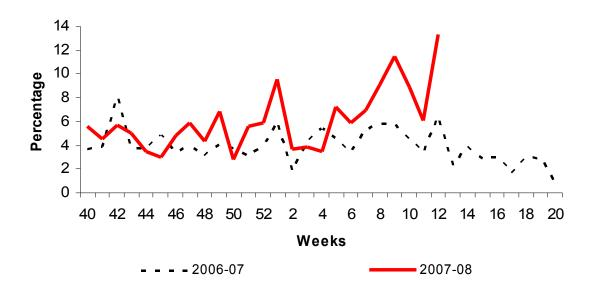
Severe Disease Surveillance

Hospital inpatients

During the week ending March 22, 2008 (week 12), 13.3% of hospital admissions reported by two hospitals were attributable to pneumonia or influenza. This is an increase from week 11 when 6.1% of hospital admissions were attributable to pneumonia and influenza.

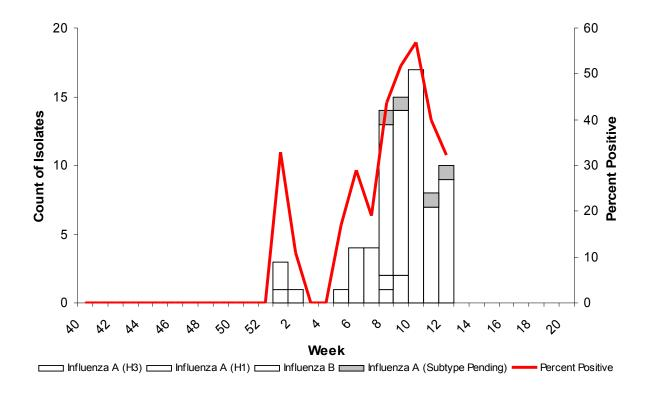
Hospital Admissions Due to Pneumonia or Influenza -- Maine, 2006-08

^{*} At time of publication, reporting may be incomplete. Numbers presented here may change as more reports are received.



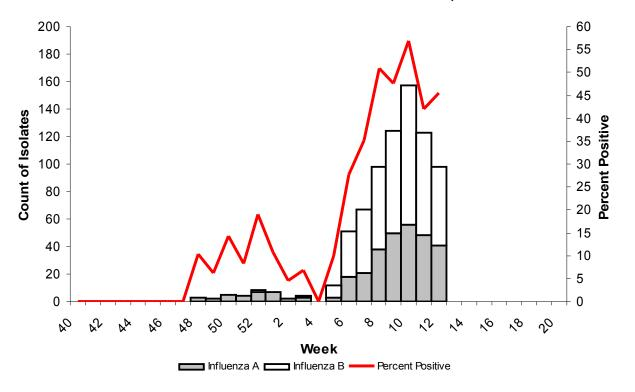
Laboratory Reporting

The Maine Health and Environmental Testing Laboratory (HETL) tested 31 specimens during week 12. Nine specimens were positive for influenza B and one was positive for influenza A; the results for the remaining specimens are pending. As of March 22, 2008 (week 12), a cumulative total of 287 respiratory specimens had been submitted to HETL for testing. To date, a total of 77 (26.8%) specimens were positive for influenza; five were influenza A (H3), three were influenza A (H1), four were influenza A (subtype pending), and 65 specimens were influenza B. In addition, four specimens were positive for parainfluenza-2, one specimen was positive for parainfluenza-1, and one specimen was positive for mumps. Results on 26 specimens are pending; all other specimens were negative.



Two private reference laboratories in Maine reported for the week ending March 22, 2008 (week 12). Forty-one of 215 specimens were positive for influenza A and 57 were positive for influenza B. In addition, 15 specimens were positive for RSV. As of March 22, 2008, a cumulative total of 2,218 respiratory specimens had been submitted to two private reference laboratories in Maine. Of these, 308 (13.9%) specimens were positive for influenza A and 457 (20.6%) were positive for influenza B. Four hundred eighty-two specimens were positive for RSV, ten specimens were positive for parainfluenza-1, ten specimens were positive for parainfluenza-2, three specimens were positive for parainfluenza-3, six specimens was positive for adenovirus, three specimens were positive for enterovirus, and the remaining specimens were negative.

Respiratory Specimens Positive for Influenza From Two Reference Laboratories – Maine, 2007-08



Outbreaks

During the week ending March 22, 2008, five outbreaks of influenza-like illness were reported in Maine; all were in long term care facilities. A total of 55 outbreaks of influenza-like illness have been reported in Maine this season.

Influenza-like illness outbreaks by selected characteristics - Maine, 2007-08

	Facility Type*	Region	Date Reported	Attack Rate (%)		Hospital- izations	Deaths	Vaccination rate (%)		Lab- confirmed
						#	#			
				Resident	Staff			Resident	Staff	
1	LTC	Midcoast	12/27/2007	9	0	0	0	100	55	Influenza A
2	LTC	Eastern	1/14/2008	31	6	1	0	100	94	۸
3	School	Midcoast	1/28/2008	7	0	0	0	^	٨	Influenza A
4	School	Aroostook	1/29/2008	15	٨	٨	٨	۸	٨	۸
5	School	Aroostook	1/29/2008	27	0	0	0	۸	٨	Influenza
6	School	Midcoast	1/31/2008	3	0	0	0	^	٨	Influenza
7	School	Aroostook	2/4/2008	20	11	0	0	۸	٨	Influenza A
8	School	Northern	2/4/2008	17	25	۸	٨	۸	٨	Influenza
9	LTC	Midcoast	2/12/2008	24	5	0	0	98	5	Influenza B
10	LTC	Midcoast	2/13/2008	40	17	0	0	80	83	Influenza A
11	LTC	Western	2/15/2008	9	0	2	0	83	0	Influenza B
12	LTC	Eastern	2/15/2008	11	16	1	0	89	50	Influenza A
13	School	Midcoast	2/15/2008	20	0	0	0	٨	٨	Influenza B
14	LTC	Western	2/20/2008	34	٨	0	0	۸	٨	Influenza A
15	ACF Unit	Western	2/20/2008	36	٨	NA	0	٨	٨	Influenza

16	LTC	Eastern	2/21/2008	20	8	٨	٨	۸	٨	Influenza B
17	LTC	Western	2/21/2008	0	3	٨	٨	٨	٨	Influenza
18	LTC	Western	2/21/2008	1	3	٨	٨	96	50	Influenza
19	LTC	Southern	2/22/2008	1	0	٨	٨	٨	٨	Influenza
20	LTC	Eastern	2/22/2008	1	0	1	1	60	50	Influenza B
21	ACF	Eastern	2/25/2008	12	٨	٨	٨	٨	٨	Influenza
22	ACF Unit	Western	2/25/2008	1	٨	NA	٨	٨	٨	Influenza B
23	LTC	Southern	2/26/2008	9	0	0	0	99	54	Influenza A
24	LTC	Western	2/26/2008	5	1	0	1	94	50	Influenza
25	LTC	Central	2/26/2008	3	2	0	0	96	75	Influenza A
26	LTC	Southern	2/26/2008	0	4	1	0	96	42	Influenza A
27	LTC	Eastern	2/26/2008	21	1	0	0	100	40	Influenza B
28	LTC	Western	2/27/2008	1	0	0	0	94	50	Influenza
29	LTC	Western	2/28/2008	5	3	1	0	80	٨	Influenza A
30	LTC	Northern	2/29/2008	18	6	0	0	100	6	Influenza
31	LTC	Eastern	2/29/2008	7	2	0	0	100	50	Influenza B
32	LTC	Western	3/3/2008	1	1	1	0	98	60	Influenza A
33	ACF Unit	Eastern	3/3/2008	8	2	NA	٨	٨	٨	Influenza
34	LTC	Western	3/4/2008	4	0	0	0	90	72	Influenza B
35	LTC	Southern	3/4/2008	18	2	2	0	89	49	Influenza
36	LTC	Eastern	3/5/2008	33	5	٨	٨	٨	٨	Influenza B
37	LTC	Central	3/5/2008	1	1	۸	٨	٨	٨	Influenza A
38	LTC	Eastern	3/7/2008	27	6	3	0	100	٨	Influenza A
39	LTC	Eastern	3/7/2008	6	6	0	_	91	39	Influenza B
40	LTC	Central	3/7/2008	3	31	3	0	99	43	Influenza B
41	LTC	Western	3/7/2008	5	٨	۸	۸	۸	۸	Influenza B
42	School	Eastern	3/10/2008	21	1	٨	٨	٨	۸	Influenza
43	LTC	Western	3/10/2008	5	٨	٨	٨	۸	٨	Influenza B
44	School	Eastern	3/10/2008	23	11	٨	٨	٨	٨	Influenza
45	School	Eastern	3/10/2008	17	0	٨	٨	٨	٨	Influenza
46	LTC	Western	3/10/2008	1	0	0	0	100	50	Influenza
47	LTC	Southern	3/11/2008	2	0	0	0	100	90	Influenza
48	LTC	Southern	3/12/2008	8	٨	٨	٨	۸	٨	Influenza
49	LTC	Eastern	3/12/2008	11	10	1	1	100	100	Influenza B
50	LTC	Central	3/12/2008	6	2	1	0	90	70	Influenza B
51	LTC	Western	3/18/2008	3	٨	٨	٨	٨	٨	Influenza A
52	LTC	Eastern	3/19/2008	4		٨	٨	٨	٨	Influenza
53	LTC	Central	3/21/2008	3	4	٨	٨	٨	٨	Influenza B
54	LTC	Central	3/21/2008	4	•	٨	٨	٨	٨	Influenza A
55	LTC	Central	3/21/2008	8	0	٨	٨	100		Influenza A

^{*} Outbreak definition is specific to facility type. An outbreak in long-term care facilities (LTC) is defined as ≥ 3 patients with ILI identified on same floor or ward during a short (e.g., 48-72 hour) period OR ≥ 1 patients with lab-confirmed influenza; an outbreak in an acute care facility (ACF) is defined as ≥ 1 patients with ILI or lab-confirmed influenza with symptom onset ≥ 48 hours post-admission (i.e., nosocomial); and an outbreak in a school is defined as $\geq 15\%$ absentee rate among student population due to ILI or lab-confirmed influenza.

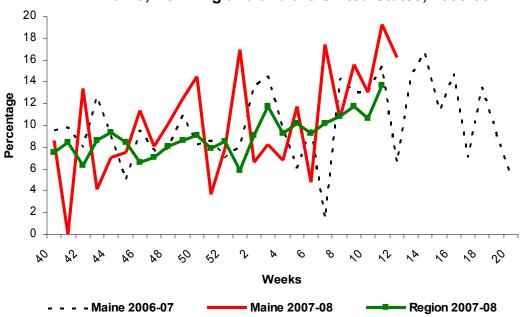
[^] Data unavailable; NA indicates not applicable

Fatalities Surveillance

Death Certificates

During the week ending March 22, 2008 (week 12), 16.2% of deaths reported by three city vital records offices were attributable to pneumonia and influenza.

Percentage of Deaths Attributable to Pneumonia and Influenza – Maine, New England and the United States, 2006-08



[^] New England includes the following reporting areas: Boston, MA; Bridgeport, CT; Cambridge, MA; Fall River, MA; Hartford, CT; Lowell, MA; Lynn, MA; New Bedford, MA; New Haven, CT; Providence, RI; Somerville, MA; Springfield, MA; Waterbury, CT; Worcester, MA.

Pediatric Fatalities

One influenza-associated pediatric death in Maine has been reported this season.

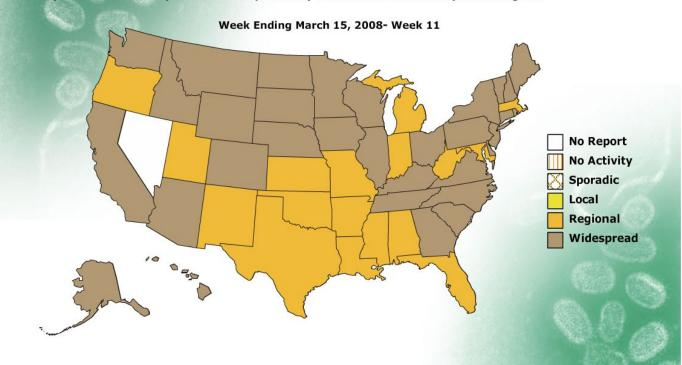
National Influenza Activity

State health departments report the estimated level of influenza activity in their states each week. States report influenza activity as: 1) no activity, 2) sporadic, 3) local, 4) regional, or 5) widespread (definitions of these levels can be found at: www.cdc.gov/flu/weekly/usmap.htm). Maine reported widespread influenza activity for the weeks ending March 15, 2008 (week 11) and March 22, 2008 (week 12).

FLUVIEW



A Weekly Influenza Surveillance Report Prepared by the Influenza Division Weekly Influenza Activity Estimates Reported by State and Territorial Epidemiologists*



^{*} This map indicates geographic spread and does not measure the severity of influenza activity.