Maine Weekly Influenza Surveillance Report

May 7, 2008

Synopsis

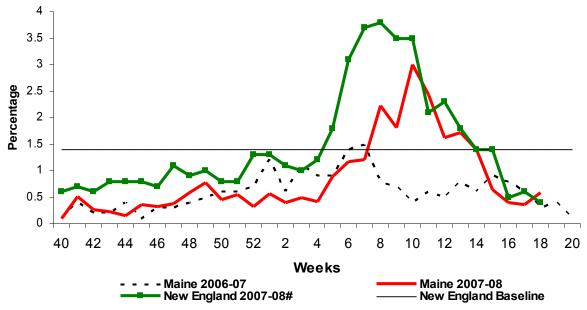
During the week ending May 3, 2008 (MMWR week 18)*, Maine reported local influenza activity.

Moderate Disease Surveillance

Outpatient influenza-like illness (ILI)

During the week ending May 3, 2008 (week 18), 0.6% of outpatient visits reported by eight Maine Sentinel Providers were for influenza-like illness (ILI), defined as fever ($\geq 100^{\circ} \text{ F} / \geq 37.8^{\circ}$ C) and cough or sore throat in the absence of a known cause. In the New England States, 0.4% of outpatient visits were attributed to influenza-like illness during week 18.

Outpatient Visits for Influenza-like Illness -- Maine, 2006-08



New England is defined as Connecticut, Maine, Massachusetts, New Hampshire, Rhode Island, and Vermont.

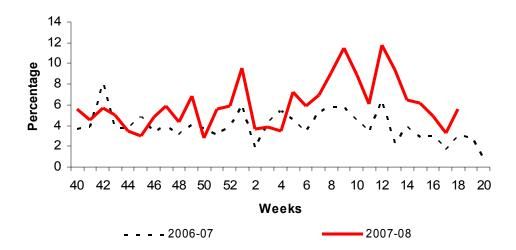
Severe Disease Surveillance

Hospital inpatients

During the week ending May 3, 2008 (week 18), 5.6% of hospital admissions reported by three hospitals were attributable to pneumonia or influenza. This was an increase from week 17 when 3.3% of hospital admissions were attributable to pneumonia and influenza.

Hospital Admissions Due to Pneumonia or Influenza -- Maine, 2006-08

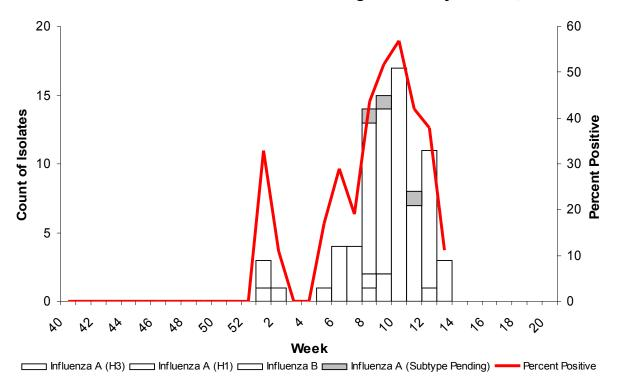
^{*} At time of publication, reporting may be incomplete. Numbers presented here may change as more reports are received.



Laboratory Reporting

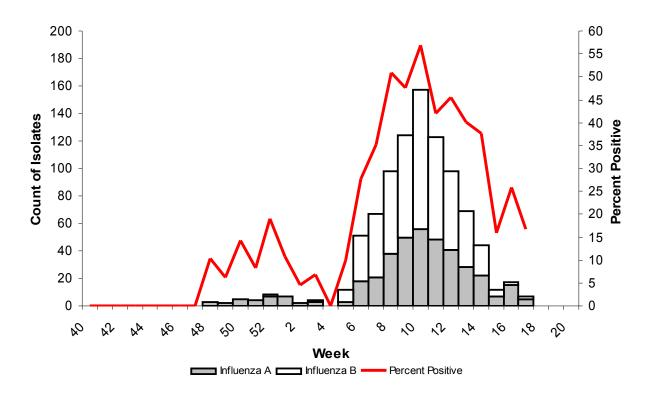
Results from the Maine Health and Environmental Testing Laboratory (HETL) were not available for weeks 14-18. As of March 29, 2008 (week 13), a cumulative total of 314 respiratory specimens had been submitted to HETL for testing. Eighty-one (25.8%) specimens were positive for influenza; six were influenza A (H3), three were influenza A (H1), three were influenza A (subtype pending), and 69 specimens were influenza B. In addition, four specimens were positive for parainfluenza-2, one specimen was positive for parainfluenza-1, and one specimen was positive for mumps.

Respiratory Specimens Positive for Influenza From the Health and Environmental Testing Laboratory – Maine, 2007-08



No results were available from either private reference laboratory in Maine for week 18. As of April 26, 2008, a cumulative total of 2,690 respiratory specimens have been submitted to two private reference laboratories in Maine. Of these, 385 (14%) specimens were positive for influenza A and 529 (19%) were positive for influenza B. Five hundred fourteen specimens were positive for RSV, ten specimens were positive for parainfluenza-1, ten specimens were positive for parainfluenza-2, three specimens were positive for parainfluenza-3, six specimens was positive for adenovirus, three specimens were positive for enterovirus, and the remaining specimens were negative.

Respiratory Specimens Positive for Influenza From Two Reference Laboratories – Maine, 2007-08



Outbreaks

During the week ending May 3, 2008, one outbreak of influenza-like illness was reported in Maine. A total of 81 outbreaks of influenza-like illness have been reported in Maine this season.

Influenza-like illness outbreaks by selected characteristics - Maine, 2007-08

	Facility Type*	Region	Date Reported	Attack Rate (%)		Hospital- izations	Deaths	Vaccination rate (%)		Lab- confirmed
	.) 0		. topolitou			#	#	(,0,	,	
				Resident	Staff			Resident	Staff	
1	LTC	Midcoast	12/27/2007	9	0	0	0	100	55	Influenza A
2	LTC	Eastern	1/14/2008	31	6	1	0	100	94	۸
3	School	Midcoast	1/28/2008	7	0	0	0	٨	٨	Influenza A
4	School	Aroostook	1/29/2008	15	٨	٨	٨	٨	٨	۸
5	School	Aroostook	1/29/2008	27	0	0	0	٨	٨	Influenza
6	School	Midcoast	1/31/2008	3	0	0	0	٨	٨	Influenza
7	School	Aroostook	2/4/2008	20	11	0	0	٨	٨	Influenza A
8	School	Northern	2/4/2008	17	25	٨	٨	٨	٨	Influenza
9	LTC	Midcoast	2/12/2008	24	5	0	0	98	5	Influenza B
10	LTC	Midcoast	2/13/2008	40	17	0	0	80	83	Influenza A
11	LTC	Western	2/15/2008	9	0	2	0	83	0	Influenza B
12	LTC	Eastern	2/15/2008	11	16	1	0	89	50	Influenza A
13	School	Midcoast	2/15/2008	20	0	0	0	۸	٨	Influenza B
14	LTC	Western	2/20/2008	34	٨	0	0	٨	٨	Influenza A
15	ACF Unit	Western	2/20/2008	36	٨	NA	0	٨	٨	Influenza
16	LTC	Eastern	2/21/2008	20	8	٨	٨	٨	٨	Influenza B
17	LTC	Western	2/21/2008	0	3	٨	٨	٨	٨	Influenza

					_					
18	LTC	Western	2/21/2008	1	3	^	^	96 ^	50 ^	Influenza
19	LTC	Southern	2/22/2008	1	0		٨			Influenza
20	LTC	Eastern	2/22/2008	1	0	1	1	60	50	Influenza B
21	ACF	Eastern	2/25/2008	12	٨	٨	^	٨	^	Influenza
22	ACF Unit	Western	2/25/2008	1	۸	NA	۸	٨	^	Influenza B
23	LTC	Southern	2/26/2008	9	0	0	0	99	54	Influenza A
24	LTC	Western	2/26/2008	5	1	0	1	94	50	Influenza
25	LTC	Central	2/26/2008	3	2	0	0	96	75	Influenza A
26	LTC	Southern	2/26/2008	0	4	1	0	96	42	Influenza A
27	LTC	Eastern	2/26/2008	21	1	0	0	100	40	Influenza B
28	LTC	Western	2/27/2008	1	0	0	0	94	50	Influenza
29	LTC	Western	2/28/2008	5	3	1	0	80	۸	Influenza A
30	LTC	Northern	2/29/2008	18	6	0	0	100	6	Influenza
31	LTC	Eastern	2/29/2008	7	2	0	0	100	50	Influenza B
32	LTC	Southern	2/29/2008	1	0	0	0	85		Influenza B
33	LTC	Western	3/3/2008	2	<1	^	٨	99	30	Influenza
34	LTC	Western	3/3/2008	1	1	1	0	98	60	Influenza A
35	ACF Unit	Eastern	3/3/2008	8	2	NA	٨	٨	٨	Influenza
36	LTC	Western	3/4/2008	4	0	0	0	90	72	Influenza B
37	LTC	Southern	3/4/2008	18	2	2	0	89	49	Influenza
38	LTC	Eastern	3/5/2008	33	12	0	٨	99	5	Influenza B
39	LTC	Central	3/5/2008	1	1	۸	٨	٨	٨	Influenza A
40	LTC	Eastern	3/7/2008	27	6	3	0	100	٨	Influenza A
41	LTC	Eastern	3/7/2008	6	6	0	٨	91	39	Influenza B
42	LTC	Central	3/7/2008	3	31	3	0	99	43	Influenza B
43	LTC	Western	3/7/2008	5	٨	^	٨	٨	٨	Influenza B
44	School	Eastern	3/10/2008	18	٨	^	٨	٨	٨	Influenza
45	LTC	Southern	3/10/2008	7	٨	2	0	100	33	Influenza A
46	School	Eastern	3/10/2008	21	1	^	٨	٨	٨	Influenza
47	LTC	Western	3/10/2008	5	3	0	0	٨	20	Influenza B
48	School	Eastern	3/10/2008	23	11	^	٨	٨	٨	Influenza
49	School	Eastern	3/10/2008	17	0	^	٨	٨	٨	Influenza
50	LTC	Western	3/10/2008	5	0	1	0	99	50	Influenza
51	LTC	Western	3/10/2008	1	0	0	0	100	50	Influenza
52	LTC	Southern	3/11/2008	26	1	3	0	88	69	Influenza
53	LTC	Southern	3/11/2008	2	0	0	0	100	90	Influenza
54	LTC	Southern	3/12/2008	8	0	0	0	93	56	Influenza
55	LTC	Eastern	3/12/2008	11	10	1	1	100	100	Influenza B
56	LTC	Eastern	3/12/2008	8	0	1	1	100	60	Influenza B
57	LTC	Central	3/12/2008	6	2	1	0	90	70	Influenza B
58	LTC	Central	3/13/2008	25	35	2	0	٨	٨	Influenza
59	ACF	Central	3/13/2008	1	0	^	٨	٨	٨	Influenza B
60	LTC	Central	3/14/2008	1	1	0	0	98	83	Influenza B
61	LTC	Central	3/17/2008	53	43	0	0	93	100	Influenza B
62	LTC	Southern	3/18/2008	1	2	۸	٨	76	٨	Influenza A
63	LTC	Western	3/18/2008	3	0	۸	٨	100	70	Influenza A
64	LTC	Eastern	3/19/2008	0	2	٨	۸	٨	٨	Influenza
65	LTC	Midcoast	3/20/2008	3	0	0	0	92	50	Influenza A
66	LTC	Central	3/21/2008	12	14	1	1	98	55	Influenza B
67	LTC	Southern	3/21/2008	8	2	۸	٨	97	٨	Influenza A
68	LTC	Central	3/21/2008	4	0	1	0	75	0	Influenza A

69	LTC	Central	3/21/2008	8	0	٨	٨	100	8	Influenza A
70	LTC	Western	3/25/2008	17	13	1	0	94	87	Influenza A
71	LTC	Central	3/25/2008	11	٨	2	1	90	59	Influenza
72	LTC	Eastern	3/26/2008	6	0	0	0	94	37	Influenza
73	LTC	Midcoast	3/27/2008	7	3	2	0	66	٨	Influenza B
74	LTC	Midcoast	3/27/2008	33	^	6	3	100	٨	Influenza B
75	LTC	Central	4/2/2008	14	1	2	1	100	60	Influenza
76	LTC	Central	4/2/2008	1	0	1	0	100	٨	Influenza B
77	LTC	Southern	4/3/2008	9	1	1	0	100	86	Influenza
78	LTC	Southern	4/3/2008	4	2	2	0	57	٨	Influenza A
79	LTC	Southern	4/11/2008	9	0	0	0	٨	0	Influenza
80	LTC	Eastern	4/23/2008	30	5	٨	٨	٨	٨	Influenza A
81	LTC	Central	4/30/2008	9	3	٨	٨	٨	۸	Influenza A

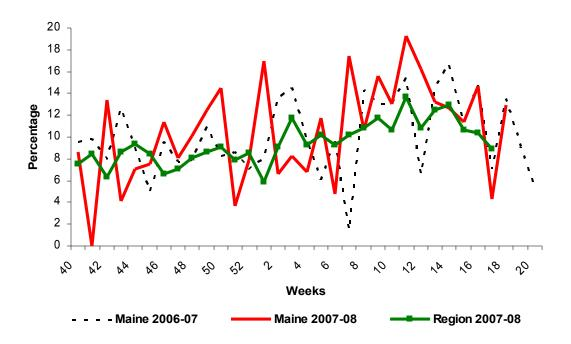
^{*} Outbreak definition is specific to facility type. An outbreak in long-term care facilities (LTC) is defined as ≥ 3 patients with ILI identified on same floor or ward during a short (e.g., 48-72 hour) period OR ≥ 1 patients with lab-confirmed influenza; an outbreak in an acute care facility (ACF) is defined as ≥ 1 patients with ILI or lab-confirmed influenza with symptom onset ≥ 48 hours post-admission (i.e., nosocomial); and an outbreak in a school is defined as $\geq 15\%$ absentee rate among student population due to ILI or lab-confirmed influenza.

Fatalities Surveillance

Death Certificates

During the week ending May 3, 2008 (week 18), 12.9% of deaths reported by three city vital records offices were attributable to pneumonia and influenza.

[^] Data unavailable; NA indicates not applicable



^ New England includes the following reporting areas: Boston, MA; Bridgeport, CT; Cambridge, MA; Fall River, MA; Hartford, CT; Lowell, MA; Lynn, MA; New Bedford, MA; New Haven, CT; Providence, RI; Somerville, MA; Springfield, MA; Waterbury, CT; Worcester, MA.

Pediatric Fatalities

One influenza-associated pediatric death in Maine has been reported this season.

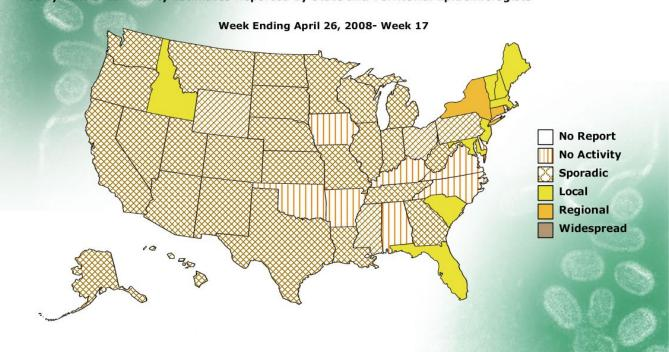
National Influenza Activity

State health departments report the estimated level of influenza activity in their states each week. States report influenza activity as: 1) no activity, 2) sporadic, 3) local, 4) regional, or 5) widespread (definitions of these levels can be found at: www.cdc.gov/flu/weekly/usmap.htm). Maine reported local influenza activity for the weeks ending April 26, 2008 and May 3, 2008 (week 18).

FLUVIEW



A Weekly Influenza Surveillance Report Prepared by the Influenza Division Weekly Influenza Activity Estimates Reported by State and Territorial Epidemiologists*



^{*} This map indicates geographic spread and does not measure the severity of influenza activity.