## Maine Weekly Influenza Surveillance Report

## February 13, 2008

## **Synopsis**

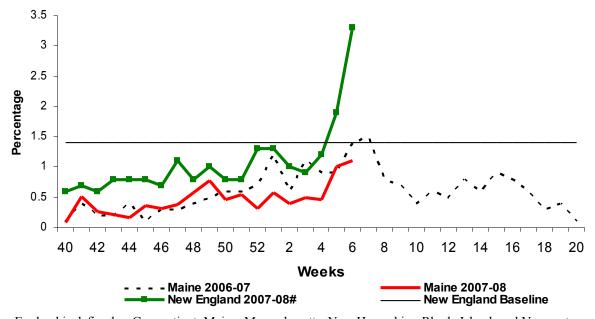
During the week ending February 9, 2008 (MMWR week 6)\*, Maine reported regional influenza activity.

#### **Moderate Disease Surveillance**

### Outpatient influenza-like illness (ILI)

During the week ending February 9, 2008 (week 6), 1.1% of outpatient visits reported by eleven Maine Sentinel Providers were for influenza-like illness (ILI), defined as fever ( $\geq 100^{\circ} \text{ F} / \geq 37.8^{\circ}$  C) and cough or sore throat in the absence of a known cause. In the New England States, 3.3% of outpatient visits were attributed to influenza-like illness during week 6.

## Outpatient Visits for Influenza-like Illness -- Maine, 2006-08



# New England is defined as Connecticut, Maine, Massachusetts, New Hampshire, Rhode Island, and Vermont.

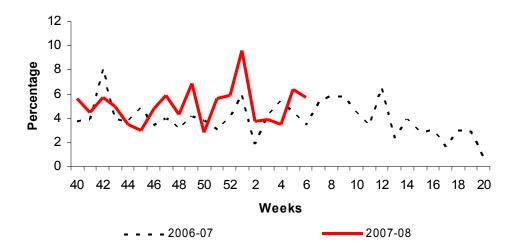
#### **Severe Disease Surveillance**

#### Hospital inpatients

During the week ending February 9, 2008 (week 6), 5.7% of hospital admissions reported by three hospitals were attributable to pneumonia or influenza. This is a slight decrease from week 5 when 6.4% of hospital admissions were attributable to pneumonia or influenza.

\* At time of publication, reporting may be incomplete. Numbers presented here may change as more reports are received.

## Hospital Admissions Due to Pneumonia or Influenza -- Maine, 2006-08

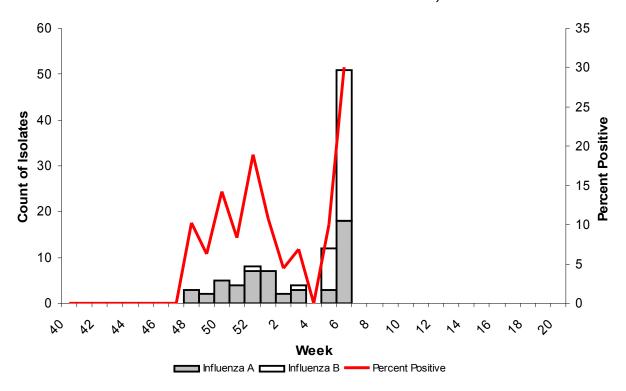


### Laboratory Reporting

The Maine Health and Environmental Testing Laboratory (HETL) received 13 specimens for influenza testing the week ending February 9 (week 6). Two specimens were positive for influenza B; results are pending on eleven specimens. As of February 9, 2008 (week 6), a cumulative total of 126 respiratory specimens had been submitted to the Maine Health and Environmental Testing Laboratory (HETL) for testing. To date, four (3.2%) specimens were positive for influenza A (two specimens were A (H1) and two were A (H3)) and three (2.4%) specimens were positive for influenza B. In addition, two specimens were positive for parainfluenza-2, one specimen was positive for parainfluenza-1, and one specimen was positive for mumps. Results are pending on 14 specimens; the remaining specimens tested negative.

Two private reference laboratories in Maine reported for the week ending February 9, 2008 (week 6). Eighteen of 184 specimens were positive for influenza A and 33 were positive for influenza B. In addition 83 specimens were positive for RSV and 1 specimen was positive for parainfluenza-1. As of February 9, 2008, a cumulative total of 802 respiratory specimens had been submitted to two private reference laboratories in Maine. Of these, 54 (6.7%) specimens were positive for influenza A and 44 (5.5%) were positive for influenza B. Two hundred eighteen specimens were positive for RSV, ten specimens were positive for parainfluenza-1, nine specimens were positive for parainfluenza-2, three specimens were positive for parainfluenza-3, five specimens was positive for adenovirus, three specimens were positive for enterovirus, and the remaining specimens were negative.

# Respiratory Specimens Positive for Influenza from Two Reference Laboratories – Maine, 2007-08



#### **Outbreaks**

During the week ending February 9, 2008, one outbreak of influenza-like illness was reported in a school in the Aroostook region. To date, six outbreaks of influenza-like illness have been reported in Maine this season.

Influenza-like illness outbreaks by selected characteristics - Maine. 2007-08

mindoniza into ininoco catalicano ay concetta chanacteriotico iname, zeri co									
Facility Type*	Region	Date Reported	Attack Rate %		Hospital- izations #	Deaths #	Vaccination rate %		Lab- confirmed
			Resident	Staff			Resident	Staff	
LTC	Midcoast	12/27/07	9	0	0	0	100	55	Influenza A
LTC	Eastern	1/14/08	31	6	1	0	100	94	٨
School	Midcoast	1/28/08	7	0	۸	0	۸	٨	Influenza A
School	Aroostook	1/29/08	27	٨	٨	٨	۸	٨	Influenza
School	Aroostook	1/29/08	15	٨	۸	٨	۸	٨	٨
School	Aroostook	2/4/08	28	11	٨	٨	۸	^	Influenza A

<sup>\*</sup> Outbreak definition is specific to facility type. An outbreak in long-term care facilities (LTC) is defined as  $\geq 3$  patients with ILI identified on same floor or ward during a short (e.g., 48-72 hour) period OR  $\geq 1$  patients with lab-confirmed influenza; an outbreak in an acute care facility is defined as  $\geq 1$  patients with ILI or lab-confirmed influenza with symptom onset  $\geq 48$  hours post-admission (i.e., nosocomial); and an outbreak in a school is defined as  $\geq 15\%$  absentee rate among student population due to ILI or lab-confirmed influenza.

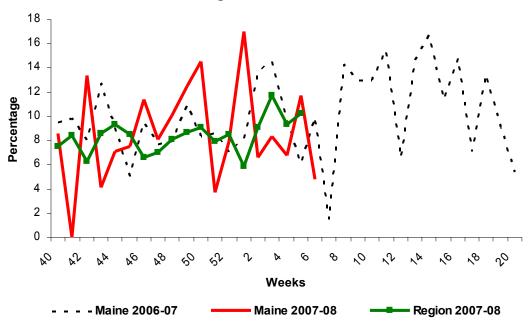
<sup>^</sup> Data unavailable

#### **Fatalities Surveillance**

#### Death Certificates

During the week ending February 9, 2008 (week 6), 4.8% of deaths reported by three city vital records offices were attributable to pneumonia and influenza.

# Percentage of Deaths Attributable to Pneumonia and Influenza – Maine, New England and the United States, 2006-08



<sup>^</sup> New England includes the following reporting areas: Boston, MA; Bridgeport, CT; Cambridge, MA; Fall River, MA; Hartford, CT; Lowell, MA; Lynn, MA; New Bedford, MA; New Haven, CT; Providence, RI; Somerville, MA; Springfield, MA; Waterbury, CT; Worcester, MA.

#### Pediatric Fatalities

No influenza-associated pediatric deaths have been reported in Maine this season.

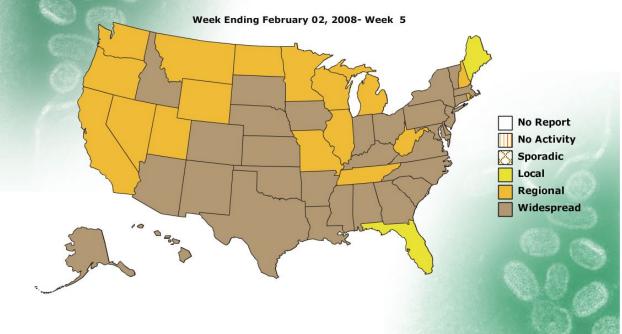
## **National Influenza Activity**

State health departments report the estimated level of influenza activity in their states each week. States report influenza activity as: 1) no activity, 2) sporadic, 3) local, 4) regional, or 5) widespread (definitions of these levels can be found at: <a href="www.cdc.gov/flu/weekly/usmap.htm">www.cdc.gov/flu/weekly/usmap.htm</a>). Maine reported local influenza activity for the week ending February 2, 2008 (week 5). For the week ending February 9, 2008 (week 6), Maine reported regional activity.





A Weekly Influenza Surveillance Report Prepared by the Influenza Division Weekly Influenza Activity Estimates Reported by State and Territorial Epidemiologists\*



<sup>\*</sup> This map indicates geographic spread and does not measure the severity of influenza activity.