FILE A POSITIVE LANDINGS REPORT- SEAWEED

1. Click on "Report Landings" to file a positive report.

Harvester: 318138	
Renew License	Report Landings
Renew an existing license	Report catch or landings information
YOU MUST COMPLETE LANDINGS REPORTS BEFORE RENEWING.	
	View Reporting Compliance Status
<u>Apply License</u>	View what reports you submitted to DMR
Obtain a license that you have never held before	CLICK ABOVE TO SEE WHICH LANDING REPORT IS MISSING.
Upgrade License	Manage Landings Favorite
Upgrade an active license	Enter favorites and preferences to speed the entering of landings information
Reprint License	View Landings Reports
Reprint an active license	View a report that you entered in LEEDS
<u>Order Tags</u>	<u>Upload a Document</u>
Order tags for a license	Upload a document for DMR to review
Make a Miscellaneous Payment	Update My Contact Info
Pay an outstanding fee	Update your contact information (name, address)
	Change pressured
	Change password
	Update your LEEDS password
2. Select "Positive Report."	

	Enter report				
9	Click HERE for reporting instruct	tions			
	Landings Report				
	Select the type of report to file *				
-	 Positive Report 				
	 Negative report 				
	License Type *		License number *		
	Select	•	Select 🔻		
	Issue date	Status	Start date	Expiration date	

3. Next, select the license type and number that you want to report for by using the drop-down arrows. Once the license type has been selected, click "Next."

LANDINGS REPORT (CR-12183	7)			Cancel Close
Landings Report Select the type of report to file Positive Report Negative Report License Type * Seaweed (SW)	•	License number★ 7395 (2018-Inactive-Expire ↓ Start date	Expiration date	
Jun 20, 2018	Inactive-Expire	d Jan 1, 2018	Dec 31, 2018	

4. The first section of the report is "General Information." Here you'll select the trip date and vessel (if used). You can select the date by using the calendar icon or by using the drop-down arrows to select month, day and year.


DING	5 REP	ORT (CR-6	69)								
ick HE					iction	IS						
		te (Do			Futur	re Date	:) *	Unload Date (Do not se	elect a Future Date) *		Vessel Name * t (TESSSSS)	T
Sun	Mon	ar _{Tue}	Wed	202 Thu	0	Sat						
1	2	3	4	5	6	7		Fishing & Sea Tir	ne		Fishing & Lan	ding Area
8	9	10	11	12	13	14		Number of Crew (incl	uding Captain) *		Seaweed Sector*	Click here for map of
15	16	17	18	19	20	21	•			2	Select 🔻	seaweed sectors
22	23	24	25	26	27	28		Sea Time *	Sea Time Units	5 *	State Landed*	
29	30	31							Hours 🔻		Maine	•
											For the port, e	nter the first few letter of the port
▼ Today × Close				×	Close						lect result from the drop down list	

5. The second section of the report is "Effort Information." Here you'll type or select using the drop-down arrows the gear type and quantity, # of crew, sea time, seaweed sector, port and state landed. You can click on the link "Click here for map of seaweed sectors" if you need to look up what to use for a sector (area you fished).

Effort Information

Gear Information	Fishing & Sea Time	Fishing & Landing Area
Gear *	Number of Crew (including Captain) ★	Seaweed Sector * <u>Click here for map of</u>
KNIFE 🗸		1 06-16 V <u>seaweed sectors</u>
Quantity of gear \star	Sea Time Hrs \star	State Landed *
	1 2	Maine 🗸
		For the port, enter the first few letter of the port name, then select result from the drop down list displayed.
		Port Landed * Boothbay Harbor

6. Once you are done with the effort information, you will add catch information. If there is no catch associated with the trip, click "No Catch Associated with this Trip." If you choose this option, you will then be able to submit your report (see step #10).



7. Below, you will see the "Species Information" and "Catch Information" sections. For the "Species Information" section, you'll select the seaweed species and quantity harvested, and for the "Catch Information" section you'll select what you did with the seaweed.

🛨 Add Another Catch 🗵 Delete Selected Catch	
Species Information	Catch Information
Species 🕷	
ROCKWEED 🗸	Disposition in Compliance Reports®
Grade *	Sold to Dealer 🗸
attached 🗸	
Market Description 🕸	Enter first few letters then select from drop down
unsized - unsized \checkmark	Dealer name
Quantity *	MIGIS LODGE (54661)
1500	
Quantity Unit 🔹	Catch Source
LB - Pounds 🗸	Trip V

8. If you need to add more seaweed to this trip, select "Add Another Catch." If you would like to delete a catch, you can click on the catch you would like to delete and then click "Delete Selected Catch."

Add Another Catch Selected Catch	
Species Information	Catch Information
Species *	
ROCKWEED V	Disposition in Compliance Reports *
Grade 🎕	Sold to Dealer V
attached 🗸	
Market Description *	Enter first few letters then select from drop down
unsized - unsized \checkmark	Dealer name
Quantity *	MIGIS LODGE (54661)
1500	
Quantity Unit *	Catch Source
LB - Pounds 🗸	Trip V

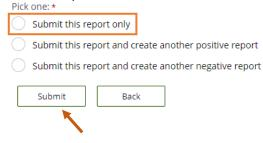
9. Another box will pop-up below the species information you just entered and you can add more seaweed data to your trip. Click "Add Catch Information" if you need to enter more seaweed data.


🕀 Add Another Catch 🗵 Delete Selected Catch	
Species Information	Catch Information
Species *	
ROCKWEED 🗸	Disposition in Compliance Reports®
Grade *	Sold to Dealer V
attached 🗸	Enter first few letters then select from drop down
Market Description *	Enter first few fetters then select from drop down
unsized - unsized 🗸	Dealer name
Quantity *	MIGIS LODGE (54661)
1500	
Quantity Unit 🎕	Catch Source
LB - Pounds 🗸	Trip V
Species *	
BLADDER WRACK	Disposition in Compliance Reports *
Grade *	Sold to Dealer V
attached V	
Market Description *	Enter first few letters then select from drop down
unsized - unsized \checkmark	Dealer name *
Quantity *	MIGIS LODGE (54661)
500	
Quantity Unit *	Catch Source
LB - Pounds 🗸	Trip 🗸

- 10. Once you're done entering your data, you'll select whether you want to "Submit this report only," "Submit this report and create another positive report," or "Submit this report and create another negative report." Make sure to click the "Submit" button.
 - Submit this report only- submits the landings data you entered for the specific license and date chosen
 - Submit this report and create another positive report submits the landings data you entered for the specific license and date chosen and you'll receive a pop-up box giving you the option to submit another report for the same license or pick another license
 - Submit this report and create another negative report submits the landings data you entered for the specific license and date chosen and files negative reports for any other licenses you may have that require reporting

🛨 Add Another Catch 🗵 Delete Selected Catch	
Species Information	Catch Information
Species *	
ROCKWEED V	Disposition in Compliance Reports®
Grade *	Sold to Dealer 🗸
attached 🗸	
Market Description *	Enter first few letters then select from drop down
unsized - unsized 🗸	Dealer name
Quantity *	MIGIS LODGE (54661)
1500	
Quantity Unit 🕷	Catch Source
LB - Pounds 🗸	Trip V
Pick one: *	
Submit this report only	
Submit this report and create another positive report	
Submit this report and create another negative report	
Submit Back	

11. a. If you choose to "**Submit this report only**," you will receive a notification telling you the report was filed successfully. Click "Close" to return to the home screen.





b. If you choose to "**Submit this report and create another positive report**," a new page will ask you if you would like to report on the same license. Select "Yes" or "No" depending on what license you are creating a positive report for.

Pick one: *	
Submit this report only	
Submit this report and create another positive report]
$\bigcirc\ $ Submit this report and create another negative report	t
Submit Back	
LANDINGS REPORT (CR-121843)	
Do you want to report on the same license?	
Yes No	

If you click "Yes," it will bring you to the General Information section to create a landings report for the same license.

ANDINGS REPORT (CR-121843)			Cancel Close
Back Click HERE for reporting instructions General Information			
Trip Start Date (Do not select a Future Date) *	Unload Date (Do not select a Future Date) *	Vessel Name * Select V	

If you click "No," it will bring you to the page where you can select the license and type of report to file.

ANDINGS REPORT (CR-121843)					Cancel
Landings Report Select the type of report to file * Positive Report					
Negative Report		License number *			
Select	~	Select	~		

c. If you select "**Submit this report and create another negative report**," it will bring you to a the page for filing a negative report. Select the start and end date for your negative report, and check the license you are creating a negative report for.

Pick	one: *
\bigcirc	Submit this report only
\bigcirc	Submit this report and create another positive report
\bigcirc	Submit this report and create another negative report
	Submit Back
	×

LANDINGS REPORT (CR-121843)

LANDINGS REPORT (CR-121843)		Cancel	Close
Landings Report Select the type of report to file * Positive Report Negative Report End Date * Positive Report *	Check off the license you are creating a negative report for.		
Sea Cucumber Drag (SCD) 8975 (2022-Active)			
Sea Urchin Dragger (SUB) 9867 (2022-Active)			
Sea Urchin Diver (SUH) 51816 (2022-Active)			
Sea Urchin with Tender (SUWT) 25893 (2022-Active)			