

# State of Maine Department of Public Safety

STATE

**CITY** 



**COUNTY** 

# CRIME IN MAINE 2021

# STATE OF MAINE DEPARTMENT OF PUBLIC SAFETY



Janet T. Mills, Governor

Michael J. Sauschuck, Commissioner

John Cote, Chief / Maine State Police

Scott A. Gosselin, Major

Support Services Division



#### **ACKNOWLEDGEMENTS**

The Maine State Police would like to express its appreciation to the following

personnel who assisted in this publication:

#### **UCR Division:**

Matthew R. Ruel, Sergeant Jonathan Wilson, Supervisors

Jessica L. Cummings, Publication Coordinator

#### **Public Information Officer:**

Shannon Moss

The UCR Program is grateful for the continued support and cooperation from all submitting agencies, Maine Chiefs' of Police Association and the Sheriff's Association.

This publication is issued by the Maine Department of Public Safety, Maine State Police, as authorized by MRSA Title 25, § 1544, to inform the Governor, Legislature and law enforcement agencies of the nature and extent of crime in the State of Maine.



#### Prepared by:

Uniform Crime Reporting / National Incident Base Reporting Division 45

Commerce Drive, Suite I, Augusta, Me 04333-0042

(207) 624-7276

# Janet T. Mills Governor Michael J. Sauschuck

Commissioner

# STATE OF MAINE Department of Dublic Safety MAINE STATE POLICE



45 Commerce Drive - Suite 1 Augusta, Maine 04333

LTC. Brian P. Scott Deputy Chief

December 14, 2022

Honorable Janet T. Mills Governor, State of Maine 1 State House Station Augusta, ME 04333-0001

Dear Governor Mills:

It is my privilege to submit to you and the members of the 131<sup>st</sup> Legislature the "2021 Crimes in Maine Annual Report," pursuant to section 1544 of Title 25 of the Maine Revised Statutes Annotated. This report is the product of the cooperative collection and submission efforts of more than 150 municipal, county and state law enforcement agencies in Maine to the State Bureau of Identification and the Records Management Unit of the Maine State Police.

National Incident Based Reporting System data provides law enforcement administrators, lawmakers, special interest groups and the public with valuable information that supports the formulation of public safety policy in the areas of law enforcement and crime prevention.

Maine's law enforcement community and its partners in the public and private sectors has a long-standing reputation of hard work and collaboration that has traditionally made Maine one of the safest states in the country.

We are sincerely grateful for the continued participation by Maine's police chiefs and sheriffs in this valuable program.

Sincerely,

Lt. Colonel Brian P. Scott

Maine State Police

LT. COL MAGAR

TTY User: 711

#### **TABLE OF CONTENTS**

Dedication Page	1-3
Introduction	4-5
NIBRS Agency List	6
Maine UCR Program Development	7
NIBRS Offense Definitions	8-10
State of Maine Profile	11
Crime in Maine 2021 NIBRS Flyer	12-13
2021 Crime Rate per 1,000 Population	14
NIBRS Crime Rate per County	15
NIBRS Group A Offenses by Month	16
Violent Crimes	17-22
Crimes Against Person	23-44
Murder and Non-Negligent Manslaughter Crime Chart	23-30
Aggravated Assault Crime Charts	31-34
Domestic Violence Assaults by County Chart	35-36
Kidnapping/Abduction Crime Charts	37-40
Sex Offenses Crime Charts	41-44
Crimes Against Property	45-64
Robbery Crime Charts	47-50
Burglary/Breaking & Entering Crime Charts	51-53
Larceny/Theft Crime Charts	54-57
Motor Vehicle Theft Crime Charts	58-61
Fraud Crime Charts	62-64
Drug Crimes	65-68
Arrests	69-79
Hate Crime Reports	80-87
Law Enforcement Officers Killed or Assaulted	88-90
Law Enforcement Employee Count	91-95
NIBRS Agency Crime Overview 2021	96-223

This publication is dedicated to Maine's fallen heroes, the 87 police officers who have died in the line of duty. Their names are engraved in granite on the Maine Law Enforcement Officer's Memorial in Augusta, next to the State House. The memorial was dedicated on May 25, 1991, following a fundraising effort by the Maine Chiefs of Police Association. Uniform Crime Reporting assisted that effort by providing historical research on each officer.

The Maine Uniform Crime Reporting Program joins the criminal justice community in the state of Maine in extending sincere sympathy to the families of these law enforcement officers killed in the line of duty in Maine's history.

EBENEZER PARKER January 1808, Cumberland SO JOHN T. DOWNS January 28, 1811, Washington SO JAMES P. ROBBINS June 14, 1879, Rockland PD WILLIAM LAWRENCE September 3, 1883, Bath PD THOMAS F. MALLOY October 9, 1884, Kennebec SO RUFUS R. LISHNESS November 4, 1884, Augusta PD CHARLES W. NILES November 8, 1886, Maine Warden Service LYMAN O. HILL November 8, 1886, Maine Warden Service GRANVILLE A. HAYDEN April 30, 1893, Aroostook SO HARRISON A. WHITMAN November 18, 1893, Oxford SO PATRICK H. JORDAN March 7, 1903, Bangor PD JOHN WEBSTER November 22, 1911, Hancock SO EDWARD FINN November 22, 1922, Hancock SO MAURICE D. BEANE June 18, 1913, Passadumkeag PD HAROLD C. HILLMAN December 21, 1914 Aroostook SO CHARLES E. McINTOSH December 15, 1915 Portland PD JOSEPH GOULET June 15, 1920, Biddeford PD ARTHUR G. DEAG July 19, 1921, Maine Warden Service LESLIE ROBINSON October 8, 1921, Maine Warden Service MERTLEY E. JOHNSTON November 14, 1922 Maine Warden Service **DAVID F. BROWN** November 14, 1922, Maine Warden Service EMERY O. GOOCH August 9, 1924, Maine State Police FRED A. FOSTER August 30, 1925, Maine State Police LEE H. PARKER September 1, 1927 Maine Warden Service FRANK C. WING August 19, 1928, Maine State Police SHELDON L. JONES May 17, 1930, Augusta PD MICHAEL T. CONNOLLY August 15, 1930 Portland PD HANS P. SMITH September 16, 1930, Portland PD JOSEPH HONORE DUTREMBLE April 8, 1932, Biddeford PD EDWARD F. O'DONNELL July 29, 1932, Biddeford PD FRANK H. CURTIS November 18, 1932, Aroostook SO REUBEN BLACKMAN May 5, 1933, Lincoln SO **JEAN BAPTISTE JALBERT** May 13, 1933, Maine Warden Service

ROBERT L. MOORE October 22, 1935. Maine Warden Service **THOMAS E. GIGGEY** November 24, 1936, Fort Fairfield PD JOHN D. CHAPMAN February 16, 1938, Rockland PD THAXTERM. REARDON June 5, 1938, Millinocket PD KARL A. JACOBSON November 13, 1958, National Park Service E. DEAN PRAY August 20, 1940, Cumberland SO RANDALL E. SHELLEY June 3, 1946, Maine Warden Service CLAUDE W. KIMBALL September 17, 1948, Penobscot SO NORMAN C. PHILBRICK July 7, 1949, Auburn PD FRANCIS A. MURRAY June 28, 1950, Bangor PD HOWARD W. EYE August 18, 1951, Calais PD GEORGE E. TOWNSEND August 27, 1956, Maine Warden Service PAUL J. SIMARD July 7, 1958, Lewiston PD PIERRE A. HARNOIS May 14, 1959, Westbrook PD FRANK E. ROSS JR. September 4, 1959, Knox SO FRANK J. BUZYNSKI September 4, 1959, Knox SO **JOHN E. SUTTON** September 20, 1963, University of Maine Orono PD CHARLES C. BLACK July 9, 1964, Maine State Police HERBERT E. TOWNE November 18, 1964, Newport PD RALPH W. HEATH October 29, 1965, Baxter State Park DALE A. MacDONALD November 26, 1965, Somerset SO RALPH A. CHASE January 1, 1966, Gardiner PD JEAN C. MONDVILLE October 29, 1966, Biddeford PD R. LYLE FROST JR. July 1, 1968, Maine Warden Service RICHARD E. VARNEY September 27, 1972, Maine Warden Service **ELLIOTT S. JOHNSON** September 1, 1973, Thomaston PD LOUIS E. DAIGLE November 6, 1974, Madawaska PD FRANK H. ELLIOTT December 15, 1976, Thomaston PD CHARLES J. WILSON March 2, 1977, Penobscot SO TIMOTHY L. WILLARD December 29, 1978, Paris PD **THOMAS J. MERRY** July 12, 1980, Maine State Police RODNEY C. BONNEY April 6, 1981, Auburn PD CARROLL W. MILLETT March 17, 1982, Paris PD ROBERT J. GALLANT September 11, 1982, Berwick PD DONALD E. DAVEY July 30, 1984, Lincoln SO MICHAEL R. VEILLEUX June 17, 1986, Maine State Police JEFFREY L. BULL May 9, 1987, Lebanon PD **DAVID R. PAYNE** July 23, 1988, Lewiston PD

JOSIAH B. MAHAR September 23, 1988 US Border Patrol GILES R. LANDRY March 31, 1989 Maine State Police WILLIAM A.WILLIAMS October 13, 1989 Oxford SO JIM SWINT October 1, 1990, Brunswick PD WILLIAM F. HANRAHAN November 21,1992 Maine Warden Service JEFFREY S. PAROLA November 13, 1994, Maine State Police JAMES A. GRIFFITH April 15, 1996, Maine State Police GLENN STRANGE October 17, 1997, Maine State Police NORMAN J. DUBE November 7, 1997, Aroostook SO CHARLES R. BAKER SR. December 18, 1999, Somerset SO DAVID J. RANCOURT November 4, 2006, Androscoggin SO DARYL R. GORDON March 24, 2011, Maine Warden Service NATHAN M. DESJARDINS June 6, 2017, Fryeburg PD MERLE D. NILES May 29, 1961, Bath PD EUGENE P. COLE April 25, 2018, Somerset SO BENJAMIN J. CAMPBELL April 3, 2019, Maine State Police LUKE GROSS September 23, 2021, Hancock SO



#### INTRODUCTION

The Uniform Crime Reporting (UCR) Program is a nationwide cooperative effort of over 16,000 city, county and state law enforcement agencies voluntarily reporting data on crime brought to their attention. The monthly contributions of Maine's 130 law enforcement agencies represent the initial step in establishing an efficient statewide criminal justice information system (CJIS). Ideally, the UCR data will eventually merge with that of the other major components of the criminal justice system (i.e., prosecutors, courts, corrections) to form an integrated system for the exchange of vital management information. The availability of such data will allow for the provision of complete and timely criminal histories of offenders and their progress through the criminal justice system.

Since July 1973, the State Police have administered the program as a statewide, uniform method of collecting statistics on crime as it is reported to law enforcement and producing a reliable set of criminal statistics for use in law enforcement administration, operation and management. Additionally, Maine's statistics are forwarded monthly to the Federal Bureau of Investigation for inclusion in the annual Crime in the U.S. Report.

Over the years the UCR data has become one of Maine's and America's leading social indicators. Maine's citizens look to UCR as the primary information source on the nature and extent of crime, while criminologists, sociologists, legislators, state and local planners, the media and academicians use the statistics for wide and varied research and planning purposes.

#### NATIONAL UCR REPORTING SYSTEM

During the 1920s the members of the International Association of Chiefs of Police formed the Committee on Uniform Crime Re-porting with the intent to develop a standardized system of police statistics.

After much studying of state criminal codes nationwide and the methods of bookkeeping, the committee completed a reporting plan which identified seven basic offense definitions and data requirements.

In January of 1930, 400 cities representing 20 million inhabitants in 43 states began participating in the UCR program. In that same year Congress authorized the Attorney General to gather crime information. He in turn designated the FBI to serve as the national clearinghouse for the collection of crime statistics.

Since that time the FBI has continued to serve as the coordinator for the UCR program, which has since grown to a system representing over 16,000 municipal, county and state law enforcement agencies voluntarily reporting data on crimes brought to their attention.

The National Sheriffs Association in June 1966 established a Committee on UCR, serving in joint capacity with the IACP UCR committee in an advisory capacity, to encourage sheriffs throughout the country to participate in UCR. In 1979 a congressional mandate made Arson a Part I Index offense in the UCR program.

For over 62 years the UCR program virtually remained unchanged in terms of the amount and type of data collected and disseminated. By the 1980s it had become obvious the nature of modern- day law enforcement had outstripped the utilization of UCR system and was in need of a thorough evaluation.

Commencing in 1982 the FBI and the Bu-reau of Justice Statistics (BJS) began a joint venture to formulate a phased-in redesign effort intent upon meeting the needs of law enforcement into the 21st century. Utilizing the services of Abt Associates of Cambridge, Massachusetts, the joint steering committee produced a draft report entitled *Blueprint for the Future of the Uniform Crime Reporting Program*. Based on the recommendations of their 1985 report, the FBI and BJS have proceeded to imple-ment significant revisions to the UCR system to include:

- the addition of significant new offenses
- increased information on victims, offenders, arrestees
- improved quality control
- expanded user services

The major point of revision is the change from a summary-based reporting program to incident-based reporting where information on each offense, offender, victim, and arrestee is linked by a common incident number.

#### NATIONAL UCR REPORTING SYSTEM

Based on the success of a pilot project in South Carolina, the FBI released the final data elements and offense specifications in July 1988. At that time Maine and other state programs commenced a careful implementation of the enhanced program, now known as the National Incident Based Reporting System (NIBRS).

Due to the increased reporting require- ments of the new program, the FBI is encouraging a phased-in transition where law enforcement agencies will be able to adopt the new program as they acquire the data-processing capabilities. It is anticipated that many states will be operating a dual collection program with some departments reporting under summary-based guidelines while others with automated records systems will make a quick transition.

### OBJECTIVES OF UNIFORM CRIME REPORTING

The fundamental objective of the Uniform Crime Reporting Program is to produce a reliable set of criminal statistics on a state and national basis for use in law enforcement administration, operation and management. This compiled data is also intended for the use of other professionals and scholars who have an interest in the crime problem. At the same time, this information is important as a reference source for the general public as an indicator of the crime factor in our society.

The objectives of the Maine Uniform Crime Reporting Program are:

- 1. Inform the governor, legislature, other governmental officials and the public as to the nature of the crime problem in Maine its magnitude and its trends.
- 2. Provide law enforcement administrators with criminal statistics for administrative and operational use.
- 3. Determine who commits crimes by age and sex, in order to find the proper focus for crime prevention and enforcement.
- 4. Provide proper base data and statistics to measure the workload and effectiveness of Maine's Criminal Justice System.
- 5. Provide base data and statistics for research to improve the efficiency, effectiveness and performance of criminal justice agencies.

- 6. Provide base data and statistics to measure the effects of prevention and deterrence programs.
- 7. Provide base data to assist in the assessment of social and other causes of crime for the development of theories of criminal behavior.

## STATEMENT OF POLICY FOR RELEASE OF UCR STATISTICAL INFORMATION

The following regulations will be observed by this agency concerning the release of UCR statistical information. Employees of this agency will observe these procedures and will not deviate from this policy without the express consent of the Supervisor, UCR Division. All information to be released will originate from, and will be approved prior to being released by, the UCR Division.

#### **REGULATIONS**

- 1. This agency will publish an annual report reflecting crime in Maine. This report will be distributed to the Governor, to members of the Legislature, to the Attorney General, to law enforcement agencies or to any agency or committee dedicated to law enforcement or criminal justice work.
- 2. Published reports will be released to the abovenamed agencies prior to their being released to individuals or agencies extraneous to the criminal justice community.
- 3. UCR Information requests: No person or agency will be furnished statistical information which has not previously been published, concerning any individual agency's report, without the written consent of the Chief Administrator of that agency. The Uniform Crime Reporting division will maintain for one year a copy of the information released along with the request and the authority of release.
- A. Information contained in the published annual report may be released via phone, letter, etc., to any interested party.
- B. All requests for unpublished information from agencies or individuals should be directed by letter to the Supervisor, UCR Division. These special requests will be honored only with the written consent of the agency whose statistics are requested.
- C. Law enforcement agencies may receive interim, unpublished specialized reports identifying their agency only, providing the request is not unreasonable. Law enforcement agencies may also receive their respective county totals along with state or district totals.

#### CONTRIBUTING LAW ENFORCEMENT AGENCIES:

Maine Law Enforcement agencies are required by Maine Statute Title 25, Section 1544 to submit their agencies monthly crime stats. Agencies that have participated int this data collection are listed below.

Androscoggin County SO Gardiner PD Phippsburg PD
Aroostook County SO Gorham PD Piscataquis County SO

Gouldsboro PD Ashland PD Pittsfield PD Greenville PD Auburn PD Portland PD Hallowell PD Augusta PD Presque Isle PD Bailevville PD Hampden PD Rangeley PD Hancock County SO Bangor PD Richmond PD Holden PD Bar Harbor PD Rockland PD Houlton PD Bath PD Rockport PD Islesboro PD Belfast PD Rumford PD Jav PD Berwick PD Sabattus PD

Biddeford PD Kennebec County SO Saco PD
Boothbay Harbor PD Kennebunk PD Sagadahoc County SO

Kennebunkport PD Brewer PD Sanford PD Kittery PD **Bridgton PD** Scarborough PD Knox County SO Brunswick PD Searsport PD Lewiston PD **Bucksport PD** Skowhegan PD Limestone PD **Buxton PD** Somerset County SO Lincoln County SO Calais PD South Berwick PD Lincoln PD Camden PD South Portland PD Lisbon PD Cape Elizabeth PD South West Harbor PD

Capitol Police

Caribou PD

Carrabassett Valley PD

Clinton PD

Livermore Falls PD

Machias PD

Machias PD

Madawaska PD

Madawaska PD

Maine Drug Enforcement Agency

Maine State Police

UMO—Orono

Cumberland County SO

Cumberland PD

Maine State Police

USM—Gorham

Veazie PD

Damariscotta PD

Mexico PD

Milbridge PD

Milo PD

Washburn PD

Wellow North PD

Washburn PD

Dover-Foxcroft PD

East Millinocket PD

Monmouth PD

Washburn PD

Washington County SO

Newport PD

Waterville PD

Eastport PD\*\*

Eliot PD

Eliot PD

North Berwick PD

Norway PD

Norway PD

Wells PD

Westbrook PD

Fairfield PD

Falmouth PD

Ogunquit PD

Waterville PD

Wells PD

Westbrook PD

Wilton PD

Windham PD

Farmington PD

Fire Marshals' Office

Fort Fairfield PD

Fort Kent PD

Old Orchard Beach PD

Winslow PD

Winslow PD

Winter Harbor PD

Winthrop PD

Winthrop PD

Oxford County SO

Wiscasset PD

Fort Kent PD Oxford County SO Wiscasset PD
Franklin County SO Oxford PD Yarmouth PD
Freeport PD Paris PD York County SO

Fryeburg PD Penobscot County SO York PD

<sup>\*\*</sup> Eastport PD did not meet the criteria of submitting all 12 months of 2021 NIBRS data. This agency is not included in this years Crime in Maine Publication or in the Crime in the US publication for 2021.

The Maine UCR Program started July 15, 1973, as a module of the Comprehensive Data System Program. It was originally funded by LEAA Discretionary Grant No. 74-DF-01-0001 to the Maine Criminal Justice Planning and Assistance Agency with the State Bureau of Identification, Bureau of State Police, as the implementing subgrantee.

On July 1, 1974, the Maine UCR system was certified as operational by Director Clarence Kelly of the FBI, and Maine became the 22nd state to have a Uniform Crime Reporting System. Forty-one states have state-level Uniform Crime Reporting systems acting as effective intermediaries between the FBI and local contributors.

Crime in Maine July–December 1974 was our first publication. This year we are publishing our forty-eighth publication. All publications have been well received, and the accumulated information becomes more valuable and widely used each year. Crime in Maine 2021 itself is a product of new technology utilizing the new NIBRS reporting data elements.

Following the completion of the UCR program's high level design specifications for the FBI's new National Incident-Based Reporting System (NIBRS), Maine identified a software vendor capable of delivering a NIBRS compliant repository package. July 2004 Maine was certified with the FBI to submit NIBRS data from reporting agencies. A number of agencies tested their RMS systems and were certified to submit NIBRS data vs. Summary. In order to keep with the same format for Crime in Maine publication these agencies crime reports were translated down to summary crime numbers to keep crime reporting on the same level as previous publications.

#### **Maine Authority:**

The Maine Uniform Crime Reporting Act was passed by the Special Session of the 106th Legislature and was signed into law by the Honorable GOVERNOR KENNETH M. CURTIS on February 28, 1974.

### AN ACT RELATING TO THE INSTALLATION OF A UNIFORM CRIME REPORTING SYSTEM

Revised Statutes, Title 25, Section 1544, amended. Section 1544 of Title 25 is amended by adding the new paragraph at the end to read as follows:

It shall be the duty of all state, county, and municipal law enforcement agencies, including those employees of the University of Maine appointed to act as policemen, to submit to the State Bureau of Identification uniform crime reports, to include such information as is necessary to establish a Criminal Justice Information System and to enable the supervisor to comply with section 1544. It shall be the duty of the Bureau to prescribe the form, general content, time, and manner of submission of such uniform crime reports. The Bureau shall correlate the reports submitted to it and shall compile and submit to the Governor and Legislature annual reports based on such reports. A copy of such annual reports shall be furnished to all law enforcement agencies.

The Bureau shall establish a category for abuse by adults of family or household members and a category for crimes that manifest evidence of prejudice based on race, religion, sexual orientation, ethnicity, or disability that are supplementary to its other reported information. The Bureau shall prescribe the information to be submitted in the same manner as for all other categories of the uniform crime reports.

#### Maine NIBRS Repository Program - Beyond 2020

Maine utilizes a NIBRS repository for all NIBRS data submitted by local, state and county law enforcement agencies. This program is also available to the general public to and search for statistics they are researching.

The web site is: www.me.beyond2020.com

Once you bring up the website there are prebuilt reports you can look up statistics. If there are any questions you can contact the UCR office at Maine. IBR@maine.gov

#### **Group A Offense Definitions**

Animal Cruelty: Intentionally, knowingly, or recklessly taking an action that mistreats or kills any animal without just cause, such as torturing, tormenting, mutilation, maiming, poisoning, or abandonment

Arson: To unlawfully and intentionally damage or attempt to damage any real or personal property of another person or entity by fire or incendiary device

Aggravated Assault: An unlawful attack by one person upon another wherein the offender uses a dangerous weapon or displays it in a threatening manner, or the victim suffers obvious severe or aggravated bodily injury, or where there was a risk for serious injury/intent to seriously injure

<u>Simple Assault:</u> An unlawful physical attack by one person upon another where neither the offender displays a dangerous weapon, nor the victim suffers obvious severe or aggravated bodily injury involving apparent broken bones, loss of teeth, possible internal injury, severe laceration, or loss of consciousness

<u>Intimidation:</u> To unlawfully place another person in reasonable fear of harm through the use of threatening words and/or other conduct without displaying a dangerous weapon or subjecting the victim to an actual physical attack

**Bribery:** The offering, giving, receiving, or soliciting anything of value (e.g., a bribe, gratuity, or kickback) to sway the judgment or action or a person in a position of trust or influence

Burglary/Breaking & Entering: The unlawful entry into a building or some other structure to commit a felony or a theft

<u>Counterfeiting/Forgery:</u> The altering, copying, or imitating of something, without authority or right, with the intent to deceive or defraud by passing the copy or thing altered or imitated as that which is original or genuine, or the selling, buying, or possession of an altered, copied, or imitated thing with the intent to deceive or defraud

**Destruction/Damage/Vandalism of Property:** To destroy willfully or maliciously, damage, deface, or otherwise injure any public or private property without the consent of the owner or the person having custody or control of it

<u>Drug/Narcotic Violations:</u> The unlawful cultivation, manufacture, distribution, sale, purchase, use, possession, transportation, or importation of any controlled substance

<u>Drug Equipment Violations:</u> The unlawful manufacture, sale, purchase, possession, or transportation of equipment or devices utilized in preparing and/or using drugs or narcotics

**Embezzlement:** The unlawful misappropriation by an offender to his/her own use or purpose of money, property, or some other thing of value entrusted to his/her care, custody, or control

Extortion/Blackmail: To lawfully obtain money, property, or any other thing of value, either tangible or intangible, through the use or threat of force, misuse of authority, threat of criminal prosecution, threat of destruction of reputation or social standing, or through other coercive means

False Pretenses/Swindle/Confidence Game: The intentional misrepresentation of existing fact or condition or the use of some other deceptive scheme or device to obtain money, goods, or other things of value

Credit Card/Automated Teller Machine Fraud: The unlawful use of a credit (or debit) card or automated teller machine for fraudulent purposes

<u>Impersonation:</u> Falsely representing one's identity or position and acting in the character or position thus unlawfully assumed to deceive others and thereby gain a profit or advantage, enjoy some right or privilege, or subject another person or entity to an expense, charge, or liability that would not have otherwise been incurred

Welfare Fraud: The use of deceitful statements, practices, or devices to unlawfully obtain welfare benefits

<u>Wire Fraud:</u> The use of an electric or electronic communications facility to intentionally transmit a false and/or deceptive message in furtherance of a fraudulent activity

Identity Theft: Wrongfully obtaining and/or using another person's personal data

<u>Hacking/Computer Invasion:</u> Gaining access to another person's or institution's computer software, hardware, or networks without authorized permissions

Betting/Wagering: To unlawfully stake money or something else of value on the happening of an uncertain event or on the ascertainment of a fact in dispute

**Operating/Promoting/Assisting Gambling:** To unlawful operate, promote, or assist in the operation of a game of chance, lottery, or other gambling activity

Gambling Equipment Violations: To unlawfully manufacture, sell, buy, possess, or transport equipment, devices, and/or goods used for gambling purposes

**Sports Tampering:** To unlawfully alter, meddle in, or otherwise interfere with a sporting contest or event for the purpose of gaining a gambling advantage

Murder and nonnegligent Manslaughter: The willful (nonnegligent) killing of one human being by another

Negligent Manslaughter: The killing of another person through gross negligence

Human Trafficking, Commercial Sex Acts: Inducing a person by force, fraud, or coercion to participate in commercial sex acts, or in which the person induced to perform such act(s) has not attained 18 years of age

Human Trafficking, Involuntary Servitude: The obtaining of person(s) through recruitment, harboring, transportation, or provision, and subjecting such persons by force, fraud, or coercion into involuntary servitude, peonage, debt bondage, or slavery (not to include commercial sex acts)

Kidnapping/Abduction: The unlawful seizure, transportation, and/or detention of a person against his/her will or of a minor without the consent of his/her custodial parent(s) or legal guardian

**Pocket Picking:** The theft of articles from another person's physical possession by stealth where the victim is not immediately aware a theft occurred.

Purse Snatching: The grabbing or snatching of a purse, handbag, etc., from the physical possession of another person

Shoplifting: The unlawful taking of goods or merchandise exposed for sale by a person (other than an employee)

Theft from a Building: The unlawful taking of items from within a building which is either open to the general public or to which the offender has legal access

Theft from Coin-Operated Machine or Device: The unlawful taking of items from a machine or device that is operated or activated by the use of coins

Theft from Motor Vehicle (except theft of Motor Vehicle Parts of Accessories): The unlawful taking of articles from a motor vehicle, locked or unlocked

Theft of Motor Vehicle Parts or Accessories: The unlawful taking of any part or accessory affixed to the interior or exterior of a motor vehicle in a manner which would make the item an attachment of the vehicle or necessary for its operation

All Other Larceny: All Thefts which do not fit any of the Larceny/Theft or specific subcategories identified in UCR

Motor Vehicle Theft: The theft of a motor vehicle

<u>Pornography/Obscene Material:</u> The violation of laws or ordinances prohibiting the manufacture, publishing (publication), distributing (distribution), sale, purchase, or possession of sexually explicit material deemed legally obscene

Prostitution: To engage in commercial sex acts for anything of value

Assisting or Promoting Prostitution: To solicit customers or transport persons for prostitution purposes; to own, manage, or operate a dwelling or other establishment for the purpose of providing a place where prostitution is performed; or otherwise assist or promote prostitution

**<u>Purchasing Prostitution:</u>** To purchase or trade anything of value for sex acts

**Robbery:** The taking of anything of value from the control, custody, or care of another person by force or threat of force and/or by putting the victim in fear of immediate harm

Rape: The carnal knowledge of a person, without the consent, of the victim, including instances where the victim is unable to give consent because of his/her age or because of his/her temporary or permanent mental or physical incapacity

<u>Sodomy:</u> Oral or anal sexual intercourse with another person, without the consent of the victim, including instances where the victim is unable to give consent because of his/her age or because of his/her temporary or permanent mental or physical incapacity

**Sexual Assault with an Object:** The use of an object or instrument to unlawfully penetrate, however slightly, the genital or anal opening of the body of another person, without the consent of the victim, including instances where the victim is unable to give consent because of his/her age or because of his/her temporary or permanent mental or physical incapacity

<u>Fondling:</u> The touching of the private body parts of another person for the purpose of sexual gratification, without the consent of the victim, including instances where the victim is unable to give consent because of her/her age or because of his/her temporary or permanent mental or physical incapacity

<u>Incest:</u> Non-forcible sexual intercourse between person who are related to each other within he degrees wherein marriage is prohibited by law

Statutory Rape: Non-forcible sexual intercourse with a person who is under the statutory age of consent

Stolen Property Offenses: Buying, receiving, possessing, selling, concealing, or transporting any property with the knowledge that is has been unlawfully taken, as by burglary, embezzlement, fraud, larceny, robbery, etc.

<u>Weapon Law Violations:</u> The violation of laws or ordinances prohibiting the manufacture, sale, purchase, transportation, possession, concealment, or use of firearms, cutting instruments, explosives, incendiary devices, or other deadly weapons

#### **Group B Offense Definitions**

<u>Curfew/Loitering/Vagrancy Violations:</u> The violation of a court order, regulation, ordinance, or law requiring the withdrawal of persons from the streets or other specified areas; prohibiting persons from remaining in an area or place in an idle or aimless manner; or prohibiting persons from going from place to place without a visible means of support

<u>Disorderly Conduct:</u> Any behavior that tends to disturb the public peace or decorum, scandalize the community, or shock the public sense of morality

**Driving Under the Influence:** Driving or operating a motor vehicle or common carrier while mentally or physically impaired as the result of consuming an alcoholic beverage or using a drug narcotic

Family Offenses, Nonviolent: Unlawful, nonviolent acts by a family member (or legal guardian) that threaten the physical, mental, or economic well-being or morals of another family member and that are not classifiable as other offenses such as assault, incest and statutory rape

Liquor Law (except Driving Under the Influence): The violation of laws or ordinances prohibiting the manufacture, sale, purchase, transportation, possession, or use of alcoholic beverages

Trespass of Real Property: To unlawfully enter, land, a dwelling, or other real property

All Other Offenses: All Crimes that are not Group A offenses and not included in one of the specifically names Group B crime categories previously listed.

#### PROFILE OF THE STATE OF MAINE:

This profile is presented to provide some general knowledge and facts about the state of Maine. It is hoped that this information might assist in understanding the environment in which reported crime incidence and arrest data detailed in this report occurred.

#### Facts about Maine...

- ♦ Summer temperatures averaging 70°F and winter temperatures averaging 20°F
- ♦ Maine is 320 miles long and 210 miles wide with a total area of 33,215 square miles, or about as big as all the other five New England states combined. Maine consists of 16 counties with 23 cities, 432 towns, 34 plantations and 429 unorganized townships. Has one county (Aroostook) so big, 6,453 square miles, that is actually covers an area greater than the combined size of Connecticut and Rhode Island.
- ♦ Maine has 65 lighthouses including Portland Head Light commissioned by George Washington. It also boasts of 6,000 lakes and ponds, 37,000 miles of rivers and streams, 17.5 million acres of forestland and 5,500 beautiful miles of coastline, including that if its 2,000 islands.
- ♦ Population for Maine in 2021: 1,372,247
- ♦ Became the 23rd state on March 15, 1820. 2020 marked Maine's Bicentennial.

State Animal: Moose State Berry: Wild Blueberry State Bird: Chickadee

State Cat: Maine CoonState Fish: Landlocked SalmonState Flower: White Pine ConeState Herb: WintergreenState Insect: HoneybeeState Motto: Dirigo (I Lead)State Soft Drink: MoxieState Treat: Whoopie PieState Tree: White Pine

State Fruit: Wild Blueberries State Gemstone: Tourmaline

State Fossil: Pertica Quadripara State Song: "State of Maine Song" by Roger Vinton Snow

#### Maine Products:

Blueberries — Blueberry plants are plentiful in Maine because their hardy nature allows them to withstand the harsh weather and rough soil that are common in the rural parts of this state. With over 98% of the nation's low bush blueberries harvested in Maine this fruit has become one of Maine's larger exports. Blueberries are commonly used in jams, jellies, pies, and fruit salads.

Maine Lobsters — This tough-looking shellfish thrives in the cold waters off the coast of Maine. Fresh Maine lobsters are enjoyed by people all over the world, making this crustacean a vital part of Maine's economy. Over 90% of the nation's lobsters are caught all along the Maine coast. Over 108 million pounds of lobsters were harvested in 2021. The total of all shellfish and fin harvested was approximately 200 million pounds with a total value of approximately \$891 million in 2021.

**Potatoes** — Maine ranks as one of the top three potato-producing states in the country. These hardy vegetables are predominantly grown in the Northern Maine area known as Aroostook County.

**Maple Syrup** — Maine maple syrup is usually harvested during the cold winter months from the thousands of maple trees which dot the Maine countryside. Over 11% of the nation's maple syrup comes from the state of Maine.

**Pulp, Paper, and Wood Products** — Almost 89% of Maine is forested, making it a prime location for the production of wood and paper products. Maine is currently the home of many of the largest paper-producing mills in the country. Many forms of Maine paper products are used in schools and offices throughout the country.

Apples — Every fall, orchards all over the state are bustling with activity as apples become ripe for picking. Many different varieties of apples are grown in the state of Maine, including Macintosh and Yellow Delicious. In 2016, approximately 36,500,000 bushels of apples were harvested in Maine.

**Tourmaline** — This gemstone has the distinction of being the official mineral of Maine. Tourmaline stones can be found in a variety of colors ranging from black to light pink and are often fashioned into beautiful jewelry. In the late 1800s, Maine became established as one of the best places in North America for tourmaline mining.

Before you read *Crime in Maine 2021*, please take a minute to read the following information in order to better understand some of the changes to the data contained within the publication.

Crime in Maine 2021 is the first Crime in Maine publication to report out only *Incident Based Reporting* (IBR) data. Up until 2021, the FBI utilized summary *Uniform Crime Reporting* (UCR) data collection. The end of 2020 marked the end date for summary UCR data collection, which had been in place since the 1920s. The transition to IBR data collection means that multiple things have changed in comparison to summary UCR, which may cause some confusion if you try to compare IBR data against summary data from previous years.

The first thing to bear in mind is that IBR data collection is a different data set with different collection rules, so that comparison against summary UCR data is often not "apples to apples". In essence, we are beginning at year zero in terms of a lot of data comparison to previous years, due to the transition to IBR reporting. For example, IBR collects data as related to 29 offense categories, compared to summary UCR's 8 categories. This has a direct impact on things like overall crime rate for Maine, as IBR is now collecting overall reported crime totals from 21 more categories than summary UCR. That doesn't mean the crimes didn't exist prior to 2021. It just means there was no mechanism in place to count and report them under summary UCR.

While some of the category names remain the same from summary UCR, what is collected under the category name, may now be different. For example, summary UCR had the single category of Theft. Now in IBR, there is no single category of Theft. Instead, IBR has multiple categories, such as purse snatching, shoplifting, and theft from a motor vehicle. While these categories provide more detailed insight into the type of theft that occurred, it makes it very difficult to compare against summary UCR data, as all IBR theft categories would need to be added together to come up with an approximation of the old summary UCR theft category. Similarly, summary UCR had a single category for Rape, whereas IBR has three separate categories of Rape, Sodomy and Object Rape. All three of those categories would have been collected under the single rape category in summary UCR.

One other thing to bear in mind is that IBR data is a "living" data set. That means that crime totals for 2021 may change over time, even though we are no longer in 2021. This more accurately reflects the nature of crime investigation, since cases often continue to be worked on and solved by law enforcement long after the initial report is made. Again, this is substantially different from summary UCR, where the previous year would be closed from updates by the FBI in March of the following year. The static numbers of summary UCR were easier to work with for publications and comparisons over time, but did not as accurately reflect the changing nature of crime statistics. *Due to this, you will even see minor differences in totals for larger numbers in tables throughout Crime in Maine, as the publication's tables were compiled over the course of several months.* 

To this end, the FBI emphasizes that IBR should be utilized for recognizing general trends, not exact numbers and comparisons against other agencies. One additional tool being offered by the State to offset frustration from the changing numbers that come with a "living" data set is an online search, freely available to the public. The link to the online tool is listed at the bottom of page 7 of the *Crime in Maine 2021* publication.

If you have any questions about IBR rules, the statistics themselves, or how they are interpreted, please feel free to contact the UCR Unit of the Maine state police at (207) 624-7276, or via email at <a href="maine.IBR@maine.gov">maine.IBR@maine.gov</a>. A copy of the FBI's IBR Reporting Manual, which provides in-depth explanation as to how IBR reporting is determined and categorized, is also available at <a href="https://le.fbi.gov/file-repository/nibrs-user-manual.pdf/view">https://le.fbi.gov/file-repository/nibrs-user-manual.pdf/view</a>.

#### Statewide

	NUMBER OF CRIMES	CRIME RATE (per 1,000)
Maine – Statewide	44,513	32.44

#### **Statewide by Offense Type**

OFFENSE TYPE	NUMBER OF CRIMES	CRIME RATE (per 1,000)
Crimes Against Persons	13,390	9.76
Crimes Against Property	26,290	19.16
Crimes Against Society	4,838	3.53

#### Violent Crimes – Murders, Rapes, Aggravated Assaults and Robberies

OFFENSE TYPE	NUMBER OF CRIMES	CRIME RATE (per 1,000)		
Violent Crime –	1,511	1.10		
Overall Crime Rate				
Murder and Non-Negligent	19 (victims)	0.01		
Manslaughter				
Negligent Manslaughter	9	0.01		
Rape	468	0.34		
Aggravated Assault	852	0.62		
Robbery	163	0.12		

### Maine's Crime Rate for 2021 is 32.44 per 1,000 Population

Offense Type	Number of Crimes	Crime Rate (per 1,000)		
Crimes Against Person	13,390	9.76		
Murder and Nonnegligent Manslaughter	19	0.01		
Negligent Manslaughter	9	0.01		
Kidnapping/Abduction	25	0.02		
Rape	468	0.34		
Sodomy	46	0.03		
Sexual Assault With An Object	2	0.00		
Fondling	473	0.34		
Incest Statutory Rape	13 68	0.01		
Aggravated Assault	852	0.03		
Simple Assault	6,800	4.96		
Intimidation	4,613	3.36		
Human Trafficking, Commercial Sex Acts	2	0.00		
Crimes Against Property	26,290	19.16		
Arson	167	0.12		
Bribery	2	0.00		
Burglary/Breaking & Entering	1,729	1.26		
Counterfeiting/Forgery	472	0.34		
Destruction/Damage/Vandalism of Property	6,230	4.54		
Embezzlement	39	0.03		
Extortion/Blackmail	36	0.03		
False Pretenses/Swindle/Confidence Game	1,823	1.33		
Credit Card/Automated Teller Machine Fraud	538	0.39		
Impersonation	376	0.27		
Welfare Fraud	14	0.01		
Wire Fraud	194	0.14		
Identity Theft	187	0.14		
Hacking/Computer Invasion	2	0.00		
Robbery	163	0.12		
Pocket-picking	16	0.01		
Purse-snatching	23	0.02		
Shoplifting	2,446	1.78		
Theft From Building	990	0.72		
Theft From Coin Operated Machine or Device	9	0.72		
Theft From Motor Vehicle				
	1,648	1.20		
Theft of Motor Vehicle Parts/Accessories	711	0.52		
All Other Larceny	7,440	5.42		
Motor Vehicle Theft	923	0.67		
Stolen Property Offenses	112	0.08		
Crimes Against Society	4,838	3.53		
Drug/Narcotic Violations	3,800	2.77		
Drug Equipment Violations	432	0.31		
Operating/Promoting/Assisting Gambling	1	0.00		
Pornography/Obscene Material	152	0.11		
Prostitution	9	0.01		
Assisting or Promoting Prostitution	6	0.00		
Purchasing Prostitution	1	0.00		
Weapon Law Violations	390	0.28		
Animal Cruelty	47	0.03		

#### **NIBRS Crimes - Crime Rates by County**

Jurisdiction by Geography	Number of Crimes	Crime Rate (per 1,000)
Maine	44,513	32.44
Androscoggin	3,804	34.51
Aroostook	1,649	24.50
Cumberland	7,986	26.25
Franklin	883	29.09
Hancock	1,280	22.87
Kennebec	5,002	40.07
Knox	832	20.51
Lincoln	785	22.22
Oxford	1,557	26.38
Penobscot	6,121	39.84
Piscataquis	469	27.28
Sagadahoc	800	21.83
Somerset	2,007	39.19
Waldo	343	8.44
Washington	387	12.17
York	7,062	33.10
Statewide Organizations	3,546	

#### NIBRS GROUP A OFFENSES BY MONTH

Incident Offenses (Offense Type)	Jan	Feb	Mar	Apr	May	Jun	Jul	Aug	Sep	Oct	Nov	Dec
Crimes Against Person	882	800	945	917	1,053	1,129	1,213	1,191	1,036	1,007	983	937
Murder and Nonnegligent Manslaughter				717	,	,	1,213	1,171	2	,		
Negligent Manslaughter	1	1	1	1	1	5	2	1	2	2	3	1
Justifiable Homicide		,		1	2			1	,	2		1
	,	1	,	2	,	4	1	1	1	2	2	,
Kidnapping/Abduction	1	4	1	2	1	4	3	1	2	3	2	1
Rape	35	24	33	32	42	39	46	43	37	31	42	40
Sodomy	4	3	3	2	6	6	3	1	4		8	3
Sexual Assault With An Object				1				1				
Fondling	35	32	32	27	33	37	43	39	34	44	34	39
Incest	1	1	1	1	2	1		2		1		
Statutory Rape	3	7	4	4	6	10	7	4	5	4	5	2
Aggravated Assault	53	53	70	62	74	75	76	82	69	77	59	58
Simple Assault	438	394	480	470	546	585	639	651	557	524	512	472
Intimidation	319	291	337	326	353	382	401	380	336	328	327	331
Human Trafficking, Commercial Sex Acts							1		1			
Human Trafficking, Involuntary Servitude												
Crimes Against Property	1,742	1,504	1,754	1,921	1,984	2,202	2,269	2,439	2,398	2,242	2,118	1,911
Arson	11	10	5	10	19	12	13	24	14	12	13	24
Bribery		1				1						
Burglary/Breaking & Entering	135	92	114	119	144	172	166	178	157	167	162	122
Counterfeiting/Forgery	53	41	25	19	20	29	22	37	38	54	55	78
Destruction/Damage/Vandalism of Property	365	274	454	536	563	576	624	662	649	585	522	420
Embezzlement	2	6		1	5	4	8	2	1	7	2	1
Extortion/Blackmail	3	5	3	2	2	1	2	3	5	2	5	3
False Pretenses/Swindle/Confidence Game	165	158	170	167	122	176	135	164	158	132	134	142
Credit Card/Automated Teller Machine Fraud	66	49	38	28	34	37	53	44	51	44	49	45
Impersonation	32	57	45	31	23	32	30	33	19	18	29	27
Welfare Fraud	2	31	15	31	2	2	30	2	17	3	2	1
Wire Fraud	37	31	23	17	12	7	8	18	13	9	10	9
Identity Theft	23	24	24	26	11	15	20	13	9	7	9	6
Hacking/Computer Invasion	23	24	24	20	11	13	20	13	9	,	9	1
Robbery	7	10	5	15	8	13	16	19	22	11	15	22
				15		13	10	19		11	13	
Pocket-picking	2	1	3	4	1		_		2	2	4	1
Purse-snatching	100		2	***	100	1	5	2	2	5	4	2
Shoplifting The A Form Political	199	221	180	200	180	176	188	192	177	242	247	243
Theft From Building	69	54	84	92	98	85	75	92	98	80	85	78
Theft From Coin Operated Machine or Device	2		1				1	1	4			
Theft From Motor Vehicle	129	69	97	108	142	131	161	190	189	153	173	106
Theft of Motor Vehicle Parts/Accessories	48	41	51	59	60	57	66	82	79	54	69	44
All Other Larceny	444	379	476	538	596	715	732	775	768	743	632	639
Motor Vehicle Theft	83	61	51	48	66	99	93	88	93	79	84	57
Stolen Property Offenses	9	9	11	11	10	6	13	15	9	8	3	8
Crimes Against Society	327	282	452	471	416	423	396	437	387	352	327	271
Drug/Narcotic Violations	265	227	373	405	351	352	326	372	326	291	283	229
Drug Equipment Violations	37	30	54	50	42	34	47	38	35	33	21	11
Betting/Wagering												
Operating/Promoting/Assisting Gambling				1								
Gambling Equipment Violations												
Sports Tampering												
Pornography/Obscene Material	11	19	18	13	12	18	13	12	12	5	6	11
Prostitution	1		2		1	1	1	1	1		1	
Assisting or Promoting Prostitution		1		1	1	2	1			1		
Purchasing Prostitution	1			1								
Weapon Law Violations	31	19	35	31	30	40	34	42	34	36	27	31
Animal Cruelty	2	7	3	8	5	4	4	3	2	3	5	1
,		,	ر ا	O	J			J		5		1

Murder and Non-Negligent Manslaughter

**Aggravated Assault** 

VIOLENT CRIMES

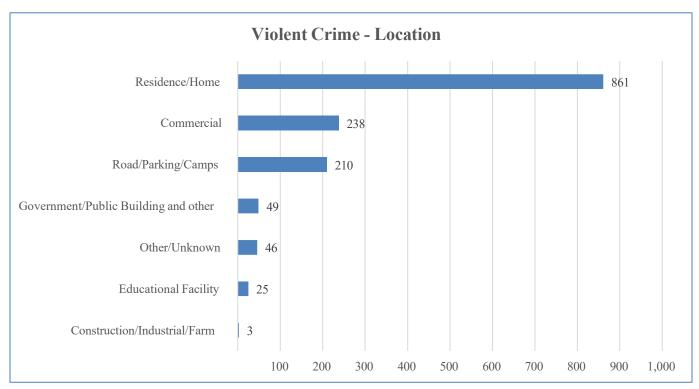
Robbery

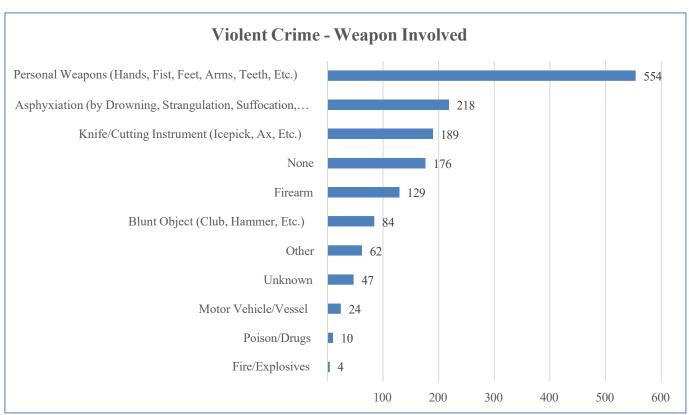
Rape

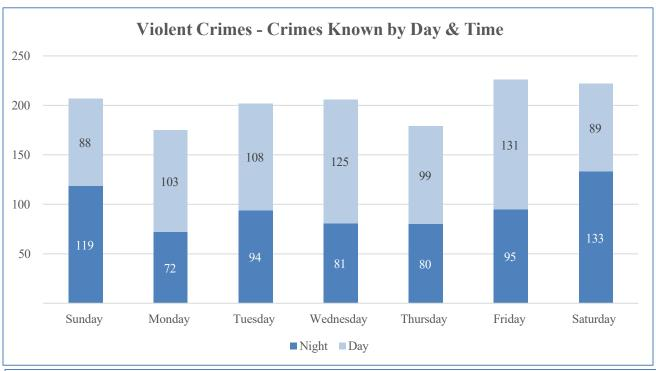
#### **Violent Crimes Rates for 2021**

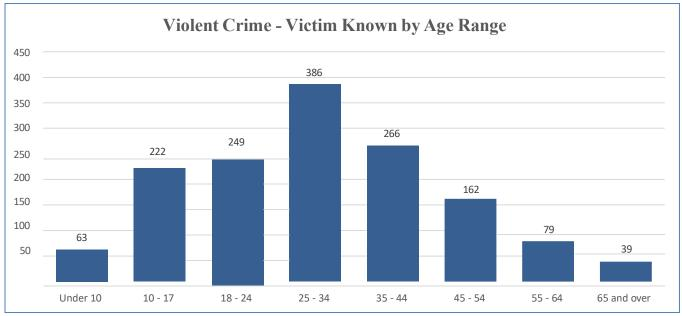
Offense Type	Number of Crimes	Crime Rate (per 1,000)		
Violent Crime Overall Crime Rate	1,511	1.10		
Murder and Nonnegligent Manslaughter	19	0.01		
Negligent Manslaughter	9	0.01		
Rape	468	0.34		
Aggravated Assault	852	0.62		
Robbery	163	0.12		

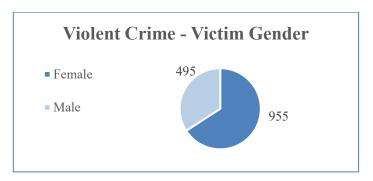
Crimes of violence involve the element of personal confrontation between the perpetrator and victim and entail the use of threat or violence. By their very nature, violent crimes- Murder, Rape, Aggravated Assault and Robbery are considered more serious than property crimes. The total number indicates only the number of incidents reported to police. 2021 Agencies reported a total of 1,432 **Violent offenses** which involved a total of 1,511 victims with reported injuries and no injuries. Reporting 1,432 **Violent Offenses**, 797 incidents cleared results in a 55.7% Clearance Rate.

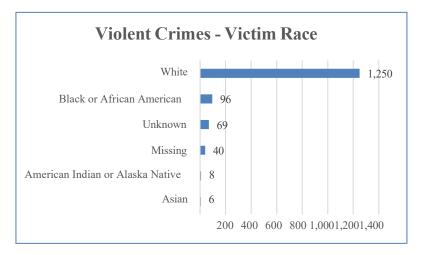


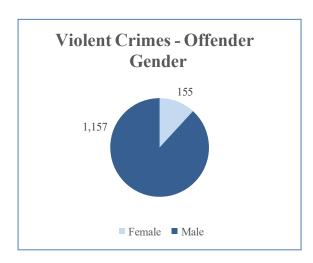


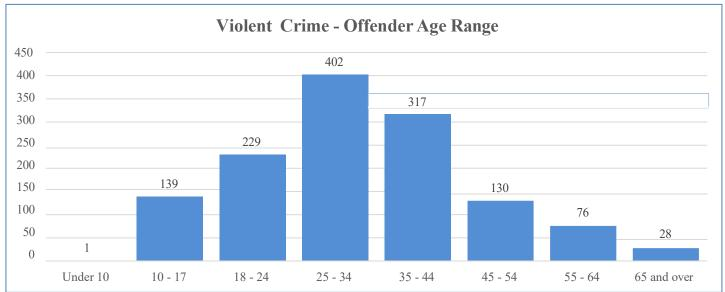


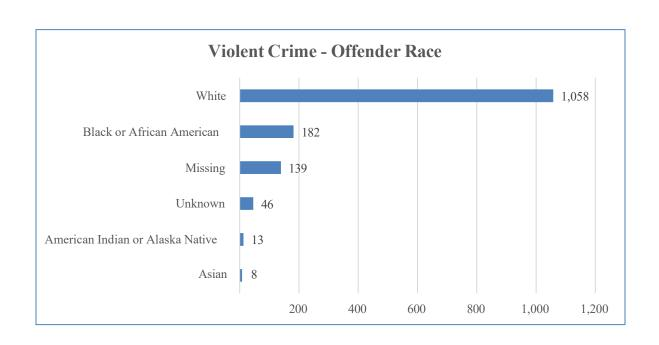


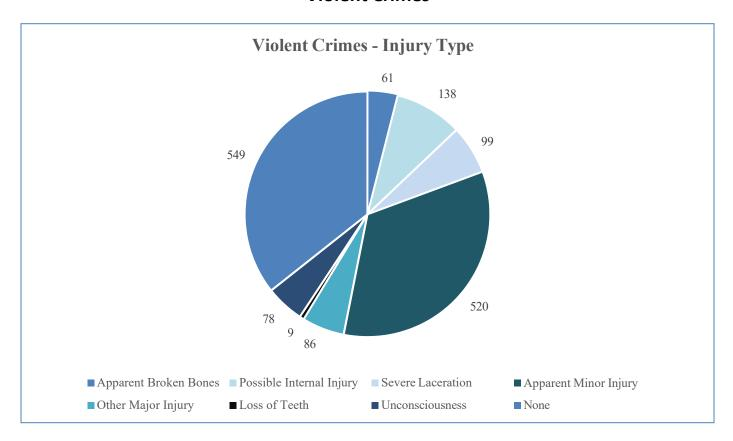


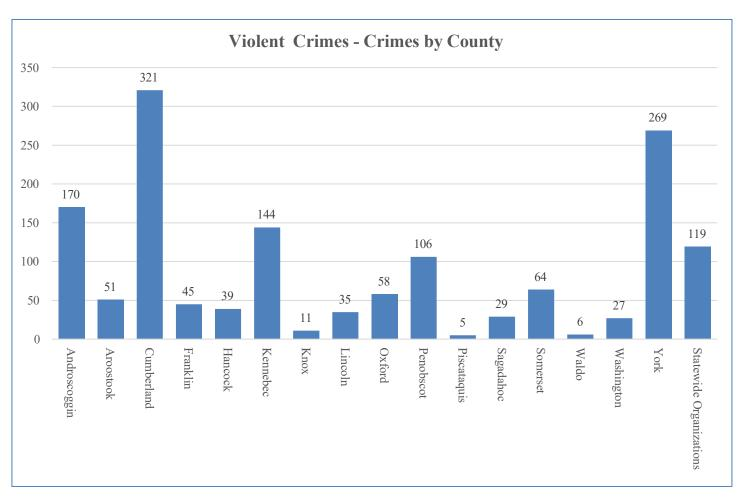


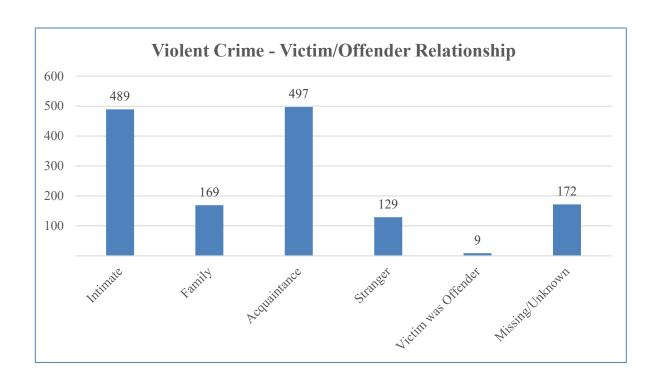












#### Murder and Non-Negligent Manslaughter

The willful killing of one Human being by another

#### **Aggravated Assault**

An unlawful attack by one person
upon another
wherein the offender uses a weapon or
displays it in
a threatening manner,
or the victim suffers obvious severe or
aggravated bodily injury involving
apparent broken bones, loose of teeth,
possible internal injury,
severe laceration, or loss of
consciousness

#### **Kidnapping/Abduction**

The unlawful seizure, transportation, and /or detention of a person against his/her will or of a minor without the consent of his/her custodial parent(s) or legal guardian

# Forcible Sex Offenses (Rape, Sodomy, Sexual Assault with Object, Fondling)

Any sexual act directed against another person, without the consent of the victim, including instances where the victim is incapable of giving consent

# CRIMES AGAINST PERSON

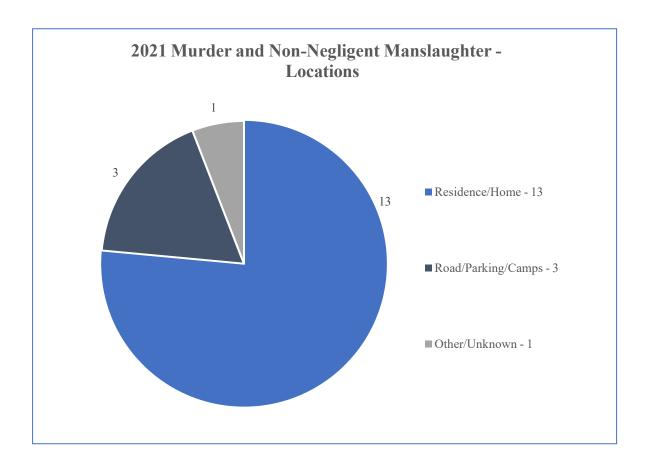
(Counts Victims of reported Crimes)

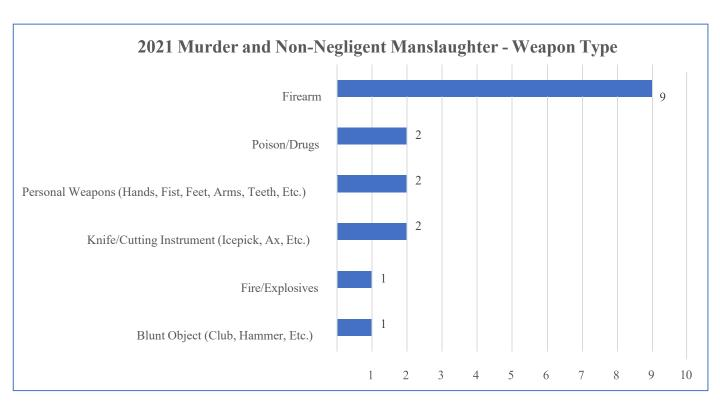
#### **Crimes Against Person Crime Rate**

Offense Type	Number of Crimes	Crime Rate (per 1,000)
Overall Crimes Against Person	13,391	9.76
Murder and Nonnegligent Manslaughter	19	0.01
Negligent Manslaughter	9	0.01
Kidnapping/Abduction	25	0.02
Rape	468	0.34
Sodomy	47	0.03
Sexual Assault With An Object	2	0.00
Fondling	473	0.34
Incest	13	0.01
Statutory Rape	68	0.05
Aggravated Assault	852	0.62
Simple Assault	6,800	4.96
Intimidation	4,613	3.36
Human Trafficking, Commercial Sex Acts	2	0.00

#### Murder and Non-Negligent Manslaughter

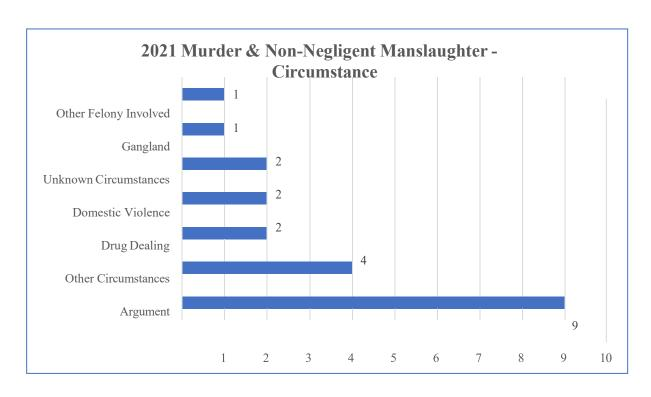
2021 Reporting agencies reported 17 incidents of Homicides, with 19 victims. 14 Incidents were either cleared by arrest or by exception. Resulting in a 82% clearance rate.





#### Murder and Non-Negligent Manslaughter





### Murder and Non-Negligent Manslaughter Victims and Offenders

Victim Gender	Victim Age	White	Black or African American	American Indian or Alaska Native	Asian	Native Hawaiian or Other Pacific Islander	Unknown
	Under 10						
	10 - 17	1					
	18 - 24						
Female	25 - 34						1
Temale	35 - 44	2					
	45 - 54	1					2
	55 - 64						
	65 and over						
	Under 10	2					
	10 - 17		1				
	18 - 24	1					
Male	25 - 34	1					1
Iviaic	35 - 44						
	45 - 54	4					1
	55 - 64						
	65 and over	1					

Offender Gender	Offender Age	White	Black or African American	American Indian or Alaska Native	Asian	Native Hawaiian or Other Pacific Islander	Unknown
	10 - 17						
	18 - 24	1					
	25 - 34	1					
Female	35 - 44	2					
	45 - 54						
	55 - 64						
	65 and over						
	10 - 17						
	18 - 24	4					
Male	25 - 34	4	2				
Tridic	35 - 44		1				
	45 - 54			_			1
	55 - 64	2					
	65 and over	1					

# UCR Summary - Homicide Report: 09A Murder and Nonnegligent Manslaughter Maine - ME, 2021 Agencies reported 17 Incidents of Homicides, and 19 Victims Data

#### **Source: Combined SRS/NIBRS**

			Victi	m(s)		(	Offen	der(s)					
Agency and Incident Month	Situation	Age	Sex	Race	Hispanic or Latino	Age	Sex	Race	Hispanic or Latino	Relationship of Victim to Offender	Circumstances	Weapon Used	
State Police New Sharon 01/2021	Single victim/single offender	42	F	W	N	55	М	W	N	Wife	Other Arguments / DV	Handgun	
State Police Turner	Multiple victims/single	52	М	W	N	24	М	w	N	Other - Known to Victim	Other	Knife/Cutting	
02/2021	offender	48	F	V	N					Other - Known to Victim	Other	Instrument	
York PD 03/2021	Single victim/single offender	35	F	w	N	33	М	В	М	Girlfriend	Other Arguments / DV	Blunt Object	
State Police Warren 05/2021	Single victim/single offender	54	F	U	N	61	М	W	Ν	Acquaintance	Unable to Determine	Other	
Old Town PD 06/2021	Single victim/single offender	3	F	W	N	28	F	W	U	Daughter	Unable to Determine	Drugs/Narcotics/ Sleeping Pills	
State Police Standish 06/2021	Single victim/single offender	30	F	U	N	34	М	W	U	Girlfriend	Other Arguments / DV	Handgun	
State Police Limington	Multiple victims/single	47	F	U	N	21	М	w	N	Mother	Other Arguments	Firearm (Type Not	
06/2021	offender	45	Μ	U	N					Other - Known to Victim	Other Arguments	Stated)	
State Police Stockton Springs 06/2021	Single victim/single offender	3	М	w	N	35	F	W	N	Son	Unable to Determine	Personal Weapons	
State Police Somerville 06/2021	Single victim/single offender	48	М	W	N	31	М	W	N	Acquaintance	Other Arguments	Handgun	
						13	М	В	N				
Fire Marshal Lewiston 09/2021	Single victim/multiple offenders	70	М	w	N	13	М	В	Ν	Stranger	Arson	Fire/Incendiary Device	
						14	М	В	N				
Biddeford PD 09/2021	Single victim/single offender	31	М	W	N	30	М	W	М	Neighbor	Other Arguments	Handgun	

# UCR Summary - Homicide Report: 09A Murder and Nonnegligent Manslaughter Maine - ME, 2021 Agencies reported 17 Incidents of Homicides, and 19 Victims Data

#### **Source: Combined SRS/NIBRS**

			Victi	m(s)		Offender(s)			)			
Agency and Incident Month	Situation	Age	Sex	Race	Hispanic or Latino	Age	Sex	Race	Hispanic or Latino	Relationship of Victim to Offender	Circumstances	Weapon Used
Lincoln PD 10/2021	Single victim/single offender	51	М	W	N	88	М	w	N	Son	Other Arguments	Handgun
Fryeburg PD 10/2021	Single victim/single offender	28	М	U	Υ	46	М	U	М	Acquaintance	Other Arguments	Knife/Cutting Instrument
State Police Machias 11/2021	Single victim/multiple offenders	17	М	В	Y	23	М	W	Ν	Other - Known to Victim	Robbery	Handgun
						23	М	w	U			
						41	М	В	Υ			
						27	М	В	Υ			
						30	М	w	Υ			
Oakland PD 11/2021	Single victim/single offender	1	М	W	N	21	F	w	N	Son	Unable to Determine	Drugs/Narcotics / Sleeping Pills
State Police Hiram 11/2021	Single victim/single offender	18	М	W	N	22	М	w	N	Stranger	Other Arguments	Handgun
State Police Perry 12/2021	Single victim/single offender	50	М	W	N	40	F	w	N	Boyfriend	Other Arguments	Handgun

#### UCR Summary - Homicide Report: 09B Negligent Manslaughter

#### Maine - ME, 2021 Agencies reported 6 Incidents of Negligent Manslaughter, and 8 Victims

#### **Data Source: Combined SRS/NIBRS**

		Victim(s)				Offen	der(s	)			
Agency and Incident Month	Situation	Age	xəS	Race	Hispanic or Latino	Age	xəS	Race	Hispanic or Latino	Relationship of Victim to Offender	Weapon Used
Gorham 04/14/2021	Single victim/single offender	3	M	W	N	13	F	W	N	Acquaintance	Motor Vehicle / Vessel
York SO 05/09/2021	Single victim/single offender	27	F	W	N	51	M	W	U	Boyfriend / Girlfriend	Motor Vehicle / Vessel
Brewer PD 05/31/2021	Single victim/single offender	BB	M	W	U	36	М	W	N	Child	Personal Weapons (Hands, Fists, Feet, Arms, Teeth, Etc.)
York SO 07/31/2021	Multiple victims/single	12	M	W	N	64	М	W	U	Stranger	Motor Vehicle / Vessel
	offender	45	M	W	N					Stranger	
Old Town PD 08/29/2021	Single victim/single offender	BB	M	W	U	28	M	W	U	Child	Personal Weapons (Hands, Fists, Feet, Arms, Teeth, Etc.)
Lincoln SO 12/31/2021	Multiple victims/single	6	M	W	N	39	M	W	N	Stran\	Motor Vehicle /
	offender	69	F	W	N					Stranger	Vessel

#### UCR Summary - Homicide Report: 09C Justifiable Homicide Maine -

#### ME, 2021 Agencies reported 5 Incidents of Justifiable Homicide

#### **Data Source: Combined SRS/NIBRS**

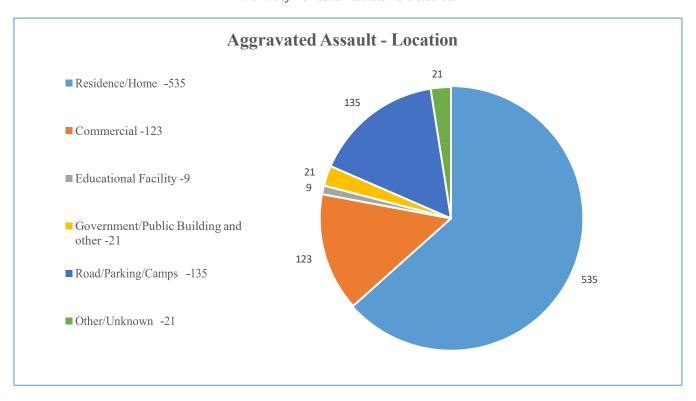
			Victi	m(s)		Offender(s)						
Agency / Incident Month	Situation	Age	xəS	Race	Hispanic or Latino	Age	xəS	Race	Hispanic or Latino	Relationship of Victim to Offender	Circumstances	Weapon Used
Auburn PD 09/2021	Single victim/single offender	36	M	W	N	21	M	W	М	Stranger	Felon Killed by Police Officer	Handgun
Augusta PD 10/2021	Single victim/multiple offenders	34	M	W	N	37	М	W	M	Stranger	Felon Killed by Police Officer	Handgun
						24	М	W	M	Stranger	Felon Killed by Police Officer	Handgun
Falmouth PD 10/2021	Single victim/multiple offenders	51	М	W	N	24	М	W	М	Stranger	Felon Killed by Police Officer	Handgun
						42	М	W	М	Stranger	Felon Killed by Police Officer	Handgun
Presque Isle PD 07/2021	Single victim/single offender	53	M	U	N	37	M	W	N	Stranger	Felon Killed by Police Officer	Handgun
Waterville PD 02/2021	Single victim/single offender	32	М	W	N	26	М	W	М	Stranger	Felon Killed by Police Officer	Handgun

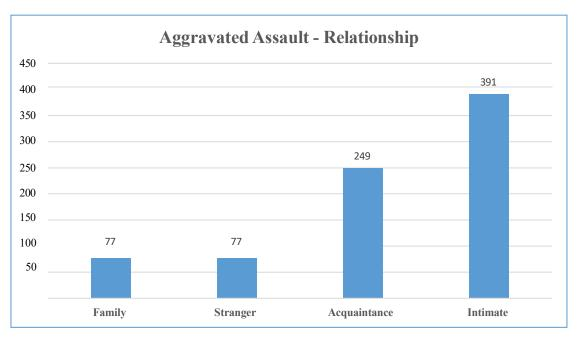
#### **Aggravated Assault**

During 2021 there was a total of 11,180 Assault offenses reported which include Aggravated Assault, Simple Assault and Intimidation.

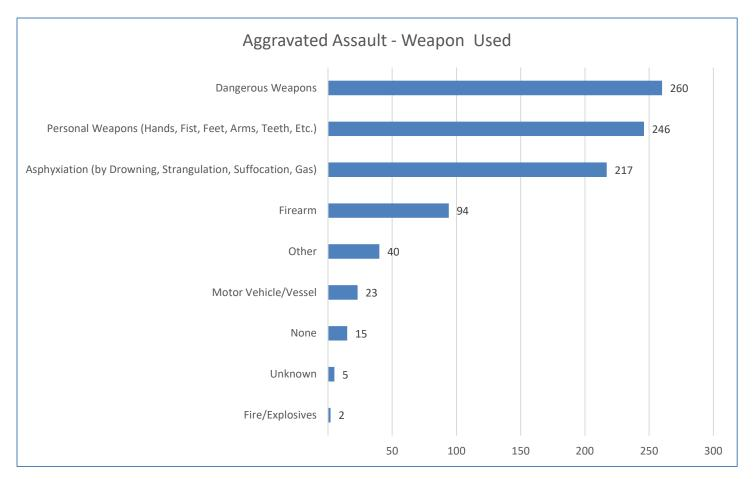
Reporting a clearance rate of 55.54%. 3,939 of these incidents were reported as being Domestic violence related.

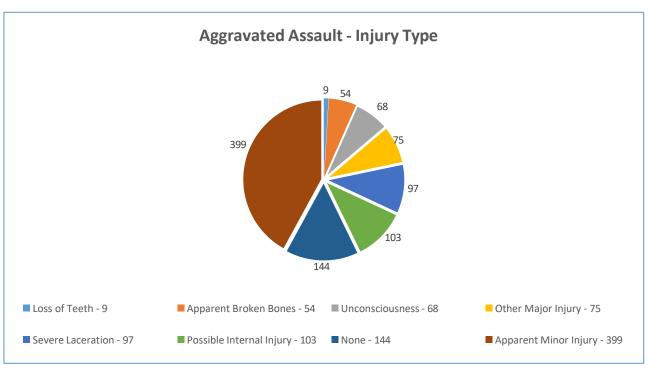
79.92% of Domestic Assaults were cleared.



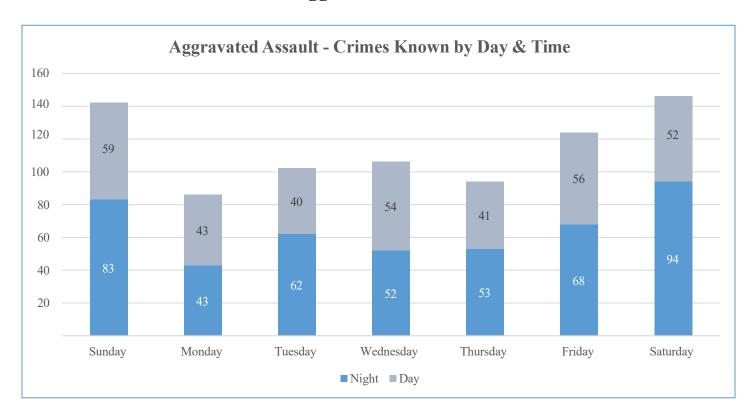


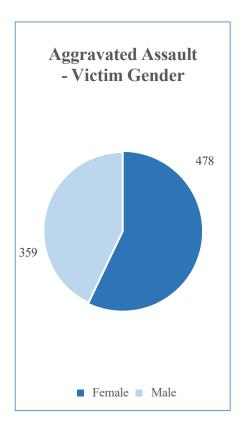
#### **Aggravated Assault**

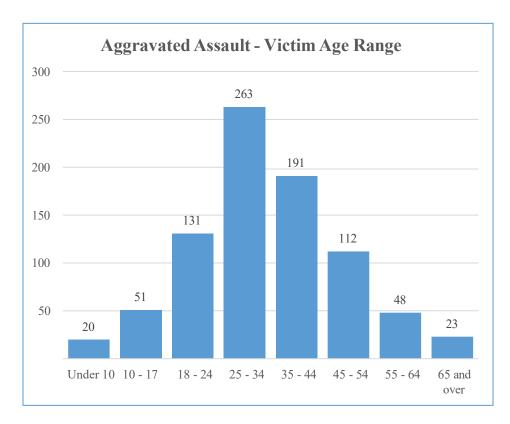




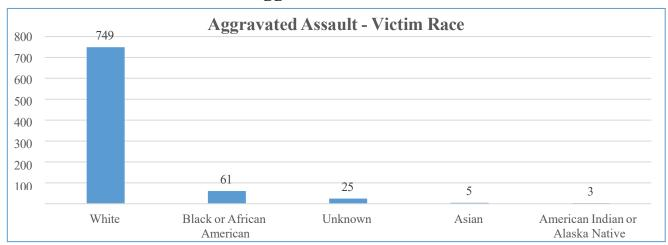
## **Aggravated Assault**

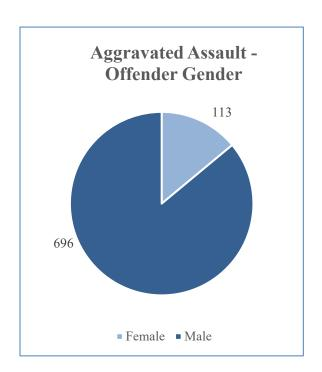


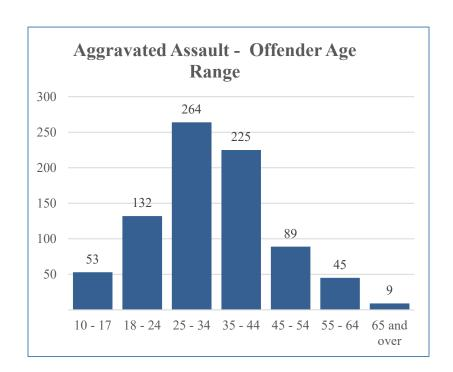


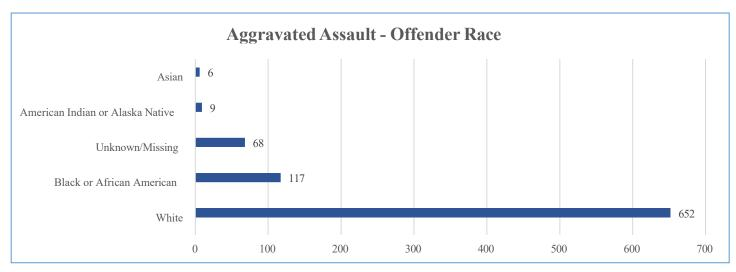


## **Aggravated Assault**









## **Domestic Violence**

Due to problems of abuse and domestic violence between family or household members, the 109th Maine Legislature enacted a law entitled "An Act Concerning Abuse between Household and Family Members." The law, Chapter 578 of the Public Laws of 1979, mandates the reporting of domestic violence data by law enforcement agencies and the collection of such data (Title 19, § 770 [1]) by the Uniform Crime Reporting Unit, State Bureau of Identification, Department of Public Safety.

Domestic Violence is a crime against person in NIBRS, therefore incidents are reported based on the number of victims involved in the incident. The categories that are selected to report a DV incident for this report are Simple Assault and Aggravated Assault. Domestic Violence report is a Maine report that is published according to Maine Statutes. Definitions being "Family or household members", present or former spouses or domestic partners, Individuals presently or formerly living together as spouses, Parents of the same child, adult household members related by consanguinity or affinity, Minor children of a parent or guardian when the defendant is an adult household member of that parent or guardian, Individual presently or formerly living together and Individuals who are or were sexual partners. The relationship between the victim and the suspect reflects whether the incident is reported as a domestic violence incident.

2021 was a transition year for all law enforcement agencies in Maine to begin reporting crime statistics in the new NIBRS format. With this new reporting change, and additional victim/offender relationship being submitted in an automated format, there has been an increase in the number of reported domestic violence incidents for 2021. This is most likely due to more accurate and expanded relationship data available under the new reporting system, and the now automated process for NIBRS data to be checked for errors and missing information.

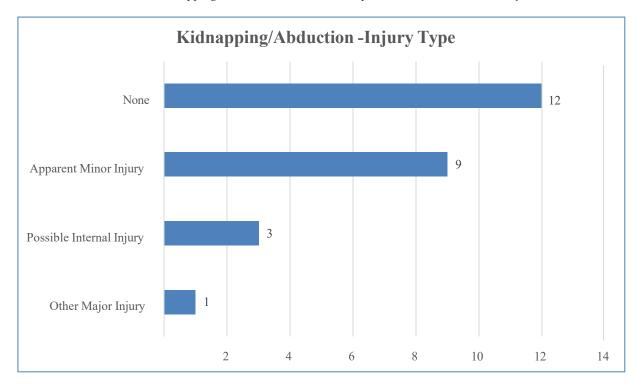
#### During 2021:

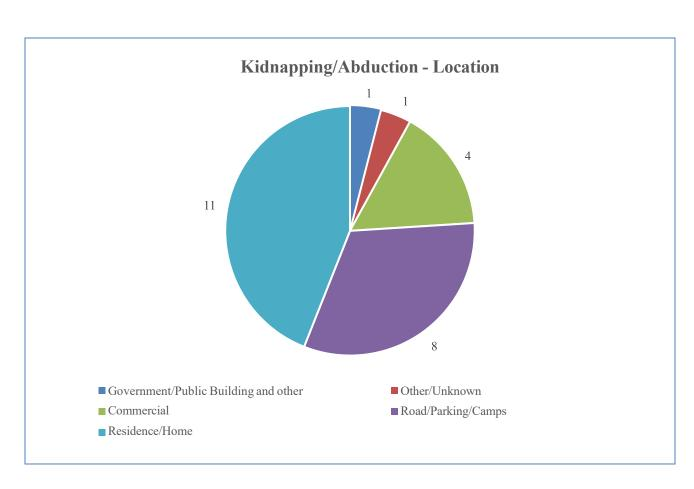
- Of a grand total of 12,072 reported assaults, 3,941 were reported as domestic based on the victim/offender relationship reported.
- Domestic assaults increased 13.6% (473 offenses) from the 2020 figure of 3,468
- Law enforcement agencies cleared 2,913 domestic assaults for a clearance rate of 74%.
- Of the 3,941 domestic assaults, 3,111 involved personal weapons (hands, fists, feet).

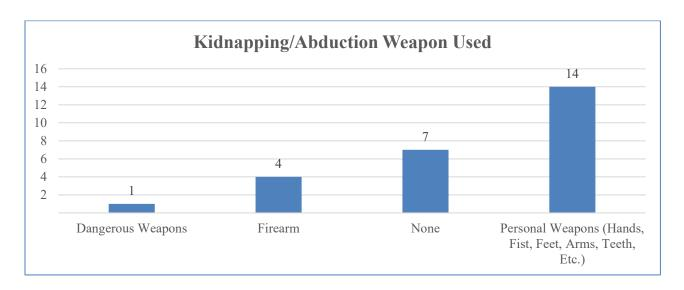
## **Domestic Violence Assault by County**

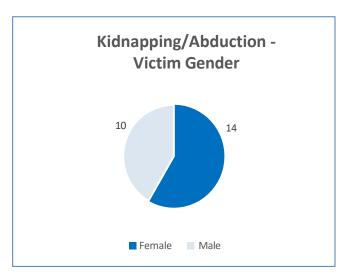
	Incident Date							1	Numb	er of V	Victim	S						
	Jurisdiction by Geography									2021								
Offense Type	Victim to Offender Relationship	Androscoggin	Aroostook	Cumberland	Franklin	Hancock	Kennebec	Knox	Lincoln	Oxford	Penobscot	Piscataquis	Sagadahoc	Somerset	Waldo	Washington	York	Maine State Police
	Spouse	6	5	15	1	2	7		1	2	3		2	2			12	8
	Ex-Spouse	2	1	1							2		1					2
	Common-Law Spouse	2	1	1														1
	Boyfriend/Girlfriend	29	12	62	13	9	29	3	3	13	14	1	12	8	1	5	38	19
	Ex-Relationship (Ex-boyfriend/girlfriend)	10		8	2		3							2			15	
	Child	1		8		1	1	2	3	1	1			1		2	3	1
Assaul	Stepchild													1			2	
ated ∤	Grandchild			2					1							1		
Aggravated Assault	Sibling (Brother or Sister)		1								1		1	2			3	
7	Stepsibling	1															1	
	Parent	3		6	1	1	1									1	4	1
	Stepparent					1												
	Grandparent																1	
	In-Law								1							1		1
	Other Family Member		1	3	1		3				2							2
	Spouse	49	27	76	21	8	72	10	23	9	35	3	12	32	11	12	94	50
	Ex-Spouse	8	10	13	4	1	16	1	1	2	8	2	2	4		1	7	7
	Common-Law Spouse	8	2	9		2		2	1		1						2	1
	Boyfriend/Girlfriend	165	64	225	31	40	213	33	27	31	170	20	33	78	27	27	206	124
	Ex-Relationship (Ex-boyfriend/girlfriend)	44	7	45	8		54		13	1				22	1	5	75	
	Child	23	9	28	6	10	40	3	21	6	15	2	1	19	2	9	60	26
ault	Stepchild	6		1			8		10					4	2	1	6	3
Simple Assault	Grandchild	2	1	1	1			1	1		2			1			3	1
Simp	Sibling (Brother or Sister)	16	8	17	10	2	23	1	4	8	6	2		8	1	2	24	12
	Stepsibling	1	1	1		1	1					1		2			1	
	Parent	19	19	54	13	9	37	10	10	9	21	4	6	20	3	7	44	29
	Stepparent	6	3	3	3	1	3			3				4		1	3	3
	Grandparent	-	4	2		1	6	1		1	1		1	9		1	6	6
	In-Law	2		1	1		5		1		1			3			3	2
	Other Family Member	3	5	14	8	4	17	3	3	5	12	1		8	3	7	17	22

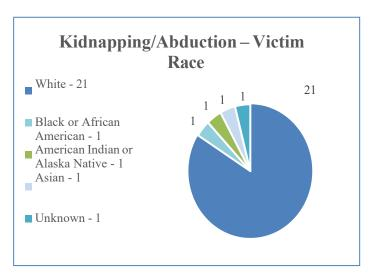
In 2021, 25 Kidnapping/Abduction incidents were reported, with a clearance rate of 52%

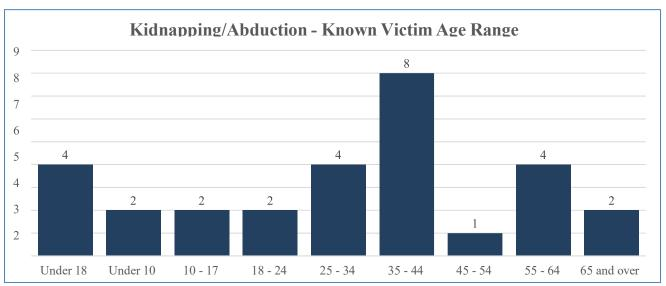


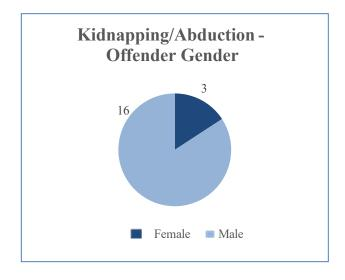


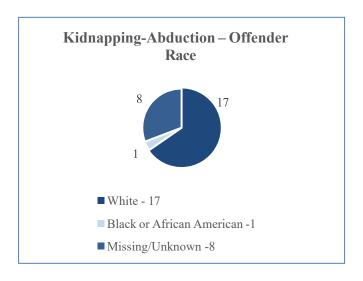


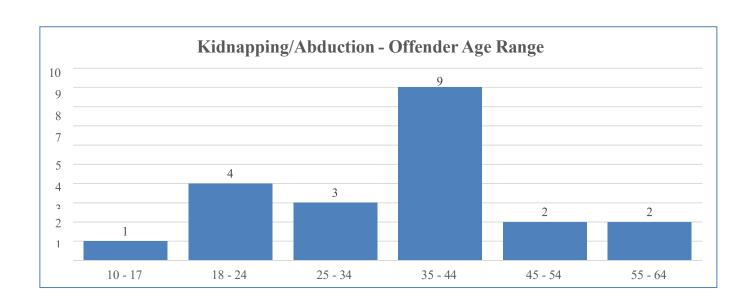


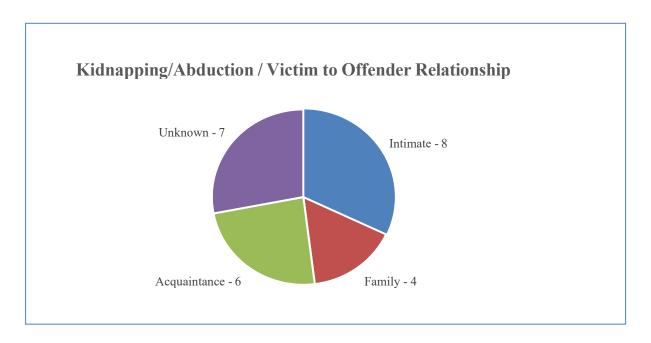


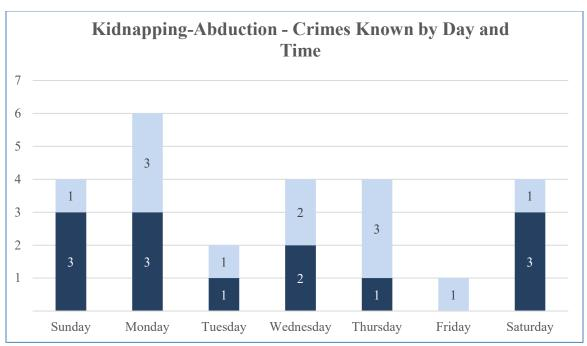






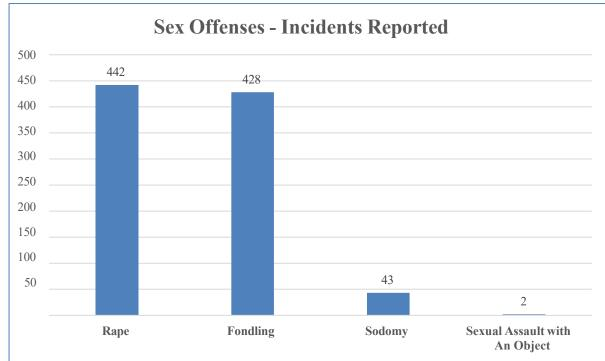


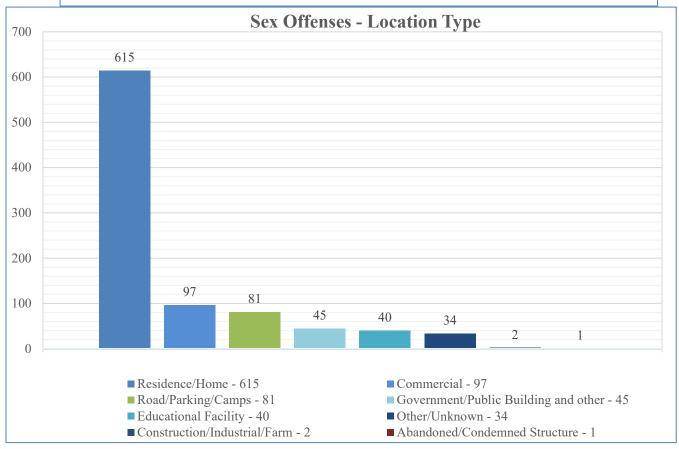




#### **Sex Offenses**

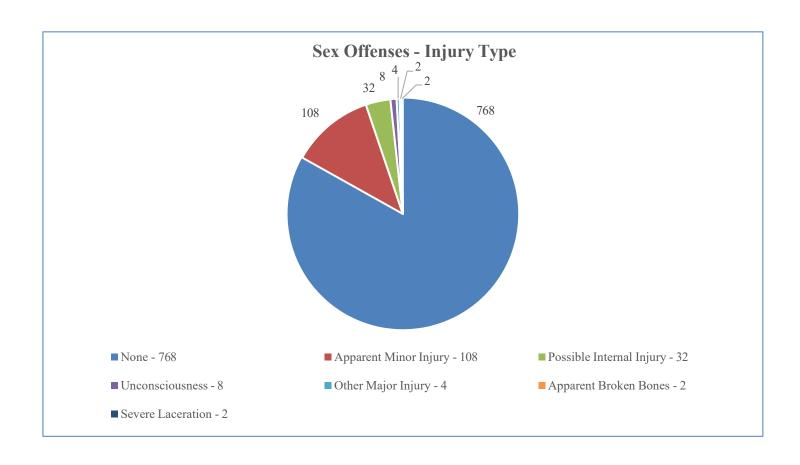
Forcible Sex Offenses include Rape, Sodomy, Sexual Assault with an Object, and Forcible Fondling. In 2021, agencies reported a total of 915 incidents, resulting with 982 reported victims. Sex Offenses report a 29.47% clearance rate.



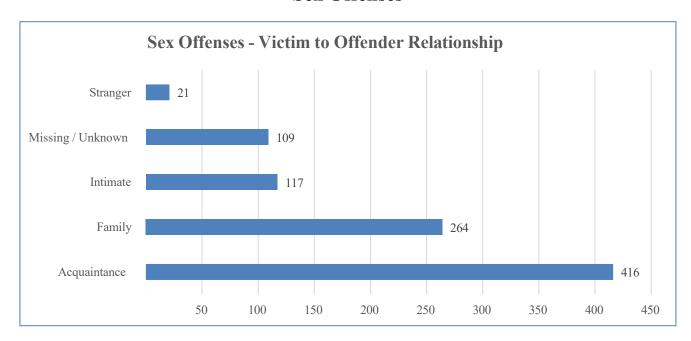


## **Sex Offenses**

		Offens	е Туре	
Type of Weapon/Force Involved	Rape	Sodomy	Sexual Assault with An Object	Fondling
Personal Weapons (Hands, Fist, Feet, Arms, Teeth, Etc.)	245	26	1	265
None	134	16		139
Unknown	35			13
Other	14			10
Poison/Drugs	8	1		
Firearm	6			4
Dangerous Weapons	2		1	
Asphyxiation (by Drowning, Strangulation, Suffocation, Gas)	2			



## **Sex Offenses**



INTIMATE: Number of				
Spouse	10			
Ex-Spouse	6			
Boyfriend/Girlfriend	58			
Ex-Relationship (Ex-boyfriend/girlfriend)	43			
FAMILY:				
Child	89			
Stepchild	20			
Grandchild	26			
Sibling (Brother or Sister)	45			
Stepsibling	19			
Stepparent	8			
In-Law	1			
Other Family Member	68			
ACQUAINTANCE:				
Child of Boyfriend/Girlfriend	17			
Baby sittee (the baby as victim)	3			
Friend	94			
Employee	5			
Neighbor	13			
Acquaintance	204			
Otherwise Known	82			
Stranger	21			
Unknown/Missing/ Victim Offender	109			

## **Sex Offenses Victims & Offenders**

## Victim Gender, Age Range and Race

Victim Gender	Age	White	Black or African American	American Indian or Alaska Native	Asian	Native Hawaiian or Other Pacific Islander	Unknown
	Under 10	37					2
	10 - 17	133	12	1			12
	18 - 24	77	5	1			12
Female	25 - 34	65	5				7
Temate	35 - 44	32	2	1			3
	45 - 54	10			1		3
	55 - 64	8	1				1
	65 and over	5					
	Under 10	6					
	10 - 17	7					1
	18 - 24	1		1			
Male	25 - 34	3					
1.luic	35 - 44	6					
	45 - 54						
	55 - 64	1					
	65 and over						

#### Offender Gender, Age Range and Race

Offender Gender	Age	White	Black or African American	American Indian or Alaska Native	Asian	Native Hawaiian or Other Pacific Islander	Unknown
	Under 10						
Female	10 - 17	3					
	18 - 24	3					
	25 - 34	8					
1 cmarc	35 - 44	3					
	45 - 54						
	55 - 64	6					
	Unknown						1
	Under 10	1					
	10 - 17	63	4		1		5
	18 - 24	57	10	1			5
Male	25 - 34	79	9	1			3
Iviaic	35 - 44	61	8				
	45 - 54	29	2				1
	55 - 64	26	2		1		1
	Unknown	3	1				3
	Under 10						
	10 - 17						
	18 - 24						
Unknown	25 - 34	1					
Cincilo Wil	35 - 44	1			_		
	45 - 54						
	55 - 64						
	Unknown						1

# Burglary/Breaking and Entering

The unlawful entry into a building or other structure with the intent to commit a felony or a theft.

#### **Robbery**

The taking or attempting to take anything of value under from the control, custody, or care of another person by force or threat of force and/or by putting the victim in fear of immediate harm

# CRIMES AGAINST PROPERTY

#### Larceny

The unlawful taking, carrying, leading, or riding away of property from the possession or constructive possession of another person

#### **Motor Vehicle Theft**

The theft of a motor vehicle

#### **Fraud**

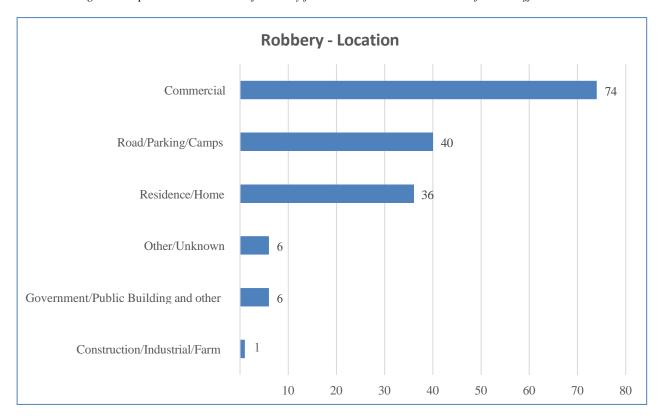
The intentional perversion of the truth for the purpose of inducing another person or other entity in reliance upon it to part with something of value or to surrender a legal right

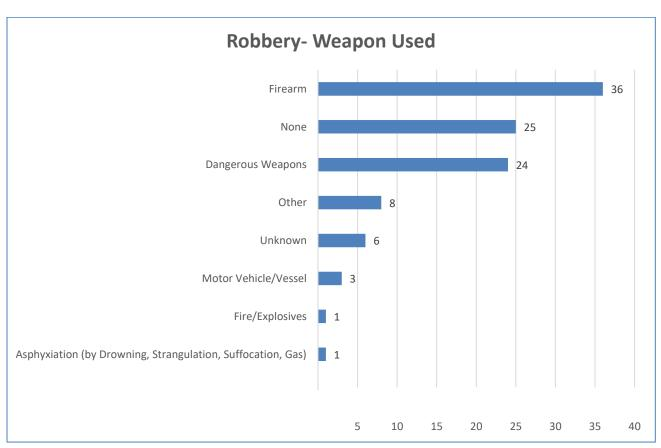
## **NIBRS Crimes Against Property - Crime Rates for 2021**

Offense Type	Number of Crimes	Crime Rate (per 1,000)
Crimes Against Property	26,285	19.15
Arson	167	0.12
Bribery	2	0.00
Burglary/Breaking & Entering	1,729	1.26
Counterfeiting/Forgery	471	0.34
Destruction/Damage/Vandalism of Property	6,230	4.54
Embezzlement	39	0.03
Extortion/Blackmail	36	0.03
False Pretenses/Swindle/Confidence Game	1,823	1.33
Credit Card/Automated Teller Machine Fraud	538	0.39
Impersonation	376	0.27
Welfare Fraud	14	0.01
Wire Fraud	194	0.14
Identity Theft	187	0.14
Hacking/Computer Invasion	2	0.00
Robbery	163	0.12
Pocket-picking	16	0.01
Purse-snatching	23	0.02
Shoplifting	2,445	1.78
Theft From Building	990	0.72
Theft From Coin Operated Machine or Device	9	0.01
Theft From Motor Vehicle	1,648	1.20
Theft of Motor Vehicle Parts/Accessories	710	0.52
All Other Larceny	7,438	5.42
Motor Vehicle Theft	923	0.67
Stolen Property Offenses	112	0.08

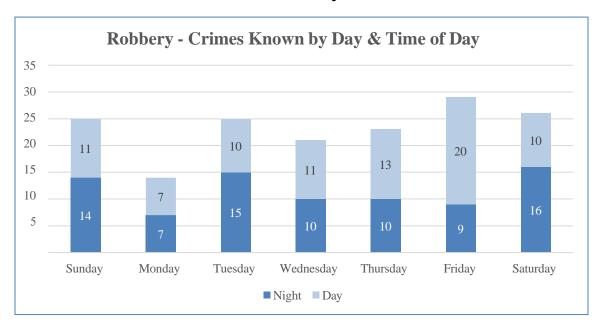
Robbery

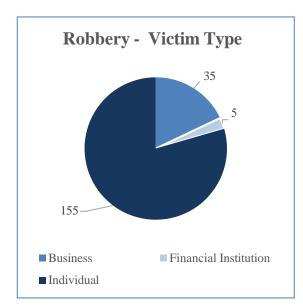
Agencies reported 163 Incidents of Robbery for 2021. With a clearance rate of 46.6% offenses cleared.

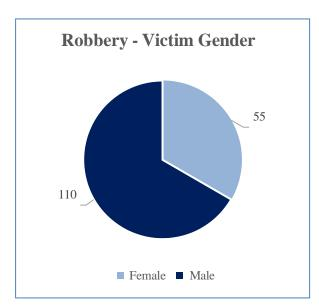


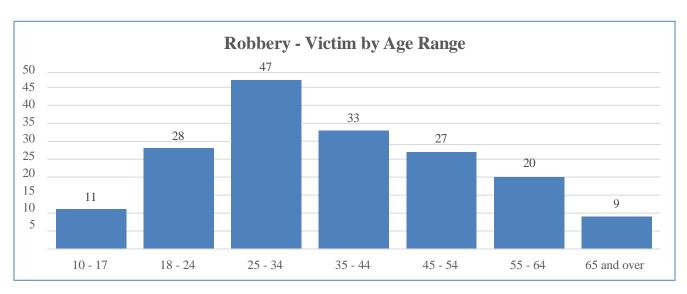


## Robbery

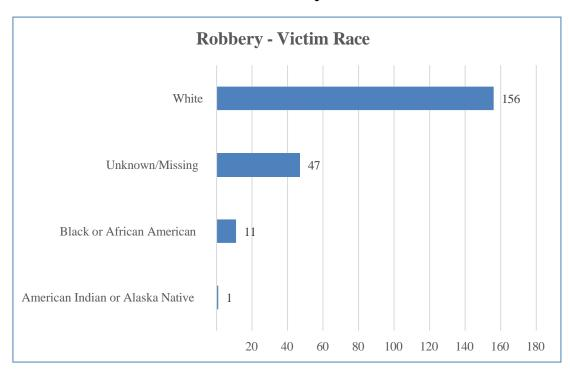


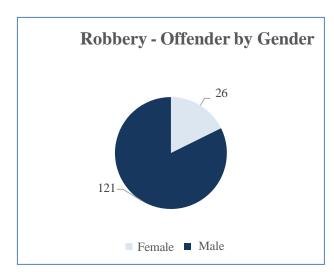


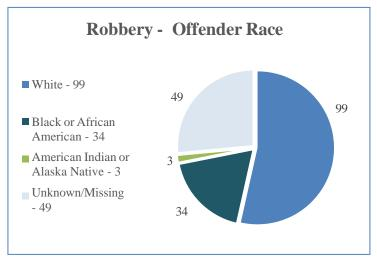


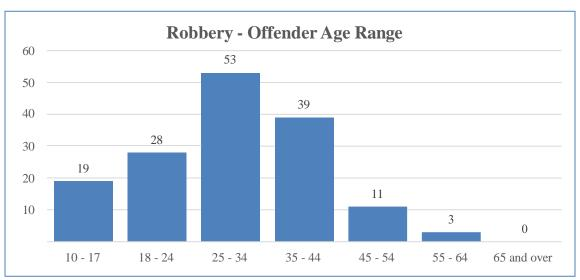


## **Robbery**







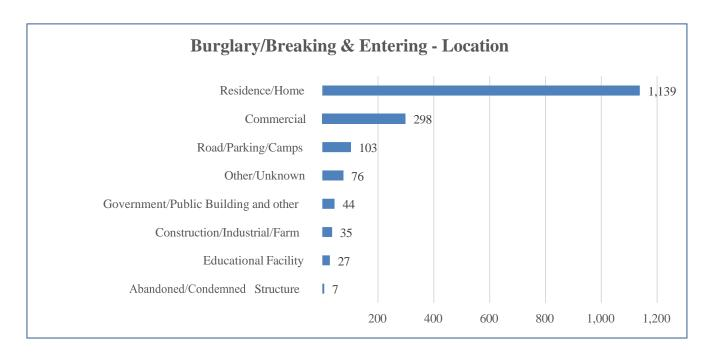


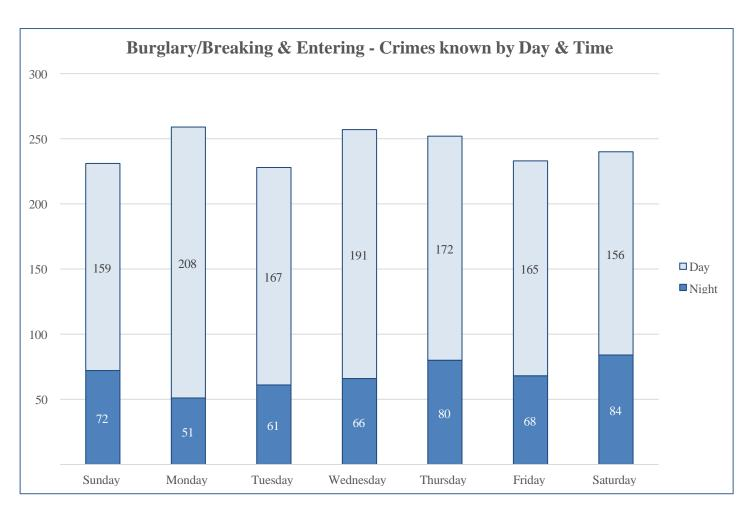
## Robbery

	20	021 Robbery	Type by Cou	nty		
	Residence/Home	Commercial	Government/ Public Building and other	Road/Parking/ Camps	Construction/ Industrial/Farm	Other/Unknown
Androscoggin	6	16	1	2		
Aroostook			1			
Cumberland	3	23		14	-	1
Franklin						
Hancock						
Kennebec	8	8	1	3		3
Knox						
Lincoln						
Oxford				1		
Penobscot	6	14	2	6	1	
Piscataquis		1				
Sagadahoc	1	1		2		
Somerset	5	3		3		1
Waldo						
Washington	2					
York	5	7	1	7		1
Maine State Police		1		2		

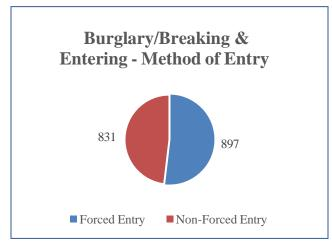
## **Burglary / Breaking & Entering**

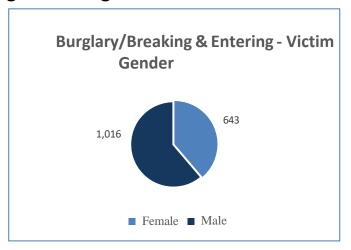
Agencies reported 1,729 Incidents of Burglary/Breaking & Entering for 2021. With a clearance rate of 22.40% offenses cleared.

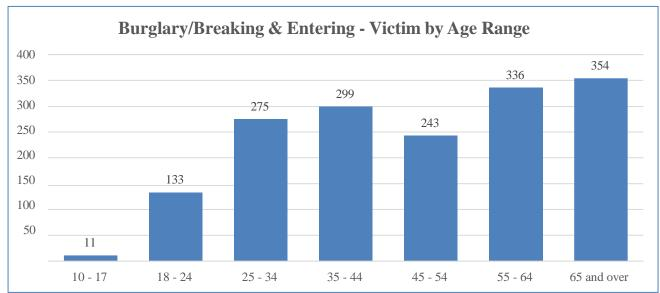


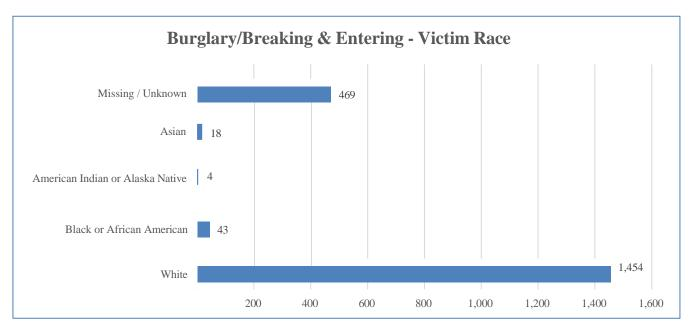


## **Burglary / Breaking & Entering**

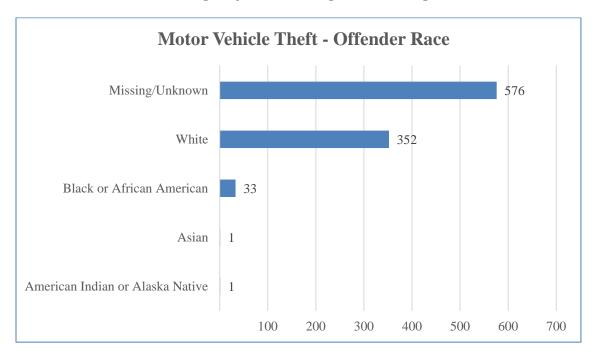


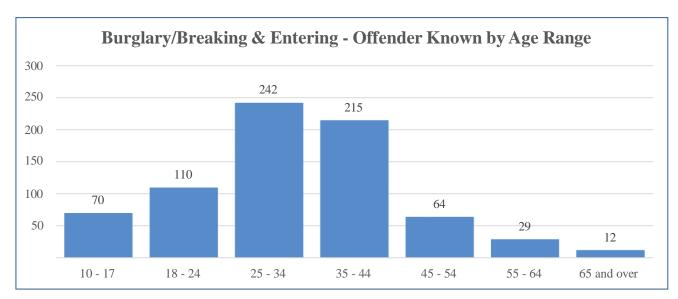


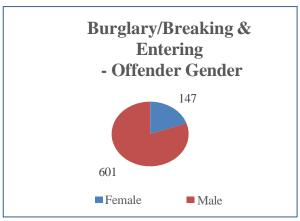




## **Burglary / Breaking & Entering**

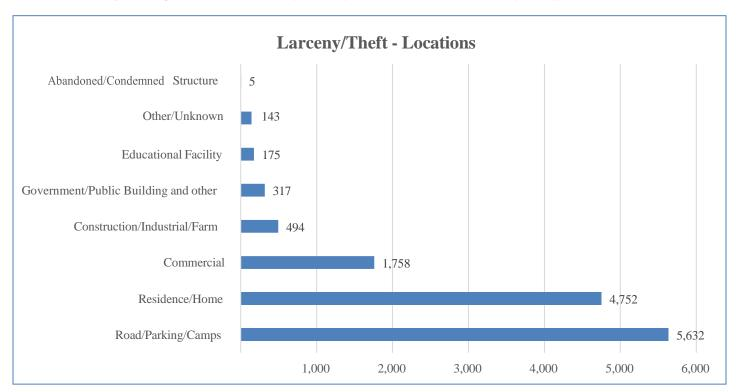


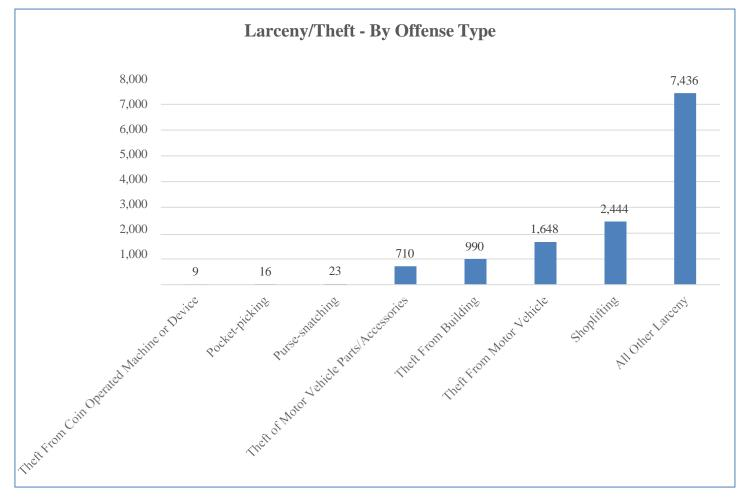




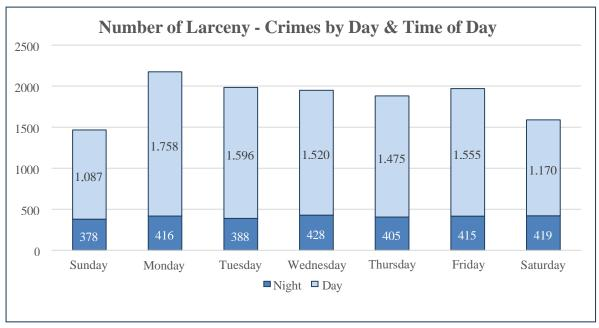
Larceny / Theft

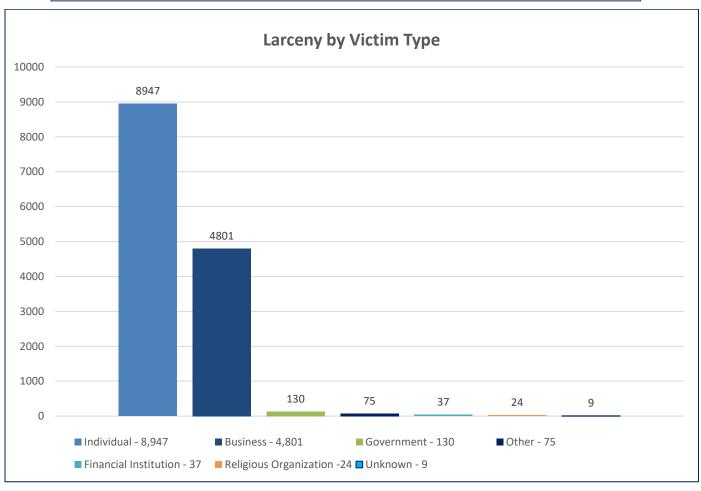
Agencies reported 13,276 Incidents of Larceny for 2021. With a clearance rate of 26% offenses cleared.



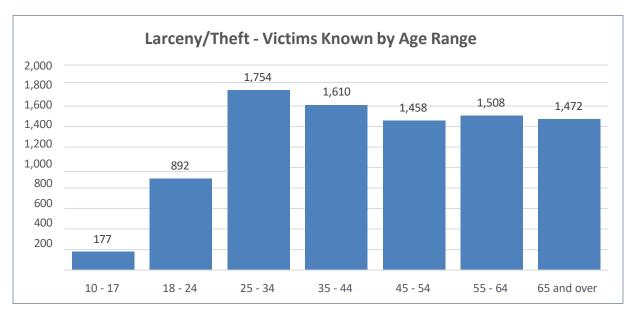


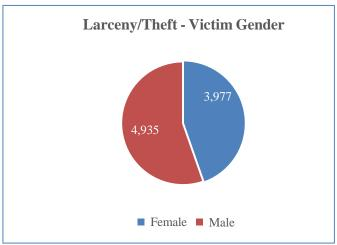
## Larceny/Theft

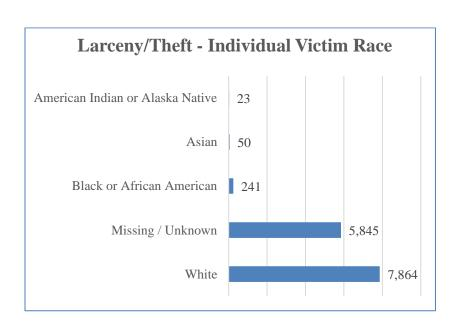




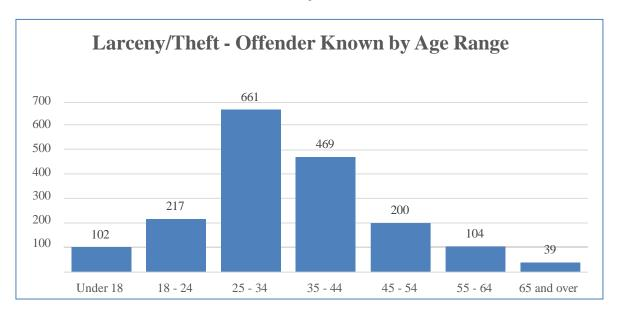
## Larceny/Theft

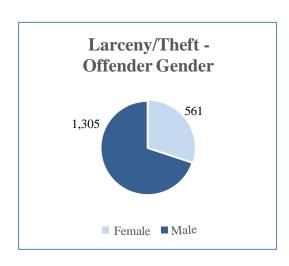


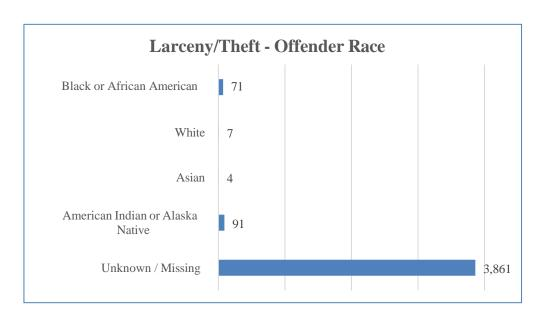




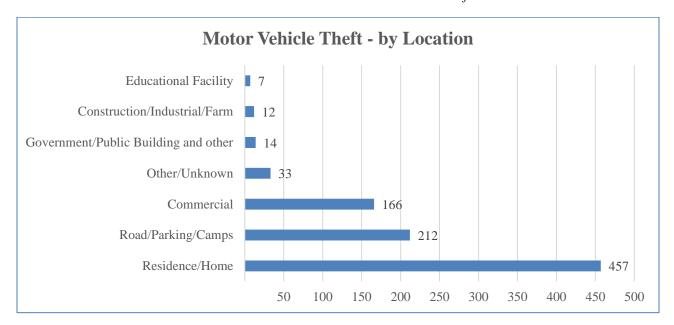
## Larceny/Theft

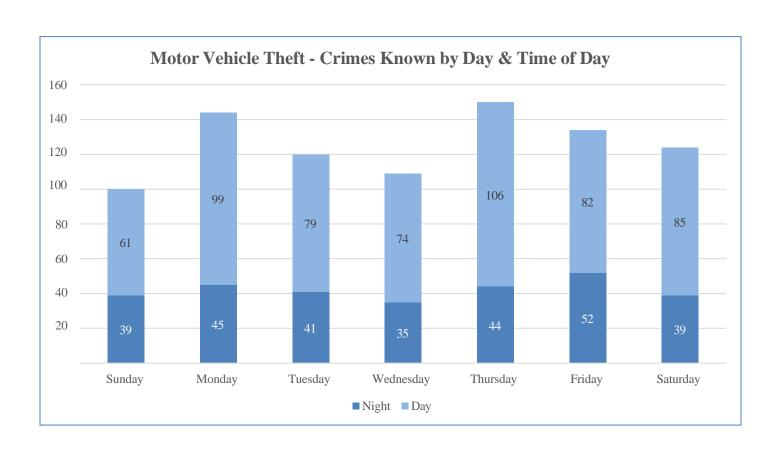


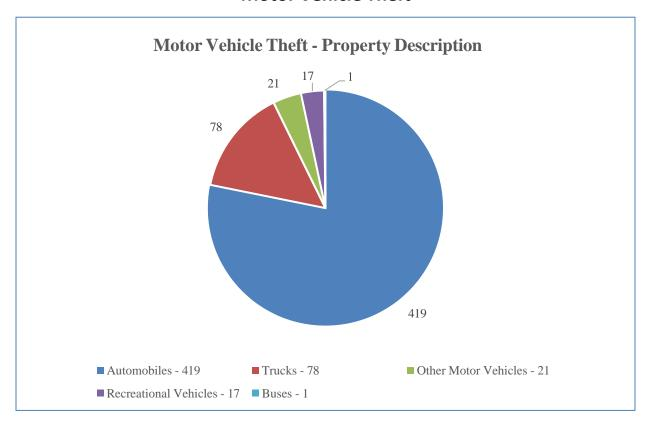


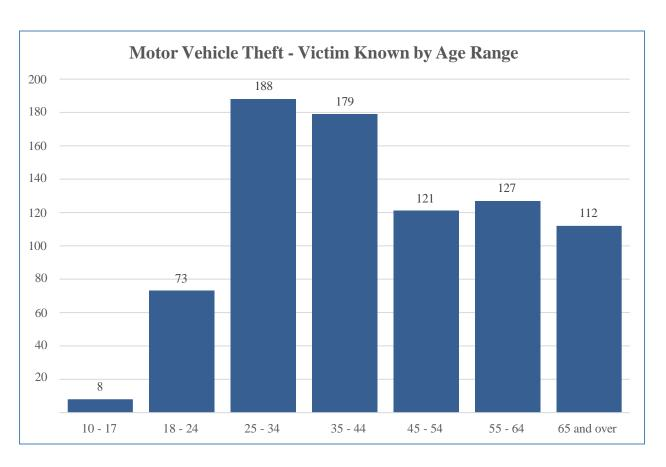


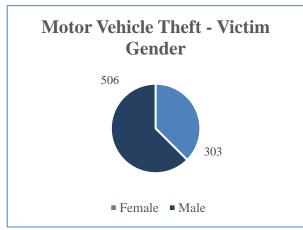
Agencies reported 901 incidents where motor vehicles were stolen. With a total of 906 vehicles stolen and 544 vehicles recovered. Clearance rate of 37.3%.

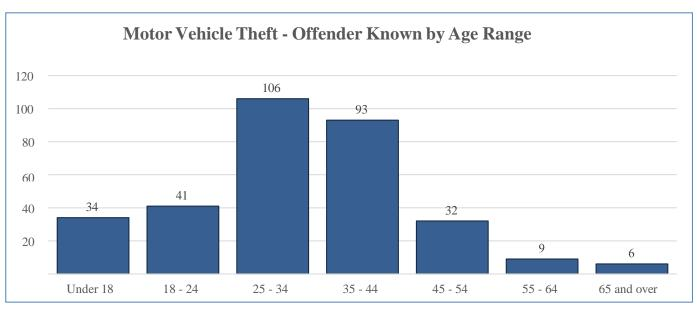


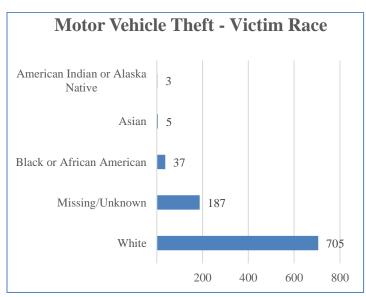


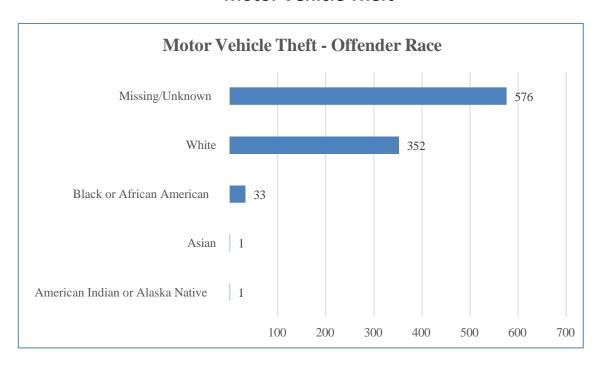


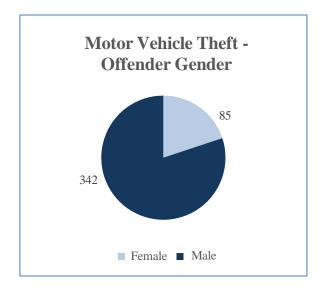








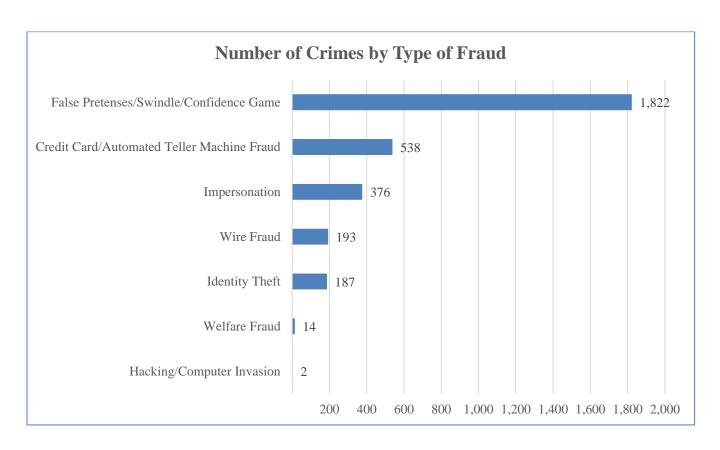


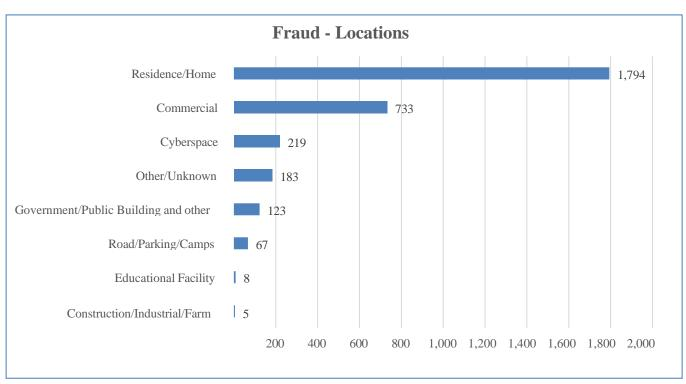




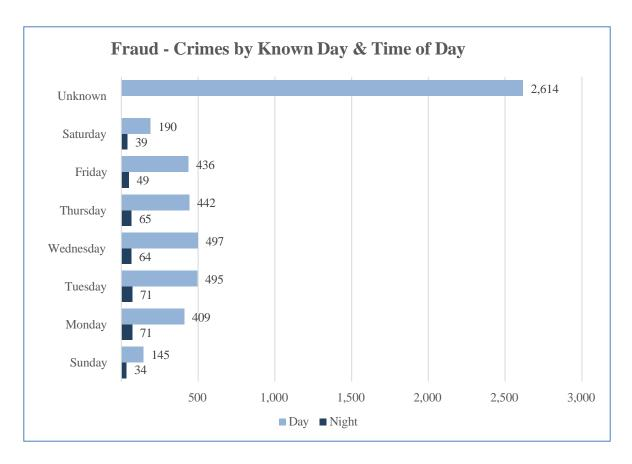
#### Fraud

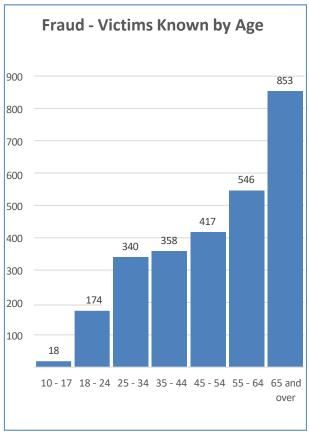
There were 3,132 incidents of Fraud reported by agencies for 2021. 338 Incident of Fraud were cleared resulting in a clearance rate of 10.8%.

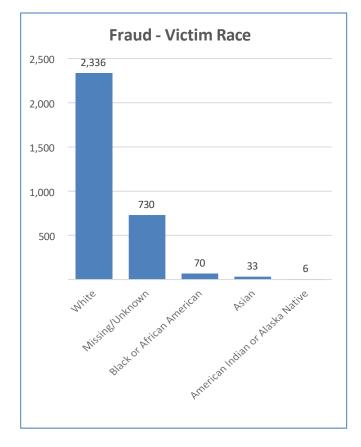




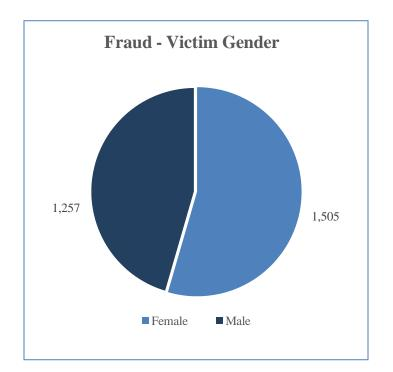
#### **Fraud**

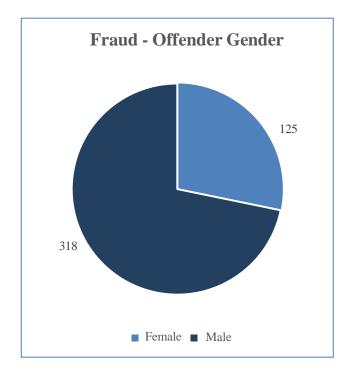


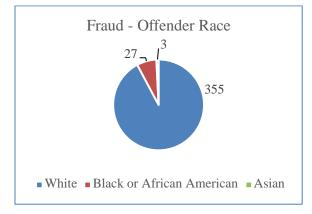


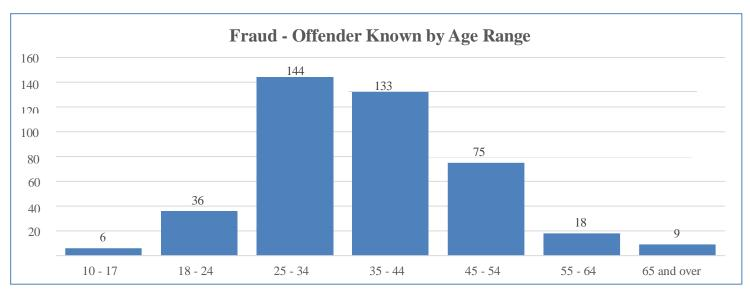


#### Fraud









# **Drug/Narcotic** Violations

The unlawful cultivation, manufacture distribution, sale, purchase, use, possession, transportation, or importation of any controlled substance.

#### **Drug Equipment Violations**

The unlawful, manufacture, sale, purchase, possession, or transportation of equipment or devices utilized in preparing and/or using drugs or narcotics.

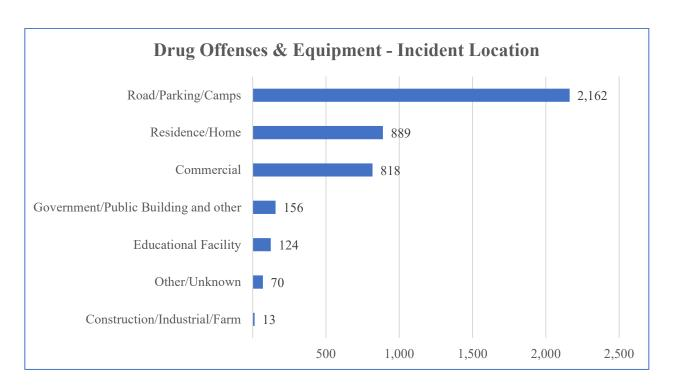
## **DRUG CRIMES**

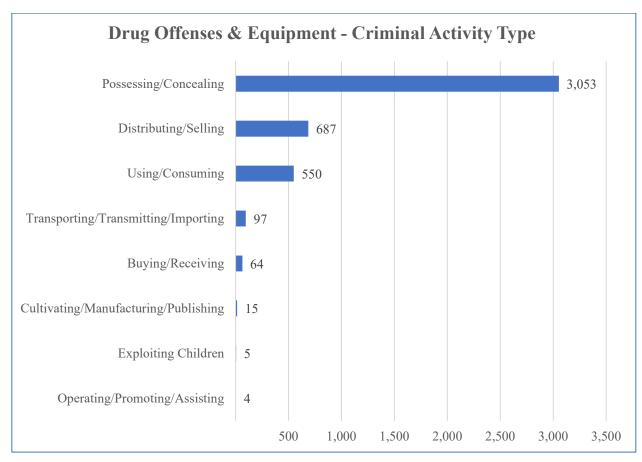
## **Drug/Narcotics & Equipment Violations Crime Rates**

Offense Type	Number of Crimes	Crime Rate (per 1,000)
Drug/Narcotic Violations	3,800	2.77
Drug Equipment Violations	432	0.31

#### **Drug/Narcotics & Equipment Violations**

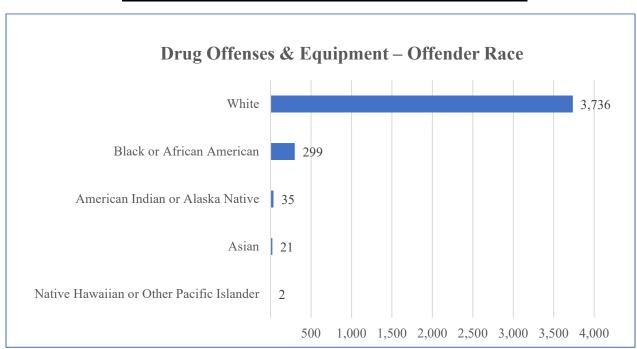
There were 4,232 Drug/Narcotics and Equipment Violations, including attempts, reported by agencies for 2021. There was a total of 3,431 arrests for Drug/Narcotic and Equipment for the same time.



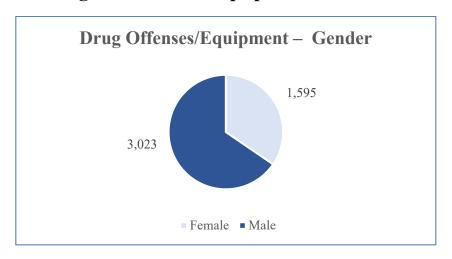


## **Drug/Narcotics & Equipment Violations**

Drug Type	Count
Amphetamines/Methamphetamines	1,037
Other Narcotics	917
Heroin	666
Crack Cocaine	366
Cocaine (all forms except Crack)	332
Marijuana/Hashish	324
Marijuana	320
Other Depressants	129
Unknown Type Drug	110
Other Stimulants	61
Other Hallucinogens	33
Barbiturates	30
LSD	23
Opium	19
Morphine	8
Hashish	7
PCP	1



## **Drug/Narcotics & Equipment Violations**

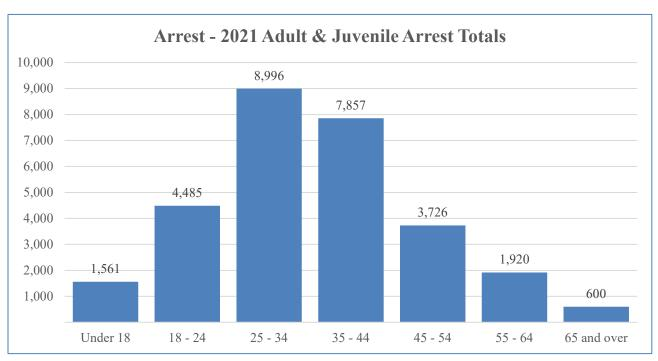


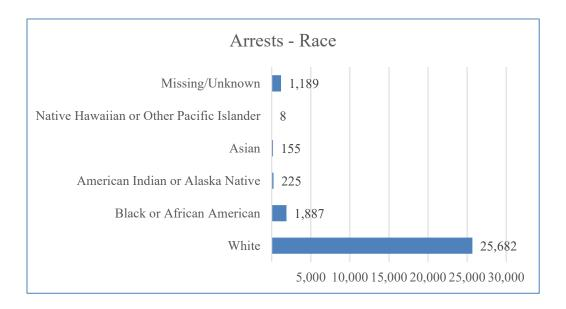
**Type of Drugs at Arrest** 

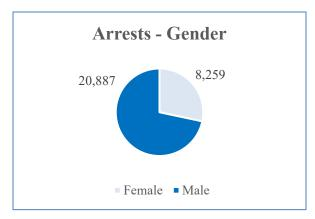
Type of Drug at arrest (up to 3 drug types per arrest)	10 - 17	18 - 24	25 - 34	35 - 44	45 - 54	55 - 64	65 and over	Total
Amphetamines/Methamphetamines	1	104	361	357	132	34	3	992
Barbiturates		2	15	15	1	1		34
Cocaine (all forms except Crack)	3	43	110	90	55	11	1	313
Crack Cocaine	2	39	133	109	42	11	3	339
Hashish	3		2	1				6
Heroin	2	57	258	221	56	16	2	612
LSD	1	7	10	1	1			20
Marijuana	103	52	24	20	2	2		203
Marijuana/Hashish	104	52	26	20	2	2		206
Morphine			5	1	2	1	1	10
Opium		3	7	3	2	2		17
Other Depressants		6	39	59	12	3		119
Other Hallucinogens	2	6	12	10				30
Other Narcotics	6	91	329	303	99	28	5	861
Other Stimulants		8	24	25	5	2		64
PCP			1	1				2
Unknown Type Drug		11	40	34	12		1	98
Total:	227	481	1,396	1,270	423	113	16	3,926



**Arrests**In 2021 there were a total of 29,145 arrests reported for both Group A and Group B offenses.







# All Arrests by Offense

# **Group A Arrests**

Crimes Against Person	Number of Arrestees	Arrestee Percent for Crimes Against Person
Simple Assault	3,402	68.1%
Intimidation	908	18.2%
Aggravated Assault	525	10.5%
Rape	62	1.2%
Fondling	55	1.1%
Murder and Nonnegligent Manslaughter	15	0.3%
Statutory Rape	12	0.2%
Kidnapping/Abduction	6	0.1%
Sodomy	4	0.1%
Negligent Manslaughter	3	0.1%
Incest	1	0.0%

Totals: 4,993 100.0%

## **Group A Arrests**

Crimes Against Property	Number of Arrestees	Arrestee Percent for Crimes Against Person
All Other Larceny	1,831	36.3%
Shoplifting	1,010	20.0%
Destruction/Damage/Vandalism of Property	953	18.9%
Burglary/Breaking & Entering	338	6.7%
Motor Vehicle Theft	203	4.0%
False Pretenses/Swindle/Confidence Game	170	3.4%
Theft From Motor Vehicle	101	2.0%
Stolen Property Offenses	100	2.0%
Robbery	72	1.4%
Theft From Building	66	1.3%
Counterfeiting/Forgery	62	1.2%
Arson	52	1.0%
Credit Card/Automated Teller Machine Fraud	27	0.5%
Impersonation	20	0.4%
Embezzlement	15	0.3%
Theft of Motor Vehicle Parts/Accessories	13	0.3%
Welfare Fraud	2	0.0%
Bribery	1	0.0%
Extortion/Blackmail	1	0.0%
Wire Fraud	1	0.0%
Identity Theft	1	0.0%
Purse-snatching	1	0.0%
Theft From Coin Operated Machine or Device	1	0.0%
Totals:	5,041	100%

71

# All Arrests by Offense

## **Group A Arrests**

Crimes Against Society	Number of Arrestees	Arrestee Percent for Crimes Against Person
Drug/Narcotic Violations	2,817	90.7%
Weapon Law Violations	127	4.1%
Drug Equipment Violations	122	3.9%
Pornography/Obscene Material	22	0.7%
Animal Cruelty	13	0.4%
Prostitution	4	0.1%
Operating/Promoting/Assisting Gambling	1	0.0%
Purchasing Prostitution	1	0.0%
<b></b>		

Totals: 3,107 100.0%

Group B Arrests	Number of Arrestees	Arrestee Percent for Crimes Against Person
All Other Offenses	8,943	55.9%
Driving Under the Influence	4,375	27.3%
Trespass of Real Property	1,100	6.9%
Disorderly Conduct	817	5.1%
Liquor Law Violations	625	3.9%
Family Offenses (Nonviolent)	89	0.6%
Bad Checks	29	0.2%
Drunkenness	19	0.1%
Curfew/Loitering/Vagrancy Violations	12	0.1%
Peeping Tom	1	0.0%

Totals: 16,010 100.0%

# All Arrests by Age Range/Offense

## **Part A Arrests**

Crimes Against Person	Under 18	18 - 24	25 - 34	35 - 44	45 - 54	55 - 64	65 and over
Simple Assault	277	532	983	841	419	263	87
Intimidation	88	118	258	208	119	93	24
Aggravated Assault	22	78	166	162	60	35	2
Fondling	16	9	12	5	4	6	3
Rape	12	12	14	12	4	3	5
Murder and Nonnegligent Manslaughter	3	4	3	3	1	1	
Sodomy	2		2				
Statutory Rape	2	3	3	1	2	1	
Negligent Manslaughter	1				1	1	
Incest	1						
Kidnapping/Abduction				3	1	2	

Totals: 424 756 1,441 1,235 611 405 121

# All Arrests by Age Range/Offense

#### **Part A Arrests**

Crimes Against Property	Under 18	18 - 24	25 - 34	35 - 44	45 - 54	55 - 64	65 and over
Destruction/Damage/Vandalism of Property	185	167	248	204	95	42	12
All Other Larceny	97	277	610	495	226	93	33
Burglary/Breaking & Entering	68	58	101	82	24	3	2
Shoplifting	67	141	270	279	149	75	29
Motor Vehicle Theft	43	44	53	38	19	6	
Theft From Motor Vehicle	20	9	33	32	5	2	
Arson	19	5	10	8	6	4	
Robbery	15	16	23	10	6	2	
Theft From Building	6	9	17	14	10	9	1
False Pretenses/Swindle/Confidence Game	5	9	48	65	31	10	2
Stolen Property Offenses	5	14	31	27	23		
Embezzlement	1	7	2	2	3		
Credit Card/Automated Teller Machine Fraud	1	5	4	10	7		
Bribery					1		
Counterfeiting/Forgery		7	28	15	9		3
Extortion/Blackmail			1				
Impersonation		3	5	4	1	5	2
Welfare Fraud		1	1				
Wire Fraud			1				
Identity Theft			1				
Purse-snatching			1				
Theft From Coin Operated Machine or Device				1			
Theft of Motor Vehicle Parts/Accessories			7	4	1		1
Totals:	532	772	1,495	1,290	616	251	85

## **Part A Arrests**

Crimes Against Society		Under 18	18 - 24	25 - 34	35 - 44	45 - 54	55 - 64	65 and over
Drug/Narcotic Violations		107	322	1,000	965	325	87	10
Drug Equipment Violations		17	20	39	31	13	2	
Weapon Law Violations		4	21	48	22	14	15	3
Pornography/Obscene Material		1	6	4	8	1	2	
Animal Cruelty		1	6	1	1	3	1	
Operating/Promoting/Assisting Gambling				1				
Prostitution				1	1	1	1	
Purchasing Prostitution					1			
Tot	tals:	130	375	1,094	1,029	357	108	13

# All Arrests by Age Range/Offense

Part B Arrests	Under 18	18 - 24	25 - 34	35 - 44	45 - 54	55 - 64	65 and over
All Other Offenses	184	1,222	3,031	2,686	1,137	524	159
Liquor Law Violations	167	352	28	35	26	14	3
Disorderly Conduct	53	132	226	188	130	68	20
Trespass of Real Property	35	126	295	322	178	101	43
Driving Under the Influence	23	742	1,340	1,028	651	442	149
Curfew/Loitering/Vagrancy Violations	11			1			
Bad Checks	1	3	11	8	4	1	1
Family Offenses (Nonviolent)	1	7	32	30	11	4	4
Drunkenness		1	3	6	5	2	2
Peeping Tom			1				
Totals:	475	2,585	4,967	4,304	2,142	1,156	381

# All Arrests by Race

# **Part A Arrests**

Crimes Against Person	White	Black or African American	American Indian or Alaska Native	Asian	Unknown
Simple Assault	2,951	279	38	19	115
Intimidation	797	59	7	2	43
Aggravated Assault	430	72	9	2	12
Rape	50	7	1		4
Fondling	42	7	1	1	4
Statutory Rape	11		1		
Murder and Nonnegligent Manslaughter	9	5			1
Kidnapping/Abduction	6				
Sodomy	4				
Negligent Manslaughter	3				
Incest	1	420		24	170

# All Arrests by Race

## **Part A Arrests**

Crimes Against Property	White	Black or African American	American Indian or Alaska Native	Asian	Native Hawaiian or Other Pacific Islander	Unknown
All Other Larceny	1,644	48	25	4		110
Shoplifting	915	66	7	10	1	11
Destruction/Damage/Vandalism of Property	824	55	8	6		60
Burglary/Breaking & Entering	305	17	2	2		12
Motor Vehicle Theft	177	15	2			9
False Pretenses/Swindle/Confidence Game	155	11	1			3
Theft From Motor Vehicle	97	1				3
Stolen Property Offenses	89	4				7
Robbery	59	12	1			
Theft From Building	59	5				2
Counterfeiting/Forgery	57	2		1		2
Arson	45					7
Credit Card/Automated Teller Machine Fraud	24	2				1
Impersonation	18	2				
Embezzlement	15					
Theft of Motor Vehicle Parts/Accessories	13					
Welfare Fraud	2					
Bribery	1					
Extortion/Blackmail	1					
Wire Fraud	1					
Identity Theft	1					
Purse-snatching	1					
Theft From Coin Operated Machine or Device	1					
Total:	4,504	240	46	23	1	227

#### **Part A Arrests**

Crimes Against Society	White	Black or African American	American Indian or Alaska Native	Asian	Native Hawaiian or Other Pacific Islander	Unknown
Drug/Narcotic Violations	2,487	167	24	13	2	124
Drug Equipment Violations	105	5	2			10
Weapon Law Violations	98	14	1	1		13
Pornography/Obscene Material	17	1		1		3
Animal Cruelty	12	1				
Prostitution	4					
Operating/Promoting/Assisting Gambling	1					
Purchasing Prostitution		1				
Total:	2,724	189	27	15	2	150

# All Arrests by Race

Part B Arrests		White	Black or African American	American Indian or Alaska Native	Asian	Native Hawaiian or Other Pacific Islander	Unknown
All Other Offenses		7,964	610	58	38	4	269
Driving Under the Influence		3,849	211	18	26	1	270
Trespass of Real Property		961	88	6	15		30
Disorderly Conduct		683	78	7	8		41
Liquor Law Violations		560	35	3	6		21
Family Offenses (Nonviolent)		78	5	3			3
Bad Checks		29					
Drunkenness		19					
Curfew/Loitering/Vagrancy Violations		10	2				
Peeping Tom		1					
	Totals:	14,154	1,029	95	93	5	634

# All Arrests by Gender

## **Part A Arrests**

Crimes Against Person	Female	Male
Simple Assault	1,031	2,371
Intimidation	166	742
Aggravated Assault	67	458
Murder and Nonnegligent Manslaughter	2	13
Kidnapping/Abduction	2	4
Fondling	2	53
Negligent Manslaughter	1	2
Rape	1	61
Sodomy		4
Incest		1
Statutory Rape		12

**Totals:** 1,272 3,721

# All Arrests by Gender

## **Part A Arrests**

Crimes Against Property		Female	Male
All Other Larceny		735	1,096
Shoplifting		500	510
Destruction/Damage/Vandalism of Property		201	752
Motor Vehicle Theft		52	151
False Pretenses/Swindle/Confidence Game		49	121
Burglary/Breaking & Entering		43	295
Counterfeiting/Forgery		25	37
Theft From Building		23	43
Stolen Property Offenses		21	79
Credit Card/Automated Teller Machine Fraud		12	15
Arson		11	41
Theft From Motor Vehicle		8	93
Impersonation		6	14
Embezzlement		5	10
Robbery		5	67
Theft of Motor Vehicle Parts/Accessories		2	11
Identity Theft		1	
Purse-snatching		1	
Bribery			1
Extortion/Blackmail			1
Welfare Fraud			2
Wire Fraud			1
Theft From Coin Operated Machine or Device			1
	Totals:	1,700	3,341

Part A Arrests

Crimes Against Society	Female	Male
Drug/Narcotic Violations	931	1,886
Drug Equipment Violations	51	71
Weapon Law Violations	8	119
Animal Cruelty	4	9
Prostitution	2	2
Operating/Promoting/Assisting Gambling	1	
Pornography/Obscene Material	1	21
Purchasing Prostitution		1

Totals: 998 2,109

# All Arrests by Gender

Part B Arrests	Female	Male
All Other Offenses	2,350	6,593
Driving Under the Influence	1,213	3,162
Trespass of Real Property	293	807
Liquor Law Violations	193	432
Disorderly Conduct	192	625
Family Offenses (Nonviolent)	35	54
Bad Checks	9	20
Curfew/Loitering/Vagrancy Violations	3	9
Drunkenness	3	16
Peeping Tom		1

Totals: 4,291 11,719

#### GROUP A & B ARRESTS BY MONTH

Arrest for A and B Offenses	Jan	Feb	Mon	A 17311	May	Lun	Jul	Aug	Son	Oct	Nov	Dec
Crimes Against Person	373	310	Mar 404	Apr 404	May 418	Jun 475	494	Aug 565	Sep 428	382	404	370
Murder and Nonnegligent Manslaughter	373	1	404	404	1	3	424	303	3	1	6	1
Negligent Manslaughter		1		1	1	3	2		3	1	6	1
Kidnapping/Abduction		1		1	1	1	1			1		
Rape	6	3	5	5	7	4	9	8	1	3	7	6
Sodomy	0	,	3	3	1	-	2		1		,	0
Fondling	2	2	4	4	5	5	7	9	3	8	5	7
Incest						1						,
Statutory Rape	2	3	1		2	1		1		2	1	1
Aggravated Assault	37	33	47	49	44	43	51	52	43	50	44	37
Simple Assault	263	207	273	275	280	324	351	383	287	241	278	255
Intimidation	63	60	74	69	76	93	71	112	90	76	63	63
Crimes Against Property	398	345	354	381	447	480	442	490	432	487	487	398
Arson	3	3	2	5	9	6	4	3	5	1	4	7
Bribery						1						
Burglary/Breaking & Entering	19	16	24	25	31	50	27	37	28	29	32	23
Counterfeiting/Forgery	12	12	1	2	2	9	1	10	5	2	7	4
Destruction/Damage/Vandalism of Property	66	54	60	89	94	86	93	113	78	88	94	49
Embezzlement	1	5			3	3				1	1	1
Extortion/Blackmail								1				
False Pretenses/Swindle/Confidence Game	11	6	16	8	15	18	15	21	20	17	18	19
Credit Card/Automated Teller Machine Fraud	2	3	2	1		2	1	6	4	5	1	
Impersonation	2	2	2	1	2	1	2	1	3	1	1	4
Welfare Fraud					1					1		
Wire Fraud							1					
Identity Theft				1								
Robbery	2	7	5	11	2	7	7	7	6	8	8	5
Purse-snatching											2	
Shoplifting	90	88	76	85	90	81	67	76	77	84	108	100
Theft From Building	4	1	9	3	7	6	8	4	4	4	10	9
Theft From Coin Operated Machine or Device									1			
Theft From Motor Vehicle	17	3	5	2	9	12	8	11	12	2	14	8
Theft of Motor Vehicle Parts/Accessories		1		3	2	3		3	1	1		
All Other Larceny	137	120	124	130	153	165	178	166	164	218	160	150
Motor Vehicle Theft	24	16	15	8	15	23	17	22	17	23	19	12
Stolen Property Offenses	8	8	13	7	12	7	13	9	7	2	8	7
Crimes Against Society	216	183	333	332	279	294	285	285	273	251	241	177
Drug/Narcotic Violations	189	160	303	307	248	270	258	268	245	220	221	160
Drug Equipment Violations	10	10	15	8	18	7	13	6	15	12	5	3
Operating/Promoting/Assisting Gambling				1								
Pornography/Obscene Material	3	3	3	1	4	5	3	1	2		2	2
Prostitution  Purchasing Prostitution	1		2				1					
Weapon Law Violations	1			40			40		-	40		40
Animal Cruelty	11	2	9	13	8	11	10	8	9	19	2	12
Group B Offenses	1,084	963	1,294	1,425	1,382	1,518	1,641	1,636	1,367	1,333	1,219	1,168
Bad Checks												-
Curfew/Loitering/Vagrancy Violations	4	6	2	4	1	2	2	1	2	1	1	3
Disorderly Conduct	62	51	51	2 67	76	2 75	2	3	76	5.1	77	50
Driving Under the Influence	62	51 270	51	67	76	75	89	96	76	54	72	50
Drunkenness	247	270	350	383	384	377	441	453	377	402	338	354
Family Offenses (Nonviolent)	9	5	8	8	8	8	5	7	10	3	3	5
Liquor Law Violations	35	16	36	43	53	74	92	66	77	51	12 53	29
Peeping Tom	33	10	30	45	1	/4	92	00	11	31	33	29
Trespass of Real Property	60	51	76	00		109	135	129	01	115	7/	93
All Other Offenses	60		76	88	79 770				91	115	74	
- In Chicago	665	563	771	828	779	867	872	880	734	703	666	632

# HATE CRIME

The reported number of hate crime incidents in Maine in 2021 was 75. These incidents involved 75 victims with at 50 offenders and resulted in a total of 83 offenses.

Commencing in 1992, law enforcement officers are to report hate crimes as a supplementary report to the UCR program. Under Title 25 sec. 1544, hate crimes are defined as those that "manifest evidence of prejudice based on race, religion, sexual orientation, or ethnicity ...". On June 26, 1997, disability bias was added to the definition of hate crime, creating two new categories: Anti-Mental Disability and Anti-Physical Disability. Two new categories are added to Hate Crime Motivation: Gender and Gender Identity. There have also been numerous other additions to Bias Types. Maine's hate crimes are further reported to the FBI as part of the federal Hate Crimes Statistics Act.

#### **Hate Crime Bias Categories:**

#### Race /Ethnicity/ Ancestry

Anti-American Indian or Alaska Native

Anti-Arab

Anti-Asian

Anti-Black or African American

Anti-Hispanic or Latino

Anti-Multiple Races Group

Anti-Native Hawaiian or Other Pacific Islander

Anti-Other Race/Ethnicity/Ancestry

Anti-White

#### Sexual Orientation

Anti-Bisexual

Anti-Gay (Male)

Anti-Heterosexual

Anti-Lesbian

Anti-Lesbian, Gay, Bisexual, or Transgender (Mixed

Group)

#### **Disability**

Anti-Mental Disability

Anti-Physical Disability

#### Religion

Anti-Buddhist

Anti-Catholic

Anti-Eastern Orthodox (Russian, Greek, Other)

Anti-Hindu

Anti-Islamic (Muslim)

Anti-Jehovah's Witness

Anti-Jewish

Anti-Mormon

Anti-Multiple Religions Group

Anti-Other Christian

Anti-Other Religion

Anti-Protestant

Anti-Sikh

Anti-Atheism/Agnosticism

#### Gender

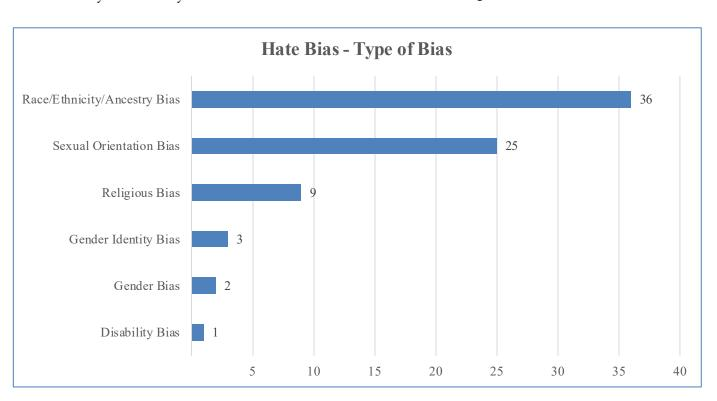
Anti-Female

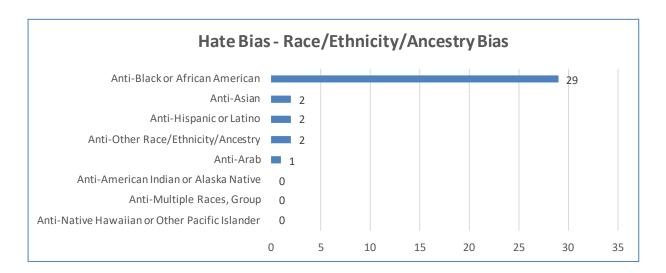
Anti-Male

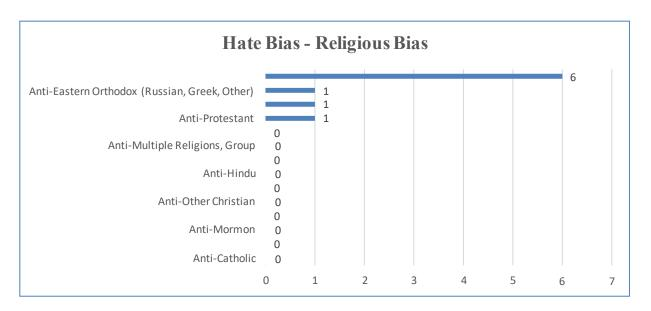
Gender Identity

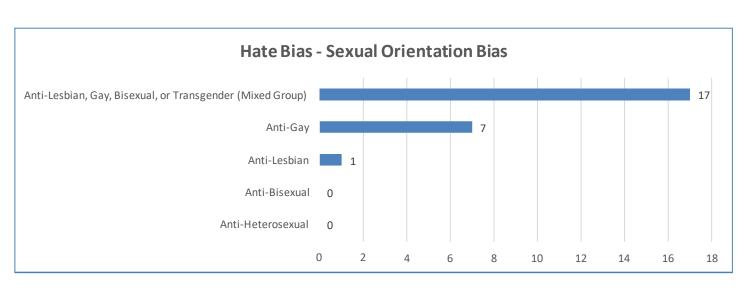
Anti-Gender Nonconforming


Anti-Transgender

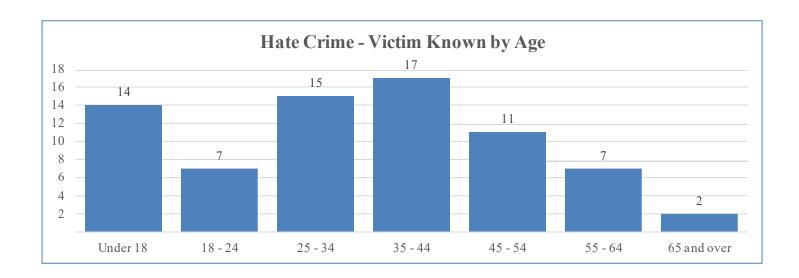


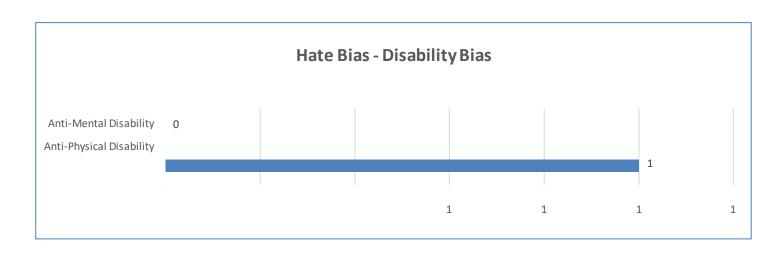


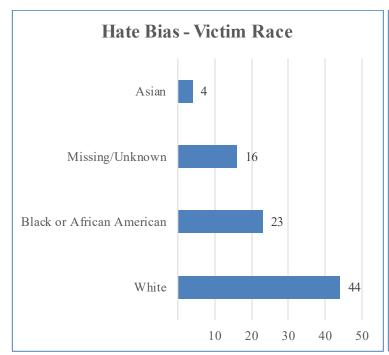


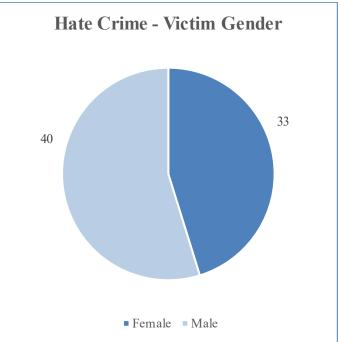


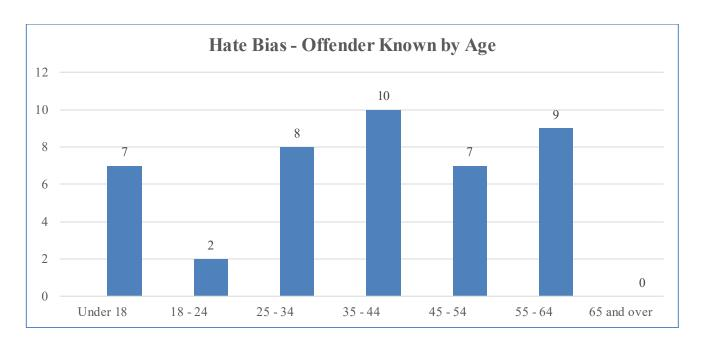


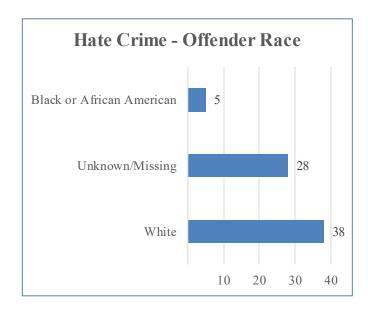


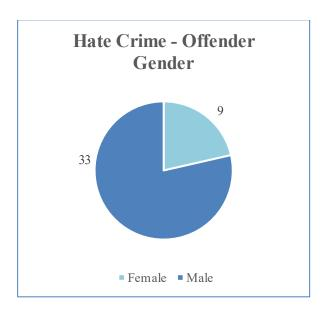


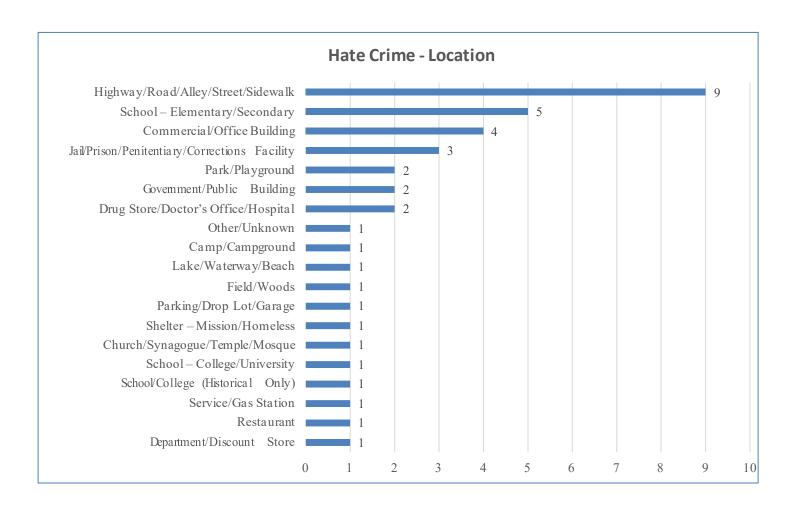













# Hate Bias – By Location – Bias Motivation – Offense Page 1

Offense Type	Bias Motivation	Androscoggin SO	Lewiston PD	Aroostook SO	Fort Fairfield PD	Brunswick PD	Cumberland PD	Cumberland SO	Freeport PD	Portland PD	Scarborough PD	Westbrook PD	Windham PD	Yarmouth PD	Augusta PD	Winslow PD	Camden PD
Aggravated Assault	Anti-Black or African American									1							
	Anti-Black or African American Anti-Arab Anti-Eastern Orthodox	2						1		1			1				
Simple Assault	(Russian, Greek, Other) Anti-Gay																
1	Anti-Lesbian, Gay, Bisexual, or Transgender (Mixed Group)							1									
	Anti-Gender Non- Conforming																
	Anti-Black or African American		2		1				1	2							
	Anti-Hispanic or Latino									_						1	
	Anti-Other Race/Ethnicity/Ancestry									3							
Intimidation	Anti-Jewish									1							
mumauon	Anti-Gay Anti-Lesbian		1							1	2				2		
	Anti-Lesbian, Gay, Bisexual, or Transgender (Mixed Group)			1						6							4
	Anti-Female																
Arson	Anti-Transgender Anti-Lesbian, Gay, Bisexual, or Transgender (Mixed Group)																
Burglary/Breaking & Entering	Anti-Islamic (Muslim)									1							
	Anti-Black or African American									1			1	2			
	Anti-Asian									2							
Destruction/Damage/	Anti-Jewish Anti-Lesbian, Gay,		1			1						1					
Vandalism of Property	Bisexual, or Transgender (Mixed Group)									1						1	
	Anti-Physical Disability						1										
	Anti-Transgender Anti-Protestant									1							
All Other Larceny	Anti-Protestant Anti-Lesbian, Gay, Bisexual, or Transgender (Mixed Group)							2									

# Hate Bias – By Location – Bias Motivation – Offense Page 2

Offense Type	Bias Motivation	Knox SO	Rockland PD	Oxford SO	Rumford PD	Bangor PD	Lincoln PD	Penobscot SO	Sagadahoc SO	Somerset SO	Belfast PD	Biddeford PD	Old Orchard Beach PD	Sanford PD	York PD	York SO	Maine State Police	Office of State Fire Marshal
Aggravated Assault	Anti-Black or African American																	
	Anti-Black or African American Anti-Arab									1		1						
Cincola Associa	Anti-Eastern Orthodox (Russian, Greek, Other)											1						
Simple Assault	Anti-Gay Anti-Lesbian, Gay, Bisexual, or Transgender (Mixed Group) Anti-Gender Non-	1									1							
	Conforming Anti-Black or African													2				
	American Anti-Hispanic or Latino		2		1			1				1		1		1	2	
	Anti-Other Race/Ethnicity/Ancestry																	
	Anti-Jewish																	
Intimidation	Anti-Gay Anti-Lesbian											1						
	Anti-Lesbian Anti-Lesbian, Gay, Bisexual, or Transgender (Mixed Group)					3	1											
	Anti-Female Anti-Transgender			1								2						
Arson	Anti-Lesbian, Gay, Bisexual, or Transgender (Mixed Group)			-														1
Burglary/Breaking & Entering	Anti-Islamic (Muslim)																	İ
	Anti-Black or African American					1			1			2		1	2	1		
Destruction/Demage/	Anti-Asian Anti-Jewish												1				1	
Destruction/Damage/ Vandalism of Property	Anti-Lesbian, Gay, Bisexual, or Transgender (Mixed Group)												1				1	
	Anti-Physical Disability																	
	Anti-Transgender Anti-Protestant					1												
All Other Larceny	Anti-Flotestant Anti-Lesbian, Gay, Bisexual, or Transgender (Mixed Group)					1												

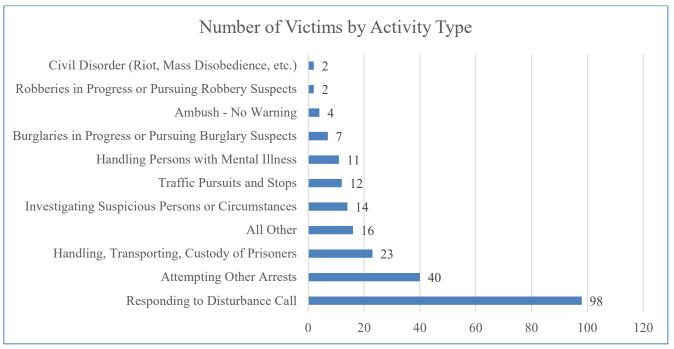


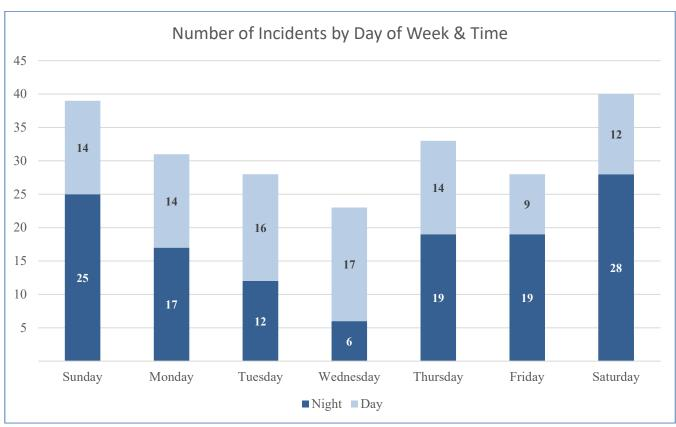
#### Law Enforcement Officers Killed or Assaulted

Additional information is collected on law enforcement officers assaulted in the Incident Base Reporting program.

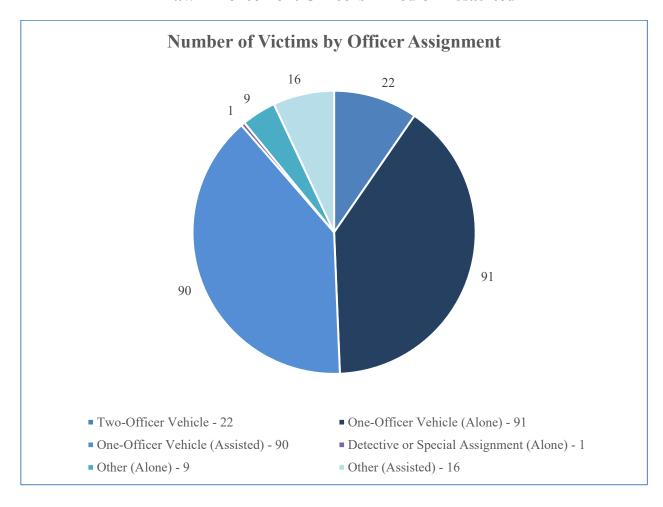
In 2021 agencies reported a total of 229 officers assaulted with 218 of these incidents being cleared.

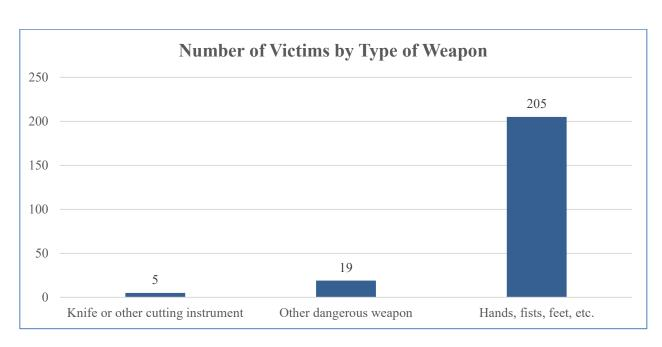
Clearance rate of 95.1%





#### Law Enforcement Officers Killed or Assaulted







# Full-Time Law Enforcement as of October 31, 2021

Sworn Personnel: There are 2,403 Statewide full-time law enforcement officers reported for 2021. There are 412 full-time sworn law enforcement officers employed by Maine's 16 Sheriff's Departments. Maine State Police are reporting a total of 311 full-time sworn officers and the municipalities report a total of 1,680 full time sworn officers

<u>Civilian Personnel:</u> There are 609 Statewide full-time civilian employees reported for 2021.

There are 50 full-time civilians employed by Maine's 16 Sheriffs' Departments, Maine State Police employ 154 full time civilians, and the municipalities employ a total of 405 civilians.

		Sworn Enforce				ilian onnel	
AGENCY	POPULATION	M	F	Officers/1000	M	F	TOTAL
Androscoggin SO	28,801	34	1	1.2	0	2	37
Auburn PD	23,214	49	4	2.3	1	5	59
Lewiston PD	35,865	73	6	2.2	6	7	92
Livermore Falls PD	3,134	6	0	1.9	0	0	6
Lisbon PD	8,975	11	2	1.4	3	3	19
Mechanic Falls PD	2,973	2	0	0.7	0	0	2
Sabattus PD	5,064	5	0	1.0	0	1	6
Androscoggin County Total:	108,026	180	13	11	10	18	221
Aroostook SO	26,943	17	1	0.7	3	4	25
Caribou PD	7,548	14	1	2.0	0	1	16
Fort Fairfield PD	3,256	2	1	0.9	0	0	3
Fort Kent PD	3,816	5	0	1.3	2	2	9
Houlton PD	5,720	10	2	2.1	1	4	17
Madawaska PD	3,662	5	0	1.4	0	0	5
Presque Isle PD	8,918	13	3	1.8	2	3	21
Ashland PD	1,206	4	0	3.3	0	0	4
Limestone PD	2,200	3	0	1.4	0	0	3
Washburn PD	1,533	3	0	2.0	0	0	3
Aroostook County Total:	64,802	76	8	17	8	14	106
Cumberland SO	54,711	56	6	1.1	7	4	73
Brunswick PD	20,510	29	3	1.6	0	6	38
Cape Elizabeth PD	9,352	12	0	1.3	1	0	13
Falmouth PD	12,378	19	1	1.6	4	5	29
Gorham PD	17,818	21	1	1.2	1	2	25
Portland PD	66,458	133	13	2.2	18	39	203
South Portland PD	25,686	41	8	1.9	3	5	57
Scarborough PD	20,542	33	4	1.8	10	10	57
Westbrook PD	19,166	35	5	2.1	0	5	45
Bridgton PD	5,388	8	0	1.5	0	1	9
Cumberland PD	8,295	12	1	1.6	1	1	15
Freeport PD	8,593	15	1	1.9	0	2	18
Yarmouth PD	8,540	12	1	1.5	0	1	14
Windham PD	18,627	27	2	1.6	0	2	31
Univ. Maine - Gorham	0	7	1	0.0	3	4	15
Cumberland County Total:	296,064	460	47	23	48	87	642
Franklin SO	11,860	15	0	1.3	0	1	16
Farmington PD	7,603	9	0	1.2	0	1	10
Jay PD	4,586	8	0	1.7	0	1	9
Wilton PD	3,924	3	1	1.0	0	0	4
Rangeley PD	1,143	2	0	1.7	0	0	2
Univ. Maine - Farmington	0	5	0	0.0	0	1	6
Carrabassett Valley PD	777	1	0	1.3	0	0	1

Franklin County Total:   29,893	AGENCY	POPULATION	M	F	Officers/1000	M	F	TOTAL
Bar Harbor PD	Franklin County Total:	29,893	43	1	8	0	4	48
Ellsworth PD	Hancock SO	30,298	21	1	0.7	0	2	24
Bucksport PD	Bar Harbor PD	7,682	18	1	2.5	6	3	28
Southwest Harbor PD	Ellsworth PD	8,088	19	1	2.5	0	3	23
Gouldsboro PD	Bucksport PD	4,926	9	1	2.0	1	3	14
Winter Harbor PD	Southwest Harbor PD	1,795	5	0	2.8	2	2	9
Hancock County Total:   55,047   75	Gouldsboro PD	1,745	2	0	1.1	0	0	2
Rennebec SO	Winter Harbor PD	513	1	0	1.9	0	0	1
Augusta PD	Hancock County Total:	55,047	75	4	14	9	13	101
Gardiner PD         5,645         9         1         1.8         0         1         11           Hallowell PD         2,371         4         1         2.1         0         0         5           Waterville PD         16,765         27         3         1.8         1         9         40           Oakland PD         6,296         9         0         1.4         0         1         10           Monmouth PD         4,131         3         1         1.0         0         0         4           Winshop PD         7,598         10         1         1.4         0         1         12           Winshop PD         7,598         10         1         1.4         0         1         12           Winshop PD         5,979         7         1         1.3         1         4         13           Capitol Police         0         12         0         0.0         4         3         19           Fire Marshals Office         0         12         0         0.0         27         6         39           Clinton PD         3,329         3         0         0.0         2         4 <td>Kennebec SO</td> <td>51,738</td> <td>26</td> <td>1</td> <td>0.5</td> <td>1</td> <td>2</td> <td>30</td>	Kennebec SO	51,738	26	1	0.5	1	2	30
Hallowell PD	Augusta PD	18,629	41	3	2.4	8	5	57
Waterville PD         16,765         27         3         1.8         1         9         40           Oakland PD         6,296         9         0         1.4         0         1         10           Monmouth PD         4,131         3         1         1.0         0         0         4           Winslow PD         7,598         10         1         1.4         0         1         12           Winthrop PD         5,979         7         1         1.3         1         4         13           Capitol Police         0         12         0         0.0         4         3         19           Fire Marshals Office         0         12         0         0.0         4         3         19           Clinton PD         3,329         3         0         0.9         0         0         3           Kennebec County Total:         122,481         156         13         15         42         32         243           Knox SO         21,809         23         0         1.1         0         1         24           Camden PD         4,823         10         1         2.3         2	Gardiner PD	5,645	9	1	1.8	0	1	11
Oakland PD         6,296         9         0         1.4         0         1         10           Monmouth PD         4,131         3         1         1.0         0         0         4           Winslow PD         7,598         10         1         1.4         0         1         12           Winthrop PD         5,979         7         1         1.3         1         4         13           Capitol Police         0         12         0         0.0         4         3         19           Fire Marshals Office         0         5         1         0.0         27         6         39           Clinton PD         3,329         3         0         0.9         0         0         3           Kennebec County Total:         122,481         156         13         15         42         243           Knox SO         21,809         23         0         1.1         0         1         24           Camden PD         4,823         10         1         2.3         2         0         13           Rockland PD         7,128         14         1         2.1         1         17 <td>Hallowell PD</td> <td>2,371</td> <td>4</td> <td>1</td> <td>2.1</td> <td>0</td> <td>0</td> <td>5</td>	Hallowell PD	2,371	4	1	2.1	0	0	5
Monmouth PD         4,131         3         1         1.0         0         0         4           Winslow PD         7,598         10         1         1.4         0         1         12           Winthrop PD         5,979         7         1         1.3         1         4         13           Capitol Police         0         12         0         0.0         4         3         19           Fire Marshals Office         0         5         1         0.0         27         6         39           Clinton PD         3,329         3         0         0.9         0         0         3           Kennebec County Total:         122,481         156         13         15         42         32         243           Knox SO         21,809         23         0         1.1         0         1         24           Camden PD         4,823         10         1         2.3         2         0         13           Rockland PD         7,128         14         1         2.1         1         1         17           Thomaston PD         2,767         5         1         2.2         0	Waterville PD	16,765	27	3	1.8	1	9	40
Winslow PD         7,598         10         1         1.4         0         1         12           Winthrop PD         5,979         7         1         1.3         1         4         13           Capitol Police         0         12         0         0.0         4         3         19           Fire Marshals Office         0         5         1         0.0         4         3         19           Fire Marshals Office         0         5         1         0.0         4         3         19           Clinton PD         3,329         3         0         0.9         0         0         3           Kennebec County Total:         122,481         156         13         15         42         32         243           Knox SO         21,809         23         0         1.1         0         1         24           Camden PD         4,823         10         1         2.3         2         0         13           Rockland PD         7,128         14         1         1.5         0         0         6           Rockport PD         3,378         4         1         1.5         0	Oakland PD	6,296	9	0	1.4	0	1	10
Winthrop PD	Monmouth PD	4,131	3	1	1.0	0	0	4
Capitol Police         0         12         0         0.0         4         3         19           Fire Marshals Office         0         5         1         0.0         27         6         39           Clinton PD         3,329         3         0         0.9         0         0         3           Kennebec County Total:         122,481         156         13         15         42         32         243           Knox SO         21,809         23         0         1.1         0         1         24           Camden PD         4,823         10         1         2.3         2         0         13           Rockland PD         7,128         14         1         2.1         1         1         17           Thomaston PD         2,767         5         1         2.2         0         0         6           Rockport PD         3,378         4         1         1.5         0         0         5           Knox County Total:         39,905         56         4         9.2         3         2         65           Lincoln SO         21,356         19         1         0.9         0 </td <td>Winslow PD</td> <td>7,598</td> <td>10</td> <td>1</td> <td>1.4</td> <td>0</td> <td>1</td> <td>12</td>	Winslow PD	7,598	10	1	1.4	0	1	12
Fire Marshals Office         0         5         1         0.0         27         6         39           Clinton PD         3,329         3         0         0.9         0         0         3           Kennebec County Total:         122,481         156         13         15         42         32         243           Knox SO         21,809         23         0         1.1         0         1         24           Camden PD         4,823         10         1         2.3         2         0         13           Rockland PD         7,128         14         1         2.1         1         17           Thomaston PD         2,767         5         1         2.2         0         0         6           Rockport PD         3,378         4         1         1.5         0         0         5           Knox County Total:         39,905         56         4         9.2         3         2         65           Lincoln SO         21,356         19         1         0.9         0         2         22         2           Boothbay Harbor PD         2,151         5         0         2.3	Winthrop PD	5,979	7	1	1.3	1	4	13
Clinton PD         3,329         3         0         0.9         0         0         3           Kennebec County Total:         122,481         156         13         15         42         32         243           Knox SO         21,809         23         0         1.1         0         1         24           Camden PD         4,823         10         1         2.3         2         0         13           Rockland PD         7,128         14         1         2.1         1         1         17           Thomaston PD         2,767         5         1         2.2         0         0         6           Rockport PD         3,378         4         1         1.5         0         0         5           Knox County Total:         39,905         56         4         9.2         3         2         65           Lincoln SO         21,356         19         1         0.9         0         2         22           Boothbay Harbor PD         2,151         5         0         2.3         0         1         6           Waldoboro PD         5,041         6         0         1.2         0<	Capitol Police	0	12	0	0.0	4	3	19
Kennebec County Total:         122,481         156         13         15         42         32         243           Knox SO         21,809         23         0         1.1         0         1         24           Camden PD         4,823         10         1         2.3         2         0         13           Rockland PD         7,128         14         1         2.1         1         1         17           Thomaston PD         2,767         5         1         2.2         0         0         6           Rockport PD         3,378         4         1         1.5         0         0         5           Knox County Total:         39,905         56         4         9.2         3         2         65           Lincoln SO         21,356         19         1         0.9         0         2         22           Boothbay Harbor PD         2,204         4         1         2.3         0         1         6           Damariscotta PD         2,151         5         0         2.3         0         1         6           Wildoboro PD         5,041         6         0         1.2         <	Fire Marshals Office	0		1	0.0	27	6	39
Knox SO         21,809         23         0         1.1         0         1         24           Camden PD         4,823         10         1         2.3         2         0         13           Rockland PD         7,128         14         1         2.1         1         1         17           Thomaston PD         2,767         5         1         2.2         0         0         6           Rockport PD         3,378         4         1         1.5         0         0         5           Knox County Total:         39,905         56         4         9.2         3         2         65           Lincoln SO         21,356         19         1         0.9         0         2         22           Boothbay Harbor PD         2,204         4         1         2.3         0         1         6           Waldoboro PD         2,151         5         0         2.3         0         1         6           Wiscasset PD         3,697         4         0         1.1         0         1         5           Knox County Total:         114,259         150         10         26.2         6	Clinton PD	3,329	3	0	0.9	0	0	3
Camden PD         4,823         10         1         2.3         2         0         13           Rockland PD         7,128         14         1         2.1         1         1         17           Thomaston PD         2,767         5         1         2.2         0         0         6           Rockport PD         3,378         4         1         1.5         0         0         5           Knox County Total:         39,905         56         4         9.2         3         2         65           Lincoln SO         21,356         19         1         0.9         0         2         22           Boothbay Harbor PD         2,204         4         1         2.3         0         1         6           Damariscotta PD         2,151         5         0         2.3         0         1         6           Waldoboro PD         5,041         6         0         1.2         0         0         6           Wiscasset PD         3,697         4         0         1.1         0         1         5           Knox County Total:         114,259         150         10         26.2         6	Kennebec County Total:	122,481	156	13	15	42	32	243
Rockland PD         7,128         14         1         2.1         1         1         17           Thomaston PD         2,767         5         1         2.2         0         0         6           Rockport PD         3,378         4         1         1.5         0         0         5           Knox County Total:         39,905         56         4         9.2         3         2         65           Lincoln SO         21,356         19         1         0.9         0         2         22           Boothbay Harbor PD         2,204         4         1         2.3         0         1         6           Damariscotta PD         2,151         5         0         2.3         0         1         6           Waldoboro PD         5,041         6         0         1.2         0         0         6           Wiscasset PD         3,697         4         0         1.1         0         1         5           Knox County Total:         114,259         150         10         26.2         6         9         175           Knox County Total:         5,670         13         0         2.3	Knox SO	21,809	23	0	1.1	0	1	24
Thomaston PD         2,767         5         1         2.2         0         0         6           Rockport PD         3,378         4         1         1.5         0         0         5           Knox County Total:         39,905         56         4         9.2         3         2         65           Lincoln SO         21,356         19         1         0.9         0         2         22           Boothbay Harbor PD         2,204         4         1         2.3         0         1         6           Damariscotta PD         2,151         5         0         2.3         0         1         6           Waldoboro PD         5,041         6         0         1.2         0         0         6           Wiscasset PD         3,697         4         0         1.1         0         1         5           Knox County Total:         114,259         150         10         26.2         6         9         175           Knox County Total:         114,259         150         10         26.2         6         9         175           Oxford SO         29,456         31         0         1.1 <td>Camden PD</td> <td>4,823</td> <td>10</td> <td>1</td> <td>2.3</td> <td>2</td> <td>0</td> <td>13</td>	Camden PD	4,823	10	1	2.3	2	0	13
Rockport PD         3,378         4         1         1.5         0         0         5           Knox County Total:         39,905         56         4         9.2         3         2         65           Lincoln SO         21,356         19         1         0.9         0         2         22           Boothbay Harbor PD         2,204         4         1         2.3         0         1         6           Damariscotta PD         2,151         5         0         2.3         0         1         6           Waldoboro PD         5,041         6         0         1.2         0         0         6           Wiscasset PD         3,697         4         0         1.1         0         1         5           Knox County Total:         114,259         150         10         26.2         6         9         175           Knox County Total:         114,259         150         10         26.2         6         9         175           Wasington PD         5,670         13         0         2.3         0         2         15           Mexico PD         2,605         4         0         1.5 <td>Rockland PD</td> <td>7,128</td> <td>14</td> <td>1</td> <td>2.1</td> <td>1</td> <td>1</td> <td>17</td>	Rockland PD	7,128	14	1	2.1	1	1	17
Knox County Total:         39,905         56         4         9.2         3         2         65           Lincoln SO         21,356         19         1         0.9         0         2         22           Boothbay Harbor PD         2,204         4         1         2.3         0         1         6           Damariscotta PD         2,151         5         0         2.3         0         1         6           Waldoboro PD         5,041         6         0         1.2         0         0         6           Wiscasset PD         3,697         4         0         1.1         0         1         5           Knox County Total:         114,259         150         10         26.2         6         9         175           Knox County Total:         114,259         150         10         26.2         6         9         175           Knox County Total:         114,259         150         10         26.2         6         9         175           Mexico PD         5,670         13         0         2.3         0         2         15           Mexico PD         4,979         7         2	Thomaston PD	2,767	5	1	2.2	0	0	6
Lincoln SO   21,356   19   1   0.9   0   2   22	Rockport PD	3,378	4	1	1.5	0	0	5
Boothbay Harbor PD         2,204         4         1         2.3         0         1         6           Damariscotta PD         2,151         5         0         2.3         0         1         6           Waldoboro PD         5,041         6         0         1.2         0         0         6           Wiscasset PD         3,697         4         0         1.1         0         1         5           Knox County Total:         114,259         150         10         26.2         6         9         175           Knox County Total:         114,259         150         10         26.2         6         9         175           Knox County Total:         5,670         13         0         1.1         1         2         34           Rumford PD         5,670         13         0         2.3         0         2         15           Mexico PD         2,605         4         0         1.5         0         0         4           Norway PD         4,979         7         2         1.8         0         1         10           Fryeburg PD         3,398         3         0         0.9	Knox County Total:	39,905	56	4	9.2	3	2	65
Damariscotta PD         2,151         5         0         2.3         0         1         6           Waldoboro PD         5,041         6         0         1.2         0         0         6           Wiscasset PD         3,697         4         0         1.1         0         1         5           Knox County Total:         114,259         150         10         26.2         6         9         175           Oxford SO         29,456         31         0         1.1         1         2         34           Rumford PD         5,670         13         0         2.3         0         2         15           Mexico PD         2,605         4         0         1.5         0         0         4           Norway PD         4,979         7         2         1.8         0         1         10           Paris PD         5,112         6         2         1.6         0         1         9           Fryeburg PD         3,398         3         0         0.9         0         3         0         2.2         0         1         10           Oxford PD         4,100	Lincoln SO	21,356	19	1	0.9	0	2	22
Waldoboro PD         5,041         6         0         1.2         0         0         6           Wiscasset PD         3,697         4         0         1.1         0         1         5           Knox County Total:         114,259         150         10         26.2         6         9         175           Oxford SO         29,456         31         0         1.1         1         2         34           Rumford PD         5,670         13         0         2.3         0         2         15           Mexico PD         2,605         4         0         1.5         0         0         4           Norway PD         4,979         7         2         1.8         0         1         10           Paris PD         5,112         6         2         1.6         0         1         9           Fryeburg PD         3,398         3         0         0.9         0         0         3           Oxford PD         4,100         9         0         2.2         0         1         10           Oxford County Total:         55,320         73         4         11         1         7	Boothbay Harbor PD	2,204	4	1	2.3	0	1	6
Wiscasset PD         3,697         4         0         1.1         0         1         5           Knox County Total:         114,259         150         10         26.2         6         9         175           Oxford SO         29,456         31         0         1.1         1         2         34           Rumford PD         5,670         13         0         2.3         0         2         15           Mexico PD         2,605         4         0         1.5         0         0         4           Norway PD         4,979         7         2         1.8         0         1         10           Paris PD         5,112         6         2         1.6         0         1         9           Fryeburg PD         3,398         3         0         0.9         0         3         0         0         3         0         0.9         0         3         0         0         0         3         0         0         0         0         0         0         0         0         0         0         1         10         0         0         0         0         0         1 <td< td=""><td>Damariscotta PD</td><td>2,151</td><td>5</td><td>0</td><td>2.3</td><td>0</td><td>1</td><td>6</td></td<>	Damariscotta PD	2,151	5	0	2.3	0	1	6
Knox County Total:         114,259         150         10         26.2         6         9         175           Oxford SO         29,456         31         0         1.1         1         2         34           Rumford PD         5,670         13         0         2.3         0         2         15           Mexico PD         2,605         4         0         1.5         0         0         4           Norway PD         4,979         7         2         1.8         0         1         10           Paris PD         5,112         6         2         1.6         0         1         9           Fryeburg PD         3,398         3         0         0.9         0         0         3           Oxford PD         4,100         9         0         2.2         0         1         10           Oxford County Total:         55,320         73         4         11         1         7         85           Penobscot SO         61,005         40         0         0.7         0         5         45           Bangor PD         31,872         72         9         2.5         4 <t< td=""><td>Waldoboro PD</td><td>5,041</td><td>6</td><td>0</td><td>1.2</td><td>0</td><td>0</td><td>6</td></t<>	Waldoboro PD	5,041	6	0	1.2	0	0	6
Oxford SO         29,456         31         0         1.1         1         2         34           Rumford PD         5,670         13         0         2.3         0         2         15           Mexico PD         2,605         4         0         1.5         0         0         4           Norway PD         4,979         7         2         1.8         0         1         10           Paris PD         5,112         6         2         1.6         0         1         9           Fryeburg PD         3,398         3         0         0.9         0         0         3           Oxford PD         4,100         9         0         2.2         0         1         10           Oxford County Total:         55,320         73         4         11         1         7         85           Penobscot SO         61,005         40         0         0.7         0         5         45           Bangor PD         31,872         72         9         2.5         4         8         93           Brewer PD         3,671         6         0         1.6         0         0	Wiscasset PD	3,697	4	0	1.1	0	1	5
Rumford PD         5,670         13         0         2.3         0         2         15           Mexico PD         2,605         4         0         1.5         0         0         4           Norway PD         4,979         7         2         1.8         0         1         10           Paris PD         5,112         6         2         1.6         0         1         9           Fryeburg PD         3,398         3         0         0.9         0         0         3           Oxford PD         4,100         9         0         2.2         0         1         10           Oxford County Total:         55,320         73         4         11         1         7         85           Penobscot SO         61,005         40         0         0.7         0         5         45           Bangor PD         31,872         72         9         2.5         4         8         93           Brewer PD         3,671         6         0         1.6         0         0         6           Lincoln PD         4,886         7         2         1.8         1         1         <	Knox County Total:	114,259	150	10	26.2	6	9	175
Mexico PD         2,605         4         0         1.5         0         0         4           Norway PD         4,979         7         2         1.8         0         1         10           Paris PD         5,112         6         2         1.6         0         1         9           Fryeburg PD         3,398         3         0         0.9         0         0         3           Oxford PD         4,100         9         0         2.2         0         1         10           Oxford County Total:         55,320         73         4         11         1         7         85           Penobscot SO         61,005         40         0         0.7         0         5         45           Bangor PD         31,872         72         9         2.5         4         8         93           Brewer PD         9,000         18         3         2.3         0         2         23           Dexter PD         3,671         6         0         1.6         0         0         6           Lincoln PD         4,886         7         2         1.8         1         1 <t< td=""><td>Oxford SO</td><td>29,456</td><td>31</td><td>0</td><td>1.1</td><td>1</td><td>2</td><td>34</td></t<>	Oxford SO	29,456	31	0	1.1	1	2	34
Norway PD         4,979         7         2         1.8         0         1         10           Paris PD         5,112         6         2         1.6         0         1         9           Fryeburg PD         3,398         3         0         0.9         0         0         3           Oxford PD         4,100         9         0         2.2         0         1         10           Oxford County Total:         55,320         73         4         11         1         7         85           Penobscot SO         61,005         40         0         0.7         0         5         45           Bangor PD         31,872         72         9         2.5         4         8         93           Brewer PD         9,000         18         3         2.3         0         2         23           Dexter PD         3,671         6         0         1.6         0         0         6           Lincoln PD         4,886         7         2         1.8         1         1         11	Rumford PD	5,670	13	0	2.3	0	2	15
Paris PD         5,112         6         2         1.6         0         1         9           Fryeburg PD         3,398         3         0         0.9         0         0         3           Oxford PD         4,100         9         0         2.2         0         1         10           Oxford County Total:         55,320         73         4         11         1         7         85           Penobscot SO         61,005         40         0         0.7         0         5         45           Bangor PD         31,872         72         9         2.5         4         8         93           Brewer PD         9,000         18         3         2.3         0         2         23           Dexter PD         3,671         6         0         1.6         0         0         6           Lincoln PD         4,886         7         2         1.8         1         1         11	Mexico PD	2,605	4	0	1.5	0	0	4
Fryeburg PD         3,398         3         0         0.9         0         0         3           Oxford PD         4,100         9         0         2.2         0         1         10           Oxford County Total:         55,320         73         4         11         1         7         85           Penobscot SO         61,005         40         0         0.7         0         5         45           Bangor PD         31,872         72         9         2.5         4         8         93           Brewer PD         9,000         18         3         2.3         0         2         23           Dexter PD         3,671         6         0         1.6         0         0         6           Lincoln PD         4,886         7         2         1.8         1         1         11	Norway PD	4,979	7	2	1.8	0	1	10
Oxford PD         4,100         9         0         2.2         0         1         10           Oxford County Total:         55,320         73         4         11         1         7         85           Penobscot SO         61,005         40         0         0.7         0         5         45           Bangor PD         31,872         72         9         2.5         4         8         93           Brewer PD         9,000         18         3         2.3         0         2         23           Dexter PD         3,671         6         0         1.6         0         0         6           Lincoln PD         4,886         7         2         1.8         1         1         11	Paris PD	5,112	6	2	1.6	0	1	9
Oxford County Total:         55,320         73         4         11         1         7         85           Penobscot SO         61,005         40         0         0.7         0         5         45           Bangor PD         31,872         72         9         2.5         4         8         93           Brewer PD         9,000         18         3         2.3         0         2         23           Dexter PD         3,671         6         0         1.6         0         0         6           Lincoln PD         4,886         7         2         1.8         1         1         11	Fryeburg PD	3,398	3	0	0.9	0	0	3
Penobscot SO         61,005         40         0         0.7         0         5         45           Bangor PD         31,872         72         9         2.5         4         8         93           Brewer PD         9,000         18         3         2.3         0         2         23           Dexter PD         3,671         6         0         1.6         0         0         6           Lincoln PD         4,886         7         2         1.8         1         1         11	Oxford PD	4,100	9	0	2.2	0	1	10
Bangor PD         31,872         72         9         2.5         4         8         93           Brewer PD         9,000         18         3         2.3         0         2         23           Dexter PD         3,671         6         0         1.6         0         0         6           Lincoln PD         4,886         7         2         1.8         1         1         11	Oxford County Total:	55,320	73	4	11	1	7	85
Bangor PD         31,872         72         9         2.5         4         8         93           Brewer PD         9,000         18         3         2.3         0         2         23           Dexter PD         3,671         6         0         1.6         0         0         6           Lincoln PD         4,886         7         2         1.8         1         1         11		61,005	40	0	0.7	0	5	45
Brewer PD         9,000         18         3         2.3         0         2         23           Dexter PD         3,671         6         0         1.6         0         0         6           Lincoln PD         4,886         7         2         1.8         1         1         11		·						
Dexter PD         3,671         6         0         1.6         0         0         6           Lincoln PD         4,886         7         2         1.8         1         1         11	•	·						
Lincoln PD 4,886 7 2 1.8 1 1 11								
		·						
	Old Town PD	7,413	10	4	1.9	0	1	15

Sworn Law Enforcement Civilian

Personnel

		Sworn Enforce				ilian onnel	
AGENCY	POPULATION	M	F	Officers/1000	M	F	TOTAL
Orono PD	10,722	9	3	1.1	0	1	13
Hampden PD	7,352	11	1	1.6	0	0	12
East Millinocket PD	2,919	8	1	3.1	0	0	9
Newport PD	3,269	5	1	1.8	0	0	6
Veazie PD	1,814	3	1	2.2	0	0	4
Univ. Maine - Orono	0	10	1	0.0	5	3	19
Holden PD	3,081	6	0	1.9	0	0	6
Penobscot County Total:	147,004	205	26	23	10	21	262
Piscataquis SO	8,865	9	0	1.0	0	1	10
Dover-Foxcroft PD	4,033	6	0	1.5	0	0	6
Milo PD	2,270	3	0	1.3	1	0	4
Greenville PD	1,595	3	0	1.9	0	0	3
Piscataquis County Total:	16,763	21	0	6	1	1	23
Sagadahoc SO	12,930	19	0	1.5	0	2	21
Bath PD	8,309	17	1	2.2	1	4	23
Topsham PD	8,863	12	3	1.7	1	1	17
Richmond PD	3,440	6	0	1.7	0	0	6
Phippsburg PD	2,259	1	0	0.4	0	0	1
Sagadahoc County Total:	35,801	55	4	8	2	7	68
Somerset SO	31,810	24	2	0.8	0	4	30
Fairfield PD	6,534	10	1	1.7	0	0	11
Skowhegan PD	8,214	13	3	1.7	0	2	18
Pittsfield PD	3,999	7	0	1.8	1	0	8
Somerset County Total:	50,557	54	6	6	1	6	67
· · · · · · · · · · · · · · · · · · ·	•						-
Waldo SO	30,001	21	1	0.7	0	2	24
Belfast PD	6,720	15	1	2.4	0	1	17
Searsport PD	2,648	4	0	1.5	0	0	4
Islesboro PD	565	1	0	1.8	0	0	1
Waldo County Total:	39,934	41	2	6	0	3	46
Washington SO	22,453	14	2	0.7	1	1	18
Calais PD	2,973	3	0	1.0	0	0	3
Eastport PD	1,251	2	0	1.6	0	0	2
Machias PD	2,055	0	0	0.0	0	0	0
Baileyville PD	1,442	4	0	2.8	0	0	4
Milbridge PD	1,255	1	0	0.8	0	0	1
Washington County Total:	31,429	24	2	7	1	1	28
York SO	51,106	26	1	0.5	0	2	29
Biddeford PD	21,545	49	6	2.6	12	14	81
Kittery PD	9,890	22	1	2.3	1	5	29
Old Orchard Beach PD	8,946	20	2	2.5	0	2	24
Saco PD	19,908	27	6	1.7	7	6	46
Sanford PD	21,233	34	4	1.8	0	4	42
Berwick PD	7,860	10	0	1.3	0	1	11
Eliot PD	6,817	7	0	1.0	0	1	8
Kennebunk PD	11,622	18	5	2.0	1	1	25
Kennebunkport PD	3,660	14	0	3.8	2	3	19
North Berwick PD	4,731	7	1	1.7	0	1	9
Ogunquit PD	931	10	1	11.8	0	1	12
South Berwick PD	7,564	10	0	1.3	0	1	11

		Sworn Enforce		Civilian Personnel					
AGENCY	POPULATION	M	F	Officers/1000	M	F	TOTAL		
Wells PD	10,670	22	2	2.2	4	5	33		
York PD	13,231	22	3	1.9	6	5	36		
Buxton PD	8,345	6	2	1.0	3	3	14		
York County Total:	208,059	304	34	39	36	55	429		
Maine State Police	0	280	31	0.0	64	90	465		
Maine Drug Enforcement	0	1	0	0.0	0	2	3		
Statewide Total:	0	281	31	0	64	92	468		
Totals:	1,375,439	2.198	205	2.2	239	370	3.012		

	Androsc	oggin SO	) -	ME0010000 - NIBRS Agency Crime Over	view - 2021			
2021 Population Estimate		30,290			Offens	es (*)	Arrests (	**)
2021 ropulation Estimate		30,230		Group A Offenses	Reported	Cleared		Juvenile
Offense Overview				Crimes Against Persons				
Offense Total		451		Murder and Nonnegligent Manslaughter	0	0	0	
				Negligent Manslaughter	0	0	0	
Number Cleared		150	Ī	Kidnapping/Abduction	0	0	0	
Percent Cleared		33.26 %	İ	Rape	13	3	2	
Group A Crimes per 100,000		1,488.9		Sodomy	0	0	0	
population				Sexual Assault With An Object	0	0	0	
			- 1	Fondling	8	2	1	
Arrest Overview				Incest	0	0	0	
Total Arrests		354		Statutory Rape	0	0	0	
			- 1	Aggravated Assault	6	4	4	
Adult Arrests		344	- 1	Simple Assault Intimidation	91 52	57 17	52 12	
Juvenile Arrests		10		Human Trafficking, Commercial Sex Acts	0	0	0	
Unknown Age		0		Human Trafficking, Involuntary Servitude	0	0	0	
_		1 160 7		Crimes Against Property		- U		
Arrests per 100,000 population		1,168.7		Arson	0	0	0	
				Bribery	0	0	0	
Average number offenses/incident		1.10		Burglary/Breaking & Entering	21	3	1	
Current D. Australia				Counterfeiting/Forgery	5	1	0	
Group B Arrests				Destruction/Damage/Vandalism of Property	72	18	11	
Offense	Adult	Juvenile		Embezzlement	0	0	0	
Bad Checks	0	0	ם ו	Extortion/Blackmail	0	0	0	
Curfew/Loitering/Vagrancy Violations	0	0	j	False Pretenses/Swindle/Confidence Game	35	3	1	
Disorderly Conduct	8	1	1	Credit Card/Automated Teller Machine Fraud	2	0	0	
Driving Under the Influence	81	0	<u> </u>	Impersonation	0	0	0	
			_	Welfare Fraud	0	0	0	
Drunkenness	0			Wire Fraud	0	0	0	
Family Offenses (Nonviolent)	0			Identity Theft	0	0	0	
Liquor Law Violations	2	1	_	Hacking/Computer Invasion	0	0	0	
Peeping Tom	0	0	J	Robbery	1	1	2	
Trespass of Real Property	7	0		Pocket-picking Purse-snatching	0	0	0	
All Other Offenses	131	2		Shoplifting	0	0	0	
	229			Theft From Building	0	0	0	
Total Group B	229	4		Theft From Coin Operated Machine or Device	0	0	0	
			-	Theft From Motor Vehicle	5	1	1	
				Theft of Motor Vehicle Parts/Accessories	0	0	0	
			- 1	All Other Larceny	98	13	8	
				Motor Vehicle Theft	9	1	1	
			- 1	Stolen Property Offenses	1	1	1	
				Crimes Against Society				
				Drug/Narcotic Violations	23	19	14	
			ï	Drug Equipment Violations	4	3	2	
			i	Betting/Wagering	0	0	0	
			Ī	Operating/Promoting/Assisting Gambling	0	0	0	
				Gambling Equipment Violations	0	0	0	
				Sports Tampering	0	0	0	
				Pornography/Obscene Material	1	0	0	
				Prostitution	0	0	0	
				Assisting or Promoting Prostitution	0	0	0	
				Purchasing Prostitution	0	0	0	
				Weapon Law Violations	4	3	2	
				Animal Cruelty	0	150	0	
				Total Group A Offenses	451	150	115	

<sup>(\*)</sup> Offenses are counted using the FBI Units of Count for Crime

<sup>(\*\*)</sup> The 'Arrests' column shows arrests made for incidents during the selected period, regardless of arrest date. Arrest counts for the same period may change over time.

	Aroos	took SO	-	ME0020000 - NIBRS Agency Crime Overvi	ew - 2021				
2021 Population Estimate		29,520			Offens	es (*)	Arrests (**)		
2021 i opulation Estimate		23,320		Group A Offenses	Reported	Cleared	Adult	Juvenile	
Offense Overview				Crimes Against Persons					
Offense Total		399		Murder and Nonnegligent Manslaughter	0	0	0	(	
				Negligent Manslaughter	0	0	0	(	
Number Cleared		165		Kidnapping/Abduction	0	0	0	(	
Percent Cleared		41.35 %		Rape	4	2	2	(	
Group A Crimes per 100,000		1,351.6		Sodomy	0	0	0	(	
population				Sexual Assault With An Object	0	0	0	(	
				Fondling	6	4	1	1	
Arrest Overview				Incest	0	0	0	(	
Total Arrests		273		Statutory Rape Aggravated Assault	6	5	5	(	
				Simple Assault	65	53	51	2	
Adult Arrests		263		Intimidation	69	14	11		
Juvenile Arrests		10		Human Trafficking, Commercial Sex Acts	0	0	0	(	
Unknown Age		0		Human Trafficking, Involuntary Servitude	0	0	0	(	
Arrests per 100,000 population		924.8		Crimes Against Property					
- in per annual population		0		Arson	0	0	0	(	
Average number offenses/incident		1.10		Bribery	0	0	0	(	
Average number offenses/incident		1.16		Burglary/Breaking & Entering	42	10	7	(	
Group B Arrests				Counterfeiting/Forgery	3	1	1	(	
				Destruction/Damage/Vandalism of Property	42	15	3	1	
Offense	Adult	Juvenile		Embezzlement	0	0	0	(	
Bad Checks	0			Extortion/Blackmail	0	0	0	(	
Curfew/Loitering/Vagrancy Violations	0		_	False Pretenses/Swindle/Confidence Game	13	3	4	(	
Disorderly Conduct	2		0	Credit Card/Automated Teller Machine Fraud	5	2	0	(	
Driving Under the Influence	8		0	Impersonation	6	1	0	(	
Drunkenness	0			Welfare Fraud Wire Fraud	2	1	0	(	
Family Offenses (Nonviolent)	0			Identity Theft	0	0	0	(	
· · · · · · · · · · · · · · · · · · ·				Hacking/Computer Invasion	0	0	0	(	
Liquor Law Violations	0		_	Robbery	1	1	1	(	
Peeping Tom	0		0	Pocket-picking	0	0	0	(	
Trespass of Real Property	5			Purse-snatching	0	0	0	(	
All Other Offenses	129			Shoplifting	3	2	1	(	
Total Group B	144			Theft From Building	6	2	1	(	
				Theft From Coin Operated Machine or Device	0	0	0	(	
				Theft From Motor Vehicle	4	3	3	(	
				Theft of Motor Vehicle Parts/Accessories	8	0	0	(	
				All Other Larceny	90	27	14	1	
				Motor Vehicle Theft	6	4	2	(	
				Stolen Property Offenses	1	1	1	(	
				Crimes Against Society					
				Drug/Narcotic Violations	11	10	11	(	
				Drug Equipment Violations	0	0	0	(	
				Betting/Wagering	0	0	0	(	
				Operating/Promoting/Assisting Gambling Gambling Equipment Violations	0	0	0	(	
				Sports Tampering	0	0	0	(	
				Pornography/Obscene Material	2	0	0	(	
				Prostitution	0	0	0	(	
				Assisting or Promoting Prostitution	0	0	0	(	
				Purchasing Prostitution	0	0	0	(	
					4	4	0	(	
				Weapon Law Violations	4	-	U	,	
				Animal Cruelty	0	0	0	(	

 $<sup>(\</sup>ensuremath{^*}\xspace)$  Offenses are counted using the FBI Units of Count for Crime

<sup>(\*\*)</sup> The 'Arrests' column shows arrests made for incidents during the selected period, regardless of arrest date. Arrest counts for the same period may change over time.

	Ashla	and PD -	N	1E0020800 - NIBRS Agency Crime Overvie	w - 2021				
2021 Population Estimate		1,206			Offens	ses (*)	Arrests (**)		
2021 Population Estimate		1,200		Group A Offenses	Reported	Cleared	Adult	Juvenile	
Offense Overview				Crimes Against Persons					
Offense Total		6		Murder and Nonnegligent Manslaughter	0	0	0	0	
				Negligent Manslaughter	0	0	0	0	
Number Cleared		0		Kidnapping/Abduction	0	0	0	0	
Percent Cleared		0.00 %		Rape	0	0	0	0	
Group A Crimes per 100,000		497.5		Sodomy	0	0	0	0	
population				Sexual Assault With An Object	0	0	0	0	
				Fondling	0	0	0	0	
Arrest Overview				Incest	0	0	0	0	
Total Arrests		1		Statutory Rape	1	0	0	0	
				Aggravated Assault Simple Assault	0	0	0	0	
Adult Arrests		1		Intimidation	1	0	0	0	
Juvenile Arrests		0		Human Trafficking, Commercial Sex Acts	0	0	0	0	
Unknown Age		0		Human Trafficking, Involuntary Servitude	0	0	0	0	
Arrests per 100,000 population		82.9		Crimes Against Property					
/iirests per 100,000 population		02.5		Arson	0	0	0	0	
A		4.00		Bribery	0	0	0	0	
Average number offenses/incident		1.00		Burglary/Breaking & Entering	0	0	0	0	
Group B Arrests				Counterfeiting/Forgery	0	0	0	0	
				Destruction/Damage/Vandalism of Property	0	0	0	0	
Offense	Adult	Juvenile		Embezzlement	0	0	0	0	
Bad Checks	0		_	Extortion/Blackmail	0	0	0	0	
Curfew/Loitering/Vagrancy Violations	0		0	False Pretenses/Swindle/Confidence Game	0	0	0	0	
Disorderly Conduct	0		0	Credit Card/Automated Teller Machine Fraud	0	0	0	0	
Driving Under the Influence	1		0	Impersonation	0	0	0	0	
Drunkenness	0		n	Welfare Fraud Wire Fraud	0	0	0	0	
Family Offenses (Nonviolent)	0			Identity Theft	0	0	0	0	
				Hacking/Computer Invasion	0	0	0	0	
Liquor Law Violations	0		_	Robbery	0	0	0	0	
Peeping Tom	0		0	Pocket-picking	0	0	0	0	
Trespass of Real Property	0		0	Purse-snatching	0	0	0	0	
All Other Offenses	0		0	Shoplifting	0	0	0	0	
Total Group B	1			Theft From Building	0	0	0	0	
				Theft From Coin Operated Machine or Device	0	0	0	0	
				Theft From Motor Vehicle	0	0	0	0	
				Theft of Motor Vehicle Parts/Accessories	0	0	0	0	
				All Other Larceny	2	0	0	0	
				Motor Vehicle Theft	0		0	0	
				Stolen Property Offenses	0	0	0	0	
				Crimes Against Society				_	
				Drug/Narcotic Violations	0	0	0	0	
				Drug Equipment Violations	0	0	0	0	
				Betting/Wagering	0	0	0	0	
				Operating/Promoting/Assisting Gambling Gambling Equipment Violations	0	0	0	0	
				Sports Tampering	0	0	0	0	
				Pornography/Obscene Material	0	0	0	0	
				Prostitution	0	0	0	0	
				Assisting or Promoting Prostitution	0		0	0	
				Purchasing Prostitution	0	0	0	0	
				Weapon Law Violations	0	0	0	0	
				Animal Cruelty	0	0	0	0	
				Total Group A Offenses	6	0	0	0	

 $<sup>(\</sup>ensuremath{^*}\xspace)$  Offenses are counted using the FBI Units of Count for Crime

<sup>(\*\*)</sup> The 'Arrests' column shows arrests made for incidents during the selected period, regardless of arrest date. Arrest counts for the same period may change over time.

	Aubı	ırn PD - N	IE0010100 - NIBRS Agency Crime Overv	riew - 2021				
2021 Population Estimate		23,446		Offens	es (*)	Arrests (**)		
2021 Population Estimate		23,440	Group A Offenses	Reported	Cleared	Adult	Juvenile	
Offense Overview			Crimes Against Persons					
Offense Total		1,417	Murder and Nonnegligent Manslaughter	0	0	0	(	
		•	Negligent Manslaughter	0	0	0	(	
Number Cleared		730	Kidnapping/Abduction	1	1	0	(	
Percent Cleared		51.52 %	Rape	8	4	0	(	
Group A Crimes per 100,000		6,043.7	Sodomy	5	5	0	:	
population			Sexual Assault With An Object	0	0	0	(	
			Fondling	9	5	1		
Arrest Overview			Incest	0	0	0		
Total Arrests		956	Statutory Rape	2	1	1 9		
			Aggravated Assault Simple Assault	29	21 160	90	18	
Adult Arrests		859	Intimidation	46	33	17	1.	
Juvenile Arrests		97	Human Trafficking, Commercial Sex Acts	0	0	0		
Unknown Age		0	Human Trafficking, Involuntary Servitude	0	0	0		
Arrests per 100,000 population		4,077.5	Crimes Against Property			, and the second		
7.1.100.000 population		T,U11.J	Arson	3	1	1	(	
			Bribery	0	0	0		
Average number offenses/incident		1.12	Burglary/Breaking & Entering	61	20	15	(	
Group B Arrests			Counterfeiting/Forgery	7	1	0	(	
			Destruction/Damage/Vandalism of Property	214	69	30		
Offense	Adult	Juvenile	Embezzlement	4	4	2	:	
Bad Checks	0		Extortion/Blackmail	0	0	0	(	
Curfew/Loitering/Vagrancy Violations	1	2	False Pretenses/Swindle/Confidence Game	37	14	12	(	
Disorderly Conduct	15	2	Credit Card/Automated Teller Machine Fraud	25	6	0		
Driving Under the Influence	69	0	Impersonation	2	0	0		
Drunkenness	0		Welfare Fraud	0	0	0		
			Wire Fraud	3	0	0		
Family Offenses (Nonviolent)	3		Identity Theft	1	0	0		
iquor Law Violations	15		Hacking/Computer Invasion	0	0	0		
Peeping Tom	0	0	Robbery Pocket-picking	9	0	0	(	
Trespass of Real Property	30	4	Purse-snatching	0	0	0		
All Other Offenses	240	14	Shoplifting	322	205	180	24	
Total Group B	373		Theft From Building	76	15	7		
Total Gloup B	373		Theft From Coin Operated Machine or Device	5	0	0		
			Theft From Motor Vehicle	68	8	5		
			Theft of Motor Vehicle Parts/Accessories	36	2	2		
			All Other Larceny	60	8	14		
			Motor Vehicle Theft	29	12	6		
			Stolen Property Offenses	5	2	2		
			Crimes Against Society					
			Drug/Narcotic Violations	125	108	81		
			Drug Equipment Violations	7	7	2	(	
			Betting/Wagering	0	0	0		
			Operating/Promoting/Assisting Gambling	0	0	0	(	
			Gambling Equipment Violations	0	0	0		
			Sports Tampering	0	0	0	(	
			Pornography/Obscene Material	3	3	1		
			Prostitution Assisting or Promoting Prostitution	0	0	0		
			Purchasing Prostitution	0	0	0		
			Weapon Law Violations	12	9	6		
			Animal Cruelty	2	2	1		
			Total Group A Offenses	1,417	730	-	,	

<sup>(\*)</sup> Offenses are counted using the FBI Units of Count for Crime

<sup>(\*\*)</sup> The 'Arrests' column shows arrests made for incidents during the selected period, regardless of arrest date. Arrest counts for the same period may change over time.

	Augu	sta PD - N	/IE0060100 - NIBRS Agency Crime Overvi	ew - 2021				
2021 Population Estimate		18,713		Offens	es (*)	Arrests (**)		
2021 · Opulation Estimate		10,713	Group A Offenses	Reported	Cleared	Adult	Juvenile	
Offense Overview			Crimes Against Persons					
Offense Total		1,913	Murder and Nonnegligent Manslaughter	0	0	0	0	
		•	Negligent Manslaughter	0	0	0	0	
Number Cleared		745	Kidnapping/Abduction	1	1	0	0	
Percent Cleared		38.94 %	Rape	15	7	0	0	
Group A Crimes per 100,000		10,222.8	Sodomy	3	1	0	0	
population			Sexual Assault With An Object	0	0	0	0	
			Fondling	8	3	0	1	
Arrest Overview			Incest	2	1	0	0	
Total Arrests		830	Statutory Rape	2	1	0	0	
			Aggravated Assault Simple Assault	439	25 214	15 110	<u>1</u>	
Adult Arrests		785	Intimidation	190	69	27	0	
Juvenile Arrests		45	Human Trafficking, Commercial Sex Acts	1	0	0	0	
Unknown Age		0	Human Trafficking, Involuntary Servitude	0	0	0	0	
Arrests per 100,000 population		4,435.4	Crimes Against Property				-	
Arrests per 100,000 population		4,433.4	Arson	1	1	0	0	
A		4.40	Bribery	0	0	0	0	
Average number offenses/incident		1.18	Burglary/Breaking & Entering	64	17	10	1	
Group B Arrests			Counterfeiting/Forgery	17	7	2	0	
			Destruction/Damage/Vandalism of Property	297	81	29	4	
Offense	Adult	Juvenile	Embezzlement	7	4	4	0	
Bad Checks	0	0	Extortion/Blackmail	4	0	0	0	
Curfew/Loitering/Vagrancy Violations	0	0	False Pretenses/Swindle/Confidence Game	84	24	17	1	
Disorderly Conduct	27	0	Credit Card/Automated Teller Machine Fraud	26	2	2	0	
Driving Under the Influence	88	1	Impersonation	1	0	0	0	
Drunkenness	3		Welfare Fraud	0	0	0	0	
Family Offenses (Nonviolent)			Wire Fraud	2	1	0	0	
, , ,	12		Identity Theft Hacking (Computer Invasion	10	0	0	0	
Liquor Law Violations	8	10	Hacking/Computer Invasion Robbery	11	5	1	1	
Peeping Tom	0	0	Pocket-picking	3	0	0		
Trespass of Real Property	50	0	Purse-snatching	1	0	0	0	
All Other Offenses	228	3	Shoplifting	147	86	72	9	
Total Group B	416		Theft From Building	153	19	5	0	
			Theft From Coin Operated Machine or Device	0	0	0	0	
			Theft From Motor Vehicle	65	1	0	0	
			Theft of Motor Vehicle Parts/Accessories	13	0	0	0	
			All Other Larceny	105	15	9	0	
			Motor Vehicle Theft	34	17	9	1	
			Stolen Property Offenses	1	1	0	0	
			Crimes Against Society					
			Drug/Narcotic Violations	96	81	50	5	
			Drug Equipment Violations	56	48	3	1	
			Betting/Wagering	0	0	0	0	
			Operating/Promoting/Assisting Gambling	0	0	0	0	
			Gambling Equipment Violations Sports Tampering	0	0	0	0	
			Pornography/Obscene Material	8	2	1	0	
			Prostitution	1	0	0	0	
			Assisting or Promoting Prostitution	0	0	0	0	
			Purchasing Prostitution	0	0	0	0	
			Weapon Law Violations	14	10	3	0	
			Animal Cruelty	2	1	0	0	
			Total Group A Offenses	1,913	745	369	31	

<sup>(\*)</sup> Offenses are counted using the FBI Units of Count for Crime

<sup>(\*\*)</sup> The 'Arrests' column shows arrests made for incidents during the selected period, regardless of arrest date. Arrest counts for the same period may change over time.

					Offeren	oc (*)	Augusts /**\		
2021 Population Estimate	1,450			0	Offens		Arrests (**)		
011				Group A Offenses	Reported	Cleared	Adult	Juvenile	
Offense Overview				Crimes Against Persons					
Offense Total		23		Murder and Nonnegligent Manslaughter Negligent Manslaughter	0	0	0		
Number Cleared		8		Kidnapping/Abduction	0	0	0		
Percent Cleared		34.78 %		Rape	1	1	0		
Group A Crimes per 100,000		1,586.2		Sodomy	0	0	0		
population		1,300.2		Sexual Assault With An Object	0	0	0		
				Fondling	0	0	0		
Arrest Overview				Incest	0	0	0		
				Statutory Rape	0	0	0		
Total Arrests		16		Aggravated Assault	2	0	0		
Adult Arrests		16		Simple Assault	10	4	2		
Juvenile Arrests		0		Intimidation	0	0	0		
				Human Trafficking, Commercial Sex Acts	0	0	0		
Unknown Age		0		Human Trafficking, Involuntary Servitude	0	0	0		
Arrests per 100,000 population		1,103.4		Crimes Against Property					
				Arson	0	0	0		
Average number offenses/incident		1.05		Bribery	0	0	0		
,				Burglary/Breaking & Entering	2	0	0		
Group B Arrests				Counterfeiting/Forgery Destruction/Damage/Vandalism of Property	0	0	0		
Offense	Adult	Juvenile		Embezzlement	0	0	0		
ad Checks	0			Extortion/Blackmail	0	0	0		
urfew/Loitering/Vagrancy Violations				False Pretenses/Swindle/Confidence Game	0	0	0		
	0		_	Credit Card/Automated Teller Machine Fraud	0	0	0		
isorderly Conduct	0		U	Impersonation	0	0	0		
riving Under the Influence	3		Λ	Welfare Fraud	0	0	0		
runkenness	0		_	Wire Fraud	0	0	0		
amily Offenses (Nonviolent)	0		0	Identity Theft	0	0	0		
quor Law Violations	0		0	Hacking/Computer Invasion	0	0	0		
eeping Tom	0		0	Robbery	0	0	0		
respass of Real Property			_	Pocket-picking	0	0	0		
	0		_	Purse-snatching	0	0	0		
II Other Offenses	8			Shoplifting	0	0	0		
otal Group B	11		-	Theft From Building	0	0	0		
				Theft From Coin Operated Machine or Device	0	0	0		
				Theft From Motor Vehicle	0	0	0		
				Theft of Motor Vehicle Parts/Accessories	1	0	0		
				All Other Larceny  Motor Vehicle Theft	0		0		
				Stolen Property Offenses	0		0		
				Crimes Against Society	U	U	U		
					F	2	2		
				Drug/Narcotic Violations Drug Equipment Violations	5		0		
				Betting/Wagering	0		0		
				Operating/Promoting/Assisting Gambling	0		0		
				Gambling Equipment Violations	0		0		
				Sports Tampering	0		0		
				Pornography/Obscene Material	0		0		
				Prostitution	0		0		
				Assisting or Promoting Prostitution	0		0		
				Purchasing Prostitution	0	0	0		
				Weapon Law Violations	0	0	0		
				Animal Cruelty	1	0	0		
				Total Group A Offenses	23	8	5		

<sup>(\*)</sup> Offenses are counted using the FBI Units of Count for Crime

<sup>(\*\*)</sup> The 'Arrests' column shows arrests made for incidents during the selected period, regardless of arrest date. Arrest counts for the same period may change over time.

	Bang	or PD - N	M	E0100100 - NIBRS Agency Crime Overvie	w - 2021				
2021 Population Estimate		31,898			Offens	es (*)	Arrests (**)		
2021 i opulation Estimate		31,030		Group A Offenses	Reported	Cleared	Adult	Juvenile	
Offense Overview				Crimes Against Persons					
Offense Total		3,168		Murder and Nonnegligent Manslaughter	0	0	0	0	
		•		Negligent Manslaughter	0	0	0	0	
Number Cleared		1,185		Kidnapping/Abduction	0	0	0	C	
Percent Cleared		37.41 %		Rape	8	2	2	1	
Group A Crimes per 100,000		9,931.7		Sodomy	0	0	0	C	
population				Sexual Assault With An Object	0	0	0	C	
				Fondling	14	6	3	(	
Arrest Overview				Incest	0	0	0	(	
Total Arrests		1,735		Statutory Rape	31	20	0 25	(	
		•		Aggravated Assault Simple Assault	451	275	212	11	
Adult Arrests		1,699		Intimidation	431	61	41	3	
Juvenile Arrests		36		Human Trafficking, Commercial Sex Acts	0	0	0	(	
Unknown Age		0		Human Trafficking, Involuntary Servitude	0	0	0	(	
Arrests per 100,000 population		5,439.2		Crimes Against Property					
Arrests per 100,000 population		3,433.2		Arson	7	3	3	C	
				Bribery	0	0	0		
Average number offenses/incident		1.07		Burglary/Breaking & Entering	133	24	10	5	
Group B Arrests				Counterfeiting/Forgery	14	3	3	C	
•				Destruction/Damage/Vandalism of Property	342	101	67	ε	
Offense	Adult	Juvenile		Embezzlement	0	0	0	C	
Bad Checks	1	(	0	Extortion/Blackmail	0	0	0	0	
Curfew/Loitering/Vagrancy Violations	0	(		False Pretenses/Swindle/Confidence Game	90	3	12	C	
Disorderly Conduct	81			Credit Card/Automated Teller Machine Fraud	6	4	4	C	
Driving Under the Influence	103	(	"	Impersonation	6	2	3	C	
Drunkenness	0		_	Welfare Fraud	0	0	0	C	
			-	Wire Fraud	0	0	1	(	
Family Offenses (Nonviolent)	8			Identity Theft	0	0	0	(	
Liquor Law Violations	5		_	Hacking/Computer Invasion	24	13	0 12	0	
Peeping Tom	0	(	υ	Robbery Pocket-picking	5	0	0	0	
Trespass of Real Property	186	(	$^{\circ}$	Purse-snatching	11	2	0	0	
All Other Offenses	326	(	_	Shoplifting	337	208	0	0	
Total Group B	710	2	_	Theft From Building	15	7	0		
Total Group B	7.10	-	_	Theft From Coin Operated Machine or Device	1	0	0	0	
				Theft From Motor Vehicle	186	18	9	2	
				Theft of Motor Vehicle Parts/Accessories	45	4	0	(	
				All Other Larceny	683	143	327	2	
				Motor Vehicle Theft	55	28	11	1	
				Stolen Property Offenses	8	8	10	1	
				Crimes Against Society					
				Drug/Narcotic Violations	243	239	228	1	
				Drug Equipment Violations	3	2	0	C	
				Betting/Wagering	0	0	0	C	
				Operating/Promoting/Assisting Gambling	0	0	0	(	
				Gambling Equipment Violations	0	0	0	0	
				Sports Tampering	0	0	0	0	
				Pornography/Obscene Material Prostitution	0	1	0	C	
				Assisting or Promoting Prostitution	0	0	0		
				Purchasing Prostitution	0	0	0		
				Weapon Law Violations	6	6	3	0	
				Animal Cruelty	2	2	2	0	

<sup>(\*)</sup> Offenses are counted using the FBI Units of Count for Crime

<sup>(\*\*)</sup> The 'Arrests' column shows arrests made for incidents during the selected period, regardless of arrest date. Arrest counts for the same period may change over time.

	Bar Ha	rbor PD -	- 1	ME0050100 - NIBRS Agency Crime Overvi	ew - 2021				
2021 Population Estimate		7,752			Offens	es (*)	Arrests (**)		
2021 ropulation Estimate	7,752			Group A Offenses	Reported	Cleared	Adult	Juvenile	
Offense Overview			(	Crimes Against Persons					
Offense Total		125		Murder and Nonnegligent Manslaughter	0	0	0		
				Negligent Manslaughter	0	0	0		
Number Cleared		61		Kidnapping/Abduction	0	0	0		
Percent Cleared		48.80 %	F	Rape	6	2	1		
Group A Crimes per 100,000		1,612.5	9	Sodomy	0	0	0		
population				Sexual Assault With An Object	0	0	0		
				-ondling	2	1	0		
Arrest Overview				ncest	0	0	0		
Total Arrests		95		Statutory Rape	0	0	0		
				Aggravated Assault	5	5	3		
Adult Arrests		95		Simple Assault ntimidation	19 25	13 19	13		
Juvenile Arrests		0		Human Trafficking, Commercial Sex Acts	0	0	0		
Unknown Age		0		Human Trafficking, Involuntary Servitude	0	0	0		
Arrests per 100,000 population		1,225.5		Crimes Against Property					
Arrests per 100,000 population		1,225.5		Arson	0	0	0		
				Bribery	0	0	0		
Average number offenses/incident		1.09		Burglary/Breaking & Entering	0	0	0		
Curry B Assessed				Counterfeiting/Forgery	0	0	0		
Group B Arrests				Destruction/Damage/Vandalism of Property	22	10	5		
Offense	Adult	Juvenile		Embezzlement	0	0	0		
Bad Checks	0	C	0 E	Extortion/Blackmail	0	0	0		
Curfew/Loitering/Vagrancy Violations	0	C	o F	False Pretenses/Swindle/Confidence Game	3	0	0		
Disorderly Conduct	1	(	n (	Credit Card/Automated Teller Machine Fraud	0	0	0		
Driving Under the Influence	37		ا	mpersonation	0	0	0		
			٠ ١	Welfare Fraud	0	0	0		
Drunkenness	0			Wire Fraud	2	0	0		
Family Offenses (Nonviolent)	0		_	dentity Theft	0	0	0		
Liquor Law Violations	3	C	_	Hacking/Computer Invasion	0	0	0		
Peeping Tom	0	C		Robbery	0	0	0		
Trespass of Real Property	3	C		Pocket-picking Purse-snatching	0	0	0		
All Other Offenses	16	ſ		Shoplifting	0	0	0		
	60			Theft From Building	3	1	0		
Total Group B	60			Theft From Coin Operated Machine or Device	0	0	0		
				Theft From Motor Vehicle	1	0	0		
				Theft of Motor Vehicle Parts/Accessories	0	0	0		
				All Other Larceny	26	2	0		
				Motor Vehicle Theft	1	1	1		
			9	Stolen Property Offenses	0	0	0		
			(	Crimes Against Society					
			[	Drug/Narcotic Violations	4	2	2		
			Ī	Drug Equipment Violations	0	0	0		
			E	Betting/Wagering	0	0	0		
			(	Operating/Promoting/Assisting Gambling	0	0	0		
				Gambling Equipment Violations	0	0	0		
				Sports Tampering	0	0	0		
				Pornography/Obscene Material	6	5	4		
				Prostitution	0	0	0		
				Assisting or Promoting Prostitution	0	0	0		
				Purchasing Prostitution	0	0	0		
				Weapon Law Violations	0	0	0		
				Animal Cruelty	0	0	0		
				Fotal Group A Offenses	125	61	35		

<sup>(\*)</sup> Offenses are counted using the FBI Units of Count for Crime

<sup>(\*\*)</sup> The 'Arrests' column shows arrests made for incidents during the selected period, regardless of arrest date. Arrest counts for the same period may change over time.

	Bat	h PD - N	ΛE	0120100 - NIBRS Agency Crime Overview	- 2021				
2021 Population Estimate	8,320				Offens	es (*)	Arrests (**)		
2021 Population Estimate		0,320		Group A Offenses	Reported	Cleared	Adult	Juvenile	
Offense Overview				Crimes Against Persons					
Offense Total		285		Murder and Nonnegligent Manslaughter	0	0	0	0	
				Negligent Manslaughter	0	0	0	0	
Number Cleared		73		Kidnapping/Abduction	0	0	0	0	
Percent Cleared		25.61 %		Rape	1	1	0	0	
Group A Crimes per 100,000		3,425.5		Sodomy	0	0	0	0	
population				Sexual Assault With An Object	0	0	0	0	
				Fondling	0	0	0	0	
Arrest Overview				Incest Statutory Rape	0	0	0	0	
Total Arrests		148		Aggravated Assault	8	8	9	0	
Adult Arrests		140		Simple Assault	41	22	19	0	
				Intimidation	75	13	9	0	
Juvenile Arrests		8		Human Trafficking, Commercial Sex Acts	0	0	0	0	
Unknown Age		0		Human Trafficking, Involuntary Servitude	0	0	0	0	
Arrests per 100,000 population		1,778.8		Crimes Against Property					
				Arson	0	0	0	0	
Average number offenses/incident		1.04		Bribery	0	0	0	0	
,		1.01		Burglary/Breaking & Entering	2	1	0	0	
Group B Arrests				Counterfeiting/Forgery	1	1	1	0	
Offense	Adult	Juvenile		Destruction/Damage/Vandalism of Property	55	14	6	1	
				Embezzlement	0	0	0	0	
Bad Checks	0			Extortion/Blackmail	28	0	0	0	
Curfew/Loitering/Vagrancy Violations	0		Ŭ	False Pretenses/Swindle/Confidence Game Credit Card/Automated Teller Machine Fraud	0	1	0	0	
Disorderly Conduct	6		0	Impersonation	0	0	0	0	
Driving Under the Influence	36		1	Welfare Fraud	0	0	0	0	
Drunkenness	0		0	Wire Fraud	0	0	0	0	
Family Offenses (Nonviolent)	1			Identity Theft	0	0	0	0	
Liquor Law Violations	6		1	Hacking/Computer Invasion	0	0	0	0	
Peeping Tom	0		0	Robbery	1	1	1	0	
Trespass of Real Property	3		0	Pocket-picking	0	0	0	0	
All Other Offenses	33			Purse-snatching	0	0	0	0	
				Shoplifting	8	1	0	0	
Total Group B	85		7	Theft From Building	15	0	0	0	
				Theft From Coin Operated Machine or Device Theft From Motor Vehicle	9	0	0	0	
				Theft of Motor Vehicle Parts/Accessories	0	0	0	0	
				All Other Larceny	30	2	4	0	
				Motor Vehicle Theft	4	2	0	0	
				Stolen Property Offenses	0	0	0	0	
				Crimes Against Society					
				Drug/Narcotic Violations	6	6	4	0	
				Drug Equipment Violations	0	0	0	0	
				Betting/Wagering	0	0	0	0	
				Operating/Promoting/Assisting Gambling	0	0	0	0	
				Gambling Equipment Violations	0	0	0	0	
				Sports Tampering  Pennagraphy (Obscape Material	0	0	0	0	
				Pornography/Obscene Material	0	0	0	0	
				Prostitution Assisting or Promoting Prostitution	0	0	0	0	
				Purchasing Prostitution	0	0	0	0	
				Weapon Law Violations	1	0	1	0	
				Animal Cruelty	0	0	0	0	
				Total Group A Offenses	285	73	55	1	

 $<sup>(\</sup>ensuremath{^*}\xspace)$  Offenses are counted using the FBI Units of Count for Crime

<sup>(\*\*)</sup> The 'Arrests' column shows arrests made for incidents during the selected period, regardless of arrest date. Arrest counts for the same period may change over time.

	Belfa	ast PD -	M	E0140100 - NIBRS Agency Crime Overview	v - 2021			
2021 Deputation Estimate		6 712			Offens	es (*)	Arrests	(**)
2021 Population Estimate	Compage   Comp		Adult	Juvenile				
Offense Overview	Power   Pow							
Offense Total		82		_	0	0	0	0
							0	0
Number Cleared		30			0	0	0	С
Percent Cleared		36.59 %		Rape	0	0	0	C
Group A Crimes per 100,000		1,221.7			0	0	0	C
population				· ·			0	C
							0	(
Arrest Overview							0	C
Total Arrests		60					0	(
							10	
Adult Arrests		59					3	
Juvenile Arrests		1					0	
Unknown Age		0					0	
Arrests per 100,000 population		893.9						
		230.0			0	0	0	C
Average number offences/incident		1 0 1				0	0	C
Average number offenses/incident		1.04		Burglary/Breaking & Entering	4	1	0	1
Group B Arrests				Counterfeiting/Forgery	1	0	0	0
	A	lauila		Destruction/Damage/Vandalism of Property	0	0	0	C
Offense					0	0	0	C
Bad Checks	0		_				0	0
Curfew/Loitering/Vagrancy Violations	0		0				0	C
Disorderly Conduct	5		0				0	C
Driving Under the Influence	20		0	·			0	C
Drunkenness	0		0				0	
Family Offenses (Nonviolent)	0						0	0
Liquor Law Violations				·			0	0
Peeping Tom			_		0	0	0	0
· -			_		0	0	0	0
			_		1	0	0	0
All Other Offenses	5				4	0	0	0
Total Group B	33		0		0	0	0	0
							0	0
							1	C
							0	
				·			1	(
							0	(
				-	9	9	8	C
							0	
							0	C
					0	0	0	C
					0	0	0	C
					0	0	0	C
				Pornography/Obscene Material	0	0	0	0
							0	C
							0	0
							0	0
				· · · · · · · · · · · · · · · · · · ·			1	0
							0	0
				Total Group A Offenses	82	30	26	1

<sup>(\*)</sup> Offenses are counted using the FBI Units of Count for Crime

<sup>(\*\*)</sup> The 'Arrests' column shows arrests made for incidents during the selected period, regardless of arrest date. Arrest counts for the same period may change over time.

	Berw	ick PD -	N	IE0160600 - NIBRS Agency Crime Overvie	w - 2021			
2021 Population Estimate		8 07/			Offens	es (*)	Arrests	(**)
2021 Population Estimate	Coverview   Cove		Adult	Juvenile				
Offense Overview	Part   Part							
Offense Total		206		Murder and Nonnegligent Manslaughter	0	0	0	0
					0	0	0	0
Number Cleared		105		Kidnapping/Abduction	0	0	0	0
Percent Cleared		50.97 %		Rape	1	1	0	0
Group A Crimes per 100,000		2,551.4		,			0	0
population				· · · · · · · · · · · · · · · · · · ·			0	0
							0	0
Arrest Overview							0	0
Total Arrests		126		-			4	0
							13	5
Adult Arrests							5	1
Juvenile Arrests		7					0	0
Unknown Age		0					0	0
Arrests per 100,000 population		1.560.6						
		_,		Arson	0	0	0	0
Avorago numbar offensos /incident		1 16		Bribery	0	0	0	0
Average number offenses/incident		1.16		Burglary/Breaking & Entering	4	2	2	0
Group B Arrests				Counterfeiting/Forgery	3	1	0	0
	على الد	la a ila		Destruction/Damage/Vandalism of Property	28	9	3	0
Offense							1	0
Bad Checks	0		_				0	0
Curfew/Loitering/Vagrancy Violations	0		0				0	0
Disorderly Conduct	6		0				0	0
Driving Under the Influence	11		0	·			0	0
Drunkenness	0		0				0	0
Family Offenses (Nonviolent)							0	0
Liquor Law Violations				•			0	0
			_				0	0
Peeping Tom			_		0	0	0	0
					0	0	0	0
All Other Offenses	53		0	Shoplifting	0	0	0	0
Total Group B	76		1		0	0	0	0
				·			0	0
							0	0
				·			0	0
				·			1	0
							3	0
					J	U	0	U
				-	17	12	11	0
							0	0
							0	0
							0	0
							0	0
				Sports Tampering	0	0	0	0
				Pornography/Obscene Material	0	0	0	0
							0	0
							0	0
							0	0
							0	0
							0	0
				Total Group A Offenses	206	105	43	6

<sup>(\*)</sup> Offenses are counted using the FBI Units of Count for Crime

<sup>(\*\*)</sup> The 'Arrests' column shows arrests made for incidents during the selected period, regardless of arrest date. Arrest counts for the same period may change over time.

Number Cleared		Biddef	ord PD -	ME0160100 - NIBRS Agency Crime Overvio	ew - 2021			
Comman	2021 Population Estimate		21.523		Offens	es (*)	Arrests	(**)
Mumber Cleared			,,-	Group A Offenses	Reported	Cleared	Adult	Juvenile
Mumber Cleared	Offense Overview			Crimes Against Persons				
Number Cleared	Offense Total		1.798	Murder and Nonnegligent Manslaughter	1	0	0	0
Percent Cloared			•	Negligent Manslaughter	0	0	0	0
Group A Crimes per 100,000   8,353,9				Kidnapping/Abduction	1	0	0	0
Seval Assault With An Object	Percent Cleared		25.47 %	·		0	1	0
Arrest Overview  Total Arrests  724  Adult Arrests  738  Auvenile Arrests  738  Auvenile Arrests  738  Auvenile Arrests  738  Average number offenses/incident  738  Average number offenses/incident  738  Average number offenses/incident  738  738  Average number offenses/incident  738  738  738  738  738  739  738  739  738  739  739	Group A Crimes per 100,000		8,353.9					0
Arrest Overview         Incest         0         0         0         0           Total Arrests         792         Aggravated Assault         60         23         15         2           Aduk Arrests         783         Simple Assault         333         128         100         5           Unknown Age         4         10         0	population							0
Arrest Overview  Adult Arrests								1
Total Adult Arrests   792	Arrest Overview							
Adult Arrests   738   Simple Assault   333   128   100   5	Total Arrests		792					2
Intimidation   11								9
Second   American   Second				·				7
Unknown Age         0         Human Trafficking, Involuntary Servitude         0         <	Juvenile Arrests		54	Human Trafficking, Commercial Sex Acts	0		0	0
Average number offenses/incident	Unknown Age		0		0	0	0	0
Average number offenses/incident	Arrests per 100,000 population		3,679.8	Crimes Against Property				
Surglary/Breaking & Entering   44	. ,		•	Arson	4	0	0	0
Burglary/Breaking & Entering	Average number offenses/incident		1 11	Bribery	0	0	0	0
Destruction/Damage/Vandalism of Property   268   55   35   48	Average number offenses/incluent		1.11	Burglary/Breaking & Entering	44	11	6	5
Destruction/Damage/Nandalism of Property   268   55   35   36   48	Group B Arrests			Counterfeiting/Forgery	38	9	7	0
Embezzenement   0		A dult	luvenile	Destruction/Damage/Vandalism of Property	268	55	35	4
False Pretenses/Swindle/Confidence Game								0
Credit Card/Automated Teller Machine Fraud	Bad Checks	3		•				0
Impersonation	Curfew/Loitering/Vagrancy Violations	0	0					0
Orwing Under the Influence         59         0         Welfare Fraud         0         0         0         Control Control         Control	Disorderly Conduct	31	4					0
Drunkenness         0         0         Wire Fraud         0	Driving Under the Influence	59	0	·				0
Family Offenses (Nonviolent)    0	Drunkenness	0	0					
Liquor Law Violations         64         15           Deeping Tom         0         0           Peeping Tom         3         0           Prespass of Real Property         33         0           Particular State Spannish Society         7         1         0         0           All Other Offenses         242         0         Shoplifting         93         48         39         1           Total Group B         432         19         Theft From Building         27         3         2         0           Total Group B         432         19         Theft From Building         27         3         2         0           Total Group B         432         19         Theft From Coin Operated Machine or Device         0	Family Offenses (Nonviolent)			VIIICTIAAA				0
Speeping Tom         0         0         Robbery         7         1         0         0           Grespass of Real Property         33         0         Pocket-picking         1         0         0         0         0           All Other Offenses         242         0         Shoplifting         93         48         39         1           Total Group B         432         19         Theft From Building         27         3         2         0           Theft From Moror Vehicle         0 <td></td> <td></td> <td></td> <td></td> <td></td> <td></td> <td></td> <td>0</td>								0
Pocket-picking   1	·							0
All Other Offenses   242   0   Shoplifting   93   48   39   17   17   18   19   19   19   19   19   19   19					1	0	0	0
Total Group B	<u> </u>	33	0	Purse-snatching	0	0	0	0
Theft From Coin Operated Machine or Device 0 0 0 0 0 0 0 0 0 0 0 0 0 0 0 0 0 0 0	All Other Offenses	242	0	Shoplifting	93	48	39	1
Theft From Motor Vehicle       84       7       2       0         Theft of Motor Vehicle Parts/Accessories       3       1       0       0         All Other Larceny       265       33       30       1         Motor Vehicle Theft       21       3       2       0         Stolen Property Offenses       9       5       2       1         Crimes Against Society         Drug/Narcotic Violations       75       52       28       2         Drug Equipment Violations       30       14       4       2         Betting/Wagering       0       0       0       0       0         Operating/Promoting/Assisting Gambling       0       0       0       0       0       0         Gambling Equipment Violations       0 <td>Total Group B</td> <td>432</td> <td>19</td> <td>Theft From Building</td> <td>27</td> <td>3</td> <td>2</td> <td>0</td>	Total Group B	432	19	Theft From Building	27	3	2	0
Theft of Motor Vehicle Parts/Accessories       3       1       0       0         All Other Larceny       265       33       30       1         Motor Vehicle Theft       21       3       2       0         Stolen Property Offenses       9       5       2       1         Crimes Against Society         Drug/Narcotic Violations       75       52       28       2         Drug Equipment Violations       30       14       4       2         Betting/Wagering       0       0       0       0       0         Operating/Promoting/Assisting Gambling       0       0       0       0       0         Sports Tampering       0       0       0       0       0       0       0         Sports Tampering       0       0       0       0       0       0       0       0       0       0       0         Pornography/Obscene Material       3       0 </td <td></td> <td></td> <td></td> <td>Theft From Coin Operated Machine or Device</td> <td>0</td> <td>0</td> <td>0</td> <td>0</td>				Theft From Coin Operated Machine or Device	0	0	0	0
All Other Larceny       265       33       30       1         Motor Vehicle Theft       21       3       2       0         Stolen Property Offenses       9       5       2       1         Crimes Against Society         Drug/Narcotic Violations       75       52       28       2         Drug Equipment Violations       30       14       4       2         Betting/Wagering       0       0       0       0       0         Operating/Promoting/Assisting Gambling       0       0       0       0       0         Sports Tampering       0       0       0       0       0       0         Pornography/Obscene Material       3       0       0       0       0       0         Prostitution       0       0       0       0       0       0       0         Assisting or Promoting Prostitution       0       0       0       0       0       0         Purchasing Prostitution       0       0       0       0       0       0       0         Weapon Law Violations       19       6       2       0       0         Animal Cruelty       0								0
Motor Vehicle Theft       21       3       2       0         Stolen Property Offenses       9       5       2       1         Crimes Against Society         Drug/Narcotic Violations       75       52       28       2         Drug Equipment Violations       30       14       4       2         Betting/Wagering       0       0       0       0       0         Operating/Promoting/Assisting Gambling       0       0       0       0       0         Gambling Equipment Violations       0       0       0       0       0         Sports Tampering       0       0       0       0       0         Pornography/Obscene Material       3       0       0       0         Prostitution       0       0       0       0         Assisting or Promoting Prostitution       0       0       0       0         Purchasing Prostitution       0       0       0       0         Weapon Law Violations       19       6       2       0         Animal Cruelty       0       0       0       0       0								0
Stolen Property Offenses       9       5       2       1         Crimes Against Society       Urug/Narcotic Violations       75       52       28       2         Drug Equipment Violations       30       14       4       2         Betting/Wagering       0       0       0       0         Operating/Promoting/Assisting Gambling       0       0       0       0         Gambling Equipment Violations       0       0       0       0         Sports Tampering       0       0       0       0         Pornography/Obscene Material       3       0       0       0         Prostitution       0       0       0       0         Assisting or Promoting Prostitution       0       0       0       0         Purchasing Prostitution       0       0       0       0         Weapon Law Violations       19       6       2       0         Animal Cruelty       0       0       0       0				·				1
Crimes Against Society           Drug/Narcotic Violations         75         52         28         2           Drug Equipment Violations         30         14         4         2           Betting/Wagering         0         0         0         0           Operating/Promoting/Assisting Gambling         0         0         0         0           Gambling Equipment Violations         0         0         0         0           Sports Tampering         0         0         0         0           Pornography/Obscene Material         3         0         0         0           Prostitution         0         0         0         0           Assisting or Promoting Prostitution         0         0         0         0           Purchasing Prostitution         0         0         0         0           Weapon Law Violations         19         6         2         0           Animal Cruelty         0         0         0         0								0
Drug/Narcotic Violations       75       52       28       2         Drug Equipment Violations       30       14       4       2         Betting/Wagering       0       0       0       0         Operating/Promoting/Assisting Gambling       0       0       0       0         Gambling Equipment Violations       0       0       0       0         Sports Tampering       0       0       0       0         Pornography/Obscene Material       3       0       0       0         Prostitution       0       0       0       0         Assisting or Promoting Prostitution       0       0       0       0         Purchasing Prostitution       0       0       0       0         Weapon Law Violations       19       6       2       0         Animal Cruelty       0       0       0       0					9	5	2	1
Drug Equipment Violations       30       14       4       2         Betting/Wagering       0       0       0       0         Operating/Promoting/Assisting Gambling       0       0       0       0         Gambling Equipment Violations       0       0       0       0         Sports Tampering       0       0       0       0         Pornography/Obscene Material       3       0       0       0         Prostitution       0       0       0       0         Assisting or Promoting Prostitution       0       0       0       0         Purchasing Prostitution       0       0       0       0         Weapon Law Violations       19       6       2       0         Animal Cruelty       0       0       0       0					75	F2	20	
Betting/Wagering       0       0       0       0         Operating/Promoting/Assisting Gambling       0       0       0       0         Gambling Equipment Violations       0       0       0       0         Sports Tampering       0       0       0       0         Pornography/Obscene Material       3       0       0       0         Prostitution       0       0       0       0         Assisting or Promoting Prostitution       0       0       0       0         Purchasing Prostitution       0       0       0       0         Weapon Law Violations       19       6       2       0         Animal Cruelty       0       0       0       0								2
Operating/Promoting/Assisting Gambling         0         0         0         0           Gambling Equipment Violations         0         0         0         0           Sports Tampering         0         0         0         0           Pornography/Obscene Material         3         0         0         0           Prostitution         0         0         0         0           Assisting or Promoting Prostitution         0         0         0         0           Purchasing Prostitution         0         0         0         0           Weapon Law Violations         19         6         2         0           Animal Cruelty         0         0         0         0								
Gambling Equipment Violations       0       0       0       0         Sports Tampering       0       0       0       0         Pornography/Obscene Material       3       0       0       0         Prostitution       0       0       0       0         Assisting or Promoting Prostitution       0       0       0       0         Purchasing Prostitution       0       0       0       0         Weapon Law Violations       19       6       2       0         Animal Cruelty       0       0       0       0								
Sports Tampering         0         0         0         0           Pornography/Obscene Material         3         0         0         0           Prostitution         0         0         0         0           Assisting or Promoting Prostitution         0         0         0         0           Purchasing Prostitution         0         0         0         0           Weapon Law Violations         19         6         2         0           Animal Cruelty         0         0         0         0								0
Pornography/Obscene Material         3         0         0         0           Prostitution         0         0         0         0           Assisting or Promoting Prostitution         0         0         0         0           Purchasing Prostitution         0         0         0         0           Weapon Law Violations         19         6         2         0           Animal Cruelty         0         0         0         0								0
Prostitution         0         0         0         0           Assisting or Promoting Prostitution         0         0         0         0           Purchasing Prostitution         0         0         0         0         0           Weapon Law Violations         19         6         2         0           Animal Cruelty         0         0         0         0								0
Assisting or Promoting Prostitution 0 0 0 0 0 0 0 0 0 0 0 0 0 0 0 0 0 0 0								0
Purchasing Prostitution         0         0         0         0           Weapon Law Violations         19         6         2         0           Animal Cruelty         0         0         0         0								0
Weapon Law Violations         19         6         2         0           Animal Cruelty         0         0         0         0					0			0
					19	6	2	0
Total Group A Offenses 1,798 458 306 35				Animal Cruelty	0	0	0	0
				Total Group A Offenses	1,798	458	306	35

<sup>(\*)</sup> Offenses are counted using the FBI Units of Count for Crime

<sup>(\*\*)</sup> The 'Arrests' column shows arrests made for incidents during the selected period, regardless of arrest date. Arrest counts for the same period may change over time.

	Boothbay	Harbor F	YD -	- ME0080100 - NIBRS Agency Crime Ove	erview - 202	21		
2021 Population Estimate		2,232			Offens	es (*)	Arrests (	**)
		, -	Gr	oup A Offenses	Reported	Cleared	Adult	Juvenile
Offense Overview			Cri	imes Against Persons				
Offense Total		37	М	urder and Nonnegligent Manslaughter	0	0	0	
Number Cleared		22		egligent Manslaughter	0	0	0	
			Kic	dnapping/Abduction	0	0	0	
Percent Cleared		59.46 %		pe	1	0	0	
Group A Crimes per 100,000		1,657.7		domy	0	0	0	
population				xual Assault With An Object	0	0	0	
				ndling	1	1	0	
Arrest Overview				cest	0	0	0	
Total Arrests		64		atutory Rape	0	0	0	
				gravated Assault	0	0	0	
Adult Arrests		60		mple Assault timidation	13	10	2	
Juvenile Arrests		4		uman Trafficking, Commercial Sex Acts	0	0	0	
Unknown Age		0		uman Trafficking, Involuntary Servitude	0	0	0	
Arrests per 100,000 population		2.867.4		imes Against Property				
Arrests per 100,000 population		2,807.4		son	0	0	0	
				ibery	0	0	0	
Average number offenses/incident		1.16		irglary/Breaking & Entering	1	1	1	
C D.A				ounterfeiting/Forgery	1	1	0	
Group B Arrests				estruction/Damage/Vandalism of Property	7	2	1	
Offense	Adult	Juvenile		nbezzlement	0	0	0	
Bad Checks	0	C	) Ext	tortion/Blackmail	0	0	0	
Curfew/Loitering/Vagrancy Violations	0	C	Fal	lse Pretenses/Swindle/Confidence Game	1	1	0	
Disorderly Conduct	2	C	Cre	edit Card/Automated Teller Machine Fraud	0	0	0	
Driving Under the Influence	19		lm	personation	0	0	0	
			_ W	elfare Fraud	0	0	0	
Drunkenness	0			ire Fraud	0	0	0	
Family Offenses (Nonviolent)	0		_	entity Theft	0	0	0	
Liquor Law Violations	2	C	_	acking/Computer Invasion	0	0	0	
Peeping Tom	0	C	, _	bbbery	0	0	0	
Trespass of Real Property	0	C		ocket-picking Irse-snatching	0	0	0	
All Other Offenses	22	ſ		oplifting	0	0	0	
·	45		_	eft From Building	0	0	0	
Total Group B	45	U		eft From Coin Operated Machine or Device	0	0	0	
				eft From Motor Vehicle	2	1	0	
				eft of Motor Vehicle Parts/Accessories	1	0	0	
				l Other Larceny	4	1	1	
				otor Vehicle Theft	0	0	0	
			Sto	olen Property Offenses	0	0	0	
			Cri	imes Against Society				
			Dr	rug/Narcotic Violations	3	2	2	
				rug Equipment Violations	0	0	0	
			Ве	etting/Wagering	0	0	0	
			Ор	perating/Promoting/Assisting Gambling	0	0	0	
			Ga	ambling Equipment Violations	0	0	0	
			-	orts Tampering	0	0	0	
				ornography/Obscene Material	0	0	0	
				ostitution	0	0	0	
				sisting or Promoting Prostitution	0	0	0	
				rchasing Prostitution	0	0	0	
				eapon Law Violations	0	0	0	
				nimal Cruelty	0	0	0	
			То	otal Group A Offenses	37	22	15	

<sup>(\*)</sup> Offenses are counted using the FBI Units of Count for Crime

<sup>(\*\*)</sup> The 'Arrests' column shows arrests made for incidents during the selected period, regardless of arrest date. Arrest counts for the same period may change over time.

	Brew	er PD - I	M	E0100200 - NIBRS Agency Crime Overview	v - 2021			
2021 Population Estimate		8,897			Offens	ses (*)	Arrest	s (**)
2021 Population Estimate		0,037		Group A Offenses	Reported	Cleared	Adult	Juvenile
Offense Overview				Crimes Against Persons				
Offense Total		483		Murder and Nonnegligent Manslaughter	0	0	0	(
				Negligent Manslaughter	1	0	0	(
Number Cleared		261		Kidnapping/Abduction	1	1	0	(
Percent Cleared		54.04 %		Rape	1	1	1	(
Group A Crimes per 100,000		5,428.8		Sodomy	0	0	0	
population				Sexual Assault With An Object	0	0	0	
				Fondling	1	1	1	
Arrest Overview				Incest	0	0	0	
Total Arrests		297		Statutory Rape	0	0	0	
				Aggravated Assault	4	27	3	
Adult Arrests		294		Simple Assault Intimidation	33 16	7	26 8	
Juvenile Arrests		3		Human Trafficking, Commercial Sex Acts	0	0	0	
Unknown Age		0		Human Trafficking, Involuntary Servitude	0	0	0	
Arrests per 100,000 population		3,338.2		Crimes Against Property				
Arrests per 100,000 population		3,330.2		Arson	0	0	0	
				Bribery	0	0	0	
Average number offenses/incident		1.10		Burglary/Breaking & Entering	10	5	5	
Group B Arrests				Counterfeiting/Forgery	3	1	1	
				Destruction/Damage/Vandalism of Property	27	12	6	(
Offense	Adult	Juvenile		Embezzlement	0	0	0	
ad Checks	0	(	0	Extortion/Blackmail	0	0	0	
Curfew/Loitering/Vagrancy Violations	0	(	0	False Pretenses/Swindle/Confidence Game	8	0	0	(
Disorderly Conduct	4	(	0	Credit Card/Automated Teller Machine Fraud	3	1	0	
Priving Under the Influence	7	(	Λ	Impersonation	1	0	0	
Orunkenness	0		-	Welfare Fraud	0		0	
				Wire Fraud	0	0	0	
amily Offenses (Nonviolent)	1			Identity Theft	0	0	0	
iquor Law Violations	0		_	Hacking/Computer Invasion	0	0 4	5	
Peeping Tom	0	(	U	Robbery Pocket-picking	0	0	0	
respass of Real Property	5	(		Purse-snatching	1	0	0	
All Other Offenses	42			Shoplifting	141	68	0	
Fotal Group B	59			Theft From Building	5	0	0	
our croup 2		-		Theft From Coin Operated Machine or Device	0	0	0	
				Theft From Motor Vehicle	13	0	0	
				Theft of Motor Vehicle Parts/Accessories	3	0	0	
				All Other Larceny	79	29	102	
				Motor Vehicle Theft	8	4	1	
				Stolen Property Offenses	4	4	2	
				Crimes Against Society				
				Drug/Narcotic Violations	102	80	72	
				Drug Equipment Violations	8		0	
				Betting/Wagering	0		0	
				Operating/Promoting/Assisting Gambling	0		0	
				Gambling Equipment Violations	0		0	
				Sports Tampering Pornography/Obscene Material	0		0	
				Prostitution	0		0	
				Assisting or Promoting Prostitution	0		0	
				Purchasing Prostitution	0		0	
				Weapon Law Violations	6	6	2	
				Animal Cruelty	0	0	0	
				Total Group A Offenses	483	261	235	:

<sup>(\*)</sup> Offenses are counted using the FBI Units of Count for Crime

<sup>(\*\*)</sup> The 'Arrests' column shows arrests made for incidents during the selected period, regardless of arrest date. Arrest counts for the same period may change over time.

	Bridge	ton PD -	Λ	/IE0030900 - NIBRS Agency Crime Overvie	w - 2021			
2021 Population Estimate		5,539			Offens	es (*)	Arrests	s (**)
2021 Copulation Estimate		3,333		Group A Offenses	Reported	Cleared	Adult	Juvenile
Offense Overview				Crimes Against Persons				
Offense Total		149		Murder and Nonnegligent Manslaughter	0	0	0	0
Number Cleared		79		Negligent Manslaughter	0	0	0	C
				Kidnapping/Abduction	1	0	0	C
Percent Cleared		53.02 %		Rape	2	1	2	C
Group A Crimes per 100,000		2,690.0		Sodomy	0	0	0	0
population				Sexual Assault With An Object Fondling	0	0	0	C
				Incest	0	0	0	0
Arrest Overview				Statutory Rape	0	0	0	C
Total Arrests		121		Aggravated Assault	1	1	1	C
Adult Arrests		112		Simple Assault	28	24	21	1
Juvenile Arrests		9		Intimidation	9	8	6	1
				Human Trafficking, Commercial Sex Acts	0	0	0	C
Unknown Age		0		Human Trafficking, Involuntary Servitude	0	0	0	C
Arrests per 100,000 population		2,184.5		Crimes Against Property				
				Arson	0	0	0	0
Average number offenses/incident		1.10		Bribery Burglary/Breaking & Entering	8	1	1	0
				Counterfeiting/Forgery	2	1	1	
Group B Arrests				Destruction/Damage/Vandalism of Property	23	5	3	2
Offense	Adult	Juvenile		Embezzlement	0	0	0	0
Bad Checks	0		0	Extortion/Blackmail	0	0	0	0
Curfew/Loitering/Vagrancy Violations	0		0	False Pretenses/Swindle/Confidence Game	1	1	1	0
Disorderly Conduct	4		0	Credit Card/Automated Teller Machine Fraud	1	0	0	C
Driving Under the Influence	17		0	Impersonation	0	0	0	0
Drunkenness	0		0	Welfare Fraud Wire Fraud	0	0	0	C
Family Offenses (Nonviolent)	0			Identity Theft	0	0	0	0
Liquor Law Violations	1			Hacking/Computer Invasion	0	0	0	0
Peeping Tom	0		0	Robbery	2	2	0	1
Trespass of Real Property			_	Pocket-picking	0	0	0	0
	8		0	Purse-snatching	0	0	0	0
All Other Offenses	18			Shoplifting	1	1	1	0
Total Group B	48		2	Theft From Building	0	0	0	0
				Theft From Coin Operated Machine or Device	0	0	0	0
				Theft From Motor Vehicle Theft of Motor Vehicle Parts/Accessories	0	1	0	0
				All Other Larceny	34	7	7	2
				Motor Vehicle Theft	6	3	0	C
				Stolen Property Offenses	0	0	0	C
				Crimes Against Society				
				Drug/Narcotic Violations	17	14	12	0
				Drug Equipment Violations	0	0	1	0
				Betting/Wagering	0	0	0	0
				Operating/Promoting/Assisting Gambling	0	0	0	0
				Gambling Equipment Violations	0	0	0	0
				Sports Tampering Pornography/Obscene Material	0	0	0	0
				Prostitution	0	0	0	0
				Assisting or Promoting Prostitution	0	0	0	0
				Purchasing Prostitution	0	0	0	0
				Weapon Law Violations	4	3	2	0
				Animal Cruelty	0	0	0	0
				Total Group A Offenses	149	79	64	7

<sup>(\*)</sup> Offenses are counted using the FBI Units of Count for Crime

<sup>(\*\*)</sup> The 'Arrests' column shows arrests made for incidents during the selected period, regardless of arrest date. Arrest counts for the same period may change over time.

	Brunsv	vick PD -	ME0030100 - NIBRS Agency Crime Ove	rview - 2021			
2021 Population Estimate		20 656		Offens	es (*)	Arrests (*	**)
2021 i opulation Estimate	Crimes Age   Cri		Adult	Juvenile			
Offense Overview	Operation Estimate         20,555         Group A Offenses         Reported         Class         A Date of Compa A Offenses         Reported         Class         A Date of Compa A Offenses         Reported         Class         A Date of Compa A Offenses         Reported         Class         A Date of Compa A Offenses         Reported         Compa A Offenses         Murder and Nonnegligent Mandaughter         0 <th< td=""><td></td><td></td></th<>						
Offense Total		542	Murder and Nonnegligent Manslaughter	0	0	0	(
				0	0	0	(
			Kidnapping/Abduction	0	0	0	(
Percent Cleared		52.77 %	Rape	5	1	0	(
Group A Crimes per 100,000		2,623.9	Sodomy	0	0	0	(
population			-			0	(
						0	
Arrest Overview						0	(
Total Arrests		702				0	(
						8 31	(
Adult Arrests		678				8	
Juvenile Arrests		24				0	
Unknown Age		0				0	
Arrests per 100 000 population		3 308 5					
Arrests per 100,000 population		3,336.3		0	0	0	(
						0	
Average number offenses/incident		1.14	,			2	(
Group B Arrests						3	(
				87	20	12	(
Offense	Adult	Juvenile	Embezzlement	0	0	0	(
Bad Checks	0	0	Extortion/Blackmail	1	0	0	(
Curfew/Loitering/Vagrancy Violations	0	0	False Pretenses/Swindle/Confidence Game	30	2	1	(
Disorderly Conduct	6	0	Credit Card/Automated Teller Machine Fraud	5	1	0	(
Driving Under the Influence		0	·			0	(
Drunkenness						0	(
						0	(
· · · · · ·			•			0	(
iquor Law Violations	8					0	(
Peeping Tom	0	0	·			0	(
Frespass of Real Property	22	0				0	(
All Other Offenses	311	17				17	(
Total Group B	468					0	
otal Group D			_			0	(
			·	6	0	0	(
			Theft of Motor Vehicle Parts/Accessories	1	0	0	
			All Other Larceny	124	60	59	
			Motor Vehicle Theft	6	4	3	(
			Stolen Property Offenses	0	0	0	
			Crimes Against Society				
			Drug/Narcotic Violations	89	81	50	
				21	19	5	
						0	
						0	
						0	
						0	(
						3	(
						0	
						0	(
			i archasilig i rostitution	U	U	U	,
			Weapon Law Violations	1.4	12	Я	
						8	:

<sup>(\*)</sup> Offenses are counted using the FBI Units of Count for Crime

<sup>(\*\*)</sup> The 'Arrests' column shows arrests made for incidents during the selected period, regardless of arrest date. Arrest counts for the same period may change over time.

	Bucksp	ort PD	ا -	ME0050300 - NIBRS Agency Crime Overvi	ew - 2021			
2021 Population Estimate		4,917			Offen	ses (*)	Arrests	(**)
2021 ropulation Estimate		7,517		Group A Offenses	Reported	Cleared	Adult	Juvenile
Offense Overview				Crimes Against Persons				
Offense Total		148		Murder and Nonnegligent Manslaughter	C	0	0	0
				Negligent Manslaughter	C	0	0	0
Number Cleared		72		Kidnapping/Abduction	C	0	0	0
Percent Cleared		48.65 %		Rape	1	1	1	0
Group A Crimes per 100,000		3,010.0		Sodomy	C	0	0	C
population				Sexual Assault With An Object	0		0	C
				Fondling	7		0	2
Arrest Overview				Incest	0		0	
Total Arrests		134		Statutory Rape	3		3	
				Aggravated Assault Simple Assault	14		3	0
Adult Arrests		117		Intimidation	27		3	
Juvenile Arrests		17		Human Trafficking, Commercial Sex Acts	27		0	(
Unknown Age		0		Human Trafficking, Involuntary Servitude	0		0	
Arrests per 100,000 population		2,725.2		Crimes Against Property				
2505 per 100,000 population		_,,		Arson	C	) 0	0	0
A		4.00		Bribery	C		0	C
Average number offenses/incident		1.08		Burglary/Breaking & Entering	8	3 2	2	C
Group B Arrests				Counterfeiting/Forgery	C	0	0	C
				Destruction/Damage/Vandalism of Property	11	. 3	2	0
Offense	Adult	Juvenile		Embezzlement	C	0	0	0
Bad Checks	0			Extortion/Blackmail	C		0	0
Curfew/Loitering/Vagrancy Violations	0		•	False Pretenses/Swindle/Confidence Game	3		0	0
Disorderly Conduct	1		0	Credit Card/Automated Teller Machine Fraud	1		0	0
Driving Under the Influence	13		0	Impersonation	3		0	0
Drunkenness	0		0	Welfare Fraud Wire Fraud	0		0	0
Family Offenses (Nonviolent)	2			Identity Theft	2		0	C
				Hacking/Computer Invasion	0		0	0
Liquor Law Violations	7		_	Robbery	0		0	0
Peeping Tom	0		0	Pocket-picking	0		0	0
Trespass of Real Property	0			Purse-snatching	C	0	0	C
All Other Offenses	44		2	Shoplifting	5	5 3	0	0
Total Group B	67		5	Theft From Building	13	3 1	0	C
				Theft From Coin Operated Machine or Device	C	0	0	C
				Theft From Motor Vehicle	3	0	0	C
				Theft of Motor Vehicle Parts/Accessories	1		0	C
				All Other Larceny	7		8	5
				Motor Vehicle Theft	3		0	(
				Stolen Property Offenses	C	) 0	0	C
				Crimes Against Society	20	26	26	
				Drug/Narcotic Violations Drug Equipment Violations	29		26	0
				Betting/Wagering	4		0	2
				Operating/Promoting/Assisting Gambling	0		0	
				Gambling Equipment Violations	0		0	0
				Sports Tampering	0		0	0
				Pornography/Obscene Material	0		0	0
				Prostitution	C		0	0
				Assisting or Promoting Prostitution	C	0	0	0
				Purchasing Prostitution	C	0	0	0
				Weapon Law Violations	1		0	0
				Animal Cruelty	2		0	1
				Total Group A Offenses	148	3 72	50	12

<sup>(\*)</sup> Offenses are counted using the FBI Units of Count for Crime

<sup>(\*\*)</sup> The 'Arrests' column shows arrests made for incidents during the selected period, regardless of arrest date. Arrest counts for the same period may change over time.

Offense Total         260 Number Cleared         128 Number Cleared         128 Number Cleared         0 0 0 0 0 0 0 0 0 0 0 0 0 0 0 0 0 0 0		Buxt	on PD -	M	E0161800 - NIBRS Agency Crime Overview	v - 2021			
Minimar   Clared   Clines   Again   Clines   Clines   Again   Clines   Clin	2021 Population Estimate		8 402			Offens	es (*)	Arrests	(**)
Offense Total         260 Number Cleared         128 Number Cleared         128 Number Cleared         0 0 0 0 0 0 0 0 0 0 0 0 0 0 0 0 0 0 0	2021 Fobulation Estimate	Cleared   200			* *				
Number Cleared	Offense Overview	Septembor   Sep							
Number Cleared	Offense Total		260		Murder and Nonnegligent Manslaughter	0	0	0	0
Percent Cleared						0	0	0	0
Sording   A Crimes per 100,000   2,094.5   Sodomy   0   0   0   0					Kidnapping/Abduction	0	0	0	0
Sequal Assault With An Object   0   0   0   0   0   0   0   0   0	Percent Cleared		49.23 %						0
Arrest Overview  Total Arrests	Group A Crimes per 100,000		3,094.5		,				0
Arrest Overview  Total Arrests  1166  Adult Arrests  1166  Adult Arrests  1166  Adult Arrests  1166  Internation 13  Adult Arrests  1166  Internation 13  Adult Arrests  1166  Internation 13  Arrests per 100,000 population  1157  Average number offenses/incident  1158  Average number of	population				· · · · · · · · · · · · · · · · · · ·				0
Arrest Overlew Total Arrests									0
Total Arrests	Arrest Overview								0
Adult Arrests   166   100   100   11	Total Arrests		189		·				0
Intimidation   13   8   4	Adult Arrests		166						2
Human Trafficking, Commercial Sex Acts									1
Arrests per 100,000 population	Juvenile Arrests		23		Human Trafficking, Commercial Sex Acts	0	0	0	0
Average number offenses/incident	Unknown Age		0		Human Trafficking, Involuntary Servitude	0	0	0	0
Simple   S	Arrests per 100,000 population		2,249.5		Crimes Against Property				
Strough Arrests					Arson	0	0	0	0
Burglary/Breaking & Entering 13 4 0  Surglary/Breaking & Entering 12 9 6  and Checks 1 0 Extortion/Damage/Vandalism of Property 32 7 2  and Checks 1 0 Extortion/Damage/Vandalism of Property 32 7 2  and Checks 1 0 Extortion/Damage/Vandalism of Property 32 7 2  and Checks 1 0 Extortion/Damage/Vandalism of Property 32 7 2  and Checks 1 0 Extortion/Damage/Vandalism of Property 32 1 7 2  and Checks 1 0 0 False Pretenses/Swindle/Confidence Game 19 3 1 1  briving Under the Influence 23 0 1 Impersonation 0 0 0 0 0 0 0 0 0 0 0 0 0 0 0 0 0 0 0	Average number offenses/incident		1.15		,	0	0	0	0
Destruction/Damage/Vandalism of Property   32			1.10						2
offende         Adult         Juvenile         Embezzlement         0         0         0           ad Checks         1         0         False Pretenses/Swindle/Confidence Game         19         3         1           storderly Conduct         2         0         Credit Card/Automated Teller Machine Fraud         4         1         1           pring Under the Influence         23         0         Credit Card/Automated Teller Machine Fraud         4         1         1           purul Law Violations         0         0         0         0         0         0           quor Law Violations         5         3         Hacking/Computer Invasion         0         0         0         0         0           quor Law Violations         5         3         Hacking/Computer Invasion         0	Group B Arrests								0
ad Checks 1 0 Embozzenient 0 0 0 0 0 0 0 0 0 0 0 0 0 0 0 0 0 0 0	Offense	Adult	Juvenile						0
False Pretenses/Swindle/Confidence Game				0					0
Seroderly Conduct   2					·				0
riving Under the Influence 23 0 Welfare Fraud 2 0 0 0 0 0 0 0 0 0 0 0 0 0 0 0 0 0 0				Ŭ					0
welfare Fraud 2 0 0 0 0 0 0 0 0 0 0 0 0 0 0 0 0 0 0				0					0
smily Offenses (Nonviolent)         0         0         dentity Theft         0	Driving Under the Influence	23		0	·				0
Hacking/Computer Invasion   0   0   0   0   0   0   0   0   0	Drunkenness	0		0	Wire Fraud	1	0	0	0
Robbery   No	Family Offenses (Nonviolent)	0				0	0	0	0
Pocket-picking	Liquor Law Violations	5		3	Hacking/Computer Invasion	0	0	0	0
Pocket-picking   0	Peeping Tom	0		0	·		0	0	0
Furse-shatching	<del>-</del>			4					0
Theft From Building	· · ·								0
Theft From Coin Operated Machine or Device         0         0         0           Theft From Motor Vehicle         7         4         2           Theft of Motor Vehicle Parts/Accessories         6         0         0           All Other Larceny         26         5         4           Motor Vehicle Theft         4         3         2           Stolen Property Offenses         1         1         0           Crimes Against Society         0         0         0           Drug Equipment Violations         31         29         16           Drug Equipment Violations         8         7         2           Betting/Wagering         0         0         0           Operating/Promoting/Assisting Gambling         0         0         0           Gambling Equipment Violations         0         0         0           Sports Tampering         0         0         0           Pornography/Obscene Material         0         0         0           Prostitution         0         0         0           Assisting or Promoting Prostitution         0         0         0           Purchasing Prostitution         0         0         0 <tr< td=""><td></td><td></td><td></td><td></td><td></td><td></td><td></td><td></td><td>0</td></tr<>									0
Theft From Motor Vehicle         7         4         2           Theft of Motor Vehicle Parts/Accessories         6         0         0           All Other Larceny         26         5         4           Motor Vehicle Theft         4         3         2           Stolen Property Offenses         1         1         0           Crimes Against Society           Drug Narcotic Violations         31         29         16           Drug Equipment Violations         8         7         2           Betting/Wagering         0         0         0           Operating/Promoting/Assisting Gambling         0         0         0           Gambling Equipment Violations         0         0         0           Sports Tampering         0         0         0           Pornography/Obscene Material         0         0         0           Prostitution         0         0         0           Assisting or Promoting Prostitution         0         0         0           Purchasing Prostitution         0         0         0           Weapon Law Violations         4         2         1           Animal Cruelty         0         0<	Total Group B	106		8	_				0
Theft of Motor Vehicle Parts/Accessories       6       0       0         All Other Larceny       26       5       4         Motor Vehicle Theft       4       3       2         Stolen Property Offenses       1       1       0         Crimes Against Society         Drug/Narcotic Violations       31       29       16         Drug Equipment Violations       8       7       2         Betting/Wagering       0       0       0         Operating/Promoting/Assisting Gambling       0       0       0         Gambling Equipment Violations       0       0       0         Sports Tampering       0       0       0         Pornography/Obscene Material       0       0       0         Assisting or Promoting Prostitution       0       0       0         Purchasing Prostitution       0       0       0         Weapon Law Violations       4       2       1         Animal Cruelty       0       0       0					·				0
All Other Larceny       26       5       4         Motor Vehicle Theft       4       3       2         Stolen Property Offenses       1       1       0         Crimes Against Society         Drug/Narcotic Violations       31       29       16         Drug Equipment Violations       8       7       2         Betting/Wagering       0       0       0         Operating/Promoting/Assisting Gambling       0       0       0         Gambling Equipment Violations       0       0       0         Sports Tampering       0       0       0         Pornography/Obscene Material       0       0       0         Prostitution       0       0       0         Assisting or Promoting Prostitution       0       0       0         Purchasing Prostitution       0       0       0         Weapon Law Violations       4       2       1         Animal Cruelty       0       0       0									0
Stolen Property Offenses       1       1       0         Crimes Against Society       Urug/Narcotic Violations       31       29       16         Drug Equipment Violations       8       7       2         Betting/Wagering       0       0       0         Operating/Promoting/Assisting Gambling       0       0       0         Gambling Equipment Violations       0       0       0         Sports Tampering       0       0       0         Pornography/Obscene Material       0       0       0         Prostitution       0       0       0         Assisting or Promoting Prostitution       0       0       0         Purchasing Prostitution       0       0       0         Weapon Law Violations       4       2       1         Animal Cruelty       0       0       0					·				0
Crimes Against SocietyDrug/Narcotic Violations312916Drug Equipment Violations872Betting/Wagering000Operating/Promoting/Assisting Gambling000Gambling Equipment Violations000Sports Tampering000Pornography/Obscene Material000Prostitution000Assisting or Promoting Prostitution000Purchasing Prostitution000Weapon Law Violations421Animal Cruelty000					Motor Vehicle Theft	4	3	2	0
Drug/Narcotic Violations312916Drug Equipment Violations872Betting/Wagering000Operating/Promoting/Assisting Gambling000Gambling Equipment Violations000Sports Tampering000Pornography/Obscene Material000Prostitution000Assisting or Promoting Prostitution000Purchasing Prostitution000Weapon Law Violations421Animal Cruelty000					Stolen Property Offenses	1	1	0	0
Drug Equipment Violations       8       7       2         Betting/Wagering       0       0       0         Operating/Promoting/Assisting Gambling       0       0       0         Gambling Equipment Violations       0       0       0         Sports Tampering       0       0       0         Pornography/Obscene Material       0       0       0         Prostitution       0       0       0         Assisting or Promoting Prostitution       0       0       0         Purchasing Prostitution       0       0       0         Weapon Law Violations       4       2       1         Animal Cruelty       0       0       0					Crimes Against Society				
Betting/Wagering       0       0       0         Operating/Promoting/Assisting Gambling       0       0       0         Gambling Equipment Violations       0       0       0         Sports Tampering       0       0       0         Pornography/Obscene Material       0       0       0         Prostitution       0       0       0         Assisting or Promoting Prostitution       0       0       0         Purchasing Prostitution       0       0       0         Weapon Law Violations       4       2       1         Animal Cruelty       0       0       0					Drug/Narcotic Violations	31	29	16	8
Operating/Promoting/Assisting Gambling         0         0         0           Gambling Equipment Violations         0         0         0           Sports Tampering         0         0         0           Pornography/Obscene Material         0         0         0           Prostitution         0         0         0           Assisting or Promoting Prostitution         0         0         0           Purchasing Prostitution         0         0         0           Weapon Law Violations         4         2         1           Animal Cruelty         0         0         0									2
Gambling Equipment Violations         0         0         0           Sports Tampering         0         0         0           Pornography/Obscene Material         0         0         0           Prostitution         0         0         0           Assisting or Promoting Prostitution         0         0         0           Purchasing Prostitution         0         0         0           Weapon Law Violations         4         2         1           Animal Cruelty         0         0         0									0
Sports Tampering         0         0         0           Pornography/Obscene Material         0         0         0           Prostitution         0         0         0           Assisting or Promoting Prostitution         0         0         0           Purchasing Prostitution         0         0         0           Weapon Law Violations         4         2         1           Animal Cruelty         0         0         0									0
Pornography/Obscene Material         0         0         0           Prostitution         0         0         0           Assisting or Promoting Prostitution         0         0         0           Purchasing Prostitution         0         0         0           Weapon Law Violations         4         2         1           Animal Cruelty         0         0         0									0
Prostitution         0         0         0           Assisting or Promoting Prostitution         0         0         0           Purchasing Prostitution         0         0         0           Weapon Law Violations         4         2         1           Animal Cruelty         0         0         0					, · · · · · · · · · · · · · · · · · · ·				0
Assisting or Promoting Prostitution 0 0 0 Purchasing Prostitution 0 0 0 Weapon Law Violations 4 2 1 Animal Cruelty 0 0 0					0 1 11				0
Purchasing Prostitution 0 0 0 Weapon Law Violations 4 2 1 Animal Cruelty 0 0 0									0
Animal Cruelty 0 0 0									0
					Weapon Law Violations	4	2	1	0
Total Group A Offenses 260 128 60 1						0	0	0	0
					Total Group A Offenses	260	128	60	15

<sup>(\*)</sup> Offenses are counted using the FBI Units of Count for Crime

<sup>(\*\*)</sup> The 'Arrests' column shows arrests made for incidents during the selected period, regardless of arrest date. Arrest counts for the same period may change over time.

	Cala	is PD - M	E0150100 - NIBRS Agency Crime Ove	rview - 2021			
2021 Population Estimate		3,017		Offens	es (*)	Arrests (*	*)
2021 Population Estimate		3,017	Group A Offenses	Reported	Cleared		uvenile
Offense Overview			Crimes Against Persons				
Offense Total		62	Murder and Nonnegligent Manslaughter	0	0	0	
			Negligent Manslaughter	0	0	0	
Number Cleared		51	Kidnapping/Abduction	0	0	0	
Percent Cleared		82.26 %	Rape	1	0	0	
Group A Crimes per 100,000		2,055.0	Sodomy	0	0	0	
population			Sexual Assault With An Object	0	0	0	
			Fondling	0	0	0	
Arrest Overview			Incest	0	0	0	
Total Arrests		66	Statutory Rape	0	0	0	
			Aggravated Assault	3	2	0	
Adult Arrests		60	Simple Assault Intimidation	15 1	14	11 0	
Juvenile Arrests		6	Human Trafficking, Commercial Sex Acts	0	0	0	
Unknown Age		0	Human Trafficking, Involuntary Servitude	0	0	0	
Arrests per 100,000 population		2,187.6	Crimes Against Property		- U		
Arrests per 100,000 population		2,107.0	Arson	0	0	0	
			Bribery	0	0	0	
Average number offenses/incident		1.05	Burglary/Breaking & Entering	3	1	1	
Cuerry P. Auresta			Counterfeiting/Forgery	0	0	0	
Group B Arrests			Destruction/Damage/Vandalism of Property	1	1	1	
Offense	Adult	Juvenile	Embezzlement	0	0	0	
Bad Checks	0	C	Extortion/Blackmail	0	0	0	
Curfew/Loitering/Vagrancy Violations	0	C	False Pretenses/Swindle/Confidence Game	0	0	0	
Disorderly Conduct	1	C	Credit Card/Automated Teller Machine Fraud	0	0	0	
Driving Under the Influence	5	C	Impersonation	0	0	0	
Drunkenness	0		Welfare Fraud	0	0	0	
			Wire Fraud	0	0	0	
Family Offenses (Nonviolent)	0		Identity Theft	0	0	0	
Liquor Law Violations	0	_	Hacking/Computer Invasion	0	0	0	
Peeping Tom	0	C	Robbery Pocket-picking	0	0	0	
Trespass of Real Property	0	C	Purse-snatching	1	1	1	
All Other Offenses	12	C	Shoplifting	6	6	5	
Total Group B	18		Theft From Building	4	3	2	
Total Group B			Theft From Coin Operated Machine or Device	0	0	0	
			Theft From Motor Vehicle	1	1	0	
			Theft of Motor Vehicle Parts/Accessories	0	0	0	
			All Other Larceny	10	8	5	
			Motor Vehicle Theft	1	1	0	
			Stolen Property Offenses	0	0	0	
			Crimes Against Society				
			Drug/Narcotic Violations	14	12	15	
			Drug Equipment Violations	0	0	0	
			Betting/Wagering	0	0	0	
			Operating/Promoting/Assisting Gambling	0	0	0	
			Gambling Equipment Violations	0	0	0	
			Sports Tampering Pornography/Obscene Material	0	0	0	
			Prostitution	0	0	0	
			Assisting or Promoting Prostitution	0	0	0	
			Purchasing Prostitution	0	0	0	
			Weapon Law Violations	1	1	1	
			Animal Cruelty	0	0	0	

<sup>(\*)</sup> Offenses are counted using the FBI Units of Count for Crime

<sup>(\*\*)</sup> The 'Arrests' column shows arrests made for incidents during the selected period, regardless of arrest date. Arrest counts for the same period may change over time.

2021 Demulation Fatimes		4 000		Offens	ses (*)	Arrest	ts (**)
2021 Population Estimate		4,802	Group A Offenses	Reported	Cleared	Adult	Juvenile
Offense Overview			Crimes Against Persons	Reported	Cleared	Auuit	Juverille
				0	0	0	
Offense Total		39	Murder and Nonnegligent Manslaughter Negligent Manslaughter	0		0	
Number Cleared		4	Kidnapping/Abduction	0		0	
Percent Cleared		10.26 %	Rape	0		0	
Group A Crimes per 100,000		812.2	Sodomy	1	0	0	
population		012.2	Sexual Assault With An Object	0	0	0	
			Fondling	0	0	0	
Arrest Overview			Incest	0	0	0	
			Statutory Rape	0		0	
Total Arrests		8	Aggravated Assault	0		0	
Adult Arrests		7	Simple Assault	2		1	
Juvenile Arrests		1	Intimidation	7		0	
Unknown Age		0	Human Trafficking, Commercial Sex Acts	0		0	
_			Human Trafficking, Involuntary Servitude  Crimes Against Property	U	U	U	
Arrests per 100,000 population		166.6		0	0		
			Arson Bribery	0		0	
Average number offenses/incident		1.15	Burglary/Breaking & Entering	5		0	
			Counterfeiting/Forgery	0		0	
Group B Arrests			Destruction/Damage/Vandalism of Property	5		0	
Offense	Adult	Juvenile	Embezzlement	0		0	
ad Checks	0	C	Extortion/Blackmail	0		0	
urfew/Loitering/Vagrancy Violations	0	(	False Pretenses/Swindle/Confidence Game	0	0	0	
isorderly Conduct	0	(	Credit Card/Automated Teller Machine Fraud	0	0	0	
Priving Under the Influence			Impersonation	0	0	0	
	2	C	Welfare Fraud	0	0	0	
runkenness	0	C	Wire Fraud	0		0	
amily Offenses (Nonviolent)	0		Identity Theft	0		0	
iquor Law Violations	0	C	Hacking/Computer Invasion	0		0	
eeping Tom	0	C	Robbery	0		0	
respass of Real Property	0	C	Pocket-picking Purse-snatching	0		0	
Il Other Offenses	3	(	Shoplifting	0		0	
	5		Theft From Building	0		0	
otal Group B	3	U	Theft From Coin Operated Machine or Device	0		0	
			Theft From Motor Vehicle	7		0	
			Theft of Motor Vehicle Parts/Accessories	0		0	
			All Other Larceny	11		1	
			Motor Vehicle Theft	1	1	0	
			Stolen Property Offenses	0	0	0	
			Crimes Against Society				
			Drug/Narcotic Violations	0	0	0	
			Drug Equipment Violations	0	0	0	
			Betting/Wagering	0	0	0	
			Operating/Promoting/Assisting Gambling	0		0	
			Gambling Equipment Violations	0		0	
			Sports Tampering	0		0	
			Pornography/Obscene Material	0		0	
			Prostitution Assisting or Promoting Prostitution	0		0	
			Assisting or Promoting Prostitution Purchasing Prostitution	0		0	
			Weapon Law Violations	0		0	
			Animal Cruelty	0		0	
			Total Group A Offenses	39		2	

<sup>(\*)</sup> Offenses are counted using the FBI Units of Count for Crime

<sup>(\*\*)</sup> The 'Arrests' column shows arrests made for incidents during the selected period, regardless of arrest date. Arrest counts for the same period may change over time.

2021 Population Estimate		0 256			Offens	es (*)	Arrest	ts (**)
2021 Population Estimate		9,356		Group A Offenses	Reported	Cleared	Adult	Juvenile
Offense Overview				Crimes Against Persons	.,			
Offense Total		78		Murder and Nonnegligent Manslaughter	0	0	0	
				Negligent Manslaughter	0	0	0	
Number Cleared		11		Kidnapping/Abduction	0	0	0	
Percent Cleared		14.10 %		Rape	1	0	0	
Group A Crimes per 100,000		833.7		Sodomy	0	0	0	
population				Sexual Assault With An Object	0	0	0	
				Fondling	2	2	0	
Arrest Overview				Incest	0	0	0	
Total Arrests		18		Statutory Rape	0	0	0	
				Aggravated Assault	3	3	3	
Adult Arrests		16		Simple Assault Intimidation	8	5	2	
Juvenile Arrests		2		Human Trafficking, Commercial Sex Acts	0	0	0	
Unknown Age		0		Human Trafficking, Involuntary Servitude	0	0	0	
Arrests per 100,000 population		192.4		Crimes Against Property		J		
Allests her 100,000 hohmidilon		132.4		Arson	0	0	0	
A				Bribery	0	0	0	
Average number offenses/incident		1.01		Burglary/Breaking & Entering	0	0	0	
Cucum B Aurocks				Counterfeiting/Forgery	1	0	0	
Group B Arrests				Destruction/Damage/Vandalism of Property	4	0	0	
Offense	Adult	Juvenile		Embezzlement	0	0	0	
Bad Checks	0		0	Extortion/Blackmail	0	0	0	
Curfew/Loitering/Vagrancy Violations	0		0	False Pretenses/Swindle/Confidence Game	15	0	0	
Disorderly Conduct	1		0	Credit Card/Automated Teller Machine Fraud	2	0	0	
Driving Under the Influence	5		0	Impersonation	0	0	0	
-			_	Welfare Fraud	0	0	0	
Orunkenness	0			Wire Fraud	0	0	0	
amily Offenses (Nonviolent)	0			Identity Theft	34	0	0	
iquor Law Violations	0		_	Hacking/Computer Invasion	1	0	0	
eeping Tom	0		υ	Robbery	0	0	0	
respass of Real Property	0			Pocket-picking Purse-snatching	0	0	0	
All Other Offenses	4		_	Purse-snatching Shoplifting	0	0	0	
Fatal Craws B			_	Theft From Building	1	0	0	
Fotal Group B	10		-	Theft From Coin Operated Machine or Device	0	0	0	
				Theft From Motor Vehicle	1	0	0	
				Theft of Motor Vehicle Parts/Accessories	0	0	0	
				All Other Larceny	4	0	0	
				Motor Vehicle Theft	0	0	0	
				Stolen Property Offenses	0	0	0	
				Crimes Against Society				
				Drug/Narcotic Violations	1	1	1	
				Drug Equipment Violations	0	0	0	
				Betting/Wagering	0	0	0	
				Operating/Promoting/Assisting Gambling	0	0	0	
				Gambling Equipment Violations	0	0	0	
				Sports Tampering	0	0	0	
				Pornography/Obscene Material	0	0	0	
				Prostitution	0	0	0	
				Assisting or Promoting Prostitution	0	0	0	
				Purchasing Prostitution	0	0	0	
				Weapon Law Violations	0	0	0	
				Animal Cruelty	0	0	0	

<sup>(\*)</sup> Offenses are counted using the FBI Units of Count for Crime

<sup>(\*\*)</sup> The 'Arrests' column shows arrests made for incidents during the selected period, regardless of arrest date. Arrest counts for the same period may change over time.

		_			044	oc (*)	A	c (**)
2021 Population Estimate		N/A			Offens		Arrest	
011				Group A Offenses	Reported	Cleared	Adult	Juvenile
Offense Overview				Crimes Against Persons				
Offense Total		46		Murder and Nonnegligent Manslaughter Negligent Manslaughter	0	0	0	
Number Cleared		4		Kidnapping/Abduction	0	0	0	
Percent Cleared		8.70 %		Rape	0	0	0	
Group A Crimes per 100,000		N/A		Sodomy	1	0	0	
population		N/A		Sexual Assault With An Object	0	0	0	
				Fondling	0	0	0	
Arrest Overview				Incest	0	0	0	
				Statutory Rape	0	0	0	
Total Arrests		12		Aggravated Assault	0	0	0	
Adult Arrests		10		Simple Assault	35	3	2	
Juvenile Arrests		2		Intimidation	2	1	0	
Unknown Age		0		Human Trafficking, Commercial Sex Acts	0	0	0	
_				Human Trafficking, Involuntary Servitude  Crimes Against Property	0	0	U	
Arrests per 100,000 population		N/A		• • •			0	
				Arson Bribery	0	0	0	
Average number offenses/incident		1.00		Burglary/Breaking & Entering	0	0	0	
				Counterfeiting/Forgery	0	0	0	
Group B Arrests				Destruction/Damage/Vandalism of Property	4	0	0	
Offense	Adult	Juvenile		Embezzlement	0	0	0	
ad Checks	0		0	Extortion/Blackmail	0	0	0	
urfew/Loitering/Vagrancy Violations	0		0	False Pretenses/Swindle/Confidence Game	0	0	0	
Disorderly Conduct	0		0	Credit Card/Automated Teller Machine Fraud	0	0	0	
Priving Under the Influence	0		^	Impersonation	0	0	0	
			_	Welfare Fraud	0	0	0	
Orunkenness	0			Wire Fraud	0	0	0	
amily Offenses (Nonviolent)	0			Identity Theft	0	0	0	
iquor Law Violations	0		-	Hacking/Computer Invasion	0	0	0	
eeping Tom	0		υ	Robbery Reglet picking	0	0	0	
respass of Real Property	8		~	Pocket-picking Purse-snatching	0	0	0	
II Other Offenses	0			Shoplifting	0	0	0	
otal Group B	8			Theft From Building	3	0	0	
otal Group B				Theft From Coin Operated Machine or Device	0	0	0	
				Theft From Motor Vehicle	0	0	0	
				Theft of Motor Vehicle Parts/Accessories	0	0	0	
				All Other Larceny	1	0	0	
				Motor Vehicle Theft	0	0	0	
				Stolen Property Offenses	0	0	0	
				Crimes Against Society				
				Drug/Narcotic Violations	0		0	
				Drug Equipment Violations	0		0	
				Betting/Wagering	0		0	
				Operating/Promoting/Assisting Gambling	0		0	
				Gambling Equipment Violations	0		0	
				Sports Tampering Pornography/Obscope Material	0		0	
				Pornography/Obscene Material Prostitution	0		0	
				Assisting or Promoting Prostitution	0		0	
				Purchasing Prostitution	0		0	
				Weapon Law Violations	0		0	
				Animal Cruelty	0		0	
				Total Group A Offenses	46		2	

<sup>(\*)</sup> Offenses are counted using the FBI Units of Count for Crime

<sup>(\*\*)</sup> The 'Arrests' column shows arrests made for incidents during the selected period, regardless of arrest date. Arrest counts for the same period may change over time.

	Carib	ou PD -	V	IE0020100 - NIBRS Agency Crime Overvie	w - 2021			
2021 Population Estimate		7,570			Offens	es (*)	Arrest	s (**)
•		·		Group A Offenses	Reported	Cleared	Adult	Juvenile
Offense Overview				Crimes Against Persons				
Offense Total		170		Murder and Nonnegligent Manslaughter	0	0	0	0
Number Cleared		129		Negligent Manslaughter	0	0	0	0
				Kidnapping/Abduction	0	0	0	
Percent Cleared		75.88 %		Rape	1	0	0	
Group A Crimes per 100,000		2,245.7		Sodomy	0	0	0	
population				Sexual Assault With An Object Fondling	1	0	0	
				Incest	0	0	0	
Arrest Overview				Statutory Rape	0	0	0	
Total Arrests		195		Aggravated Assault	2	2	3	
Adult Arrests		191		Simple Assault	20	19	15	
				Intimidation	8	7	4	0
Juvenile Arrests		4		Human Trafficking, Commercial Sex Acts	0	0	0	0
Unknown Age		0		Human Trafficking, Involuntary Servitude	0	0	0	0
Arrests per 100,000 population		2,576.0		Crimes Against Property				
				Arson	1	1	0	1
Average number offenses/incident		1.14		Bribery	0	0	0	0
,		1.1.		Burglary/Breaking & Entering	4	0	0	
Group B Arrests				Counterfeiting/Forgery	3	3	0	
Offense	Adult	Juvenile		Destruction/Damage/Vandalism of Property	19	7	5	
			0	Embezzlement 5 to this (Rhadras ill	0	0	0	
Bad Checks	0			Extortion/Blackmail	0	0	0	
Curfew/Loitering/Vagrancy Violations	0		_	False Pretenses/Swindle/Confidence Game Credit Card/Automated Teller Machine Fraud	6 1	1	5	
Disorderly Conduct	6		1	Impersonation	0	0	0	
Driving Under the Influence	5		1	Welfare Fraud	0	0	0	
Drunkenness	0		0	Wire Fraud	0	0	0	
Family Offenses (Nonviolent)	0			Identity Theft	0	0	0	
Liquor Law Violations	0		0	Hacking/Computer Invasion	0	0	0	0
Peeping Tom	0		0	Robbery	0	0	0	0
Trespass of Real Property	4		0	Pocket-picking	0	0	0	0
· · · ·				Purse-snatching	0	0	0	
All Other Offenses	63			Shoplifting	6	6	5	
Total Group B	78		2	Theft From Building	0	0	0	
				Theft From Coin Operated Machine or Device	0	0	0	
				Theft From Motor Vehicle Theft of Motor Vehicle Parts/Accessories	1	0	0	
				All Other Larceny	36	23	23	
				Motor Vehicle Theft	6	5	6	
				Stolen Property Offenses	4	4	6	
				Crimes Against Society				
				Drug/Narcotic Violations	40	36	36	1
				Drug Equipment Violations	1	1	1	
				Betting/Wagering	0	0	0	0
				Operating/Promoting/Assisting Gambling	0	0	0	0
				Gambling Equipment Violations	0	0	0	
				Sports Tampering	0	0	0	
				Pornography/Obscene Material	0	0	0	
				Prostitution	0	0	0	
				Assisting or Promoting Prostitution	0	0	0	
				Purchasing Prostitution  Weapon Law Violations	0	0	0	
				Weapon Law Violations Animal Cruelty	9	9	3	
				Total Group A Offenses	170	129	113	
				Total Group A Orienses	1/0	129	113	

<sup>(\*)</sup> Offenses are counted using the FBI Units of Count for Crime

<sup>(\*\*)</sup> The 'Arrests' column shows arrests made for incidents during the selected period, regardless of arrest date. Arrest counts for the same period may change over time.

2021 Population Estimate		789		Offens	ses (*)	Arrest	.s (**)
2021 Population Estimate		789	Group A Offenses	Reported	Cleared	Adult	Juvenile
Offense Overview			Crimes Against Persons	neported	Gicai ca	710010	Javenne
Offense Total		29	Murder and Nonnegligent Manslaughter	0	0	0	
			Negligent Manslaughter	0		0	
Number Cleared		6	Kidnapping/Abduction	0	0	0	
Percent Cleared	2	20.69 %	Rape	1	0	0	
Group A Crimes per 100,000		3,675.5	Sodomy	0	0	0	
population			Sexual Assault With An Object	0	0	0	
			Fondling	0		0	
Arrest Overview			Incest	0	0	0	
Total Arrests		6	Statutory Rape	0		0	
			Aggravated Assault	0	0	0	
Adult Arrests		6	Simple Assault Intimidation	4	3	1	
Juvenile Arrests		0	Human Trafficking, Commercial Sex Acts	0	0	0	
Unknown Age		0	Human Trafficking, Involuntary Servitude	0		0	
_		760.5	Crimes Against Property	0	J		
Arrests per 100,000 population		/00.5	Arson	0	0	0	
			Bribery	0		0	
Average number offenses/incident		1.07	Burglary/Breaking & Entering	0		0	
Con a D.A. wasta			Counterfeiting/Forgery	1		0	
Group B Arrests			Destruction/Damage/Vandalism of Property	5		1	
Offense	Adult	Juvenile	Embezzlement	1	0	0	
Bad Checks	0	C	Extortion/Blackmail	1	0	0	
Curfew/Loitering/Vagrancy Violations	0	(	False Pretenses/Swindle/Confidence Game	8	1	1	
Disorderly Conduct	1	(	Credit Card/Automated Teller Machine Fraud	0	0	0	
Priving Under the Influence	0	(	Impersonation	0	0	0	
			Welfare Fraud	0	0	0	
Orunkenness	0	(	***************************************	0	0	0	
amily Offenses (Nonviolent)	0		Identity Theft	0		0	
iquor Law Violations	1	C	Hacking/Computer Invasion	0	0	0	
Peeping Tom	0	C	Robbery	0		0	
respass of Real Property	0	(	Pocket-picking	0	0	0	
All Other Offenses	0	(	Purse-snatching Shoplifting	0	0	0	
			Theft From Building	0	0	0	
Fotal Group B	2		Theft From Coin Operated Machine or Device	0	0	0	
			Theft From Motor Vehicle	0	0	0	
			Theft of Motor Vehicle Parts/Accessories	0	0	0	
			All Other Larceny	4		0	
			Motor Vehicle Theft	1	0	0	
			Stolen Property Offenses	1	0	0	
			Crimes Against Society				
			Drug/Narcotic Violations	0	0	0	
			Drug Equipment Violations	0	0	0	
			Betting/Wagering	0	0	0	
			Operating/Promoting/Assisting Gambling	0		0	
			Gambling Equipment Violations	0		0	
			Sports Tampering	0		0	
			Pornography/Obscene Material	0		0	
			Prostitution	0		0	
			Assisting or Promoting Prostitution	0		0	
			Purchasing Prostitution	0		0	
			Weapon Law Violations	1		0	
			Animal Cruelty  Total Group A Offenses	0 <b>29</b>	0	0	

<sup>(\*)</sup> Offenses are counted using the FBI Units of Count for Crime

<sup>(\*\*)</sup> The 'Arrests' column shows arrests made for incidents during the selected period, regardless of arrest date. Arrest counts for the same period may change over time.

	Clint	on PD -	M	E0062100 - NIBRS Agency Crime Overview	w - 2021			
2021 Population Estimate		3,358			Offens	es (*)	Arrest	s (**)
		-,		Group A Offenses	Reported	Cleared	Adult	Juvenile
Offense Overview				Crimes Against Persons				
Offense Total		36		Murder and Nonnegligent Manslaughter	0	0	0	0
Number Cleared		15		Negligent Manslaughter	0	0	0	C
				Kidnapping/Abduction	0	0	0	C
Percent Cleared		41.67 %		Rape	0	0	0	C
Group A Crimes per 100,000		1,072.1		Sodomy	0	0	0	C
population				Sexual Assault With An Object	0	0	0	(
				Fondling Incest	0	0	0	(
Arrest Overview				Statutory Rape	1	0	0	(
Total Arrests		47		Aggravated Assault	0	0	0	(
Adult Arrests		47		Simple Assault	13	11	11	
				Intimidation	2	1	0	
Juvenile Arrests		0		Human Trafficking, Commercial Sex Acts	0	0	0	(
Unknown Age		0		Human Trafficking, Involuntary Servitude	0	0	0	(
Arrests per 100,000 population		1,399.6		Crimes Against Property				
				Arson	0	0	0	C
Average number offenses/incident		1.03		Bribery	0	0	0	C
Twerage nameer offenses, meldene		1.03		Burglary/Breaking & Entering	2	0	0	C
Group B Arrests				Counterfeiting/Forgery	0	0	0	C
Offense	Adult	Juvenile		Destruction/Damage/Vandalism of Property	3	1	0	0
				Embezzlement	0	0	0	(
Bad Checks	0			Extortion/Blackmail	0	0	0	C
Curfew/Loitering/Vagrancy Violations	0		0	False Pretenses/Swindle/Confidence Game	2	0	0	C
Disorderly Conduct	1		0	Credit Card/Automated Teller Machine Fraud Impersonation	0	0	0	0
Driving Under the Influence	5		0	Welfare Fraud	0	0	0	(
Drunkenness	0		0	Wire Fraud	0	0	0	0
Family Offenses (Nonviolent)	1			Identity Theft	0	0	0	C
Liquor Law Violations	0			Hacking/Computer Invasion	0	0	0	C
Peeping Tom	0		0	Robbery	0	0	0	0
· ·			Ŭ	Pocket-picking	0	0	0	0
Trespass of Real Property	0		0	Purse-snatching	0	0	0	C
All Other Offenses	28		0	Shoplifting	0	0	0	C
Total Group B	35		0	Theft From Building	0	0	0	C
				Theft From Coin Operated Machine or Device	0	0	0	C
				Theft From Motor Vehicle	0	0	0	(
				Theft of Motor Vehicle Parts/Accessories	0	0	0	(
				All Other Larceny Motor Vehicle Theft	11 0	0	0	(
				Stolen Property Offenses	0	0	0	
				Crimes Against Society				
				Drug/Narcotic Violations	0	0	0	(
				Drug Equipment Violations	0	0	0	
				Betting/Wagering	0	0	0	
				Operating/Promoting/Assisting Gambling	0	0	0	C
				Gambling Equipment Violations	0	0	0	
				Sports Tampering	0	0	0	0
				Pornography/Obscene Material	0	0	0	C
				Prostitution	0	0	0	C
				Assisting or Promoting Prostitution	0	0	0	C
				Purchasing Prostitution	0	0	0	
				Weapon Law Violations	0	0	0	C
				Animal Cruelty	0	0	0	0
				Total Group A Offenses	36	15	12	0

<sup>(\*)</sup> Offenses are counted using the FBI Units of Count for Crime

<sup>(\*\*)</sup> The 'Arrests' column shows arrests made for incidents during the selected period, regardless of arrest date. Arrest counts for the same period may change over time.

	Cumber	land PD	) -	ME0031000 - NIBRS Agency Crime Overv	iew - 2021			
2021 Population Estimate		8,415			Offens	es (*)	Arrests (*	**)
2021 ropulation Estimate		0,413		Group A Offenses	Reported	Cleared		uvenile
Offense Overview				Crimes Against Persons				
Offense Total		81		Murder and Nonnegligent Manslaughter	0	0	0	
				Negligent Manslaughter	0	0	0	
Number Cleared		26		Kidnapping/Abduction	0	0	0	
Percent Cleared		32.10 %		Rape	2	1	0	
Group A Crimes per 100,000		962.6		Sodomy	0	0	0	
population				Sexual Assault With An Object	0	0	0	
				Fondling	0	0	0	
Arrest Overview				Incest Statutory Rape	0	0	0	
Total Arrests		51		Aggravated Assault	1	1	1	
Adult Arrests		44		Simple Assault	13	12	6	
				Intimidation	5	3	1	
Juvenile Arrests		7		Human Trafficking, Commercial Sex Acts	0	0	0	
Unknown Age		0		Human Trafficking, Involuntary Servitude	0	0	0	
Arrests per 100,000 population		606.1		Crimes Against Property				
				Arson	1	1	0	
Average number offenses/incident		1.03		Bribery	1	1	1	
, we age name of energes, more of		1.05		Burglary/Breaking & Entering	3	0	0	
Group B Arrests				Counterfeiting/Forgery	0	0	0	
Offense	Adult	Juvenile		Destruction/Damage/Vandalism of Property	12	1	1	
			_	Embezzlement	0	0	0	
Bad Checks	0			Extortion/Blackmail	0	0	0	
Curfew/Loitering/Vagrancy Violations	0		_	False Pretenses/Swindle/Confidence Game	8	0	0	
Disorderly Conduct	1	(	v	Credit Card/Automated Teller Machine Fraud Impersonation	7	0	0	
Driving Under the Influence	19	(	Λ	Welfare Fraud	0	0	0	
Drunkenness	0	(		Wire Fraud	0	0	0	
Family Offenses (Nonviolent)	0			Identity Theft	0	0	0	
Liquor Law Violations	0	(	0	Hacking/Computer Invasion	0	0	0	
Peeping Tom	0		•	Robbery	0	0	0	
Trespass of Real Property	1		_	Pocket-picking	0	0	0	
· · · · · · · · · · · · · · · · · · ·				Purse-snatching	0	0	0	
All Other Offenses	11			Shoplifting	0	0	0	
Total Group B	32	4		Theft From Building	0	0	0	
				Theft From Coin Operated Machine or Device	0	0	0	
				Theft From Motor Vehicle Theft of Motor Vehicle Parts/Accessories	3	0	0	
				All Other Larceny	16	3	2	
				Motor Vehicle Theft	2		0	
				Stolen Property Offenses	0	0	0	
				Crimes Against Society				
				Drug/Narcotic Violations	1	1	0	
				Drug Equipment Violations	0	0	0	
				Betting/Wagering	0	0	0	
				Operating/Promoting/Assisting Gambling	0	0	0	
				Gambling Equipment Violations	0	0	0	
				Sports Tampering	0	0	0	
				Pornography/Obscene Material	0	0	0	
				Prostitution	0	0	0	
				A 1 - 11	-	-	-	
				Assisting or Promoting Prostitution	0	0	0	
				Purchasing Prostitution	0	0	0	

<sup>(\*)</sup> Offenses are counted using the FBI Units of Count for Crime

<sup>(\*\*)</sup> The 'Arrests' column shows arrests made for incidents during the selected period, regardless of arrest date. Arrest counts for the same period may change over time.

	Cumber	rland SO	-	ME0030000 - NIBRS Agency Crime Overv	iew - 2021			
2021 Population Estimate		58,888			Offens	es (*)	Arrests	s (**)
•				Group A Offenses	Reported	Cleared	Adult	Juvenile
Offense Overview				Crimes Against Persons				
Offense Total		1,036		Murder and Nonnegligent Manslaughter	0	0	0	
Number Cleared		306		Negligent Manslaughter	0	0	0	
				Kidnapping/Abduction	2	0	0	
Percent Cleared		29.54 %		Rape	11	0	0	
Group A Crimes per 100,000		1,759.3		Sodomy	1	0	0	
population				Sexual Assault With An Object	0	0	0	
				Fondling Incest	18	8	0	
Arrest Overview				Statutory Rape	0	0	0	
Total Arrests		634		Aggravated Assault	15	8	1	
Adult Arrests		603		Simple Assault	132	103	74	
				Intimidation	48	18	10	
Juvenile Arrests		30		Human Trafficking, Commercial Sex Acts	0	0	0	
Unknown Age		1		Human Trafficking, Involuntary Servitude	0	0	0	
Arrests per 100,000 population		1,076.6		Crimes Against Property				
. ,		•		Arson	1	0	0	
Average number offenses/incident		1.06		Bribery	0	0	0	
Average number offenses/incluent		1.06		Burglary/Breaking & Entering	58	7	9	
Group B Arrests				Counterfeiting/Forgery	18	0	1	
Offense	Adult	Juvenile		Destruction/Damage/Vandalism of Property	135	34	19	
				Embezzlement	2	2	0	
Bad Checks	0			Extortion/Blackmail	0	0	0	
Curfew/Loitering/Vagrancy Violations	0			False Pretenses/Swindle/Confidence Game	7	0	0	
Disorderly Conduct	22	4	4	Credit Card/Automated Teller Machine Fraud	8	0	0	
Oriving Under the Influence	181		Λ	Impersonation Welfare Fraud	199	0	0	
Drunkenness	0		_	Wire Fraud	44	0	0	
Family Offenses (Nonviolent)	0			Identity Theft	0	0	0	
iquor Law Violations	1			Hacking/Computer Invasion	0	0	0	
			_	Robbery	1	0	0	
Peeping Tom	0		U	Pocket-picking	0	0	0	
Trespass of Real Property	4			Purse-snatching	0	0	0	
All Other Offenses	185		1	Shoplifting	18	11	0	
Total Group B	393	(	6	Theft From Building	5	3	0	
				Theft From Coin Operated Machine or Device	0	0	0	
				Theft From Motor Vehicle	27	8	0	
				Theft of Motor Vehicle Parts/Accessories	32	2	0	
				All Other Larceny  Motor Vehicle Theft	137		20	
				Stolen Property Offenses	17 0	5	0	
				Crimes Against Society	U	U	U	
				Drug/Narcotic Violations	88	74	71	
				Drug Equipment Violations	5	2	0	
				Betting/Wagering	0	0	0	
				Operating/Promoting/Assisting Gambling	0	0	0	
				Gambling Equipment Violations	0	0	0	
				Sports Tampering	0	0	0	
				Pornography/Obscene Material	0	0	0	
				Prostitution	0	0	0	
				Assisting or Promoting Prostitution	0	0	0	
				Purchasing Prostitution	0	0	0	
				Weapon Law Violations	7	4	2	
				Animal Cruelty	0	0	0	
				Total Group A Offenses	1,036	306	210	2

<sup>(\*)</sup> Offenses are counted using the FBI Units of Count for Crime

<sup>(\*\*)</sup> The 'Arrests' column shows arrests made for incidents during the selected period, regardless of arrest date. Arrest counts for the same period may change over time.

	Damaris	cotta PD	- M	/IE0080200 - NIBRS Agency Crime Over	view - 2021			
2021 Population Estimate		2,153			Offens	es (*)	Arrests	(**)
2021 Population Estimate		2,155	Gro	oup A Offenses	Reported	Cleared	Adult	Juvenile
Offense Overview				mes Against Persons				
Offense Total		69		urder and Nonnegligent Manslaughter	0	0	0	
				gligent Manslaughter	0	0	0	
Number Cleared		36		Inapping/Abduction	0	0	0	
Percent Cleared		52.17 %	Rap	pe	0	0	0	
Group A Crimes per 100,000		3,204.8	Sod	domy	0	0	0	
population				kual Assault With An Object	0	0	0	
				ndling	1	1	0	
Arrest Overview			Ince		0	0	0	
Total Arrests		79		itutory Rape	2	2	2	
				gravated Assault  nple Assault	10	1	1	
Adult Arrests		75		inple Assault imidation	10 10	8 5	8	
Juvenile Arrests		4		man Trafficking, Commercial Sex Acts	0	0	0	
Unknown Age		0		man Trafficking, Involuntary Servitude	0	0	0	
Arrests per 100,000 population		3,669.3		mes Against Property	Ĭ			
Arrests per 100,000 population		3,003.3	Arso		0	0	0	
				bery	0	0	0	
Average number offenses/incident		1.17		rglary/Breaking & Entering	1	0	0	
Group B Arrests				unterfeiting/Forgery	1	1	1	
			Des	struction/Damage/Vandalism of Property	12	4	2	
Offense	Adult	Juvenile	Eml	bezzlement	0	0	0	
Bad Checks	1	0	) Exto	ortion/Blackmail	0	0	0	
Curfew/Loitering/Vagrancy Violations	0	0		se Pretenses/Swindle/Confidence Game	4	2	1	
Disorderly Conduct	4	0	,	edit Card/Automated Teller Machine Fraud	0	0	0	
Driving Under the Influence	7	0	) <u> </u>	personation	0	0	0	
Drunkenness	0		_ We	elfare Fraud re Fraud	1	0	0	
Family Offenses (Nonviolent)	0			re Fraud entity Theft	0	0	0	
· · · · · · · · · · · · · · · · · · ·				cking/Computer Invasion	0	0	0	
Liquor Law Violations	1		Dob	bbery	0	0	0	
Peeping Tom	0	0		cket-picking	0	0	0	
Trespass of Real Property	3	0		rse-snatching	0	0	0	
All Other Offenses	32	2		oplifting	0	0	0	
Total Group B	48			eft From Building	0	0	0	
			The	eft From Coin Operated Machine or Device	0	0	0	
			The	eft From Motor Vehicle	0	0	0	
			The	eft of Motor Vehicle Parts/Accessories	0	0	0	
				Other Larceny	20	8	6	
				otor Vehicle Theft	2	2	1	
				ollen Property Offenses	0	0	0	
				mes Against Society				
				ug/Narcotic Violations	2	1	1	
				ug Equipment Violations	2	1	0	
				tting/Wagering erating/Promoting/Assisting Gambling	0	0	0	
				mbling Equipment Violations	0	0	0	
				orts Tampering	0	0	0	
				rnography/Obscene Material	0	0	0	
				estitution	0	0	0	
				sisting or Promoting Prostitution	0	0	0	
				rchasing Prostitution	0	0	0	
			We	eapon Law Violations	0	0	0	
				imal Cruelty	0	0	0	
			Tot	tal Group A Offenses	69	36	27	

<sup>(\*)</sup> Offenses are counted using the FBI Units of Count for Crime

<sup>(\*\*)</sup> The 'Arrests' column shows arrests made for incidents during the selected period, regardless of arrest date. Arrest counts for the same period may change over time.

	Dext	er PD - I	M	E0100300 - NIBRS Agency Crime Overviev	v - 2021			
2021 Population Estimate		3,685			Offense	es (*)	Arrests (	**)
		-,		Group A Offenses	Reported	Cleared	Adult	Juvenile
Offense Overview				Crimes Against Persons				
Offense Total		90		Murder and Nonnegligent Manslaughter	0	0	0	
Number Cleared		52		Negligent Manslaughter	0	0	0	
				Kidnapping/Abduction	0	0	0	
Percent Cleared		57.78 %		Rape	0	0	0	
Group A Crimes per 100,000		2,442.3		Sodomy	0	0	0	
population				Sexual Assault With An Object Fondling	2	0	0	
				Incest	0	0	0	
Arrest Overview				Statutory Rape	0	0	0	
Total Arrests		85		Aggravated Assault	2	2	3	
Adult Arrests		85		Simple Assault	5	3	4	
		0		Intimidation	23	9	5	
Juvenile Arrests				Human Trafficking, Commercial Sex Acts	0	0	0	
Unknown Age		0		Human Trafficking, Involuntary Servitude	0	0	0	
Arrests per 100,000 population		2,306.6		Crimes Against Property				
				Arson	0	0	0	
Average number offenses/incident		1.08		Bribery	0	0	0	
				Burglary/Breaking & Entering	3	1	2	
Group B Arrests				Counterfeiting/Forgery	0	0	0	
Offense	Adult	Juvenile		Destruction/Damage/Vandalism of Property Embezzlement	0	0	0	
Bad Checks	0			Extortion/Blackmail	0	0	0	
			_	False Pretenses/Swindle/Confidence Game	0	0	0	
Curfew/Loitering/Vagrancy Violations	0		_	Credit Card/Automated Teller Machine Fraud	0	0	0	
Disorderly Conduct	3		U	Impersonation	0	0	1	
Driving Under the Influence	18		0	Welfare Fraud	0	0	0	
Drunkenness	0		0	Wire Fraud	0	0	0	
Family Offenses (Nonviolent)	1			Identity Theft	0	0	0	
Liquor Law Violations	1		0	Hacking/Computer Invasion	0	0	0	
Peeping Tom	0		υ	Robbery	0	0	0	
Trespass of Real Property	1		$\sim$	Pocket-picking	0	0	0	
All Other Offenses	13			Purse-snatching	0	0	0	
				Shoplifting Theft From Building	6	6	0	
Total Group B	37			Theft From Coin Operated Machine or Device	0	0	0	
				Theft From Motor Vehicle	4	1	0	
				Theft of Motor Vehicle Parts/Accessories	3	1	0	
				All Other Larceny	9	3	6	
				Motor Vehicle Theft	1	0	1	
				Stolen Property Offenses	0	0	0	
				Crimes Against Society				
				Drug/Narcotic Violations	23	20	21	
				Drug Equipment Violations	3	2	1	
				Betting/Wagering	0	0	0	
				Operating/Promoting/Assisting Gambling	0	0	0	
				Gambling Equipment Violations	0	0	0	
				Sports Tampering  Pernagraphy/Obscape Material	0	0	0	
				Pornography/Obscene Material Prostitution	0	0	0	
				Assisting or Promoting Prostitution	0	0	0	
				Purchasing Prostitution	0	0	0	
				Weapon Law Violations	2	2	0	
				Animal Cruelty	0	0	0	
				Total Group A Offenses	90	52	48	

<sup>(\*)</sup> Offenses are counted using the FBI Units of Count for Crime

<sup>(\*\*)</sup> The 'Arrests' column shows arrests made for incidents during the selected period, regardless of arrest date. Arrest counts for the same period may change over time.

	Dover-Fo	xcroft P	D	- ME0110100 - NIBRS Agency Crime Over	rview - 202	1		
2021 Population Estimate		4,073			Offens	es (*)	Arrests (*	**)
op a		.,00		Group A Offenses	Reported	Cleared	Adult J	uvenile
Offense Overview				Crimes Against Persons				
Offense Total		111		Murder and Nonnegligent Manslaughter	0	0	0	
				Negligent Manslaughter	0	0	0	
Number Cleared		33		Kidnapping/Abduction	0	0	0	
Percent Cleared		29.73 %		Rape	1	0	0	
Group A Crimes per 100,000		2,725.3		Sodomy	0	0	0	
population				Sexual Assault With An Object	0	0	0	
				Fondling	0	0	0	
Arrest Overview				Incest Statuton, Pana	0	0	0	
Total Arrests		45		Statutory Rape Aggravated Assault	0	0	0	
				Simple Assault	28	17	12	
Adult Arrests		44		Intimidation	27	6	1	
Juvenile Arrests		1		Human Trafficking, Commercial Sex Acts	0	0	0	
Unknown Age		0		Human Trafficking, Involuntary Servitude	0	0	0	
Arrests per 100,000 population		1,104.8		Crimes Against Property				
, areata per 100,000 population		1,10		Arson	0	0	0	
Average number offenses/incident		1.00		Bribery	0	0	0	
Average number offenses/incluent		1.08		Burglary/Breaking & Entering	3	0	0	
Group B Arrests				Counterfeiting/Forgery	0	0	0	
	A -1 -11			Destruction/Damage/Vandalism of Property	17	3	3	
Offense	Adult	Juvenile	_	Embezzlement	0	0	0	
Bad Checks	0		_	Extortion/Blackmail	0	0	0	
Curfew/Loitering/Vagrancy Violations	0	(	~	False Pretenses/Swindle/Confidence Game	2	1	0	
Disorderly Conduct	0	(	v	Credit Card/Automated Teller Machine Fraud	1	0	0	
Driving Under the Influence	14	(	Λ.	Impersonation	2	2	0	
Drunkenness	0	(		Welfare Fraud Wire Fraud	0	0	0	
Family Offenses (Nonviolent)	0			Identity Theft	0	0	0	
· · · · · · · · · · · · · · · · · · ·				Hacking/Computer Invasion	0	0	0	
Liquor Law Violations	0		_	Robbery	1	0	0	
Peeping Tom	0	(	u	Pocket-picking	0	0	0	
Trespass of Real Property	0	(		Purse-snatching	0	0	0	
All Other Offenses	12	1		Shoplifting	3	3	0	
Total Group B	26			Theft From Building	0	0	0	
				Theft From Coin Operated Machine or Device	0	0	0	
				Theft From Motor Vehicle	3	0	0	
				Theft of Motor Vehicle Parts/Accessories	3	0	0	
				All Other Larceny	16	0	1	
				Motor Vehicle Theft	2	0	0	
				Stolen Property Offenses	0	0	0	
				Crimes Against Society	<u> </u>			
				Drug/Narcotic Violations	1	1	1	
				Drug Equipment Violations	0	0	0	
				Betting/Wagering Operating/Promoting/Assisting Gambling	0	0	0	
				Gambling Equipment Violations	0	0	0	
				Sports Tampering	0	0	0	
				Pornography/Obscene Material	0	0	0	
				Prostitution	0	0	0	
				Assisting or Promoting Prostitution	0	0	0	
				Purchasing Prostitution	0	0	0	
				Weapon Law Violations	0	0	0	
				Animal Cruelty	0	0	0	
				Total Group A Offenses	111	33	18	

<sup>(\*)</sup> Offenses are counted using the FBI Units of Count for Crime

<sup>(\*\*)</sup> The 'Arrests' column shows arrests made for incidents during the selected period, regardless of arrest date. Arrest counts for the same period may change over time.

		ilocket i	U	- ME0101000 - NIBRS Agency Crime Ove	1 VIC VV - 202			
2021 Population Estimate		7,139			Offens	es (*)	Arrests (	**)
•				Group A Offenses	Reported	Cleared	Adult .	Juvenile
Offense Overview				Crimes Against Persons				
Offense Total		281		Murder and Nonnegligent Manslaughter	0	0	0	
Number Cleared		130		Negligent Manslaughter	0	0	0	
				Kidnapping/Abduction	0	0	0	
Percent Cleared		46.26 %		Rape	0	0	1	
Group A Crimes per 100,000		3,936.1		Sodomy	0	0	0	
population				Sexual Assault With An Object	2	0	0	
				Fondling Incest	0	10	0	
Arrest Overview				Statutory Rape	0	0	0	
Total Arrests		251		Aggravated Assault	3	3	2	
Adult Arrests		223		Simple Assault	21	21	20	
				Intimidation	62	10	5	
Juvenile Arrests		28		Human Trafficking, Commercial Sex Acts	0	0	0	
Unknown Age		0		Human Trafficking, Involuntary Servitude	0	0	0	
Arrests per 100,000 population		3,515.9		Crimes Against Property				
				Arson	1	0	0	
Average number offenses/incident		1.10		Bribery	0	0	0	
Average number offenses/incluent		1.10		Burglary/Breaking & Entering	14	4	4	
Group B Arrests				Counterfeiting/Forgery	0	0	0	
Offense	Adult	Juvenile		Destruction/Damage/Vandalism of Property	36	14	5	
			_	Embezzlement	0	0	0	
Bad Checks	0		_	Extortion/Blackmail	0	0	0	
Curfew/Loitering/Vagrancy Violations	0	(	~	False Pretenses/Swindle/Confidence Game	1	0	2	
Disorderly Conduct	8	(	v	Credit Card/Automated Teller Machine Fraud	0	0	0	
Driving Under the Influence	33	(	Λ.	Impersonation Welfare Fraud	0	0	1	
Drunkenness	0	(		Wire Fraud	0	0	0	
Family Offenses (Nonviolent)	0			Identity Theft	0	0	0	
Liquor Law Violations	3			Hacking/Computer Invasion	0	0	0	
•			_	Robbery	0	0	0	
Peeping Tom	0		U	Pocket-picking	0	0	0	
Trespass of Real Property	7	1	1	Purse-snatching	0	0	0	
All Other Offenses	76	6	6	Shoplifting	11	7	0	
Total Group B	127	7	7	Theft From Building	0	0	0	
				Theft From Coin Operated Machine or Device	0	0	0	
				Theft From Motor Vehicle	10	4	0	
				Theft of Motor Vehicle Parts/Accessories	2	0	0	
				All Other Larceny	51	12	12	
				Motor Vehicle Theft	6	2	0	
				Stolen Property Offenses	0	0	1	
				Crimes Against Society			10	
				Drug/Narcotic Violations	45	41	40	
				Drug Equipment Violations	8	3	0	
				Betting/Wagering Operating/Promoting/Assisting Gambling	0	0	0	
				Gambling Equipment Violations	0	0	0	
				Sports Tampering	0	0	0	
				Pornography/Obscene Material	0	0	0	
				Prostitution	0	0	0	
				Assisting or Promoting Prostitution	0	0	0	
				Purchasing Prostitution	0	0	0	
				Weapon Law Violations	7	7	2	
				Animal Cruelty	0	0	0	
				Total Group A Offenses	281	130	96	

<sup>(\*)</sup> Offenses are counted using the FBI Units of Count for Crime

<sup>(\*\*)</sup> The 'Arrests' column shows arrests made for incidents during the selected period, regardless of arrest date. Arrest counts for the same period may change over time.

	Elio	t PD - N	1E	0160700 - NIBRS Agency Crime Overview	- 2021			
2021 Population Estimate		7,212			Offens	es (*)	Arrest	s (**)
2021 ropulation Estimate		7,212		Group A Offenses	Reported	Cleared	Adult	Juvenile
Offense Overview				Crimes Against Persons				
Offense Total		81		Murder and Nonnegligent Manslaughter	0	0	0	0
Number Cleared		26		Negligent Manslaughter	0	0	0	0
				Kidnapping/Abduction	0	0	0	0
Percent Cleared		32.10 %		Rape	0	0	0	0
Group A Crimes per 100,000		1,123.1		Sodomy	0	0	0	0
population				Sexual Assault With An Object Fondling	0	0	0	0
				Incest	0	0	0	0
Arrest Overview				Statutory Rape	8	8	1	
Total Arrests		75		Aggravated Assault	1	1	1	0
Adult Arrests		74		Simple Assault	9	8	6	1
Juvenile Arrests		1		Intimidation	1	1	1	0
				Human Trafficking, Commercial Sex Acts	0	0	0	0
Unknown Age		0		Human Trafficking, Involuntary Servitude	0	0	0	0
Arrests per 100,000 population		1,039.9		Crimes Against Property				
				Arson	0	0	0	0
Average number offenses/incident		1.23		Bribery	0	0	0	0
				Burglary/Breaking & Entering Counterfeiting/Forgery	5	0	0	0
Group B Arrests				Destruction/Damage/Vandalism of Property	17	1	0	0
Offense	Adult	Juvenile		Embezzlement	0	0	0	0
Bad Checks	0		0	Extortion/Blackmail	0	0	0	0
Curfew/Loitering/Vagrancy Violations	0		0	False Pretenses/Swindle/Confidence Game	3	0	0	0
Disorderly Conduct	0		0	Credit Card/Automated Teller Machine Fraud	2	0	0	0
Driving Under the Influence	28		0	Impersonation	0	0	0	0
Drunkenness	0		_	Welfare Fraud	0	0	0	0
Family Offenses (Nonviolent)	0		_	Wire Fraud	6	0	0	0
				Identity Theft Hacking/Computer Invasion	0	0	0	0
Liquor Law Violations	0		_	Robbery	0	0	0	0
Peeping Tom	0		0	Pocket-picking	0	0	0	0
Trespass of Real Property	1		0	Purse-snatching	0	0	0	0
All Other Offenses	30		0	Shoplifting	0	0	0	0
Total Group B	59		0	Theft From Building	0	0	0	0
				Theft From Coin Operated Machine or Device	0	0	0	0
				Theft From Motor Vehicle	0	0	0	0
				Theft of Motor Vehicle Parts/Accessories All Other Larceny	20	0	3	
				Motor Vehicle Theft	20	3	0	0
				Stolen Property Offenses	1	0	0	
				Crimes Against Society	آ			
				Drug/Narcotic Violations	3	1	1	0
				Drug Equipment Violations	0	0	0	
				Betting/Wagering	0	0	0	0
				Operating/Promoting/Assisting Gambling	0	0	0	0
				Gambling Equipment Violations	0	0	0	
				Sports Tampering	0	0	0	0
				Pornography/Obscene Material	0	0	0	
				Prostitution Assisting or Promoting Prostitution	0	0	0	
				Purchasing Prostitution	0	0	0	
				Weapon Law Violations	1	1	0	0
				Animal Cruelty	0	0	0	0
				Total Group A Offenses	81	26	15	1

 $<sup>(\</sup>ensuremath{^*}\xspace)$  Offenses are counted using the FBI Units of Count for Crime

<sup>(\*\*)</sup> The 'Arrests' column shows arrests made for incidents during the selected period, regardless of arrest date. Arrest counts for the same period may change over time.

			- 1					
2021 Population Estimate		8,302		,	Offens		Arrest	s (**)
				Group A Offenses	Reported	Cleared	Adult	Juvenile
Offense Overview				Crimes Against Persons				
Offense Total		579		Murder and Nonnegligent Manslaughter	0	0	0	C
Number Cleared		296		Negligent Manslaughter	0	0	0	C
				Kidnapping/Abduction	0	0	0	C
Percent Cleared		51.12 %		Rape	5	3	1	(
Group A Crimes per 100,000		6,974.2		Sodomy	0	0	0	(
population				Sexual Assault With An Object	0	0	0	(
				Fondling Incest	9	5	0	0
Arrest Overview				Statutory Rape	0	0	0	(
Total Arrests		296		Aggravated Assault	2	2	2	(
				Simple Assault	86	66	37	3
Adult Arrests		276		Intimidation	159	72	8	C
Juvenile Arrests		20		Human Trafficking, Commercial Sex Acts	0	0	0	
Unknown Age		0		Human Trafficking, Involuntary Servitude	0	0	0	C
Arrests per 100,000 population		3,565.4		Crimes Against Property				
11.0 pc. 100,000 population		5,000.1		Arson	1	1	1	C
Average number offeres /inside		4 40		Bribery	0	0	0	(
Average number offenses/incident		1.13		Burglary/Breaking & Entering	9	5	5	C
Group B Arrests				Counterfeiting/Forgery	5	4	5	C
				Destruction/Damage/Vandalism of Property	54	24	11	C
Offense	Adult	Juvenile		Embezzlement	4	4	1	C
Bad Checks	0		0	Extortion/Blackmail	0	0	0	C
Curfew/Loitering/Vagrancy Violations	0		0	False Pretenses/Swindle/Confidence Game	26	8	5	C
Disorderly Conduct	13		0	Credit Card/Automated Teller Machine Fraud	8	2	0	C
Driving Under the Influence	28		0	Impersonation	17	4	3	C
Drunkenness	0		_	Welfare Fraud	1	0	0	C
				Wire Fraud	4	1	0	(
Family Offenses (Nonviolent)	2			Identity Theft	0	0	0	(
Liquor Law Violations	10		7	Hacking/Computer Invasion	0	0	0	(
Peeping Tom	0		0	Robbery Reglet picking	0	0	0	
Trespass of Real Property	5		0	Pocket-picking Purse-snatching	0	0	0	(
All Other Offenses	69		0	Shoplifting	44	30	31	5
Total Group B	127			Theft From Building	27	10	0	
Total Gloup B	12/		•	Theft From Coin Operated Machine or Device	0	0	0	
				Theft From Motor Vehicle	15	2	1	
				Theft of Motor Vehicle Parts/Accessories	5	0	0	C
				All Other Larceny	41	9	10	1
				Motor Vehicle Theft	13	6	4	C
				Stolen Property Offenses	2	2	2	C
				Crimes Against Society				
				Drug/Narcotic Violations	26	24	20	4
				Drug Equipment Violations	5	5	0	C
				Betting/Wagering	0	0	0	C
				Operating/Promoting/Assisting Gambling	0	0	0	C
				Gambling Equipment Violations	0	0	0	C
				Sports Tampering	0	0	0	
				Pornography/Obscene Material	1	1	0	C
				Prostitution	0	0	0	
				Assisting or Promoting Prostitution	0	0	0	(
				Purchasing Prostitution	0	0	0	
				Weapon Law Violations	4	4	0	C
				Animal Cruelty	6	2	1	C

<sup>(\*)</sup> Offenses are counted using the FBI Units of Count for Crime

<sup>(\*\*)</sup> The 'Arrests' column shows arrests made for incidents during the selected period, regardless of arrest date. Arrest counts for the same period may change over time.

	Fairfi	eld PD -	N	IE0130100 - NIBRS Agency Crime Overvie	w - 2021			
2021 Population Estimate		6,534			Offens	es (*)	Arrests	i (**)
2021 ropulation Estimate		0,334		Group A Offenses	Reported	Cleared	Adult	Juvenile
Offense Overview				Crimes Against Persons				
Offense Total		333		Murder and Nonnegligent Manslaughter	0	0	0	0
Number Cleared		75		Negligent Manslaughter	0	0	0	0
				Kidnapping/Abduction	0	0	0	0
Percent Cleared		22.52 %		Rape	3	0	0	0
Group A Crimes per 100,000		5,096.4		Sodomy	0	0	0	0
population				Sexual Assault With An Object Fondling	0	0	0	0
				Incest	0	0	0	0
Arrest Overview				Statutory Rape	0	0	0	0
Total Arrests		168		Aggravated Assault	7	3	1	1
Adult Arrests		144		Simple Assault	57	23	18	5
Juvenile Arrests		24		Intimidation	18	7	6	1
				Human Trafficking, Commercial Sex Acts	0	0	0	0
Unknown Age		0		Human Trafficking, Involuntary Servitude	0	0	0	0
Arrests per 100,000 population		2,571.2		Crimes Against Property				
				Arson	1	0	0	0
Average number offenses/incident		1.13		Bribery	0	0	0	0
				Burglary/Breaking & Entering	22	3	0	3
Group B Arrests				Counterfeiting/Forgery Destruction/Damage/Vandalism of Property	73	0 16	5	5
Offense	Adult	Juvenile		Embezzlement	0	0	0	0
Bad Checks	0		0	Extortion/Blackmail	0	0	0	0
Curfew/Loitering/Vagrancy Violations	0			False Pretenses/Swindle/Confidence Game	14	2	1	0
Disorderly Conduct	1			Credit Card/Automated Teller Machine Fraud	0	0	0	0
·			U	Impersonation	0	0	0	0
Driving Under the Influence	22		0	Welfare Fraud	0	0	0	0
Drunkenness	0			Wire Fraud	0	0	0	0
Family Offenses (Nonviolent)	0			Identity Theft	0	0	0	0
Liquor Law Violations	5	(	0	Hacking/Computer Invasion	0	0	0	0
Peeping Tom	0		0	Robbery Reglet picking	0	0	0	0
Trespass of Real Property	2			Pocket-picking Purse-snatching	0	0	0	0
All Other Offenses	75		_	Shoplifting	0	0	0	0
Total Group B	105			Theft From Building	0	0	0	0
тота стоир и		•	_	Theft From Coin Operated Machine or Device	0	0	0	0
				Theft From Motor Vehicle	16	0	0	0
				Theft of Motor Vehicle Parts/Accessories	0	0	0	0
				All Other Larceny	102	8	6	0
				Motor Vehicle Theft	5	3	1	1
				Stolen Property Offenses	0	0	0	0
				Crimes Against Society				
				Drug/Narcotic Violations	9	8	0	1
				Drug Equipment Violations Betting/Wagering	0	0	0	0
				Operating/Promoting/Assisting Gambling	0	0	0	0
				Gambling Equipment Violations	0	0	0	0
				Sports Tampering	0	0	0	0
				Pornography/Obscene Material	1	1	1	0
				Prostitution	0	0	0	0
				Assisting or Promoting Prostitution	0	0	0	0
				Purchasing Prostitution	0	0	0	0
				Weapon Law Violations	1	0	0	0
				Animal Cruelty	0	0	0	0
				Total Group A Offenses	333	75	39	17

 $<sup>(\</sup>ensuremath{^*}\xspace)$  Offenses are counted using the FBI Units of Count for Crime

<sup>(\*\*)</sup> The 'Arrests' column shows arrests made for incidents during the selected period, regardless of arrest date. Arrest counts for the same period may change over time.

	Falmo	uth PD	- r	ME0030300 - NIBRS Agency Crime Overvie	w - 2021			
2021 Population Estimate		12,573			Offense	es (*)	Arrests	i (**)
		,_,		Group A Offenses	Reported	Cleared	Adult	Juvenile
Offense Overview				Crimes Against Persons				
Offense Total		145		Murder and Nonnegligent Manslaughter	0	0	0	0
Number Cleared		54		Negligent Manslaughter	0	0	0	0
				Kidnapping/Abduction	0	0	0	0
Percent Cleared		37.24 %		Rape	0	0	0	0
Group A Crimes per 100,000		1,153.3		Sodomy	0	0	0	0
population				Sexual Assault With An Object Fondling	0	0	0	0
				Incest	0	0	0	0
Arrest Overview				Statutory Rape	0	0	0	0
Total Arrests		111		Aggravated Assault	0	0	0	0
Adult Arrests		97		Simple Assault	9	6	4	2
Juvenile Arrests		14		Intimidation	3	3	0	1
				Human Trafficking, Commercial Sex Acts	0	0	0	0
Unknown Age		0		Human Trafficking, Involuntary Servitude	0	0	0	0
Arrests per 100,000 population		882.8		Crimes Against Property				
				Arson	2	0	0	0
Average number offenses/incident		1.09		Bribery Burglary/Breaking & Entering	0	0	0	0
				Counterfeiting/Forgery	5	1	1	1
Group B Arrests				Destruction/Damage/Vandalism of Property	14	1	1	0
Offense	Adult	Juvenile		Embezzlement	0	0	0	0
Bad Checks	0		1	Extortion/Blackmail	0	0	0	0
Curfew/Loitering/Vagrancy Violations	0		0	False Pretenses/Swindle/Confidence Game	17	3	2	0
Disorderly Conduct	0		1	Credit Card/Automated Teller Machine Fraud	11	0	0	0
Driving Under the Influence	22		0	Impersonation	1	0	0	0
Drunkenness	0		_	Welfare Fraud	0	0	0	0
Family Offenses (Nonviolent)			_	Wire Fraud	0	0	0	0
	0			Identity Theft Hacking/Computer Invasion	3	0	0	0
Liquor Law Violations	1		_	Robbery	1	1	1	0
Peeping Tom	0		0	Pocket-picking	0	0	0	0
Trespass of Real Property	0		0	Purse-snatching	0	0	0	0
All Other Offenses	34		1	Shoplifting	13	11	12	1
Total Group B	57		7	Theft From Building	0	0	0	0
				Theft From Coin Operated Machine or Device	0	0	0	0
				Theft From Motor Vehicle	8	1	0	0
				Theft of Motor Vehicle Parts/Accessories	0	0	0	0
				All Other Larceny Motor Vehicle Theft	44	19	17 1	1
				Stolen Property Offenses	0	0	0	0
				Crimes Against Society				J
				Drug/Narcotic Violations	6	6	1	1
				Drug Equipment Violations	0	0	0	0
				Betting/Wagering	0	0	0	0
				Operating/Promoting/Assisting Gambling	0	0	0	0
				Gambling Equipment Violations	0	0	0	0
				Sports Tampering	0	0	0	0
				Pornography/Obscene Material	0	0	0	0
				Prostitution Assisting or Promoting Prostitution	0	0	0	0
				Assisting or Promoting Prostitution  Purchasing Prostitution	0	0	0	0
				Weapon Law Violations	0	0	0	0
				Animal Cruelty	0	0	0	0
				Total Group A Offenses	145	54	40	7

 $<sup>(\</sup>ensuremath{^*}\xspace)$  Offenses are counted using the FBI Units of Count for Crime

<sup>(\*\*)</sup> The 'Arrests' column shows arrests made for incidents during the selected period, regardless of arrest date. Arrest counts for the same period may change over time.

2021 Population Estimate  Offense Overview  Offense Total  Number Cleared  Percent Cleared  Group A Crimes per 100,000 population		7,621		Group A Offenses	Offens Reported		Arrests (*	**)
Offense Overview Offense Total Number Cleared Percent Cleared Group A Crimes per 100,000		·		Group A Offenses	Poportod	Cl		
Offense Total Number Cleared Percent Cleared Group A Crimes per 100,000					Reported	Cleared	Adult	Juvenile
Number Cleared Percent Cleared Group A Crimes per 100,000				Crimes Against Persons				
Percent Cleared Group A Crimes per 100,000		257		Murder and Nonnegligent Manslaughter	0	0	0	
Percent Cleared Group A Crimes per 100,000		101		Negligent Manslaughter	0	0	0	
Group A Crimes per 100,000				Kidnapping/Abduction	0	0	0	
		39.30 %		Rape	4	0	0	
population		3,372.3		Sodomy	1	1	0	
				Sexual Assault With An Object	2	0	0	
				Fondling Incest	0	1	0	
Arrest Overview				Statutory Rape	1	1	0	
Total Arrests		189		Aggravated Assault	5	4	3	
Adult Arrests		162		Simple Assault	66	37	24	
				Intimidation	21	8	3	
Juvenile Arrests		27		Human Trafficking, Commercial Sex Acts	0	0	0	
Unknown Age		0		Human Trafficking, Involuntary Servitude	0	0	0	
Arrests per 100,000 population		2,480.0		Crimes Against Property				
				Arson	0	0	0	
Average number offenses/incident		1.17		Bribery	0	0	0	
,		1.17		Burglary/Breaking & Entering	4	0	0	
Group B Arrests				Counterfeiting/Forgery	4	1	1	
Offense	Adult	Juvenile		Destruction/Damage/Vandalism of Property	48	20	7	
			_	Embezzlement	0	0	0	
Bad Checks	0		_	Extortion/Blackmail	0	0	0	
Curfew/Loitering/Vagrancy Violations	0		_	False Pretenses/Swindle/Confidence Game	17 5	0	0 1	
Disorderly Conduct	1	(	v	Credit Card/Automated Teller Machine Fraud Impersonation	0	1	0	
Driving Under the Influence	41	(	Λ.	Welfare Fraud	0	0	0	
Drunkenness	0	(		Wire Fraud	0	0	0	
Family Offenses (Nonviolent)	0			Identity Theft	0	0	0	
Liquor Law Violations	4		5	Hacking/Computer Invasion	0	0	0	
Peeping Tom	0		_	Robbery	0	0	0	
Trespass of Real Property			_	Pocket-picking	0	0	0	
· · · ·	1	(	_	Purse-snatching	0	0	0	
All Other Offenses	60			Shoplifting	0	0	0	
Total Group B	107	5		Theft From Building	0	0	0	
				Theft From Coin Operated Machine or Device	0	0	0	
				Theft From Motor Vehicle	1	0	0	
				Theft of Motor Vehicle Parts/Accessories  All Other Larceny	60	0 16	0 15	
				Motor Vehicle Theft	3	2	0	
				Stolen Property Offenses	0	0	0	
				Crimes Against Society				
				Drug/Narcotic Violations	11	7	1	
				Drug Equipment Violations	1	0	0	
				Betting/Wagering	0	0	0	
				Operating/Promoting/Assisting Gambling	0	0	0	
				Gambling Equipment Violations	0	0	0	
				Sports Tampering	0	0	0	
				Pornography/Obscene Material	1	0	0	
				Prostitution	0	0	0	
				Assisting or Promoting Prostitution	0	0	0	
				Purchasing Prostitution	0	0	0	
				Weapon Law Violations	2	2	0	
				Animal Cruelty Total Group A Offenses	0 <b>257</b>	0 <b>101</b>	0 <b>55</b>	

<sup>(\*)</sup> Offenses are counted using the FBI Units of Count for Crime

<sup>(\*\*)</sup> The 'Arrests' column shows arrests made for incidents during the selected period, regardless of arrest date. Arrest counts for the same period may change over time.

2021 Demulation Estimate		2 250		Offens	ses (*)	Arrest	s (**)
2021 Population Estimate		3,258	Group A Offenses	Reported	Cleared	Adult	Juvenile
Offense Overview			Crimes Against Persons	перопец	Cicurcu	Addit	Javernie
		<b>50</b>	Murder and Nonnegligent Manslaughter	0	0	0	
Offense Total		58	Negligent Manslaughter	0		0	
Number Cleared		29	Kidnapping/Abduction	0		0	
Percent Cleared		50.00 %	Rape	0	0	0	
Group A Crimes per 100,000		1,780.2	Sodomy	0	0	0	
population		_,	Sexual Assault With An Object	0	0	0	
			Fondling	0	0	0	
Arrest Overview			Incest	0	0	0	
			Statutory Rape	0	0	0	
Total Arrests		43	Aggravated Assault	2		2	
Adult Arrests		42	Simple Assault	11	10	9	
Juvenile Arrests		1	Intimidation	8		2	
Unknown Age		0	Human Trafficking, Commercial Sex Acts	0		0	
_			Human Trafficking, Involuntary Servitude  Crimes Against Property	U	0	0	
Arrests per 100,000 population		1,319.8					
			Arson	0		0	
Average number offenses/incident		1.14	Bribery Burglary/Breaking & Entering	2		0	
			Counterfeiting/Forgery	0		0	
Group B Arrests			Destruction/Damage/Vandalism of Property	7		0	
Offense	Adult	Juvenile	Embezzlement	0		0	
ad Checks	0	(	Extortion/Blackmail	0		0	
urfew/Loitering/Vagrancy Violations	0		False Pretenses/Swindle/Confidence Game	0		0	
isorderly Conduct	0	(	Credit Card/Automated Teller Machine Fraud	0	0	0	
			Impersonation	0	0	0	
riving Under the Influence	1	(	Welfare Fraud	0	0	0	
runkenness	0	(	Wire Fraud	0	0	0	
amily Offenses (Nonviolent)	0		Identity Theft	0		0	
iquor Law Violations	0	(	Hacking/Computer Invasion	0		0	
Peeping Tom	0	(	Robbery	0		0	
respass of Real Property	1	(	Pocket-picking	0		0	
Il Other Offenses	18	(	Purse-snatching	0		0	
			5110 p 111 t 111 b	1		0	
otal Group B	20		Theft From Building Theft From Coin Operated Machine or Device	0		0	
			Theft From Motor Vehicle	2		1	
			Theft of Motor Vehicle Parts/Accessories	1		0	
			All Other Larceny	11		2	
			Motor Vehicle Theft	6		0	
			Stolen Property Offenses	1	1	0	
			Crimes Against Society				
			Drug/Narcotic Violations	4	4	5	
			Drug Equipment Violations	1	1	1	
			Betting/Wagering	0	0	0	
			Operating/Promoting/Assisting Gambling	0	0	0	
			Gambling Equipment Violations	0		0	
			Sports Tampering	0		0	
			Pornography/Obscene Material	0		0	
			Prostitution	0		0	
			Assisting or Promoting Prostitution	0		0	
			Purchasing Prostitution	0		0	
			Weapon Law Violations Animal Cruelty	1		0	
			Animai Ciucity	0	U	U	

<sup>(\*)</sup> Offenses are counted using the FBI Units of Count for Crime

<sup>(\*\*)</sup> The 'Arrests' column shows arrests made for incidents during the selected period, regardless of arrest date. Arrest counts for the same period may change over time.

2021 Population Estimate		3,778			regligent Manslaughter 0 ughter 0 ction 1 1 0 0 0 0 0 0 0 0 0 0 0 0 0 0 0 0 0	es (*)	Arrest	s (**)
2021 Population Estimate		3,778		Group A Offenses			Adult	Juvenile
Offense Overview				Crimes Against Persons				
Offense Total		38		Murder and Nonnegligent Manslaughter	0	0	0	
				Negligent Manslaughter		0	0	
Number Cleared		17		Kidnapping/Abduction	1	1	1	
Percent Cleared		44.74 %		Rape	0	0	0	
Group A Crimes per 100,000		1,005.8		Sodomy	0	0	0	
population				Sexual Assault With An Object	0	0	0	
				Fondling	1	1	0	
Arrest Overview				Incest		0	0	
		26		Statutory Rape		0	0	
Total Arrests		36		Aggravated Assault		0	0	
Adult Arrests		31		Simple Assault		9	4	
Juvenile Arrests		5		Intimidation		1	0	
Unknown Age		0		Human Trafficking, Commercial Sex Acts		0	0	
_				Crimes Against Property	U	U	U	
Arrests per 100,000 population		952.9					0	
				Arson Bribery		0	0	
Average number offenses/incident		1.06		Burglary/Breaking & Entering		0	0	
				Counterfeiting/Forgery		0	0	
Group B Arrests				Destruction/Damage/Vandalism of Property		3	2	
Offense	Adult	Juvenile		Embezzlement		0	0	
Bad Checks	2			Extortion/Blackmail		0	0	
Curfew/Loitering/Vagrancy Violations	0			False Pretenses/Swindle/Confidence Game		0	0	
Disorderly Conduct				Credit Card/Automated Teller Machine Fraud	0	0	0	
·	1		U	Impersonation	0	0	0	
Oriving Under the Influence	2		1	Welfare Fraud	0	0	0	
Drunkenness	0		0	Wire Fraud	0	0	0	
Family Offenses (Nonviolent)	0			Identity Theft	0	0	0	
iquor Law Violations	0		0	Hacking/Computer Invasion	0	0	0	
Peeping Tom	0		0	Robbery	0	0	0	
Trespass of Real Property	0		$\sim$	Pocket-picking	0	0	0	
All Other Offenses			_	Purse-snatching	0	0	0	
	17			Shoplifting	1	0	0	
Total Group B	22		-	Theft From Building	0	0	0	
				Theft From Coin Operated Machine or Device	0	0	0	
				Theft From Motor Vehicle Theft of Motor Vehicle Parts/Accessories	1	0	0	
				All Other Larceny	6	2	2	
				Motor Vehicle Theft	2		0	
				Stolen Property Offenses	0		0	
				Crimes Against Society		- U	U	
				Drug/Narcotic Violations	1	0	0	
				Drug Equipment Violations	0		0	
				Betting/Wagering	0		0	
				Operating/Promoting/Assisting Gambling	0		0	
				Gambling Equipment Violations	0		0	
				Sports Tampering	0		0	
				Pornography/Obscene Material	0		0	
				Prostitution	0		0	
				Assisting or Promoting Prostitution	0	0	0	
				Purchasing Prostitution	0	0	0	
				Weapon Law Violations	1	0	0	
				Animal Cruelty	0	0	0	
				Total Group A Offenses	38	17	9	

<sup>(\*)</sup> Offenses are counted using the FBI Units of Count for Crime

<sup>(\*\*)</sup> The 'Arrests' column shows arrests made for incidents during the selected period, regardless of arrest date. Arrest counts for the same period may change over time.

	Frank	lin SO -	N	IE0040000 - NIBRS Agency Crime Overview	w - 2021			
2021 Population Estimate		12,304			Offens	es (*)	Arrests	s (**)
2021 ropulation Estimate		12,304		Group A Offenses	Reported	Cleared	Adult	Juvenile
Offense Overview				Crimes Against Persons				
Offense Total		276		Murder and Nonnegligent Manslaughter	0	0	0	0
Number Cleared		107		Negligent Manslaughter	0	0	0	0
				Kidnapping/Abduction	0	0	0	0
Percent Cleared		38.77 %		Rape	6	1	1	0
Group A Crimes per 100,000		2,243.2		Sodomy	0	0	0	0
population				Sexual Assault With An Object Fondling	6	0	2	0
				Incest	0	0	0	0
Arrest Overview				Statutory Rape	0	0	0	
Total Arrests		244		Aggravated Assault	13	8	7	1
Adult Arrests		222		Simple Assault	54	39	21	10
Juvenile Arrests		22		Intimidation	15	7	4	0
				Human Trafficking, Commercial Sex Acts	0	0	0	0
Unknown Age		0		Human Trafficking, Involuntary Servitude	0	0	0	0
Arrests per 100,000 population		1,983.1		Crimes Against Property				
				Arson	0	0	0	0
Average number offenses/incident		1.15		Bribery	0	0	0	0
				Burglary/Breaking & Entering	15	4	2	1
Group B Arrests				Counterfeiting/Forgery  Destruction/Damage/Vandalism of Property	61	25	0 12	7
Offense	Adult	Juvenile		Embezzlement	0	0	0	
Bad Checks	0		0	Extortion/Blackmail	0	0	0	0
Curfew/Loitering/Vagrancy Violations	0			False Pretenses/Swindle/Confidence Game	10	1	1	0
Disorderly Conduct	1			Credit Card/Automated Teller Machine Fraud	1	1	0	1
·			U	Impersonation	1	0	0	0
Driving Under the Influence	45		0	Welfare Fraud	0	0	0	0
Drunkenness	0		0	Wire Fraud	0	0	0	0
Family Offenses (Nonviolent)	0			Identity Theft	0	0	0	0
Liquor Law Violations	1	(	0	Hacking/Computer Invasion	0	0	0	0
Peeping Tom	0		0	Robbery Reglet picking	0	0	0	0
Trespass of Real Property	3		$^{\circ}$	Pocket-picking Purse-snatching	0	0	0	0
All Other Offenses	108			Shoplifting	0	0	0	0
Total Group B	158			Theft From Building	0	0	0	0
ionii Group I		•	-	Theft From Coin Operated Machine or Device	0	0	0	0
				Theft From Motor Vehicle	1	0	0	0
				Theft of Motor Vehicle Parts/Accessories	0	0	0	0
				All Other Larceny	58	5	3	0
				Motor Vehicle Theft	3	2	2	0
				Stolen Property Offenses	0	0	0	0
				Crimes Against Society			_	
				Drug/Narcotic Violations	12	6	5	0
				Drug Equipment Violations Betting/Wagering	5	0	0	0
				Operating/Promoting/Assisting Gambling	0	0	0	0
				Gambling Equipment Violations	0	0	0	0
				Sports Tampering	0	0	0	0
				Pornography/Obscene Material	1	0	0	0
				Prostitution	0	0	0	0
				Assisting or Promoting Prostitution	0	0	0	0
				Purchasing Prostitution	0	0	0	0
				Weapon Law Violations	8	2	2	0
				Animal Cruelty	0	0	0	0
				Total Group A Offenses	276	107	64	20

<sup>(\*)</sup> Offenses are counted using the FBI Units of Count for Crime

<sup>(\*\*)</sup> The 'Arrests' column shows arrests made for incidents during the selected period, regardless of arrest date. Arrest counts for the same period may change over time.

	Freep	ort PD -	- 1	/IE0031100 - NIBRS Agency Crime Overvie	w - 2021			
2021 Population Estimate		8,713			Offens	es (*)	Arrests	(**)
2021 ropulation Estimate		0,713		Group A Offenses	Reported	Cleared	Adult	Juvenile
Offense Overview				Crimes Against Persons				
Offense Total		185		Murder and Nonnegligent Manslaughter	0	0	0	0
				Negligent Manslaughter	0	0	0	0
Number Cleared		92		Kidnapping/Abduction	0	0	0	0
Percent Cleared		49.73 %		Rape	0	0	1	0
Group A Crimes per 100,000		2,123.3		Sodomy	0	0	0	0
population				Sexual Assault With An Object	0	0	0	0
				Fondling	0	0	0	0
Arrest Overview				Incest Statutory Rape	1	0	0	0
Total Arrests		150		Aggravated Assault	1	0	0	0
Adult Arrests		135		Simple Assault	23	14	9	2
				Intimidation	15	12	5	2
Juvenile Arrests		15		Human Trafficking, Commercial Sex Acts	0	0	0	0
Unknown Age		0		Human Trafficking, Involuntary Servitude	0	0	0	0
Arrests per 100,000 population		1,721.6		Crimes Against Property				
				Arson	1	0	0	0
Average number offenses/incident		1.08		Bribery	0	0	0	0
,				Burglary/Breaking & Entering	2	1	0	2
Group B Arrests				Counterfeiting/Forgery	4	1	0	0
Offense	Adult	Juvenile		Destruction/Damage/Vandalism of Property	20	5	2	3
Bad Checks	0			Embezzlement Extortion/Blackmail	0	0	0	0
				False Pretenses/Swindle/Confidence Game	23	6	3	0
Curfew/Loitering/Vagrancy Violations	0		_	Credit Card/Automated Teller Machine Fraud	8	1	0	0
Disorderly Conduct	1		0	Impersonation	1	0	0	0
Driving Under the Influence	13		0	Welfare Fraud	0	0	0	0
Drunkenness	0		0	Wire Fraud	0	0	0	0
Family Offenses (Nonviolent)	0			Identity Theft	0	0	0	0
Liquor Law Violations	1		1	Hacking/Computer Invasion	0	0	0	0
Peeping Tom	0		0	Robbery	0	0	0	0
Trespass of Real Property	2		0	Pocket-picking	0	0	0	0
All Other Offenses	58		_	Purse-snatching Shoplifting	0	0	0	0
				Theft From Building	32	26	26 1	1
Total Group B	75		3	Theft From Coin Operated Machine or Device	0	0	0	0
				Theft From Motor Vehicle	3	0	0	0
				Theft of Motor Vehicle Parts/Accessories	1	0	0	0
				All Other Larceny	34	13	6	0
				Motor Vehicle Theft	1	1	1	0
				Stolen Property Offenses	0	0	0	0
				Crimes Against Society				
				Drug/Narcotic Violations	9	9	5	0
				Drug Equipment Violations	2	2	0	2
				Betting/Wagering	0	0	0	0
				Operating/Promoting/Assisting Gambling	0	0	0	0
				Gambling Equipment Violations Sports Tampering	0	0	0	0
				Pornography/Obscene Material	1	0	0	0
				Prostitution	0	0	0	0
				Assisting or Promoting Prostitution	0	0	0	0
				Purchasing Prostitution	0	0	0	0
				Weapon Law Violations	1	1	1	0
				Animal Cruelty	0	0	0	0
				Total Group A Offenses	185	92	60	12

<sup>(\*)</sup> Offenses are counted using the FBI Units of Count for Crime

<sup>(\*\*)</sup> The 'Arrests' column shows arrests made for incidents during the selected period, regardless of arrest date. Arrest counts for the same period may change over time.

	Fryeb	urg PD -	· <b>I</b> \	ME0090700 - NIBRS Agency Crime Overvie	w - 2021			
2021 Population Estimate		3,435			Offense	es (*)	Arrest	s (**)
		5, .55		Group A Offenses	Reported	Cleared	Adult	Juvenile
Offense Overview				Crimes Against Persons				
Offense Total		87		Murder and Nonnegligent Manslaughter	1	1	1	0
		34		Negligent Manslaughter	0	0	0	0
Number Cleared				Kidnapping/Abduction	0	0	0	0
Percent Cleared		39.08 %		Rape	3	1	1	0
Group A Crimes per 100,000		2,532.8		Sodomy	0	0	0	0
population				Sexual Assault With An Object	0	0	0	0
				Fondling	1	0	0	0
Arrest Overview				Incest Statutory Rope	0	0	0	0
Total Arrests		50		Statutory Rape Aggravated Assault	2	2	2	0
				Simple Assault	16	11	9	0
Adult Arrests		49		Intimidation	5	2	1	0
Juvenile Arrests		1		Human Trafficking, Commercial Sex Acts	0	0	0	0
Unknown Age		0		Human Trafficking, Involuntary Servitude	0	0	0	0
Arrests per 100,000 population		1,455.6		Crimes Against Property				
200, 200, 200, 200, 200, 200, 200,		_,		Arson	0	0	0	0
Average number offenses/incident		1 12		Bribery	0	0	0	0
Average number offenses/incluent		1.12		Burglary/Breaking & Entering	3	1	0	0
Group B Arrests				Counterfeiting/Forgery	1	0	0	0
	A d di	1		Destruction/Damage/Vandalism of Property	8	2	1	1
Offense	Adult	Juvenile		Embezzlement	0	0	0	0
Bad Checks	0			Extortion/Blackmail	0	0	0	0
Curfew/Loitering/Vagrancy Violations	0		0	False Pretenses/Swindle/Confidence Game	2	0	0	0
Disorderly Conduct	4		0	Credit Card/Automated Teller Machine Fraud	1	0	0	0
Driving Under the Influence	10		0	Impersonation	0	0	0	0
Drunkenness	0		0	Welfare Fraud Wire Fraud	0	0	0	0
Family Offenses (Nonviolent)	0		_	Identity Theft	0	0	0	0
				Hacking/Computer Invasion	0	0	0	0
Liquor Law Violations	0		_	Robbery	0	0	0	0
Peeping Tom	0		0	Pocket-picking	0	0	0	0
Trespass of Real Property	0		0	Purse-snatching	0	0	0	0
All Other Offenses	13		0	Shoplifting	0	0	0	0
Total Group B	27		0	Theft From Building	0	0	0	0
				Theft From Coin Operated Machine or Device	0	0	0	0
				Theft From Motor Vehicle	3	0	0	0
				Theft of Motor Vehicle Parts/Accessories	3	0	0	0
				All Other Larceny	26	4	5	0
				Motor Vehicle Theft	1	0	0	0
				Stolen Property Offenses	0	0	0	0
				Crimes Against Society				_
				Drug/Narcotic Violations	4	4	1	0
				Drug Equipment Violations	4	4	0	0
				Betting/Wagering	0	0	0	0
				Operating/Promoting/Assisting Gambling Gambling Equipment Violations	0	0	0	0
				Sports Tampering	0	0	0	0
				Pornography/Obscene Material	0	0	0	0
				Prostitution	0	0	0	0
				Assisting or Promoting Prostitution	0	0	0	0
				Purchasing Prostitution	0	0	0	0
				Weapon Law Violations	2	2	1	0
				Animal Cruelty	0	0	0	0
				Total Group A Offenses	87	34	22	1

<sup>(\*)</sup> Offenses are counted using the FBI Units of Count for Crime

<sup>(\*\*)</sup> The 'Arrests' column shows arrests made for incidents during the selected period, regardless of arrest date. Arrest counts for the same period may change over time.

	Gardi	ner PD -	- 1	ME0060200 - NIBRS Agency Crime Overvie	w - 2021			
2021 Population Estimate		5,675			Offens	es (*)	Arrests	(**)
2021 Population Estimate		3,073		Group A Offenses	Reported	Cleared	Adult	Juvenile
Offense Overview				Crimes Against Persons				
Offense Total		142		Murder and Nonnegligent Manslaughter	0	0	0	
				Negligent Manslaughter	0	0	0	
Number Cleared		51		Kidnapping/Abduction	1	1	1	
Percent Cleared		35.92 %		Rape	4	1	0	
Group A Crimes per 100,000		2,502.2		Sodomy	0	0	0	
population				Sexual Assault With An Object	0	0	0	
				Fondling	3	0	0	
Arrest Overview				Incest	0	0	0	
Total Arrests		132		Statutory Rape	0	0	1	
				Aggravated Assault Simple Assault	33	15	0 12	
Adult Arrests		125		Intimidation	3	2	0	
Juvenile Arrests		7		Human Trafficking, Commercial Sex Acts	0	0	0	
Unknown Age		0		Human Trafficking, Involuntary Servitude	0	0	0	
Arrests per 100,000 population		2,326.0		Crimes Against Property				
Turests per 100,000 population		2,320.0		Arson	0	0	0	
A		4.00		Bribery	0	0	0	
Average number offenses/incident		1.09		Burglary/Breaking & Entering	4	1	1	
Group B Arrests				Counterfeiting/Forgery	2	1	0	
				Destruction/Damage/Vandalism of Property	22	6	3	
Offense	Adult	Juvenile		Embezzlement	0	0	0	(
Bad Checks	0			Extortion/Blackmail	0	0	0	(
Curfew/Loitering/Vagrancy Violations	0		0	False Pretenses/Swindle/Confidence Game	5	3	2	
Disorderly Conduct	4		0	Credit Card/Automated Teller Machine Fraud	1	0	0	
Oriving Under the Influence	25		0	Impersonation	0	0	0	
Drunkenness	0		n	Welfare Fraud Wire Fraud	0	0	0	
Family Offenses (Nonviolent)	0			Identity Theft	0	0	0	
· · · · · · · · · · · · · · · · · · ·				Hacking/Computer Invasion	0	0	0	
Liquor Law Violations	0		_	Robbery	1	1	1	
Peeping Tom	0		0	Pocket-picking	0	0	0	
Trespass of Real Property	3		1	Purse-snatching	0	0	0	
All Other Offenses	60			Shoplifting	7	2	0	
Total Group B	92			Theft From Building	11	0	0	
•				Theft From Coin Operated Machine or Device	0	0	0	
				Theft From Motor Vehicle	2	0	0	
				Theft of Motor Vehicle Parts/Accessories	5	0	0	
				All Other Larceny	18	5	7	
				Motor Vehicle Theft	6	1	1	
				Stolen Property Offenses	0	0	0	
				Crimes Against Society				
				Drug/Narcotic Violations	11	9	3	
				Drug Equipment Violations	2	2	0	
				Betting/Wagering	0	0	0	
				Operating/Promoting/Assisting Gambling Gambling Equipment Violations	0	0	0	
				Sports Tampering	0	0	0	
				Pornography/Obscene Material	0	0	0	
				Prostitution	0	0	0	
				Assisting or Promoting Prostitution	0	0	0	
				Purchasing Prostitution	0	0	0	(
				Weapon Law Violations	0	0	0	
				Animal Cruelty	1	1	1	
				Animal Crueity				

<sup>(\*)</sup> Offenses are counted using the FBI Units of Count for Crime

<sup>(\*\*)</sup> The 'Arrests' column shows arrests made for incidents during the selected period, regardless of arrest date. Arrest counts for the same period may change over time.

	Gorh	am PD -	N	1E0030400 - NIBRS Agency Crime Overvie	w - 2021			
2021 Population Estimate		18,130			Offens	ses (*)	Arrests	; (**)
2021 r opulation Estimate		10,130		Group A Offenses	Reported	Cleared	Adult	Juvenile
Offense Overview				Crimes Against Persons				
Offense Total		190		Murder and Nonnegligent Manslaughter	0	0	0	0
				Negligent Manslaughter	1	1	0	1
Number Cleared		95		Kidnapping/Abduction	0	0	0	0
Percent Cleared		50.00 %		Rape	3	1	1	0
Group A Crimes per 100,000		1,048.0		Sodomy	0	0	0	0
population				Sexual Assault With An Object	0	0	0	0
				Fondling	1	0	0	0
Arrest Overview				Incest	0	0	0	0
Total Arrests		250		Statutory Rape	1	0	0	0
				Aggravated Assault	23	1	0 19	0
Adult Arrests		226		Simple Assault Intimidation	8	18	2	0
Juvenile Arrests		24		Human Trafficking, Commercial Sex Acts	0	0	0	0
Unknown Age		0		Human Trafficking, Involuntary Servitude	0	0	0	0
Arrests per 100,000 population		1,378.9		Crimes Against Property				, i
Arrests per 100,000 population		1,376.3		Arson	2	0	0	0
				Bribery	0	0	0	0
Average number offenses/incident		1.08		Burglary/Breaking & Entering	9	3	2	6
Group B Arrests				Counterfeiting/Forgery	2	0	0	0
				Destruction/Damage/Vandalism of Property	27	7	2	2
Offense	Adult	Juvenile		Embezzlement	0	0	0	0
Bad Checks	0		0	Extortion/Blackmail	0	0	0	0
Curfew/Loitering/Vagrancy Violations	0		0	False Pretenses/Swindle/Confidence Game	6	0	0	0
Disorderly Conduct	3		2	Credit Card/Automated Teller Machine Fraud	2	0	0	0
Driving Under the Influence	67		0	Impersonation	1	0	0	0
Drunkenness	0		_	Welfare Fraud	0	0	0	0
				Wire Fraud	2	0	0	0
Family Offenses (Nonviolent)	0			Identity Theft	0	0	0	0
Liquor Law Violations	4		_	Hacking/Computer Invasion	0	0	0	0
Peeping Tom	0		0	Robbery Pocket-picking	0	0	0	0
Trespass of Real Property	8		0	Purse-snatching	0	0	0	0
All Other Offenses	68		3	Shoplifting	7	7	4	0
Total Group B	150			Theft From Building	0	0	0	0
			_	Theft From Coin Operated Machine or Device	0	0	0	0
				Theft From Motor Vehicle	3	1	0	0
				Theft of Motor Vehicle Parts/Accessories	3	0	0	0
				All Other Larceny	44	12	15	1
				Motor Vehicle Theft	3	0	0	1
				Stolen Property Offenses	0	0	0	0
				Crimes Against Society				
				Drug/Narcotic Violations	31	29	23	4
				Drug Equipment Violations	4	4	2	1
				Betting/Wagering	0	0	0	0
				Operating/Promoting/Assisting Gambling	0		0	0
				Gambling Equipment Violations Sports Tampering	0	0	0	0
				Pornography/Obscene Material	2		2	0
				Prostitution	0	0	0	0
				Assisting or Promoting Prostitution	0		0	0
				Purchasing Prostitution	0	0	0	0
				Weapon Law Violations	2		3	0
				Animal Cruelty	1	1	1	0
				Total Group A Offenses	190	95	76	16

<sup>(\*)</sup> Offenses are counted using the FBI Units of Count for Crime

<sup>(\*\*)</sup> The 'Arrests' column shows arrests made for incidents during the selected period, regardless of arrest date. Arrest counts for the same period may change over time.

2021 Population Estimate		1,744		Offens	ses (*)	Arrest	ıs (**)
2021 Population Estimate		1,/44	Group A Offenses	Reported	Cleared	Adult	Juvenile
Offense Overview			Crimes Against Persons				
Offense Total		1	Murder and Nonnegligent Manslaughter	0	0	0	
			Negligent Manslaughter	0		0	
Number Cleared		1	Kidnapping/Abduction	0	0	0	
Percent Cleared	1	.00.00 %	Rape	0	0	0	
Group A Crimes per 100,000		57.3	Sodomy	0	0	0	
population			Sexual Assault With An Object	0	0	0	
			Fondling	0		0	
Arrest Overview			Incest	0		0	
Total Arrests		5	Statutory Rape	0		0	
			Aggravated Assault	0		0	
Adult Arrests		5	Simple Assault Intimidation	1	1 0	1	
Juvenile Arrests		0	Human Trafficking, Commercial Sex Acts	0		0	
Unknown Age		0	Human Trafficking, Involuntary Servitude	0		0	
Arrests per 100,000 population		286.7	Crimes Against Property	0	J	U	
Arrests per 100,000 population		200.7	Arson	0	0	0	
			Bribery	0		0	
Average number offenses/incident		1.00	Burglary/Breaking & Entering	0		0	
			Counterfeiting/Forgery	0		0	
Group B Arrests			Destruction/Damage/Vandalism of Property	0		0	
Offense	Adult	Juvenile	Embezzlement	0		0	
ad Checks	0	(	Extortion/Blackmail	0	0	0	
urfew/Loitering/Vagrancy Violations	0	(	False Pretenses/Swindle/Confidence Game	0	0	0	
isorderly Conduct	0	(	Credit Card/Automated Teller Machine Fraud	0	0	0	
Priving Under the Influence			Impersonation	0	0	0	
	2	(	Welfare Fraud	0	0	0	
runkenness	0	(	***************************************	0		0	
amily Offenses (Nonviolent)	0		Identity Theft	0		0	
iquor Law Violations	0	(	Hacking/Computer Invasion	0		0	
Peeping Tom	0	(		0		0	
respass of Real Property	0	(	Pocket-picking	0		0	
All Other Offenses	2	(	Purse-snatching	0		0	
			+ · · · · · · · · · · · · · · · · · · ·	0		0	
Total Group B	4		Theft From Building Theft From Coin Operated Machine or Device	0		0	
			Theft From Motor Vehicle	0		0	
			Theft of Motor Vehicle Parts/Accessories	0		0	
			All Other Larceny	0		0	
			Motor Vehicle Theft	0		0	
			Stolen Property Offenses	0		0	
			Crimes Against Society				
			Drug/Narcotic Violations	0	0	0	
			Drug Equipment Violations	0		0	
			Betting/Wagering	0		0	
			Operating/Promoting/Assisting Gambling	0	0	0	
			Gambling Equipment Violations	0	0	0	
			Sports Tampering	0	0	0	
			Pornography/Obscene Material	0		0	
			Prostitution	0		0	
			Assisting or Promoting Prostitution	0		0	
			Purchasing Prostitution	0		0	
			Weapon Law Violations	0		0	
			Animal Cruelty	0	0	0	

<sup>(\*)</sup> Offenses are counted using the FBI Units of Count for Crime

<sup>(\*\*)</sup> The 'Arrests' column shows arrests made for incidents during the selected period, regardless of arrest date. Arrest counts for the same period may change over time.

					Offeren	oc (*)	A a . t	c (**)
2021 Population Estimate		1,626		O A Off	Offens		Arrest	
011				Group A Offenses	Reported	Cleared	Adult	Juvenile
Offense Overview				Crimes Against Persons				
Offense Total		54		Murder and Nonnegligent Manslaughter Negligent Manslaughter	0		0	
Number Cleared		14		Kidnapping/Abduction	0	0	0	
Percent Cleared		25.93 %		Rape	0		0	
Group A Crimes per 100,000		3,321.0		Sodomy	0	0	0	
population		3,321.0		Sexual Assault With An Object	0		0	
				Fondling	0	0	0	
Arrest Overview				Incest	0	0	0	
Arrest Overview				Statutory Rape	0	0	0	
Total Arrests		25		Aggravated Assault	0	0	0	
Adult Arrests		25		Simple Assault	4	2	2	
Juvenile Arrests		0		Intimidation	7	0	0	
				Human Trafficking, Commercial Sex Acts	0	0	0	
Unknown Age		0		Human Trafficking, Involuntary Servitude	0	0	0	
Arrests per 100,000 population		1,537.5		Crimes Against Property				
				Arson	0		0	
Average number offenses/incident		1.02		Bribery  Burglany/Broaking & Entoring	2		0	
				Burglary/Breaking & Entering Counterfeiting/Forgery	0	0	0	
Group B Arrests				Destruction/Damage/Vandalism of Property	3		0	
Offense	Adult	Juvenile		Embezzlement	0	0	0	
ad Checks	0			Extortion/Blackmail	0	0	0	
urfew/Loitering/Vagrancy Violations	0			False Pretenses/Swindle/Confidence Game	0		1	
isorderly Conduct				Credit Card/Automated Teller Machine Fraud	0	0	0	
	0		U	Impersonation	0	0	0	
riving Under the Influence	8		0	Welfare Fraud	0	0	0	
runkenness	0		0	Wire Fraud	0	0	0	
amily Offenses (Nonviolent)	0			ldentity Theft	0	0	0	
quor Law Violations	0		0	Hacking/Computer Invasion	0	0	0	
eeping Tom	0		υ	Robbery	0		0	
respass of Real Property	1			Pocket-picking	0	0	0	
Il Other Offenses	1		÷	Purse-snatching	0	0	0	
				Shoplifting The first are Delibling	0		0	
otal Group B	10		-	Theft From Building	0	0	0	
				Theft From Coin Operated Machine or Device Theft From Motor Vehicle	0 1		0	
				Theft of Motor Vehicle Parts/Accessories	2		0	
				All Other Larceny	24		1	
				Motor Vehicle Theft	1		2	
				Stolen Property Offenses	0		0	
				Crimes Against Society				
				Drug/Narcotic Violations	8	6	8	
				Drug Equipment Violations	2		1	
				Betting/Wagering	0	0	0	
				Operating/Promoting/Assisting Gambling	0	0	0	
				Gambling Equipment Violations	0	0	0	
				Sports Tampering	0		0	
				Pornography/Obscene Material	0		0	
				Prostitution	0		0	
				Assisting or Promoting Prostitution	0		0	
				Purchasing Prostitution	0		0	
				Weapon Law Violations	0		0	
				Animal Cruelty Total Group A Offenses	54		0 <b>15</b>	

<sup>(\*)</sup> Offenses are counted using the FBI Units of Count for Crime

<sup>(\*\*)</sup> The 'Arrests' column shows arrests made for incidents during the selected period, regardless of arrest date. Arrest counts for the same period may change over time.

2021 Population Estimate		2 206			Offens	es (*)	Arrest	ts (**)
2021 Population Estimate		2,386	G	Group A Offenses	Reported	Cleared	Adult	Juvenile
Offense Overview				rimes Against Persons	перопец	oleal ea	710010	ou cime
Offense Total		29		Nurder and Nonnegligent Manslaughter	0	0	0	
				legligent Manslaughter	0	0	0	
Number Cleared		7		idnapping/Abduction	0	0	0	
Percent Cleared		24.14 %	R	ape	0	0	0	
Group A Crimes per 100,000		1,215.4	S	odomy	0	0	0	
population				exual Assault With An Object	0	0	0	
				ondling	0	0	0	
Arrest Overview				ncest	0	0	0	
Total Arrests		34		tatutory Rape ggravated Assault	0	0	0	
				imple Assault	5	3	3	
Adult Arrests		34		ntimidation	1	1	1	
Juvenile Arrests		0	F	luman Trafficking, Commercial Sex Acts	0	0	0	
Unknown Age		0	F	luman Trafficking, Involuntary Servitude	0	0	0	
Arrests per 100,000 population		1,425.0	C	rimes Against Property				
			Δ	rson	0	0	0	
Average number offenses/incident		1.00	В	ribery	0	0	0	
, werage names on energy, metaent		1.00		urglary/Breaking & Entering	0	0	0	
Group B Arrests				ounterfeiting/Forgery	0	0	0	
Offense	Adult	Juvenile		Destruction/Damage/Vandalism of Property	8	0	0	
				mbezzlement	0	0	0	
ad Checks	0		_	xtortion/Blackmail	0	0	0	
urfew/Loitering/Vagrancy Violations	0			alse Pretenses/Swindle/Confidence Game	2	1	1	
Disorderly Conduct	3	(	U -	redit Card/Automated Teller Machine Fraud	0	0	0	
riving Under the Influence	7	(	Λ –	mpersonation Velfare Fraud	0	0	0	
runkenness	0	(		Vire Fraud	1	0	0	
amily Offenses (Nonviolent)	1	(	_	dentity Theft	0	0	0	
iquor Law Violations	0			lacking/Computer Invasion	0	0	0	
Peeping Tom	0		_	obbery	0	0	0	
· -			ŬР	ocket-picking	0	0	0	
respass of Real Property	1			urse-snatching	0	0	0	
All Other Offenses	15	(	0 s	hoplifting	2	1	1	
Total Group B	27	(	_	heft From Building	5	1_	1	
				heft From Coin Operated Machine or Device	0	0	0	
				heft From Motor Vehicle	0	0	0	
				heft of Motor Vehicle Parts/Accessories	0	0	0	
				Ill Other Larceny Motor Vehicle Theft	0	0	0	
				tolen Property Offenses	0	0	0	
				rimes Against Society	ı	, in the second		
				Prug/Narcotic Violations	0	0	0	
				Prug Equipment Violations	0	0	0	
				etting/Wagering	0	0	0	
				Operating/Promoting/Assisting Gambling	0	0	0	
				Sambling Equipment Violations	0	0	0	
			S	ports Tampering	0	0	0	
			Р	ornography/Obscene Material	0	0	0	
				rostitution	0	0	0	
				ssisting or Promoting Prostitution	0	0	0	
				urchasing Prostitution	0	0	0	
				Veapon Law Violations	0	0	0	
			Δ	nimal Cruelty	0	0	0	

<sup>(\*)</sup> Offenses are counted using the FBI Units of Count for Crime

<sup>(\*\*)</sup> The 'Arrests' column shows arrests made for incidents during the selected period, regardless of arrest date. Arrest counts for the same period may change over time.

	Hamp	den PD -	٠ ١٨	/IE0100700 - NIBRS Agency Crime Overvio	ew - 2021			
2021 Population Estimate		7,537			Offens	es (*)	Arrests	(**)
2021 ropulation Estimate		7,337		Group A Offenses	Reported	Cleared	Adult	Juvenile
Offense Overview				Crimes Against Persons				
Offense Total		136		Murder and Nonnegligent Manslaughter	0	0	0	
				Negligent Manslaughter	0	0	0	
Number Cleared		51	ĺ	Kidnapping/Abduction	0	0	0	
Percent Cleared		37.50 %	Ī	Rape	0	0	0	
Group A Crimes per 100,000		1,804.4		Sodomy	0	0	0	
population				Sexual Assault With An Object	0	0	0	
				Fondling	5	4	0	
Arrest Overview				Incest	0	0	0	
Total Arrests		53		Statutory Rape	0	0	0	
				Aggravated Assault Simple Assault	12	10	10	
Adult Arrests		53		Intimidation	23	11	3	
Juvenile Arrests		0		Human Trafficking, Commercial Sex Acts	0	0	0	
Unknown Age		0		Human Trafficking, Involuntary Servitude	0	0	0	
Arrests per 100,000 population		703.2		Crimes Against Property				
rancoso per 100,000 population		, , , ,		Arson	0	0	0	
Average number offenses/incident		1.05	i	Bribery	0	0	0	
Average number offenses/incident		1.05	i	Burglary/Breaking & Entering	9	4	2	
Group B Arrests				Counterfeiting/Forgery	0	0	0	
	A -1 -11	1		Destruction/Damage/Vandalism of Property	15	2	1	
Offense	Adult	Juvenile		Embezzlement	0	0	0	
Bad Checks	0		_	Extortion/Blackmail	0	0	0	
Curfew/Loitering/Vagrancy Violations	0	C	~	False Pretenses/Swindle/Confidence Game	13	0	1	
Disorderly Conduct	0	(	v	Credit Card/Automated Teller Machine Fraud	1	0	0	
Driving Under the Influence	7	(	Λ.	Impersonation  Welfare Fraud	0	0	0	
Drunkenness	0	(		Wire Fraud	0	0	0	
Family Offenses (Nonviolent)	0			Identity Theft	0	0	0	
iquor Law Violations	0			Hacking/Computer Invasion	0	0	0	
•			_	Robbery	0	0	0	
Peeping Tom	0		U	Pocket-picking	0	0	0	
Trespass of Real Property	2	(	- 1	Purse-snatching	0	0	0	
All Other Offenses	12	(	0	Shoplifting	6	2	0	
Total Group B	21	0	ם י	Theft From Building	0	0	0	
				Theft From Coin Operated Machine or Device	0	0	0	
				Theft From Motor Vehicle	8	0	0	
				Theft of Motor Vehicle Parts/Accessories	5	0	0	
				All Other Larceny  Motor Vehicle Theft	21	6	2	
				Stolen Property Offenses	0	10	0	
				Crimes Against Society	U	U	0	
				Drug/Narcotic Violations	15	9	10	
				Drug Equipment Violations	2	2	10	
				Betting/Wagering	0	0	0	
				Operating/Promoting/Assisting Gambling	0	0	0	
				Gambling Equipment Violations	0	0	0	
				Sports Tampering	0	0	0	
			ĺ	Pornography/Obscene Material	0	0	0	
				Prostitution	0	0	0	
				Assisting or Promoting Prostitution	0	0	0	
				Purchasing Prostitution	0	0	0	
				Weapon Law Violations	0	0	0	
				Animal Cruelty	0	0	0	
				Total Group A Offenses	136	51	32	

<sup>(\*)</sup> Offenses are counted using the FBI Units of Count for Crime

<sup>(\*\*)</sup> The 'Arrests' column shows arrests made for incidents during the selected period, regardless of arrest date. Arrest counts for the same period may change over time.

	Hanc	ock SO -	Ν	1E0050000 - NIBRS Agency Crime Overvie	w - 2021			
2021 Population Estimate		30,946			Offens	ses (*)	Arrests	(**)
2021 Population Estimate		30,540		Group A Offenses	Reported	Cleared	Adult	Juvenile
Offense Overview				Crimes Against Persons				
Offense Total		386		Murder and Nonnegligent Manslaughter	0	0	0	C
				Negligent Manslaughter	1	1	1	C
Number Cleared		163		Kidnapping/Abduction	0	0	0	С
Percent Cleared		42.23 %		Rape	7	6	0	2
Group A Crimes per 100,000		1,247.3		Sodomy	1	1	0	C
population				Sexual Assault With An Object	0	0	0	C
				Fondling	2	1	0	(
Arrest Overview				Incest	0	0	0	(
Total Arrests		205		Statutory Rape	9	0	7	(
				Aggravated Assault Simple Assault	48	43	24	1
Adult Arrests		202		Intimidation	86	36	8	
Juvenile Arrests		3		Human Trafficking, Commercial Sex Acts	0	0	0	(
Unknown Age		0		Human Trafficking, Involuntary Servitude	0	0	0	(
Arrests per 100,000 population		662.4		Crimes Against Property				·
Arrests per 100,000 population		002.4		Arson	0	0	0	C
				Bribery	0	0	0	
Average number offenses/incident		1.12		Burglary/Breaking & Entering	12	1	2	(
Group P Arrosts				Counterfeiting/Forgery	0	0	0	(
Group B Arrests				Destruction/Damage/Vandalism of Property	48	12	8	(
Offense	Adult	Juvenile		Embezzlement	0	0	0	(
Bad Checks	0		0	Extortion/Blackmail	0	0	0	C
Curfew/Loitering/Vagrancy Violations	0		0	False Pretenses/Swindle/Confidence Game	33	2	0	C
Disorderly Conduct	9		0	Credit Card/Automated Teller Machine Fraud	5	0	0	(
Driving Under the Influence	32		0	Impersonation	6	1	1	C
Drunkenness	0		_	Welfare Fraud	0	0	0	(
				Wire Fraud	5	0	0	C
Family Offenses (Nonviolent)	1			Identity Theft	0	0	0	C
Liquor Law Violations	2		Ŭ	Hacking/Computer Invasion	0	0	0	C
Peeping Tom	0		0	Robbery Pocket-picking	0	0	0	C
Trespass of Real Property	1		0	Purse-snatching	0	0	0	
All Other Offenses	66		0	Shoplifting	0	0	0	
Total Group B	111			Theft From Building	0	0	0	
Total Gloup B			_	Theft From Coin Operated Machine or Device	0	0	0	C
				Theft From Motor Vehicle	1	0	0	
				Theft of Motor Vehicle Parts/Accessories	13	1	0	(
				All Other Larceny	67	15	8	(
				Motor Vehicle Theft	5	3	1	(
				Stolen Property Offenses	1	1	1	(
				Crimes Against Society				
				Drug/Narcotic Violations	26	26	28	(
				Drug Equipment Violations	7	5	2	(
				Betting/Wagering	0	0	0	C
				Operating/Promoting/Assisting Gambling	0		0	C
				Gambling Equipment Violations	0	0	0	
				Sports Tampering	0	0	0	
				Pornography/Obscene Material	1	0	0	0
				Prostitution Assisting or Promoting Prostitution	1	0	0	(
				Purchasing Prostitution	0	0	0	C
				Weapon Law Violations	1	0	0	
				Animal Cruelty	0	0	0	
				Total Group A Offenses	386	163	91	3

 $<sup>(\</sup>ensuremath{^*}\xspace)$  Offenses are counted using the FBI Units of Count for Crime

<sup>(\*\*)</sup> The 'Arrests' column shows arrests made for incidents during the selected period, regardless of arrest date. Arrest counts for the same period may change over time.

	Hold	en PD -	M	E0102700 - NIBRS Agency Crime Overview	v - 2021			
2021 Population Estimate		3,124			Offens	es (*)	Arrests	; (**)
2021 Population Estimate		3,124		Group A Offenses	Reported	Cleared	Adult	Juvenile
Offense Overview				Crimes Against Persons				
Offense Total		79		Murder and Nonnegligent Manslaughter	0	0	0	0
				Negligent Manslaughter	0	0	0	0
Number Cleared		55		Kidnapping/Abduction	0	0	0	0
Percent Cleared		69.62 %		Rape	0	0	0	0
Group A Crimes per 100,000		2,528.8		Sodomy	0	0	0	0
population				Sexual Assault With An Object	0	0	0	0
				Fondling	0	0	0	0
Arrest Overview				Incest Statutory Page	0	0	0	0
Total Arrests		91		Statutory Rape Aggravated Assault	0	0	0	0
				Simple Assault	13	13	12	0
Adult Arrests		90		Intimidation	4	4	2	1
Juvenile Arrests		1		Human Trafficking, Commercial Sex Acts	0	0	0	0
Unknown Age		0		Human Trafficking, Involuntary Servitude	0	0	0	0
Arrests per 100,000 population		2,912.9		Crimes Against Property				
		_,		Arson	0	0	0	0
Average number offenses/incident		1.05		Bribery	0	0	0	0
Average number offenses/incluent		1.05		Burglary/Breaking & Entering	2	0	0	0
Group B Arrests				Counterfeiting/Forgery	0	0	0	0
	ماريان	la a ila		Destruction/Damage/Vandalism of Property	1	1	0	0
Offense	Adult	Juvenile		Embezzlement	0	0	0	0
Bad Checks	0		_	Extortion/Blackmail	0	0	0	0
Curfew/Loitering/Vagrancy Violations	0		0	False Pretenses/Swindle/Confidence Game	4	0	0	0
Disorderly Conduct	1		0	Credit Card/Automated Teller Machine Fraud	0	0	0	0
Driving Under the Influence	30		0	Impersonation Welfare Fraud	0	0	0	0
Drunkenness	0		0	Wire Fraud	0	0	0	0
Family Offenses (Nonviolent)	0			Identity Theft	0	0	0	0
Liquor Law Violations	1			Hacking/Computer Invasion	0	0	0	0
			0	Robbery	0	0	0	0
Peeping Tom	0		_	Pocket-picking	0	0	0	0
Trespass of Real Property	0		0	Purse-snatching	0	0	0	0
All Other Offenses	5		0	Shoplifting	3	2	0	0
Total Group B	37		0	Theft From Building	0	0	0	0
				Theft From Coin Operated Machine or Device	0	0	0	0
				Theft From Motor Vehicle	1	0	0	0
				Theft of Motor Vehicle Parts/Accessories	4	1	0	0
				All Other Larceny	13	2	7	0
				Motor Vehicle Theft Stolen Property Offenses	0	0	0	0
				Crimes Against Society	U	U	U	U
				Drug/Narcotic Violations	32	31	30	0
				Drug Equipment Violations	1	1	1	0
				Betting/Wagering	0	0	0	0
				Operating/Promoting/Assisting Gambling	0	0	0	0
				Gambling Equipment Violations	0	0	0	0
				Sports Tampering	0	0	0	0
				Pornography/Obscene Material	0	0	0	0
				Prostitution	0	0	0	0
				Assisting or Promoting Prostitution	0	0	0	0
				Purchasing Prostitution	0	0	0	0
				Weapon Law Violations	0	0	0	0
				Animal Cruelty	0	0	0	0
				Total Group A Offenses	79	55	53	1

 $<sup>(\</sup>ensuremath{^*}\xspace)$  Offenses are counted using the FBI Units of Count for Crime

<sup>(\*\*)</sup> The 'Arrests' column shows arrests made for incidents during the selected period, regardless of arrest date. Arrest counts for the same period may change over time.

	Hour	- על ווט.	IV	IE0020400 - NIBRS Agency Crime Overview	N - 2021			
2021 Population Estimate		5,732			Offense	es (*)	Arrests (*	*)
		-,		Group A Offenses	Reported	Cleared	Adult Ju	uvenile
Offense Overview				Crimes Against Persons				
Offense Total		449		Murder and Nonnegligent Manslaughter	0	0	0	
Number Cleared		277		Negligent Manslaughter	0	0	0	
				Kidnapping/Abduction	0	0	0	
Percent Cleared		61.69 %		Rape	3	0	0	
Group A Crimes per 100,000		7,833.2		Sodomy	0	0	0	
population				Sexual Assault With An Object	0	0	0	
				Fondling	0	0	0	
Arrest Overview				Incest Statutory Rape	0	0	0	
Total Arrests		416		Aggravated Assault	7	7	6	
Adult Arrests		378		Simple Assault	59	51	41	
				Intimidation	27	20	18	
Juvenile Arrests		38		Human Trafficking, Commercial Sex Acts	0	0	0	
Unknown Age		0		Human Trafficking, Involuntary Servitude	0	0	0	
Arrests per 100,000 population		7,257.5		Crimes Against Property				
				Arson	0	0	0	
Average number offenses/incident		1.16		Bribery	0	0	0	
The age named on ended, moracine		1.10		Burglary/Breaking & Entering	16	7	5	
Group B Arrests				Counterfeiting/Forgery	3	0	0	
Offense	Adult	Juvenile		Destruction/Damage/Vandalism of Property	54	27	12	
				Embezzlement (a) A (b) A (c) A	0	0	0	
ad Checks	3		_	Extortion/Blackmail	0	0	0	
Curfew/Loitering/Vagrancy Violations	0		_	False Pretenses/Swindle/Confidence Game	5 1	1	0	
Disorderly Conduct	4		U	Credit Card/Automated Teller Machine Fraud Impersonation	0	0	0	
Priving Under the Influence	18		1	Welfare Fraud	1	1	1	
Orunkenness	0			Wire Fraud	0	0	0	
amily Offenses (Nonviolent)	0			Identity Theft	0	0	0	
iquor Law Violations	2		3	Hacking/Computer Invasion	0	0	0	
Peeping Tom	0			Robbery	0	0	0	
Frespass of Real Property			_	Pocket-picking	0	0	0	
· · · ·	7			Purse-snatching	0	0	0	
All Other Offenses	127			Shoplifting	2	2	1	
Fotal Group B	161			Theft From Building	0	0	0	
				Theft From Coin Operated Machine or Device	1	1	0	
				Theft From Motor Vehicle	6	2	2	
				Theft of Motor Vehicle Parts/Accessories All Other Larceny	1 172	0 	0 70	1
				Motor Vehicle Theft	12	8	2	
				Stolen Property Offenses	4	2	2	
				Crimes Against Society		_		
				Drug/Narcotic Violations	58	56	52	
				Drug Equipment Violations	6	5	2	
				Betting/Wagering	0	0	0	
				Operating/Promoting/Assisting Gambling	0	0	0	
				Gambling Equipment Violations	0	0	0	
				Sports Tampering	0	0	0	
				Pornography/Obscene Material	1	1	0	
				Prostitution	0	0	0	
				Assisting or Promoting Prostitution	0	0	0	
				Purchasing Prostitution	7	7	2	
						,		
				Weapon Law Violations Animal Cruelty	0	0	0	

<sup>(\*)</sup> Offenses are counted using the FBI Units of Count for Crime

<sup>(\*\*)</sup> The 'Arrests' column shows arrests made for incidents during the selected period, regardless of arrest date. Arrest counts for the same period may change over time.

	Islesbo	oro PD -	M	IE0140500 - NIBRS Agency Crime Overvie	w - 2021			
2021 Population Estimate		562			Offens	es (*)	Arrests (**)	)
2021 Fopulation Estimate		302	(	Group A Offenses	Reported	Cleared		, venile
Offense Overview			(	Crimes Against Persons				
Offense Total		2		Murder and Nonnegligent Manslaughter	0	0	0	
				Negligent Manslaughter	0	0	0	
Number Cleared		0	Ī	Kidnapping/Abduction	0	0	0	
Percent Cleared		0.00 %	F	Rape	0	0	0	
Group A Crimes per 100,000		355.9		Sodomy	0	0	0	
population				Sexual Assault With An Object	0	0	0	
				Fondling	0	0	0	
Arrest Overview				ncest Statutory Rape	0	0	0	
Total Arrests		1		Aggravated Assault	0	0	0	
Adult Arrests		1		Simple Assault	0	0	0	
				ntimidation	1	0	0	
Juvenile Arrests		0	Ī	Human Trafficking, Commercial Sex Acts	0	0	0	
Unknown Age		0		Human Trafficking, Involuntary Servitude	0	0	0	
Arrests per 100,000 population		177.9	(	Crimes Against Property				
			,	Arson	0	0	0	
Average number offenses/incident		1.00	E	Bribery	0	0	0	
, werage name on energy more ne		1.00		Burglary/Breaking & Entering	0	0	0	
Group B Arrests				Counterfeiting/Forgery	0	0	0	
Offense	Adult	Juvenile		Destruction/Damage/Vandalism of Property	1	0	0	
				Embezzlement	0	0	0	
Bad Checks	0		_	Extortion/Blackmail	0	0	0	
Curfew/Loitering/Vagrancy Violations	0		Ŭ ;	False Pretenses/Swindle/Confidence Game Credit Card/Automated Teller Machine Fraud	0	0	0	
Disorderly Conduct	0	(	v	Impersonation	0	0	0	
Oriving Under the Influence	1	(	Λ.	Welfare Fraud	0	0	0	
Drunkenness	0	(		Wire Fraud	0	0	0	
Family Offenses (Nonviolent)	0			dentity Theft	0	0	0	
iquor Law Violations	0		0	Hacking/Computer Invasion	0	0	0	
Peeping Tom	0		0	Robbery	0	0	0	
Frespass of Real Property	0		Ž l	Pocket-picking	0	0	0	
All Other Offenses			!	Purse-snatching	0	0	0	
	0			Shoplifting	0	0	0	
Total Group B	1	(		Theft From Building	0	0	0	
				Theft From Coin Operated Machine or Device	0	0	0	
				Theft From Motor Vehicle Theft of Motor Vehicle Parts/Accessories	0	0	0	
				All Other Larceny	0	0	0	
				Motor Vehicle Theft	0	0	0	
				Stolen Property Offenses	0	0	0	
			(	Crimes Against Society				
			[	Drug/Narcotic Violations	0	0	0	
				Drug Equipment Violations	0	0	0	
				Betting/Wagering	0	0	0	
				Operating/Promoting/Assisting Gambling	0	0	0	
				Gambling Equipment Violations	0	0	0	
				Sports Tampering	0	0	0	
				Pornography/Obscene Material	0	0	0	
				Prostitution Assisting or Promoting Prostitution	0	0	0	
				Purchasing Prostitution	0	0	0	
						0		
			,	weapon Law violations	0	U	0	
				Weapon Law Violations  Animal Cruelty	0	0	0	

<sup>(\*)</sup> Offenses are counted using the FBI Units of Count for Crime

<sup>(\*\*)</sup> The 'Arrests' column shows arrests made for incidents during the selected period, regardless of arrest date. Arrest counts for the same period may change over time.

	Jay	PD - MI	ΕO	040200 - NIBRS Agency Crime Overview -	2021			
2021 Population Estimate		4,575			Offens	es (*)	Arrest	s (**)
2021 r opulation Estimate		4,373		Group A Offenses	Reported	Cleared	Adult	Juvenile
Offense Overview				Crimes Against Persons				
Offense Total		151		Murder and Nonnegligent Manslaughter	0	0	0	0
Number Cleared		32		Negligent Manslaughter	0	0	0	0
				Kidnapping/Abduction	0	0	0	0
Percent Cleared		21.19 %		Rape	1	0	0	0
Group A Crimes per 100,000		3,300.5		Sodomy	0	0	0	0
population				Sexual Assault With An Object Fondling	3	0	0	0
				Incest	0	0	0	0
Arrest Overview				Statutory Rape	0	0	0	0
Total Arrests		96		Aggravated Assault	5	2	2	0
Adult Arrests		89		Simple Assault	30	9	6	0
Juvenile Arrests		7		Intimidation	23	10	4	1
				Human Trafficking, Commercial Sex Acts	0	0	0	0
Unknown Age		0		Human Trafficking, Involuntary Servitude	0	0	0	0
Arrests per 100,000 population		2,098.4		Crimes Against Property				
				Arson	0	0	0	0
Average number offenses/incident		1.15		Bribery	0	0	0	
				Burglary/Breaking & Entering Counterfeiting/Forgery	1	0	0	0
Group B Arrests				Destruction/Damage/Vandalism of Property	36	4	3	
Offense	Adult	Juvenile		Embezzlement	0	0	0	0
Bad Checks	0			Extortion/Blackmail	0	0	0	
Curfew/Loitering/Vagrancy Violations	0		0	False Pretenses/Swindle/Confidence Game	8	1	1	0
Disorderly Conduct	2		0	Credit Card/Automated Teller Machine Fraud	0	0	0	0
Driving Under the Influence	9			Impersonation	0	0	0	0
			_	Welfare Fraud	0	0	0	0
Drunkenness	0			Wire Fraud	0	0	0	0
Family Offenses (Nonviolent)	0			Identity Theft	0	0	0	0
Liquor Law Violations	0		_	Hacking/Computer Invasion Robbery	0	0	0	0
Peeping Tom	0		υ	Pocket-picking	0	0	0	0
Trespass of Real Property	1	(	$\sim$	Purse-snatching	0	0	0	
All Other Offenses	56	:		Shoplifting	0	0	0	0
Total Group B	68	:	1	Theft From Building	1	0	0	0
				Theft From Coin Operated Machine or Device	0	0	0	0
				Theft From Motor Vehicle	1	0	0	0
				Theft of Motor Vehicle Parts/Accessories	0	0	0	
				All Other Larceny  Motor Vehicle Theft	32	2	3	
				Stolen Property Offenses	3 1	0	0	
				Crimes Against Society	_	1	J	U
				Drug/Narcotic Violations	3	2	2	0
				Drug Equipment Violations	0	0	0	
				Betting/Wagering	0	0	0	
				Operating/Promoting/Assisting Gambling	0	0	0	0
				Gambling Equipment Violations	0	0	0	0
				Sports Tampering	0	0	0	
				Pornography/Obscene Material	1	0	0	
				Prostitution	0	0	0	
				Assisting or Promoting Prostitution Purchasing Prostitution	0	0	0	
				Weapon Law Violations	0	0	0	
				Animal Cruelty	0	0	0	
				Total Group A Offenses	151	32	21	

 $<sup>(\</sup>ensuremath{^*}\xspace)$  Offenses are counted using the FBI Units of Count for Crime

<sup>(\*\*)</sup> The 'Arrests' column shows arrests made for incidents during the selected period, regardless of arrest date. Arrest counts for the same period may change over time.

	Kenne	bec SO -	- 1	ME0060000 - NIBRS Agency Crime Overvie	ew - 2021			
2021 Population Estimate		53,847			Offens	ses (*)	Arrest	s (**)
		,-		Group A Offenses	Reported	Cleared	Adult	Juvenile
Offense Overview				Crimes Against Persons				
Offense Total		864		Murder and Nonnegligent Manslaughter	0	0	0	0
Number Cleared		290		Negligent Manslaughter	0	0	0	0
				Kidnapping/Abduction	0	0	0	0
Percent Cleared		33.56 %		Rape	11	0	0	
Group A Crimes per 100,000		1,604.5		Sodomy	1		0	
population				Sexual Assault With An Object	0		0	
				Fondling	17		2	
Arrest Overview				Incest Statutory Page	3		0	
Total Arrests		605		Statutory Rape Aggravated Assault	13		10	(
				Simple Assault	182		45	9
Adult Arrests		571		Intimidation	59		16	
Juvenile Arrests		34		Human Trafficking, Commercial Sex Acts	0		0	(
Unknown Age		0		Human Trafficking, Involuntary Servitude	0		0	
Arrests per 100,000 population		1,123.6		Crimes Against Property				
2313 per 100,000 population		1,123.0		Arson	1	0	0	0
A common contract of the contr				Bribery	0		0	
Average number offenses/incident		1.18		Burglary/Breaking & Entering	37		5	1
Group B Arrests				Counterfeiting/Forgery	11		5	0
				Destruction/Damage/Vandalism of Property	155	41	16	1
Offense	Adult	Juvenile		Embezzlement	0	0	0	0
Bad Checks	0	(	0	Extortion/Blackmail	0	0	0	0
Curfew/Loitering/Vagrancy Violations	0	(		False Pretenses/Swindle/Confidence Game	66	11	7	0
Disorderly Conduct	4	(	0	Credit Card/Automated Teller Machine Fraud	4	0	0	0
Driving Under the Influence	101		1	Impersonation	3		0	
Drunkenness			_	Welfare Fraud	0		0	
	0			Wire Fraud	0		0	
Family Offenses (Nonviolent)	4			Identity Theft	0		0	
Liquor Law Violations	2	-	_	Hacking/Computer Invasion	0		0	0
Peeping Tom	0	(	υ	Robbery Pocket-picking	1		0	
Trespass of Real Property	6		1	Purse-snatching	0		0	
All Other Offenses	287			Shoplifting	1		0	
Total Group B	404			Theft From Building	2		0	0
Total Group B	707	•		Theft From Coin Operated Machine or Device	0		0	
				Theft From Motor Vehicle	15		0	
				Theft of Motor Vehicle Parts/Accessories	2		0	C
				All Other Larceny	159	31	20	1
				Motor Vehicle Theft	29	5	2	1
				Stolen Property Offenses	0	0	0	C
				Crimes Against Society				
				Drug/Narcotic Violations	76	54	37	4
				Drug Equipment Violations	7	6	2	0
				Betting/Wagering	0	0	0	0
				Operating/Promoting/Assisting Gambling	0		0	0
				Gambling Equipment Violations	0		0	
				Sports Tampering	0		0	
				Pornography/Obscene Material	3		0	
				Prostitution	1		0	
				Assisting or Promoting Prostitution	1		0	
				Purchasing Prostitution	0		0	
				Weapon Law Violations	3		0	
				Animal Cruelty  Total Group A Offensor	864		167	
				Total Group A Offenses	864	290	167	29

<sup>(\*)</sup> Offenses are counted using the FBI Units of Count for Crime

<sup>(\*\*)</sup> The 'Arrests' column shows arrests made for incidents during the selected period, regardless of arrest date. Arrest counts for the same period may change over time.

	Kenneb	unk PD	- 1	ME0160800 - NIBRS Agency Crime Overvi	ew - 2021				
2021 Population Estimate		11,799			Offens	es (*)	Arrests (**)		
2021 Fopulation Estimate		11,733	C	Group A Offenses	Reported	Cleared		Juvenile	
Offense Overview			c	Crimes Against Persons					
Offense Total		152		Murder and Nonnegligent Manslaughter	0	0	0		
				Negligent Manslaughter	0	0	0		
Number Cleared		31	k	(idnapping/Abduction	0	0	0		
Percent Cleared		20.39 %	F	Rape	5	2	1		
Group A Crimes per 100,000		1,288.2	S	Sodomy	0	0	0		
population				Sexual Assault With An Object	0	0	0		
				ondling	2	0	0		
Arrest Overview				ncest	0	0	0		
Total Arrests		100		statutory Rape	0	0	0		
				Aggravated Assault Simple Assault	1	1	1		
Adult Arrests		92		ntimidation	20 8	11 0	10		
Juvenile Arrests		8		Human Trafficking, Commercial Sex Acts	0	0	0		
Unknown Age		0		Human Trafficking, Involuntary Servitude	0	0	0		
Arrests per 100,000 population		847.5		Crimes Against Property	, i				
Arrests per 100,000 population		047.5		Arson	0	0	0		
				Bribery	1	0	0		
Average number offenses/incident		1.13		Burglary/Breaking & Entering	1	1	1		
Group P Arrosts				Counterfeiting/Forgery	5	2	0		
Group B Arrests				Destruction/Damage/Vandalism of Property	17	4	2		
Offense	Adult	Juvenile		mbezzlement	0	0	0		
Bad Checks	3	C	0 E	xtortion/Blackmail	1	0	0		
Curfew/Loitering/Vagrancy Violations	0	C	0 F	alse Pretenses/Swindle/Confidence Game	28	2	1		
Disorderly Conduct	1	(	0	Credit Card/Automated Teller Machine Fraud	3	0	0		
Driving Under the Influence	22		Λ-	mpersonation	0	0	0		
Drunkenness			_ \	Velfare Fraud	0	0	0		
	0			Vire Fraud	0	0	0		
Family Offenses (Nonviolent)	0			dentity Theft	0	0	0		
Liquor Law Violations	7	4		Hacking/Computer Invasion	0	0	0		
Peeping Tom	0	C	U -	Robbery	0	0	0		
Trespass of Real Property	1	C		Pocket-picking Purse-snatching	0	0	0		
All Other Offenses	39	3		Shoplifting	0	0	0		
Total Group B	73			Theft From Building	0	0	0		
Total Group B	,,	·		Theft From Coin Operated Machine or Device	0	0	0		
				Theft From Motor Vehicle	3	0	0		
			T	heft of Motor Vehicle Parts/Accessories	0	0	0		
			7	All Other Larceny	50	4	3		
			N	Motor Vehicle Theft	1	0	0		
			S	itolen Property Offenses	0	0	0		
			C	Crimes Against Society					
				Orug/Narcotic Violations	5	3	0		
				Drug Equipment Violations	1	1	0		
				Betting/Wagering	0	0	0		
				Operating/Promoting/Assisting Gambling	0	0	0		
				Gambling Equipment Violations	0	0	0		
				ports Tampering	0	0	0		
				Pornography/Obscene Material	0	0	0		
				Prostitution	0	0	0		
				Assisting or Promoting Prostitution	0	0	0		
							U		
				Purchasing Prostitution					
			٧	Verchasing Prostitution  Weapon Law Violations  Animal Cruelty	0	0	0		

<sup>(\*)</sup> Offenses are counted using the FBI Units of Count for Crime

<sup>(\*\*)</sup> The 'Arrests' column shows arrests made for incidents during the selected period, regardless of arrest date. Arrest counts for the same period may change over time.

	Kennebur	nkport P	PD	- ME0160900 - NIBRS Agency Crime Ove	rview - 202	1		
2021 Population Estimate		3,692			Offens	es (*)	Arrests (*	**)
opanation		0,002		Group A Offenses	Reported	Cleared	Adult J	uvenile
Offense Overview				Crimes Against Persons				
Offense Total		48		Murder and Nonnegligent Manslaughter	0	0	0	
Number Cleared		15		Negligent Manslaughter	0	0	0	
				Kidnapping/Abduction	0	0	0	
Percent Cleared		31.25 %		Rape	0	0	0	
Group A Crimes per 100,000		1,300.1		Sodomy	0	0	0	
population				Sexual Assault With An Object	0	0	0	
				Fondling	1	1	0	
Arrest Overview				Incest	0	0	0	
Total Arrests		21		Statutory Rape Aggravated Assault	0	0	1	
				Simple Assault	7	4	5	
Adult Arrests		20		Intimidation	3	1		
Juvenile Arrests		1		Human Trafficking, Commercial Sex Acts	0	0	0	
Unknown Age		0		Human Trafficking, Involuntary Servitude	0	0	0	
Arrests per 100,000 population		568.8		Crimes Against Property				
7 Trests per 100,000 population		300.0		Arson	0	0	0	
Average number offenses/incident		4.00		Bribery	0	0	0	
Average number offenses/incident		1.00		Burglary/Breaking & Entering	2	1	1	
Group B Arrests				Counterfeiting/Forgery	0	0	0	
				Destruction/Damage/Vandalism of Property	9	0	0	
Offense	Adult	Juvenile		Embezzlement	0	0	0	
Bad Checks	0		_	Extortion/Blackmail	1	0	0	
Curfew/Loitering/Vagrancy Violations	0	(	~	False Pretenses/Swindle/Confidence Game	7	2	1	
Disorderly Conduct	0		v	Credit Card/Automated Teller Machine Fraud	0	0	0	
Driving Under the Influence	2		Λ	Impersonation	0	0	0	
Drunkenness	0		_	Welfare Fraud	0	0	0	
Family Offenses (Nonviolent)	0			Wire Fraud Identity Theft	0	0	0	
· · · · · · · · · · · · · · · · · · ·				Hacking/Computer Invasion	0	0	0	
Liquor Law Violations	0		_	Robbery	0	0	0	
Peeping Tom	0		u	Pocket-picking	0	0	0	
Trespass of Real Property	0			Purse-snatching	0	0	0	
All Other Offenses	7	(		Shoplifting	0	0	0	
Total Group B	9		_	Theft From Building	0	0	0	
				Theft From Coin Operated Machine or Device	0	0	0	
				Theft From Motor Vehicle	1	0	0	
				Theft of Motor Vehicle Parts/Accessories	0	0	0	
				All Other Larceny	14	3	1	
				Motor Vehicle Theft	0	0	0	
				Stolen Property Offenses	0	0	0	
				Crimes Against Society				
				Drug/Narcotic Violations	1	1	0	
				Drug Equipment Violations	1	1	1	
				Betting/Wagering	0	0	0	
				Operating/Promoting/Assisting Gambling	0	0	0	
				Gambling Equipment Violations	0	0	0	
				Sports Tampering Pornography/Obscene Material	0	0	0	
				Prostitution	0	0	0	
				Assisting or Promoting Prostitution	0	0	0	
				Purchasing Prostitution	0	0	0	
					0	<u> </u>		
				Weapon Law Violations	0	0	0	
				Weapon Law Violations Animal Cruelty	0	0	0	

<sup>(\*)</sup> Offenses are counted using the FBI Units of Count for Crime

<sup>(\*\*)</sup> The 'Arrests' column shows arrests made for incidents during the selected period, regardless of arrest date. Arrest counts for the same period may change over time.

	Kitte	ery PD -	M	E0160200 - NIBRS Agency Crime Overview	v - 2021			
2021 Population Estimate		9,915			Offens	ses (*)	Arrests	(**)
2021 Population Estimate		9,913		Group A Offenses	Reported	Cleared	Adult	Juvenile
Offense Overview				Crimes Against Persons				
Offense Total		216		Murder and Nonnegligent Manslaughter	0	0	0	0
				Negligent Manslaughter	0	0	0	0
Number Cleared		83		Kidnapping/Abduction	0	0	0	0
Percent Cleared		38.43 %		Rape	2	0	0	0
Group A Crimes per 100,000		2,178.5		Sodomy	0	0	0	0
population				Sexual Assault With An Object	0	0	0	0
				Fondling	0	0	0	0
Arrest Overview				Incest	0	0	0	0
Total Arrests		184		Statutory Rape	2	0	3	0
				Aggravated Assault Simple Assault	21	18	12	0
Adult Arrests		169		Intimidation	6	2	2	1
Juvenile Arrests		15		Human Trafficking, Commercial Sex Acts	0	0	0	0
Unknown Age		0		Human Trafficking, Involuntary Servitude	0	0	0	0
Arrests per 100,000 population		1,855.8		Crimes Against Property				
Arrests per 100,000 population		1,033.0		Arson	0	0	0	0
A		4.05		Bribery	0	0	0	0
Average number offenses/incident		1.05		Burglary/Breaking & Entering	2	0	0	0
Group B Arrests				Counterfeiting/Forgery	5	0	0	0
				Destruction/Damage/Vandalism of Property	24	7	5	1
Offense	Adult	Juvenile		Embezzlement	0	0	0	0
Bad Checks	0		0	Extortion/Blackmail	1	0	0	0
Curfew/Loitering/Vagrancy Violations	0		0	False Pretenses/Swindle/Confidence Game	18	0	0	0
Disorderly Conduct	2		0	Credit Card/Automated Teller Machine Fraud	6	1	0	0
Driving Under the Influence	22		0	Impersonation	0	0	0	0
Drunkenness	0		_	Welfare Fraud	1	0	0	0
Family Offenses (Nonviolent)				Wire Fraud	0	0	0	0
· · · · · · · · · · · · · · · · · · ·	0		_	Identity Theft Hacking / Computer Invasion	0	0	0	0
Liquor Law Violations	7		_	Hacking/Computer Invasion Robbery	2	1	0	0
Peeping Tom	0		0	Pocket-picking	0	0	0	0
Trespass of Real Property	1		0	Purse-snatching	0	0	0	0
All Other Offenses	73		0	Shoplifting	23	11	10	0
Total Group B	105			Theft From Building	0	0	0	0
•				Theft From Coin Operated Machine or Device	0	0	0	0
				Theft From Motor Vehicle	6	0	0	0
				Theft of Motor Vehicle Parts/Accessories	0	0	0	0
				All Other Larceny	61	21	21	4
				Motor Vehicle Theft	3		0	C
				Stolen Property Offenses	15	6	3	1
				Crimes Against Society				
				Drug/Narcotic Violations	9	9	3	1
				Drug Equipment Violations	2		2	0
				Betting/Wagering	0	0	0	0
				Operating/Promoting/Assisting Gambling Gambling Equipment Violations	0	0	0	0
				Sports Tampering	0	0	0	0
				Pornography/Obscene Material	0	0	0	0
				Prostitution	0	0	0	0
				Assisting or Promoting Prostitution	0		0	0
				Purchasing Prostitution	0	0	0	0
				Weapon Law Violations	3	3	3	0
				Animal Cruelty	0	0	0	0
				Total Group A Offenses	216	83	64	9

<sup>(\*)</sup> Offenses are counted using the FBI Units of Count for Crime

<sup>(\*\*)</sup> The 'Arrests' column shows arrests made for incidents during the selected period, regardless of arrest date. Arrest counts for the same period may change over time.

	Kno	x SO - M	1E	0070000 - NIBRS Agency Crime Overview	- 2021			
2021 Population Estimate		22,427			Offens	es (*)	Arrests (*	**)
2021 i Opulation Estimate		22,427		Group A Offenses	Reported	Cleared		Juvenile
Offense Overview				Crimes Against Persons				
Offense Total		344		Murder and Nonnegligent Manslaughter	0	0	0	
				Negligent Manslaughter	0	0	0	
Number Cleared		119		Kidnapping/Abduction	0	0	0	
Percent Cleared		34.59 %		Rape	0	0	0	
Group A Crimes per 100,000		1,533.9		Sodomy	0	0	0	
population				Sexual Assault With An Object	0	0	0	
				Fondling	0	0	0	
Arrest Overview				Incest Statutory Rape	0	0	0	
Total Arrests		164		Aggravated Assault	4	4	4	
Adult Arrests		150		Simple Assault	60	45	36	
				Intimidation	86	14	9	
Juvenile Arrests		14		Human Trafficking, Commercial Sex Acts	0	0	0	
Unknown Age		0		Human Trafficking, Involuntary Servitude	0	0	0	
Arrests per 100,000 population		731.3		Crimes Against Property				
				Arson	0	0	1	
Average number offenses/incident		1.09		Bribery	0	0	0	
		2.05		Burglary/Breaking & Entering	9	2	0	
Group B Arrests				Counterfeiting/Forgery	0	0	0	
Offense	Adult	Juvenile		Destruction/Damage/Vandalism of Property	55	17	7	
Bad Checks				Embezzlement  Futartian / Plackmail	0	0	0	
	0		_	Extortion/Blackmail False Pretenses/Swindle/Confidence Game	0 11	0	0	
Curfew/Loitering/Vagrancy Violations	0		_	Credit Card/Automated Teller Machine Fraud	0	0	0	
Disorderly Conduct	3	:	т.	Impersonation	0	0	0	
Driving Under the Influence	14	(	Λ	Welfare Fraud	0	0	0	
Drunkenness	0	(		Wire Fraud	0	0	0	
Family Offenses (Nonviolent)	0			Identity Theft	0	0	0	
iquor Law Violations	5	(	0	Hacking/Computer Invasion	0	0	0	
Peeping Tom	0		0	Robbery	0	0	0	
Trespass of Real Property	0			Pocket-picking	0	0	0	
All Other Offenses			_	Purse-snatching	0	0	0	
	44			Shoplifting	2	2	0	
Total Group B	66			Theft From Building	1	0	0	
				Theft From Coin Operated Machine or Device Theft From Motor Vehicle	6	0	0	
				Theft of Motor Vehicle Parts/Accessories	1	0	0	
				All Other Larceny	91	23	17	
				Motor Vehicle Theft	4	3	0	
				Stolen Property Offenses	0	0	0	
				Crimes Against Society				
				Drug/Narcotic Violations	13	7	8	
				Drug Equipment Violations	0	0	0	
				Betting/Wagering	0	0	0	
				Operating/Promoting/Assisting Gambling	0	0	0	
				Gambling Equipment Violations	0	0	0	
				Sports Tampering	0	0	0	
				Pornography/Obscene Material	0	0	0	
				Prostitution Assisting or Promoting Prostitution	0	0	0	
				Purchasing Prostitution	0	0	0	
					1	1	1	
				weapon Law violations				
				Weapon Law Violations Animal Cruelty	0	0	0	

<sup>(\*)</sup> Offenses are counted using the FBI Units of Count for Crime

<sup>(\*\*)</sup> The 'Arrests' column shows arrests made for incidents during the selected period, regardless of arrest date. Arrest counts for the same period may change over time.

	Lewis	ton PD - I	ME0010200 - NIBRS Agency Crime Overvi	ew - 2021			
2021 Population Estimate		36,191		Offens	es (*)	Arrest	s (**)
2021 ropulation Estimate		30,131	Group A Offenses	Reported	Cleared	Adult	Juvenile
Offense Overview			Crimes Against Persons				
Offense Total		1,567	Murder and Nonnegligent Manslaughter	0	0	0	0
		•	Negligent Manslaughter	0	0	0	0
Number Cleared		636	Kidnapping/Abduction	0	0	0	0
Percent Cleared		40.59 %	Rape	24	13	4	1
Group A Crimes per 100,000		4,329.8	Sodomy	2	1	0	0
population			Sexual Assault With An Object	1	0	0	0
			Fondling	17	4	0	1
Arrest Overview			Incest	0	0	0	0
Total Arrests		1,335	Statutory Rape	0	0	0	0 2
		•	Aggravated Assault Simple Assault	54 261	43 178	32 152	11
Adult Arrests		1,254	Intimidation	101	43	34	1
Juvenile Arrests		81	Human Trafficking, Commercial Sex Acts	101	0	0	0
Unknown Age		0	Human Trafficking, Involuntary Servitude	0	0	0	0
Arrests per 100,000 population		3,688.8	Crimes Against Property				-
Arrests per 100,000 population		3,000.0	Arson	3	1	1	0
A		4.40	Bribery	0	0	0	0
Average number offenses/incident		1.10	Burglary/Breaking & Entering	81	27	21	2
Group B Arrests			Counterfeiting/Forgery	7	0	0	0
			Destruction/Damage/Vandalism of Property	257	58	27	4
Offense	Adult	Juvenile	Embezzlement	7	3	2	0
Bad Checks	0	0	Extortion/Blackmail	0	0	0	0
Curfew/Loitering/Vagrancy Violations	0	9	False Pretenses/Swindle/Confidence Game	24	8	6	0
Disorderly Conduct	61	13	Credit Card/Automated Teller Machine Fraud	26	3	0	0
Driving Under the Influence	94	0	Impersonation	4	0	0	0
Drunkenness	0		Welfare Fraud	0	0	0	0
Family Offenses (Nonviolent)			Wire Fraud	7	0	0	0
, , ,	8		Identity Theft	0	0	0	0
Liquor Law Violations	46		Hacking/Computer Invasion Robbery	15	13	9	8
Peeping Tom	0	0	Pocket-picking	1	0	0	0
Trespass of Real Property	55	1	Purse-snatching	0	0	0	0
All Other Offenses	513	13	Shoplifting	89	46	52	3
Total Group B	777		Theft From Building	67	14	12	0
			Theft From Coin Operated Machine or Device	1	1	1	0
			Theft From Motor Vehicle	126	13	7	5
			Theft of Motor Vehicle Parts/Accessories	66	6	6	0
			All Other Larceny	135	11	6	0
			Motor Vehicle Theft	36	15	8	3
			Stolen Property Offenses	5	5	7	0
			Crimes Against Society				
			Drug/Narcotic Violations	125	114	84	2
			Drug Equipment Violations	8	7	1	0
			Betting/Wagering	0	0	0	0
			Operating/Promoting/Assisting Gambling	0	0	0	0
			Gambling Equipment Violations Sports Tampering	0	0	0	0
			Pornography/Obscene Material	5	1	1	0
			Prostitution	0	0	0	0
			Assisting or Promoting Prostitution	0	0	0	0
			Purchasing Prostitution	0	0	0	0
			Weapon Law Violations	11	8	4	1
			Animal Cruelty	0	0	0	0
			Total Group A Offenses	1,567	636	477	44

<sup>(\*)</sup> Offenses are counted using the FBI Units of Count for Crime

<sup>(\*\*)</sup> The 'Arrests' column shows arrests made for incidents during the selected period, regardless of arrest date. Arrest counts for the same period may change over time.

	Limest	one PD -	- N	ME0021000 - NIBRS Agency Crime Overvi	ew - <b>2021</b>			
2021 Population Estimate		2,150			Offens	es (*)	Arrests (	**)
2021 i opulation Estimate		2,130		Group A Offenses	Reported	Cleared		Juvenile
Offense Overview				Crimes Against Persons				
Offense Total		19		Murder and Nonnegligent Manslaughter	0	0	0	
				Negligent Manslaughter	0	0	0	
Number Cleared		11	Ī	Kidnapping/Abduction	0	0	0	
Percent Cleared		57.89 %	Ī	Rape	0	0	0	
Group A Crimes per 100,000		883.7		Sodomy	0	0	0	
population				Sexual Assault With An Object	0	0	0	
				Fondling	0	0	0	
Arrest Overview				Incest	0	0	0	
Total Arrests		19		Statutory Rape	0	0	0	
				Aggravated Assault Simple Assault	1 4	1	1 4	
Adult Arrests		19		Intimidation	1	0	0	
Juvenile Arrests		0		Human Trafficking, Commercial Sex Acts	0	0	0	
Unknown Age		0		Human Trafficking, Involuntary Servitude	0	0	0	
Arrests per 100,000 population		883.7		Crimes Against Property				
/arests per 100,000 population		003.7		Arson	0	0	0	
Average number offenses/incident		4.40		Bribery	0	0	0	
Average number offenses/incident		1.19	Ī	Burglary/Breaking & Entering	2	1	0	
Group B Arrests				Counterfeiting/Forgery	0	0	0	
	A -1 -11	1		Destruction/Damage/Vandalism of Property	5	3	2	
Offense	Adult	Juvenile		Embezzlement	0	0	0	
Bad Checks	0		_	Extortion/Blackmail	0	0	0	
Curfew/Loitering/Vagrancy Violations	0	(	_	False Pretenses/Swindle/Confidence Game	1	0	0	
Disorderly Conduct	0	(	v	Credit Card/Automated Teller Machine Fraud	0	0	0	
Driving Under the Influence	1	(	Λ.	Impersonation  Welfare Fraud	0	0	0	
Drunkenness	0	(		Wire Fraud	0	0	0	
Family Offenses (Nonviolent)	0			Identity Theft	0	0	0	
Liquor Law Violations	0			Hacking/Computer Invasion	0	0	0	
·			_	Robbery	0	0	0	
Peeping Tom	0		U	Pocket-picking	0	0	0	
Trespass of Real Property	2	(	_	Purse-snatching	0	0	0	
All Other Offenses	8	(	0	Shoplifting	0	0	0	
Total Group B	11	0	ם כ	Theft From Building	0	0	0	
				Theft From Coin Operated Machine or Device	0	0	0	
				Theft From Motor Vehicle	1	0	0	
				Theft of Motor Vehicle Parts/Accessories	0	0	0	
				All Other Larceny  Motor Vehicle Theft	2	1	0	
				Stolen Property Offenses	0	10	0	
				Crimes Against Society	0	U	U	
				Drug/Narcotic Violations	0	0	0	
				Drug Equipment Violations	0	0	0	
				Betting/Wagering	0	0	0	
				Operating/Promoting/Assisting Gambling	0	0	0	
				Gambling Equipment Violations	0	0	0	
				Sports Tampering	0	0	0	
			ĺ	Pornography/Obscene Material	0	0	0	
				Prostitution	0	0	0	
				Assisting or Promoting Prostitution	0	0	0	
				Purchasing Prostitution	0	0	0	
				Weapon Law Violations	0	0	0	
				Animal Cruelty	0	0	0	
				Total Group A Offenses	19	11	8	

<sup>(\*)</sup> Offenses are counted using the FBI Units of Count for Crime

<sup>(\*\*)</sup> The 'Arrests' column shows arrests made for incidents during the selected period, regardless of arrest date. Arrest counts for the same period may change over time.

	Linco	oln PD -	M	E0100400 - NIBRS Agency Crime Overview	w - 2021			
2021 Population Estimate		4,862			Offens	es (*)	Arrests	s (**)
2021 i opulation Estimate		4,002		Group A Offenses	Reported	Cleared	Adult	Juvenile
Offense Overview				Crimes Against Persons				
Offense Total		247		Murder and Nonnegligent Manslaughter	1	1	0	0
				Negligent Manslaughter	0	0	0	0
Number Cleared		120		Kidnapping/Abduction	0	0	0	0
Percent Cleared		48.58 %		Rape	1	0	0	0
Group A Crimes per 100,000		5,080.2		Sodomy	0	0	0	0
population				Sexual Assault With An Object	0	0	0	0
				Fondling	2	0	0	0
Arrest Overview				Incest	0	0	0	0
Total Arrests		161		Statutory Rape	3	3	3	0
				Aggravated Assault Simple Assault	30	24	17	0
Adult Arrests		150		Intimidation	51	11	6	2
Juvenile Arrests		11		Human Trafficking, Commercial Sex Acts	0	0	0	0
Unknown Age		0		Human Trafficking, Involuntary Servitude	0	0	0	0
Arrests per 100,000 population		3,311.4		Crimes Against Property				
Arrests per 100,000 population		3,311.4		Arson	1	0	0	0
A				Bribery	0	0	0	0
Average number offenses/incident		1.06		Burglary/Breaking & Entering	17	4	3	0
Group B Arrests				Counterfeiting/Forgery	0	0	0	0
				Destruction/Damage/Vandalism of Property	18	8	7	2
Offense	Adult	Juvenile		Embezzlement	0	0	0	0
Bad Checks	1		0	Extortion/Blackmail	0	0	0	0
Curfew/Loitering/Vagrancy Violations	0		0	False Pretenses/Swindle/Confidence Game	1	0	0	0
Disorderly Conduct	2		0	Credit Card/Automated Teller Machine Fraud	0	0	0	0
Driving Under the Influence	9		0	Impersonation	0	0	1	0
Drunkenness	0		_	Welfare Fraud	0	0	0	0
				Wire Fraud	0	0	0	0
Family Offenses (Nonviolent)	0			Identity Theft	0	0	0	0
Liquor Law Violations	2			Hacking/Computer Invasion	0	0	0	0
Peeping Tom	0		0	Robbery Pocket-picking	0	0	0	0
Trespass of Real Property	12		0	Purse-snatching	0	0	0	0
All Other Offenses	19		0	Shoplifting	61	50	0	0
Total Group B	45			Theft From Building	0	0	0	0
Total Group B			_	Theft From Coin Operated Machine or Device	0	0	0	0
				Theft From Motor Vehicle	6	0	0	0
				Theft of Motor Vehicle Parts/Accessories	14	0	0	0
				All Other Larceny	25	7	54	3
				Motor Vehicle Theft	1	0	0	0
				Stolen Property Offenses	0	0	2	0
				Crimes Against Society				
				Drug/Narcotic Violations	10	9	11	0
				Drug Equipment Violations	1	1	1	0
				Betting/Wagering	0	0	0	0
				Operating/Promoting/Assisting Gambling	0	0	0	0
				Gambling Equipment Violations	0	0	0	0
				Sports Tampering  Pennagraphy (Obscape Material	0	0	0	0
				Pornography/Obscene Material	0	0	0	0
				Prostitution Assisting or Promoting Prostitution	0	0	0	0
				Assisting or Promoting Prostitution Purchasing Prostitution	0	0	0	0
				Weapon Law Violations	3	2	0	0
				Animal Cruelty	0	0	0	0
				Total Group A Offenses	247	120	105	7
					-17			

<sup>(\*)</sup> Offenses are counted using the FBI Units of Count for Crime

<sup>(\*\*)</sup> The 'Arrests' column shows arrests made for incidents during the selected period, regardless of arrest date. Arrest counts for the same period may change over time.

	Linco	oln SO - N	IE0080000 - NIBRS Agency Crime Overvie	w - 2021			
2021 Population Estimate		22,109		Offenses	s (*)	Arrests (	**)
2021 i opulation Estimate		22,105	Group A Offenses	Reported	Cleared	Adult .	Juvenile
Offense Overview			Crimes Against Persons				
Offense Total		419	Murder and Nonnegligent Manslaughter	0	0	0	0
			Negligent Manslaughter	2	2	0	C
Number Cleared		179	Kidnapping/Abduction	0	0	0	C
Percent Cleared		42.72 %	Rape	16	2	1	1
Group A Crimes per 100,000		1,895.2	Sodomy	1	0	0	C
population			Sexual Assault With An Object	0	0	0	C
			Fondling	11	5	4	(
Arrest Overview			Incest Statutony Pano	2	0 1	0	(
Total Arrests		334	Statutory Rape Aggravated Assault	11	9	7	
Adult Arrests		306	Simple Assault	107	66	55	
			Intimidation	37	31	13	
Juvenile Arrests		28	Human Trafficking, Commercial Sex Acts	0	0	0	C
Unknown Age		0	Human Trafficking, Involuntary Servitude	0	0	0	C
Arrests per 100,000 population		1,510.7	Crimes Against Property				
			Arson	0	0	0	C
Average number offenses/incident		1.15	Bribery	0	0	0	0
Thereage manner enemocs, moracine		1.13	Burglary/Breaking & Entering	20	7	4	6
Group B Arrests			Counterfeiting/Forgery	5	2	0	0
Offense	Adult	Juvenile	Destruction/Damage/Vandalism of Property	67	19	10	2
			Embezzlement	0	0	0	0
Bad Checks	0		Extortion/Blackmail	1	1	1	0
Curfew/Loitering/Vagrancy Violations	0	0	False Pretenses/Swindle/Confidence Game	25	3	2	0
Disorderly Conduct	2	0	Credit Card/Automated Teller Machine Fraud	6 0	1	0	C
Oriving Under the Influence	57	0	Impersonation Welfare Fraud	0	0	0	0
Drunkenness	0	0	Wire Fraud	5	0	0	
Family Offenses (Nonviolent)	3		Identity Theft	2	0	0	0
iguor Law Violations	12		Hacking/Computer Invasion	0	0	0	0
Peeping Tom	0	0	Robbery	0	0	0	0
· -			Pocket-picking	0	0	0	0
Frespass of Real Property	5	0	Purse-snatching	1	1	0	0
All Other Offenses	95		Shoplifting	0	0	0	0
Total Group B	174	11	Theft From Building	19	6	2	0
			Theft From Coin Operated Machine or Device	0	0	0	0
			Theft of Motor Vehicle	6	0	0	
			Theft of Motor Vehicle Parts/Accessories  All Other Larceny	6 21	0 2	7	(
			Motor Vehicle Theft	9	5	2	
			Stolen Property Offenses	0	0	0	
			Crimes Against Society				Ì
			Drug/Narcotic Violations	19	9	18	(
			Drug Equipment Violations	1	1	0	
			Betting/Wagering	0	0	0	C
			Operating/Promoting/Assisting Gambling	0	0	0	C
			Gambling Equipment Violations	0	0	0	C
			Sports Tampering	0	0	0	0
			Pornography/Obscene Material	11	2	2	C
			Prostitution	0	0	0	C
			Assisting or Promoting Prostitution	0	0	0	C
			Purchasing Prostitution	0	0	0	0
			Weapon Law Violations	0	4	0	0
			Animal Cruelty			132	0 <b>17</b>
			Total Group A Offenses	419	179	132	1/

<sup>(\*)</sup> Offenses are counted using the FBI Units of Count for Crime

<sup>(\*\*)</sup> The 'Arrests' column shows arrests made for incidents during the selected period, regardless of arrest date. Arrest counts for the same period may change over time.

	Lisbo	n PD - N	ΛI	E0010500 - NIBRS Agency Crime Overviev	v - 2021			
2021 Population Estimate		9,057			Offens	es (*)	Arrests	(**)
2021 Population Estimate		3,037		Group A Offenses	Reported	Cleared	Adult	Juvenile
Offense Overview				Crimes Against Persons				
Offense Total		184		Murder and Nonnegligent Manslaughter	0	0	0	
				Negligent Manslaughter	0	0	0	
Number Cleared		52		Kidnapping/Abduction	0	0	0	
Percent Cleared		28.26 %		Rape	1	0	0	
Group A Crimes per 100,000		2,031.6		Sodomy	0	0	0	
population				Sexual Assault With An Object	0	0	0	
				Fondling	2	0	0	
Arrest Overview				Incest	0	0	0	
Total Arrests		115		Statutory Rape	3	0	0	
				Aggravated Assault Simple Assault	54	19	3 12	
Adult Arrests		101		Intimidation	11	6	2	
Juvenile Arrests		14		Human Trafficking, Commercial Sex Acts	0	0	0	
Unknown Age		0		Human Trafficking, Involuntary Servitude	0	0	0	
Arrests per 100,000 population		1,269.7		Crimes Against Property				
Arrests per 100,000 population		1,205.7		Arson	0	0	0	
A		4.00		Bribery	0	0	0	
Average number offenses/incident		1.09		Burglary/Breaking & Entering	7	2	1	
Group B Arrests				Counterfeiting/Forgery	2	1	1	
				Destruction/Damage/Vandalism of Property	32	8	2	
Offense	Adult	Juvenile		Embezzlement	0	0	0	
Bad Checks	0		_	Extortion/Blackmail	0	0	0	
Curfew/Loitering/Vagrancy Violations	0	(	_	False Pretenses/Swindle/Confidence Game	9	1	1	
Disorderly Conduct	4	(	U	Credit Card/Automated Teller Machine Fraud	1	0	0	
Oriving Under the Influence	18	(	Λ	Impersonation Welfare Fraud	0	0	0	
Drunkenness	0	(		Wire Fraud	0	0	0	
Family Offenses (Nonviolent)	0			Identity Theft	0	0	0	
Liquor Law Violations				Hacking/Computer Invasion	0	0	0	
•	1		ŭ	Robbery	0	0	0	
Peeping Tom	0		U	Pocket-picking	0	0	0	
Trespass of Real Property	0		0	Purse-snatching	0	0	0	
All Other Offenses	51		3	Shoplifting	0	0	0	
Total Group B	74	3	3	Theft From Building	0	0	0	
				Theft From Coin Operated Machine or Device	0	0	0	
				Theft From Motor Vehicle	5	0	0	
				Theft of Motor Vehicle Parts/Accessories	0	0	0	
				All Other Larceny	42	3	2	
				Motor Vehicle Theft Stolen Property Offenses	0	1	0	
				Crimes Against Society	U	U	U	
				Drug/Narcotic Violations	5	4	3	
				Drug Equipment Violations	2	2	0	
				Betting/Wagering	0	0	0	
				Operating/Promoting/Assisting Gambling	0	0	0	
				Gambling Equipment Violations	0	0	0	
				Sports Tampering	0	0	0	
				Pornography/Obscene Material	0	0	0	
				Prostitution	0	0	0	
				Assisting or Promoting Prostitution	0	0	0	
				Purchasing Prostitution	0	0	0	
				Weapon Law Violations	2	1	0	
				Animal Cruelty	0	0	0	_
				Total Group A Offenses	184	52	27	1

<sup>(\*)</sup> Offenses are counted using the FBI Units of Count for Crime

<sup>(\*\*)</sup> The 'Arrests' column shows arrests made for incidents during the selected period, regardless of arrest date. Arrest counts for the same period may change over time.

2021 Population Estimate		3,178			Offens	ses (*)	Arrest	s (**)
2021 Population Estimate		3,176		Group A Offenses	Reported	Cleared	Adult	Juvenile
Offense Overview				Crimes Against Persons				
Offense Total		77		Murder and Nonnegligent Manslaughter	0	0	0	
				Negligent Manslaughter	0		0	
Number Cleared		32		Kidnapping/Abduction	1	0	0	
Percent Cleared		41.56 %		Rape	0	0	0	
Group A Crimes per 100,000		2,422.9		Sodomy	0	0	0	
population		•		Sexual Assault With An Object	0	0	0	
				Fondling	1	0	0	
Arrest Overview				Incest	0		0	
		F.C		Statutory Rape	0		0	
Total Arrests		56		Aggravated Assault	2		1	
Adult Arrests		55		Simple Assault	13	11	11	
Juvenile Arrests		1		Intimidation	9		6	
Unknown Age		0		Human Trafficking, Commercial Sex Acts	0		0	
_				Human Trafficking, Involuntary Servitude  Crimes Against Property	U	U	U	
Arrests per 100,000 population		1,762.1		•			0	
				Arson Bribery	0		0	
Average number offenses/incident		1.03		Burglary/Breaking & Entering	3		0	
1				Counterfeiting/Forgery	1		0	
Group B Arrests				Destruction/Damage/Vandalism of Property	18		2	
Offense	Adult	Juvenile		Embezzlement	0	0	0	
Bad Checks	0			Extortion/Blackmail	0	0	0	
Curfew/Loitering/Vagrancy Violations	0			False Pretenses/Swindle/Confidence Game	4	1	1	
Disorderly Conduct	3			Credit Card/Automated Teller Machine Fraud	0	0	0	
·			U	Impersonation	1	0	0	
Oriving Under the Influence	8		0	Welfare Fraud	0	0	0	
Orunkenness	0		0	Wire Fraud	0	0	0	
amily Offenses (Nonviolent)	1			Identity Theft	0	0	0	
iquor Law Violations	0		0	Hacking/Computer Invasion	0	0	0	
Peeping Tom	0		0	Robbery	0	0	0	
Frespass of Real Property	0		$\sim$	Pocket-picking	0	0	0	
All Other Offenses			÷	Purse-snatching	0	0	0	
	13			Shoplifting	0		0	
Fotal Group B	25		-	Theft From Building	0	0	0	
				Theft From Coin Operated Machine or Device	0		0	
				Theft From Motor Vehicle Theft of Motor Vehicle Parts/Accessories	1		0	
				All Other Larceny	14	4	3	
				Motor Vehicle Theft	5		1	
				Stolen Property Offenses	0		0	
				Crimes Against Society	ĭ		Ĭ	
				Drug/Narcotic Violations	3	3	4	
				Drug Equipment Violations	0		0	
				Betting/Wagering	0		0	
				Operating/Promoting/Assisting Gambling	0		0	
				Gambling Equipment Violations	0		0	
				Sports Tampering	0	0	0	
				Pornography/Obscene Material	0	0	0	
				Prostitution	0	0	0	
				Assisting or Promoting Prostitution	0	0	0	
				Purchasing Prostitution	0	0	0	
				Weapon Law Violations	0		0	
				Animal Cruelty	1		1	
				Total Group A Offenses	77	32	30	

<sup>(\*)</sup> Offenses are counted using the FBI Units of Count for Crime

<sup>(\*\*)</sup> The 'Arrests' column shows arrests made for incidents during the selected period, regardless of arrest date. Arrest counts for the same period may change over time.

	Mach	ias PD -	· [V	1E0150300 - NIBRS Agency Crime Overvie	w - 2021			
2021 Population Estimate		1,811			Offense	es (*)	Arrests (*	*)
		_,		Group A Offenses	Reported	Cleared	Adult J	uvenile
Offense Overview				Crimes Against Persons				
Offense Total		9		Murder and Nonnegligent Manslaughter	0	0	0	
Number Cleared		1		Negligent Manslaughter	0	0	0	
				Kidnapping/Abduction	0	0	0	
Percent Cleared		11.11 %		Rape	0	0	0	
Group A Crimes per 100,000		497.0		Sodomy	1	0	0	
population				Sexual Assault With An Object	0	0	0	
				Fondling Incest	0	0	0	
Arrest Overview				Statutory Rape	0	0	0	
Total Arrests		6		Aggravated Assault	0	0	0	
Adult Arrests		6		Simple Assault	5	0	0	
				Intimidation	0	0	0	
Juvenile Arrests		0		Human Trafficking, Commercial Sex Acts	0	0	0	
Unknown Age		0		Human Trafficking, Involuntary Servitude	0	0	0	
Arrests per 100,000 population		331.3		Crimes Against Property				
				Arson	0	0	0	
Average number offenses/incident		1.13		Bribery	0	0	0	
		2.25		Burglary/Breaking & Entering	0	0	0	
Group B Arrests				Counterfeiting/Forgery	0	0	0	
Offense	Adult	Juvenile		Destruction/Damage/Vandalism of Property	0	0	0	
		Javenne		Embezzlement	0	0	0	
Bad Checks	0			Extortion/Blackmail	0	0	0	
Curfew/Loitering/Vagrancy Violations	0		_	False Pretenses/Swindle/Confidence Game Credit Card/Automated Teller Machine Fraud	0	0	0	
Disorderly Conduct	0		0	Impersonation	0	0	0	
Driving Under the Influence	2		0	Welfare Fraud	0	0	0	
Drunkenness	0		0	Wire Fraud	0	0	0	
Family Offenses (Nonviolent)	0			Identity Theft	0	0	0	
Liquor Law Violations	0			Hacking/Computer Invasion	0	0	0	
Peeping Tom	0		0	Robbery	0	0	0	
Trespass of Real Property			_	Pocket-picking	0	0	0	
. , ,	0		0	Purse-snatching	0	0	0	
All Other Offenses	3			Shoplifting	1	1	1	
Total Group B	5		0	Theft From Building	0	0	0	
				Theft From Coin Operated Machine or Device	0	0	0	
				Theft From Motor Vehicle	1	0	0	
				Theft of Motor Vehicle Parts/Accessories All Other Larceny	0	0	0	
				Motor Vehicle Theft	0	0	0	
				Stolen Property Offenses	0	0	0	
				Crimes Against Society				
				Drug/Narcotic Violations	0	0	0	
				Drug Equipment Violations	0	0	0	
				Betting/Wagering	0	0	0	
				Operating/Promoting/Assisting Gambling	0	0	0	
				Gambling Equipment Violations	0	0	0	
				Sports Tampering	0	0	0	
				Pornography/Obscene Material	0	0	0	
				Prostitution	0	0	0	
				Assisting or Promoting Prostitution	0	0	0	
				Purchasing Prostitution	0	0	0	
				Weapon Law Violations	0	0	0	
				Animal Cruelty	0	0	0	
				Total Group A Offenses	9	1	1	

<sup>(\*)</sup> Offenses are counted using the FBI Units of Count for Crime

<sup>(\*\*)</sup> The 'Arrests' column shows arrests made for incidents during the selected period, regardless of arrest date. Arrest counts for the same period may change over time.

2021 Demulation Fatimes		2 000			Offens	ses (*)	Arrest	ts (**)
2021 Population Estimate		3,686		Group A Offenses	Reported	Cleared	Adult	Juvenile
Offense Overview				Crimes Against Persons	перопеч	Cicarca	Addit	Javernie
Offense Total		119		Murder and Nonnegligent Manslaughter	0	0	0	
				Negligent Manslaughter	0	0	0	
Number Cleared		88		Kidnapping/Abduction	0	0	0	
Percent Cleared		73.95 %		Rape	1	0	0	
Group A Crimes per 100,000		3,228.4		Sodomy	0	0	0	
population				Sexual Assault With An Object	0	0	0	
				Fondling	0	0	0	
Arrest Overview				Incest	0	0	0	
Total Arrests		81		Statutory Rape	0	0	0	
				Aggravated Assault Simple Assault	18	18	2 8	
Adult Arrests		74		Intimidation	8	5	1	
Juvenile Arrests		7		Human Trafficking, Commercial Sex Acts	0	0	0	
Unknown Age		0		Human Trafficking, Involuntary Servitude	0	0	0	
Arrests per 100,000 population		2,197.5		Crimes Against Property				
7 ii. 25t5 pc. 100/000 population		2,137.13		Arson	0	0	0	
Average number offenses/incident		1.05		Bribery	0	0	0	
Average number offenses/incident		1.05		Burglary/Breaking & Entering	5	2	1	
Group B Arrests				Counterfeiting/Forgery	1	1	0	
	A -1 -11	1		Destruction/Damage/Vandalism of Property	9	3	0	
Offense	Adult	Juvenile		Embezzlement	0	0	0	
Bad Checks	1			Extortion/Blackmail	0	0	0	
Curfew/Loitering/Vagrancy Violations	0			False Pretenses/Swindle/Confidence Game	3	3	1	
Disorderly Conduct	2		_	Credit Card/Automated Teller Machine Fraud	0	0	0	
Driving Under the Influence	4		Λ	Impersonation	1	1	1	
Drunkenness	0		_	Welfare Fraud Wire Fraud	1	0	0	
amily Offenses (Nonviolent)	0			Identity Theft	3	1	0	
iquor Law Violations				Hacking/Computer Invasion	0	0	0	
	0		_	Robbery	0	0	0	
Peeping Tom	0		U	Pocket-picking	0	0	0	
respass of Real Property	4		$\sim$	Purse-snatching	0	0	0	
All Other Offenses	19		0	Shoplifting	30	29	17	
Total Group B	30		2	Theft From Building	15	10	1	
				Theft From Coin Operated Machine or Device	0	0	0	
				Theft From Motor Vehicle	4	1	1	
				Theft of Motor Vehicle Parts/Accessories	2		0	
				All Other Larceny	8		7	
				Motor Vehicle Theft Stolen Property Offenses	0		0	
				Crimes Against Society	U	U	U	
				Drug/Narcotic Violations	4	4	2	
				Drug Equipment Violations	0		0	
				Betting/Wagering	0		0	
				Operating/Promoting/Assisting Gambling	0		0	
				Gambling Equipment Violations	0		0	
				Sports Tampering	0	0	0	
				Pornography/Obscene Material	0	0	0	
				Prostitution	0	0	0	
				Assisting or Promoting Prostitution	0		0	
				Purchasing Prostitution	0		0	
				Weapon Law Violations	2		1	
				Animal Cruelty	0	0	0	

<sup>(\*)</sup> Offenses are counted using the FBI Units of Count for Crime

<sup>(\*\*)</sup> The 'Arrests' column shows arrests made for incidents during the selected period, regardless of arrest date. Arrest counts for the same period may change over time.

2021 Population Estimate		N/A		Offens	ses (*)	Arrest	.s (**)
2021 Population Estimate		IV/A	Group A Offenses	Reported	Cleared	Adult	Juvenile
Offense Overview			Crimes Against Persons				
Offense Total		399	Murder and Nonnegligent Manslaughter	0	0	0	
			Negligent Manslaughter	0		0	
Number Cleared		251	Kidnapping/Abduction	0	0	0	
Percent Cleared		62.91 %	Rape	0	0	0	
Group A Crimes per 100,000		N/A	Sodomy	0	0	0	
population			Sexual Assault With An Object	0	0	0	
			Fondling	0	0	0	
Arrest Overview			Incest	0		0	
		244	Statutory Rape	0		0	
Total Arrests		311	Aggravated Assault	0		0	
Adult Arrests		311	Simple Assault	0		0	
Juvenile Arrests		0	Intimidation	0		0	
Unknown Age		0	Human Trafficking, Commercial Sex Acts	0		0	
_			Human Trafficking, Involuntary Servitude  Crimes Against Property	U	U	U	
Arrests per 100,000 population		N/A		0		0	
			Arson Bribery	0		0	
Average number offenses/incident		1.03	Burglary/Breaking & Entering	0		0	
			Counterfeiting/Forgery	0		0	
Group B Arrests			Destruction/Damage/Vandalism of Property	0		0	
Offense	Adult	Juvenile	Embezzlement	0		0	
ad Checks	0	(	Extortion/Blackmail	0		0	
urfew/Loitering/Vagrancy Violations	0		False Pretenses/Swindle/Confidence Game	0	0	0	
isorderly Conduct	0		Credit Card/Automated Tellor Machine Fraud	0	0	0	
			Impersonation	0	0	0	
riving Under the Influence	0	(	Welfare Fraud	0	0	0	
runkenness	0	(	Wire Fraud	0	0	0	
amily Offenses (Nonviolent)	0		Identity Theft	0	0	0	
quor Law Violations	0	(	Hacking/Computer Invasion	0		0	
eeping Tom	0	(		0		0	
respass of Real Property	0	(	Pocket-picking	0		0	
II Other Offenses	13	(	Purse-snatching	0		0	
			5.10pt6	0		0	
Total Group B	13	(	Theft From Building	0		0	
			Theft From Coin Operated Machine or Device Theft From Motor Vehicle	0		0	
			Theft of Motor Vehicle Parts/Accessories	0		0	
			All Other Larceny	2		0	
			Motor Vehicle Theft	0		0	
			Stolen Property Offenses	0		2	
			Crimes Against Society				
			Drug/Narcotic Violations	387	241	296	
			Drug Equipment Violations	0		0	
			Betting/Wagering	0		0	
			Operating/Promoting/Assisting Gambling	0	0	0	
			Gambling Equipment Violations	0	0	0	
			Sports Tampering	0	0	0	
			Pornography/Obscene Material	0	0	0	
			Prostitution	0	0	0	
			Assisting or Promoting Prostitution	0		0	
			Purchasing Prostitution	0		0	
			Weapon Law Violations	10	10	0	
			Animal Cruelty	0	0	0	

<sup>(\*)</sup> Offenses are counted using the FBI Units of Count for Crime

<sup>(\*\*)</sup> The 'Arrests' column shows arrests made for incidents during the selected period, regardless of arrest date. Arrest counts for the same period may change over time.

	Maine Sta	ate Poli	ce	- MEMSP0000 - NIBRS Agency Crime Ove	erview - 20	21		
2021 Population Estimate		N/A			Offens	ses (*)	Arrests	; (**)
2021 i opulation Estimate		.,,,,		Group A Offenses	Reported	Cleared	Adult	Juvenile
Offense Overview				Crimes Against Persons				
Offense Total		3,020		Murder and Nonnegligent Manslaughter	12	12	11	(
Number Cleared		•		Negligent Manslaughter	0	0	0	
		1,818		Kidnapping/Abduction	0	0	0	(
Percent Cleared		60.20 %		Rape	50		12	
Group A Crimes per 100,000		N/A		Sodomy	6		0	(
population				Sexual Assault With An Object	0		0	
				Fondling	85 1		5	
Arrest Overview				Incest Statutory Rape	5		3	
Total Arrests		2,166		Aggravated Assault	53		39	
		•		Simple Assault	463	421	220	1
Adult Arrests		2,117		Intimidation	448		70	
Juvenile Arrests		49		Human Trafficking, Commercial Sex Acts	0		0	
Unknown Age		0		Human Trafficking, Involuntary Servitude	0	0	0	
Arrests per 100,000 population		N/A		Crimes Against Property				
		,		Arson	0	0	0	
Average number offenses/incident		1.13		Bribery	0	0	0	(
Average number offenses/incluent		1.13		Burglary/Breaking & Entering	154	44	30	
Group B Arrests				Counterfeiting/Forgery	18	12	7	
·	A duit	luuonila		Destruction/Damage/Vandalism of Property	345	156	47	4
Offense	Adult	Juvenile		Embezzlement	2		0	
Bad Checks	0			Extortion/Blackmail	0		0	(
Curfew/Loitering/Vagrancy Violations	0		•	False Pretenses/Swindle/Confidence Game	68		13	(
Disorderly Conduct	35		0	Credit Card/Automated Teller Machine Fraud	18		0	(
Driving Under the Influence	530		4	Impersonation Welfare Fraud	18		3	(
Drunkenness	0		0	Wire Fraud	13		0	(
Family Offenses (Nonviolent)	7			Identity Theft	0		0	(
Liquor Law Violations				Hacking/Computer Invasion	0		0	
•	14		_	Robbery	3		1	
Peeping Tom	0		0	Pocket-picking	0		0	(
Trespass of Real Property	16			Purse-snatching	0	0	0	(
All Other Offenses	539		2	Shoplifting	18	13	1	(
Total Group B	1,141		9	Theft From Building	7	4	1	(
				Theft From Coin Operated Machine or Device	0	0	0	(
				Theft From Motor Vehicle	39		1	
				Theft of Motor Vehicle Parts/Accessories	77		0	(
				All Other Larceny	565		130	
				Motor Vehicle Theft	97		18	
				Stolen Property Offenses Crimes Against Society	25	22	29	:
					200	276	204	
				Drug/Narcotic Violations	298		294	3
				Drug Equipment Violations Betting/Wagering	32		13	(
				Operating/Promoting/Assisting Gambling	0		0	
				Gambling Equipment Violations	0		0	
				Sports Tampering	0		0	(
				Pornography/Obscene Material	45		6	
				Prostitution	0		0	(
				Assisting or Promoting Prostitution	1	0	0	(
				Purchasing Prostitution	0	0	0	(
				Weapon Law Violations	52	40	21	(
				Animal Cruelty	1		1	(
				Total Group A Offenses	3,020	1,818	976	40

<sup>(\*)</sup> Offenses are counted using the FBI Units of Count for Crime

<sup>(\*\*)</sup> The 'Arrests' column shows arrests made for incidents during the selected period, regardless of arrest date. Arrest counts for the same period may change over time.

2021 Population Estimate		2,977			Offens	es (*)	Arrest	s (**)
2021 Population Estimate		2,977		Group A Offenses	Reported	Cleared	Adult	Juvenile
Offense Overview				Crimes Against Persons				
Offense Total		58		Murder and Nonnegligent Manslaughter	0	0	0	
				Negligent Manslaughter	0	0	0	
Number Cleared		16		Kidnapping/Abduction	0	0	0	
Percent Cleared		27.59 %		Rape	2	1	0	
Group A Crimes per 100,000		1,948.3		Sodomy	0	0	0	
population				Sexual Assault With An Object	0	0	0	
				Fondling	2	0	0	
Arrest Overview				Incest	0	0	0	
Total Arrests		44		Statutory Rape Aggravated Assault	0	0	0	
				Simple Assault	6	3	4	
Adult Arrests		42		Intimidation	11	3	3	
Juvenile Arrests		2		Human Trafficking, Commercial Sex Acts	0	0	0	
Unknown Age		0		Human Trafficking, Involuntary Servitude	0	0	0	
Arrests per 100,000 population		1,478.0		Crimes Against Property				
				Arson	0	0	0	
Average number offenses/incident		1.09		Bribery	0	0	0	
, werage names on energy, metaent		1.03		Burglary/Breaking & Entering	6	1	0	
Group B Arrests				Counterfeiting/Forgery	0	0	0	
Offense	Adult	Juvenile		Destruction/Damage/Vandalism of Property	8	2	1	
				Embezzlement	0	0	0	
ad Checks	0			Extortion/Blackmail	0	0	0	
urfew/Loitering/Vagrancy Violations	0			False Pretenses/Swindle/Confidence Game	2	1	0	
isorderly Conduct	0		v	Credit Card/Automated Teller Machine Fraud Impersonation	0	0	0	
riving Under the Influence	9		$^{\circ}$	Welfare Fraud	0	0	0	
Orunkenness	0		_	Wire Fraud	0	0	0	
amily Offenses (Nonviolent)	0			Identity Theft	0	0	0	
iquor Law Violations	0			Hacking/Computer Invasion	0	0	0	
Peeping Tom	0		-	Robbery	0	0	0	
respass of Real Property			Ŭ	Pocket-picking	0	0	0	
· · · · ·	3		-	Purse-snatching	0	0	0	
III Other Offenses	17			Shoplifting	0	0	0	
otal Group B	29		-	Theft From Building	0	0	0	
				Theft From Coin Operated Machine or Device	0	0	0	
				Theft From Motor Vehicle	0	0	0	
				Theft of Motor Vehicle Parts/Accessories	10	0	0	
				All Other Larceny  Motor Vehicle Theft	10	0	0	
				Stolen Property Offenses	0	0	0	
				Crimes Against Society		Ü		
				Drug/Narcotic Violations	5	4	4	
				Drug Equipment Violations	4	1	0	
				Betting/Wagering	0	0	0	
				Operating/Promoting/Assisting Gambling	0	0	0	
				Gambling Equipment Violations	0	0	0	
				Sports Tampering	0	0	0	
				Pornography/Obscene Material	1	0	0	
				Prostitution	0	0	0	
				Assisting or Promoting Prostitution	0	0	0	
				Purchasing Prostitution	0	0	0	
				Weapon Law Violations	0	0	0	
				Animal Cruelty Total Group A Offenses	58	0 <b>16</b>	0 <b>13</b>	

<sup>(\*)</sup> Offenses are counted using the FBI Units of Count for Crime

<sup>(\*\*)</sup> The 'Arrests' column shows arrests made for incidents during the selected period, regardless of arrest date. Arrest counts for the same period may change over time.

	Mex	ico PD -	M	E0090300 - NIBRS Agency Crime Overview	v - 2021			
2021 Population Estimate		2,631			Offens	es (*)	Arrests	(**)
2021 Population Estimate		2,031		Group A Offenses	Reported	Cleared	Adult	Juvenile
Offense Overview				Crimes Against Persons				
Offense Total		247		Murder and Nonnegligent Manslaughter	0	0	0	0
				Negligent Manslaughter	0	0	0	0
Number Cleared		30		Kidnapping/Abduction	0	0	0	0
Percent Cleared		12.15 %		Rape	2	0	0	0
Group A Crimes per 100,000		9,388.1		Sodomy	0	0	0	0
population				Sexual Assault With An Object	0	0	0	0
				Fondling	4	0	0	0
Arrest Overview				Incest	0	0	0	0
Total Arrests		50		Statutory Rape	3	3	2	0
				Aggravated Assault Simple Assault	19	4	7	0
Adult Arrests		50		Intimidation	71	12	3	0
Juvenile Arrests		0		Human Trafficking, Commercial Sex Acts	0	0	0	0
Unknown Age		0		Human Trafficking, Involuntary Servitude	0	0	0	0
Arrests per 100,000 population		1,900.4		Crimes Against Property				
/iirests per 100,000 population		1,500.1		Arson	0	0	0	0
Average number offenses lineident		4.02		Bribery	0	0	0	0
Average number offenses/incident		1.02		Burglary/Breaking & Entering	12	1	0	0
Group B Arrests				Counterfeiting/Forgery	0	0	0	0
				Destruction/Damage/Vandalism of Property	31	1	1	0
Offense	Adult	Juvenile		Embezzlement	0	0	0	0
Bad Checks	0		_	Extortion/Blackmail	0	0	0	0
Curfew/Loitering/Vagrancy Violations	0		0	False Pretenses/Swindle/Confidence Game	29	0	0	0
Disorderly Conduct	8		0	Credit Card/Automated Teller Machine Fraud	0	0	0	0
Driving Under the Influence	7		0	Impersonation Welfare Fraud	0	0	1	0
Drunkenness	0		0	Wire Fraud	0	0	0	0
Family Offenses (Nonviolent)	0			Identity Theft	0	0	0	0
Liquor Law Violations	0			Hacking/Computer Invasion	0	0	0	0
			0	Robbery	0	0	0	0
Peeping Tom	0		_	Pocket-picking	0	0	0	0
Trespass of Real Property	1		0	Purse-snatching	0	0	0	0
All Other Offenses	12		0	Shoplifting	7	2	0	0
Total Group B	28		0	Theft From Building	1	0	0	0
				Theft From Coin Operated Machine or Device	0	0	0	0
				Theft From Motor Vehicle	4	0	0	0
				Theft of Motor Vehicle Parts/Accessories	0	0	0	0
				All Other Larceny Motor Vehicle Theft	57	3	0	0
				Stolen Property Offenses	0	0	0	0
				Crimes Against Society	J	U	U	
				Drug/Narcotic Violations	4	4	4	0
				Drug Equipment Violations	0	0	0	0
				Betting/Wagering	0	0	0	0
				Operating/Promoting/Assisting Gambling	0	0	0	0
				Gambling Equipment Violations	0	0	0	0
				Sports Tampering	0	0	0	0
				Pornography/Obscene Material	0	0	0	0
				Prostitution	0	0	0	0
				Assisting or Promoting Prostitution	0	0	0	0
				Purchasing Prostitution	0	0	0	0
				Weapon Law Violations	1	0	0	0
				Animal Cruelty  Total Group A Offensor	0	0	0	0
				Total Group A Offenses	247	30	22	0

<sup>(\*)</sup> Offenses are counted using the FBI Units of Count for Crime

<sup>(\*\*)</sup> The 'Arrests' column shows arrests made for incidents during the selected period, regardless of arrest date. Arrest counts for the same period may change over time.

2024 Danielskian Fellingto		4 200			Offens	es (*)	Arrest	rs (**)
2021 Population Estimate		1,296	Gro	oup A Offenses	Reported	Cleared	Adult	Juvenile
Offense Overview				mes Against Persons	перопеч	Cicarca	Addit	Javernie
Offense Total		0		irder and Nonnegligent Manslaughter	0	0	0	
				gligent Manslaughter	0	0	0	
Number Cleared		0		napping/Abduction	0	0	0	
Percent Cleared		0.00 %	Rap	oe .	0	0	0	
Group A Crimes per 100,000		0.0	Sod	domy	0	0	0	
population				rual Assault With An Object	0	0	0	
				ndling	0	0	0	
Arrest Overview			Ince		0	0	0	
Total Arrests		0		tutory Rape	0	0	0	
				gravated Assault	0	0	0	
Adult Arrests		0		nple Assault imidation	0	0	0	
Juvenile Arrests		0		man Trafficking, Commercial Sex Acts	0	0	0	
Unknown Age		0		man Trafficking, Involuntary Servitude	0	0	0	
Arrests per 100,000 population		0.0		mes Against Property			J	
Arrests per 100,000 population		0.0	Arso	• •	0	0	0	
				bery	0	0	0	
Average number offenses/incident		0.00		rglary/Breaking & Entering	0	0	0	
Group B Arrests				unterfeiting/Forgery	0	0	0	
				struction/Damage/Vandalism of Property	0	0	0	
Offense	Adult	Juvenile	Eml	bezzlement	0	0	0	
ad Checks	0	(	0 Exto	ortion/Blackmail	0	0	0	
urfew/Loitering/Vagrancy Violations	0		0 Fals	se Pretenses/Swindle/Confidence Game	0	0	0	
isorderly Conduct	0		0 Cre	edit Card/Automated Teller Machine Fraud	0	0	0	
Priving Under the Influence	0		Λ — .	personation	0	0	0	
Orunkenness	-		_ we	elfare Fraud	0	0	0	
	0			re Fraud	0	0	0	
amily Offenses (Nonviolent)	0			ntity Theft	0	0	0	
iquor Law Violations	0	(	-	cking/Computer Invasion	0	0	0	
eeping Tom	0	(	υ —	bbery	0	0	0	
respass of Real Property	0			cket-picking rse-snatching	0	0	0	
Ill Other Offenses	0			pplifting	0	0	0	
Total Group B	0			eft From Building	0	0	0	
otal Gloup B			_	eft From Coin Operated Machine or Device	0	0	0	
				eft From Motor Vehicle	0	0	0	
			The	eft of Motor Vehicle Parts/Accessories	0	0	0	
				Other Larceny	0	0	0	
			Mo	otor Vehicle Theft	0	0	0	
			Stol	len Property Offenses	0	0	0	
			Crin	mes Against Society				
			Dru	ug/Narcotic Violations	0	0	0	
			Dru	ug Equipment Violations	0	0	0	
				ting/Wagering	0	0	0	
				erating/Promoting/Assisting Gambling	0	0	0	
				mbling Equipment Violations	0	0	0	
			-	orts Tampering	0	0	0	
				rnography/Obscene Material	0	0	0	
				ostitution	0	0	0	
				sisting or Promoting Prostitution rchasing Prostitution	0	0	0	
				eapon Law Violations	0	0	0	
				imal Cruelty	0	0	0	
			71111	iniai Cracity	U	J	U	

<sup>(\*)</sup> Offenses are counted using the FBI Units of Count for Crime

<sup>(\*\*)</sup> The 'Arrests' column shows arrests made for incidents during the selected period, regardless of arrest date. Arrest counts for the same period may change over time.

	Mil	o PD - N	1E	0110200 - NIBRS Agency Crime Overview	- 2021			
2021 Population Estimate		2,311			Offens	es (*)	Arrests	s (**)
		_,		Group A Offenses	Reported	Cleared	Adult	Juvenile
Offense Overview				Crimes Against Persons				
Offense Total		98		Murder and Nonnegligent Manslaughter	0	0	0	0
Number Cleared		33		Negligent Manslaughter	1	0	0	0
				Kidnapping/Abduction	0	0	0	0
Percent Cleared		33.67 %		Rape	0	0	0	0
Group A Crimes per 100,000		4,240.6		Sodomy	0	0	0	0
population				Sexual Assault With An Object	0	0	0	0
				Fondling	0	0	0	0
Arrest Overview				Incest Statutory Rape	0	0	0	0
Total Arrests		39		Aggravated Assault	1	1	0	0
Adult Arrests		35		Simple Assault	18	13	7	4
				Intimidation	15	3	3	0
Juvenile Arrests		4		Human Trafficking, Commercial Sex Acts	0	0	0	0
Unknown Age		0		Human Trafficking, Involuntary Servitude	0	0	0	0
Arrests per 100,000 population		1,687.6		Crimes Against Property				
				Arson	0	0	0	0
Average number offenses/incident		1.08		Bribery	0	0	0	0
. Werage manuser emenses, moraeme		1.00		Burglary/Breaking & Entering	12	2	2	0
Group B Arrests				Counterfeiting/Forgery	0	0	0	0
Offense	Adult	Juvenile		Destruction/Damage/Vandalism of Property	15	3	2	0
			_	Embezzlement	0	0	0	0
Bad Checks	0			Extortion/Blackmail	0	0	0	0
Curfew/Loitering/Vagrancy Violations	0		ŭ	False Pretenses/Swindle/Confidence Game	0	0	0	0
Disorderly Conduct	3		0	Credit Card/Automated Teller Machine Fraud Impersonation	0	0	0	0
Driving Under the Influence	4		0	Welfare Fraud	0	0	0	0
Drunkenness	0		0	Wire Fraud	0	0	0	0
Family Offenses (Nonviolent)	1		0	Identity Theft	0	0	0	0
Liquor Law Violations	0		0	Hacking/Computer Invasion	0	0	0	0
Peeping Tom	0		0	Robbery	0	0	0	0
Trespass of Real Property	0		_	Pocket-picking	0	0	0	0
			0	Purse-snatching	0	0	0	0
All Other Offenses	4			Shoplifting	4	2	0	0
Total Group B	12		0	Theft From Building	2	0	0	0
				Theft From Coin Operated Machine or Device	0	0	0	0
				Theft From Motor Vehicle Theft of Motor Vehicle Parts/Accessories	5	0	0	0
				All Other Larceny	14	3	2	0
				Motor Vehicle Theft	1	1	1	0
				Stolen Property Offenses	0	0	0	0
				Crimes Against Society				
				Drug/Narcotic Violations	6	4	5	0
				Drug Equipment Violations	0	0	0	0
				Betting/Wagering	0	0	0	0
				Operating/Promoting/Assisting Gambling	0	0	0	0
				Gambling Equipment Violations	0	0	0	0
				Sports Tampering	0	0	0	0
				Pornography/Obscene Material	0	0	0	0
				Prostitution	0	0	0	0
				Assisting or Promoting Prostitution	0	0	0	0
				Purchasing Prostitution Weapon Law Violations	0	0	0	0
				Animal Cruelty	0	0	0	0
				Total Group A Offenses	98	33	23	4
				. July a Officiaco	36	33	23	

<sup>(\*)</sup> Offenses are counted using the FBI Units of Count for Crime

<sup>(\*\*)</sup> The 'Arrests' column shows arrests made for incidents during the selected period, regardless of arrest date. Arrest counts for the same period may change over time.

	Monmo	outh PD -	- 1	ME0060600 - NIBRS Agency Crime Overvi	ew - 2021			
2021 Population Estimate		4,178			Offens	es (*)	Arrests (*	**)
2021 i opulation Estimate		4,170	G	Group A Offenses	Reported	Cleared		uvenile
Offense Overview			c	Crimes Against Persons				
Offense Total		46	N	Murder and Nonnegligent Manslaughter	0	0	0	
				Negligent Manslaughter	0	0	0	
Number Cleared		19	K	(idnapping/Abduction	0	0	0	
Percent Cleared		41.30 %		Rape	2	1	0	
Group A Crimes per 100,000		1,101.0		Sodomy	0	0	0	
population				Sexual Assault With An Object	0	0	0	
				ondling	0	0	0	
Arrest Overview				ncest	0	0	0	
Total Arrests		62		Statutory Rape Aggravated Assault	0	0	1	
				Simple Assault	4	4	3	
Adult Arrests		59		ntimidation	5	3	1	
Juvenile Arrests		3		Human Trafficking, Commercial Sex Acts	0	0	0	
Unknown Age		0		Human Trafficking, Involuntary Servitude	0	0	0	
Arrests per 100,000 population		1,484.0		Crimes Against Property				
The population		,		Arson	0	0	0	
Average number offenses/incident		1 12		Bribery	0	0	0	
Average number offenses/incluent		1.12	В	Burglary/Breaking & Entering	1	0	0	
Group B Arrests			C	Counterfeiting/Forgery	0	0	0	
			- 0	Destruction/Damage/Vandalism of Property	11	4	2	
Offense	Adult	Juvenile	E	mbezzlement	0	0	0	
Bad Checks	0		_	extortion/Blackmail	0	0	0	
Curfew/Loitering/Vagrancy Violations	0	0	-	alse Pretenses/Swindle/Confidence Game	0	0	0	
Disorderly Conduct	0	0	U -	Credit Card/Automated Teller Machine Fraud	0	0	0	
Driving Under the Influence	21	0	Λ –	mpersonation	0	0	0	
Drunkenness	0	0		Welfare Fraud Wire Fraud	0	0	0	
Family Offenses (Nonviolent)	1			dentity Theft	3	0	0	
· · · · · · · · · · · · · · · · · · ·			_	Hacking/Computer Invasion	0	0	0	
Liquor Law Violations	0			Robbery	0	0	0	
Peeping Tom	0	0	υ –	Pocket-picking	0	0	0	
Trespass of Real Property	1	0		Purse-snatching	0	0	0	
All Other Offenses	25	1		Shoplifting	0	0	0	
Total Group B	48			Theft From Building	0	0	0	
- Commonday				Theft From Coin Operated Machine or Device	0	0	0	
			Т	heft From Motor Vehicle	0	0	0	
			Т	heft of Motor Vehicle Parts/Accessories	0	0	0	
			Δ	All Other Larceny	13	3	2	
				Motor Vehicle Theft	1		0	
				stolen Property Offenses	0	0	0	
				Crimes Against Society				
				Orug/Narcotic Violations	2	2	2	
				Orug Equipment Violations	0	0	0	
				Setting/Wagering	0	0	0	
				Operating/Promoting/Assisting Gambling	0	0	0	
				Gambling Equipment Violations	0	0	0	
				ports Tampering	0	0	0	
				Pornography/Obscene Material Prostitution	0	0	0	
				Assisting or Promoting Prostitution	0	0	0	
				Purchasing Prostitution	0	0	0	
				Weapon Law Violations	2	1	0	
				Animal Cruelty	0	0	0	

<sup>(\*)</sup> Offenses are counted using the FBI Units of Count for Crime

<sup>(\*\*)</sup> The 'Arrests' column shows arrests made for incidents during the selected period, regardless of arrest date. Arrest counts for the same period may change over time.

	Newp	ort PD -	N	1E0101100 - NIBRS Agency Crime Overvie	w - 2021			
2021 Population Estimate		3,245			Offens	ses (*)	Arrests (*	*)
2021 Fopulation Estimate		3,243		Group A Offenses	Reported	Cleared		uvenile
Offense Overview				Crimes Against Persons				
Offense Total		88		Murder and Nonnegligent Manslaughter	0	0	0	
				Negligent Manslaughter	0	0	0	
Number Cleared		25		Kidnapping/Abduction	0	0	0	
Percent Cleared		28.41 %		Rape	0	0	0	
Group A Crimes per 100,000		2,711.9		Sodomy	0	0	0	
population				Sexual Assault With An Object	0	0	0	
				Fondling	0	0	0	
Arrest Overview				Incest	0	0	0	
Total Arrests		32		Statutory Rape	0	0	0	
				Aggravated Assault Simple Assault	6	0 4	4	
Adult Arrests		30		Intimidation	8	4	1	
Juvenile Arrests		2		Human Trafficking, Commercial Sex Acts	0	0	0	
Unknown Age		0		Human Trafficking, Involuntary Servitude	0	0	0	
Arrests per 100,000 population		986.1		Crimes Against Property				
2230 per 200,000 population		300.1		Arson	0	0	0	
Average number offenses/incident		1.00		Bribery	0	0	0	
Average number offenses/incident		1.09		Burglary/Breaking & Entering	2	1	0	
Group B Arrests				Counterfeiting/Forgery	0	0	0	
				Destruction/Damage/Vandalism of Property	5	1	0	
Offense	Adult	Juvenile		Embezzlement	0	0	0	
Bad Checks	0		_	Extortion/Blackmail	0	0	0	
Curfew/Loitering/Vagrancy Violations	0	(	~	False Pretenses/Swindle/Confidence Game	3	0	0	
Disorderly Conduct	0	(	v	Credit Card/Automated Teller Machine Fraud	0	0	0	
Driving Under the Influence	5	(	Λ	Impersonation	0	0	0	
Drunkenness	0			Welfare Fraud Wire Fraud	0	0	0	
Family Offenses (Nonviolent)	0			Identity Theft	0	0	0	
· · · · · · · · · · · · · · · · · · ·				Hacking/Computer Invasion	0	0	0	
Liquor Law Violations	0		_	Robbery	0	0	0	
Peeping Tom	0		U	Pocket-picking	0	0	0	
Trespass of Real Property	0	(		Purse-snatching	0	0	0	
All Other Offenses	8	(		Shoplifting	16	8	0	
Total Group B	13			Theft From Building	1	0	0	
•				Theft From Coin Operated Machine or Device	0	0	0	
				Theft From Motor Vehicle	25	1	1	
				Theft of Motor Vehicle Parts/Accessories	5	0	0	
				All Other Larceny	10		9	
				Motor Vehicle Theft	3		0	
				Stolen Property Offenses	0	0	0	
				Crimes Against Society				
				Drug/Narcotic Violations	3		1	
				Drug Equipment Violations	0		0	
				Betting/Wagering	0		0	
				Operating/Promoting/Assisting Gambling Gambling Equipment Violations	0		0	
				Sports Tampering	0		0	
				Pornography/Obscene Material	0		0	
				Prostitution	0	0	0	
				Assisting or Promoting Prostitution	0		0	
				Purchasing Prostitution	0		0	
				Weapon Law Violations	0		0	
				Animal Cruelty	1	1	1	
				Total Group A Offenses	88	25	17	

<sup>(\*)</sup> Offenses are counted using the FBI Units of Count for Crime

<sup>(\*\*)</sup> The 'Arrests' column shows arrests made for incidents during the selected period, regardless of arrest date. Arrest counts for the same period may change over time.

North Berwick PD - ME0161100 - NIBRS Agency Crime Overview - 2021									
2021 Population Estimate		4,762			Offenses	s (*)	Arrests (	**)	
		.,,	Group	A Offenses	Reported	Cleared	Adult .	Juvenile	
Offense Overview			Crime	Against Persons					
Offense Total		86	Murde	r and Nonnegligent Manslaughter	0	0	0	C	
Number Cleared		45	Neglig	ent Manslaughter	0	0	0	C	
			Kidnap	ping/Abduction	0	0	0	C	
Percent Cleared		52.33 %	Rape		2	1	1	C	
Group A Crimes per 100,000		1,806.0	Sodon	•	0	0	0	C	
population				Assault With An Object	0	0	0	(	
			Fondli	ng	3	1	0	(	
Arrest Overview			Incest	any Pana	0	0	0	(	
Total Arrests		123		ory Rape rated Assault	0	0	0	(	
		107		Assault	30	18	7		
Adult Arrests			Intimi		12	4	2		
Juvenile Arrests		16		n Trafficking, Commercial Sex Acts	0	0	0	(	
Unknown Age		0		n Trafficking, Involuntary Servitude	0	0	0	(	
Arrests per 100,000 population		2,582.9		Against Property					
рег 200/000 рег 200/000 рег 200/000		_,=====	Arson		0	0	0	(	
Average number offenses/incident		1 12	Briber	/	0	0	0	(	
Average number offenses/incident		1.13	Burgla	ry/Breaking & Entering	3	0	1	(	
Group B Arrests			Count	erfeiting/Forgery	0	0	0	(	
	A -1 -11		Destru	ction/Damage/Vandalism of Property	6	2	0	C	
Offense	Adult	Juvenile		zlement	0	0	0	(	
Bad Checks	0			on/Blackmail	0	0	0	(	
Curfew/Loitering/Vagrancy Violations	0	C		retenses/Swindle/Confidence Game	5	1	1	(	
Disorderly Conduct	0	C		Card/Automated Teller Machine Fraud	0	0	0	C	
Oriving Under the Influence	19	C		onation	0	0	0	C	
Drunkenness	0	C		e Fraud	0	0	0		
Family Offenses (Nonviolent)	0		) Identit		0	0	0	(	
· , , ,				g/Computer Invasion	0	0	0	(	
iquor Law Violations	0		Dobbo		0	0	0	(	
Peeping Tom	0	C		-picking	0	0	0		
Trespass of Real Property	7	C		snatching	0	0	0	(	
All Other Offenses	58	5	Shopli		0	0	0	C	
Total Group B	84	5	Theft I	rom Building	0	0	0	C	
			Theft I	rom Coin Operated Machine or Device	0	0	0	C	
			Theft I	rom Motor Vehicle	2	0	0	(	
				of Motor Vehicle Parts/Accessories	1	0	0	(	
				er Larceny	13	11	7		
				Vehicle Theft	2	1	0		
				Property Offenses	0	0	0	(	
				Against Society					
				Narcotic Violations	6	6	4	1	
				quipment Violations	0	0	0	(	
				g/Wagering	0	0	0	(	
				ting/Promoting/Assisting Gambling	0	0	0	(	
				ing Equipment Violations  Tampering	0	0	0	(	
				graphy/Obscene Material	0	0	0		
			Prostit		0	0	0		
				ng or Promoting Prostitution	0	0	0		
				sing Prostitution	0	0	0		
				on Law Violations	0	0	0	C	
				Cruelty	0	0	0	C	
					86	45			

<sup>(\*)</sup> Offenses are counted using the FBI Units of Count for Crime

<sup>(\*\*)</sup> The 'Arrests' column shows arrests made for incidents during the selected period, regardless of arrest date. Arrest counts for the same period may change over time.

	Norw	vay PD -	N	IE0090400 - NIBRS Agency Crime Overvie	w - 2021			
2021 Population Estimate		4,988			Offens	es (*)	Arrests	(**)
2021 ropulation Estimate		4,566		Group A Offenses	Reported	Cleared	Adult	Juvenile
Offense Overview				Crimes Against Persons				
Offense Total		199		Murder and Nonnegligent Manslaughter	0	0	0	0
				Negligent Manslaughter	0	0	0	0
Number Cleared		61		Kidnapping/Abduction	0	0	0	0
Percent Cleared		30.65 %		Rape	0	0	0	0
Group A Crimes per 100,000		3,989.6		Sodomy	0	0	0	0
population				Sexual Assault With An Object	0	0	0	0
				Fondling	7	0	0	0
Arrest Overview				Incest	0	0	0	0
Total Arrests		85		Statutory Rape	0	0	0	0
				Aggravated Assault	2	1	1	0
Adult Arrests		79		Simple Assault Intimidation	18 49	11 2	6	0
Juvenile Arrests		6		Human Trafficking, Commercial Sex Acts	0	0	0	0
Unknown Age		0		Human Trafficking, Involuntary Servitude	0	0	0	0
Arrests per 100,000 population		1,704.1		Crimes Against Property	, i			J
Arrests per 100,000 population		1,704.1		Arson	0	0	0	0
				Bribery	0	0	0	0
Average number offenses/incident		1.10		Burglary/Breaking & Entering	4	0	2	0
Group P Arrosts				Counterfeiting/Forgery	2	0	0	0
Group B Arrests				Destruction/Damage/Vandalism of Property	21	5	2	2
Offense	Adult	Juvenile		Embezzlement	0	0	0	0
Bad Checks	0		0	Extortion/Blackmail	0	0	0	0
Curfew/Loitering/Vagrancy Violations	0		0	False Pretenses/Swindle/Confidence Game	11	0	0	0
Disorderly Conduct	2		0	Credit Card/Automated Teller Machine Fraud	0	0	0	0
Driving Under the Influence	4		0	Impersonation	0	0	0	0
Drunkenness	0		_	Welfare Fraud	1	0	0	0
				Wire Fraud	0	0	0	0
Family Offenses (Nonviolent)	0			Identity Theft	0	0	0	0
Liquor Law Violations	0		_	Hacking/Computer Invasion	0	0	0	0
Peeping Tom	0		0	Robbery Pocket-picking	0	0	0	0
Trespass of Real Property	4		0	Purse-snatching	0	0	0	0
All Other Offenses	19		1	Shoplifting	6	6	0	0
Total Group B	29			Theft From Building	1	0	0	0
Total Group B			_	Theft From Coin Operated Machine or Device	0	0	0	0
				Theft From Motor Vehicle	18	2	0	2
				Theft of Motor Vehicle Parts/Accessories	0	0	0	0
				All Other Larceny	24	6	10	0
				Motor Vehicle Theft	4	2	0	0
				Stolen Property Offenses	0	0	0	0
				Crimes Against Society				
				Drug/Narcotic Violations	26	22	23	0
				Drug Equipment Violations	0	0	0	0
				Betting/Wagering	0	0	0	0
				Operating/Promoting/Assisting Gambling	0	0	0	0
				Gambling Equipment Violations	0	0	0	0
				Sports Tampering	0	0	0	0
				Pornography/Obscene Material	0	0	0	0
				Prostitution Assisting or Promoting Prostitution	0	0	0	0
				Assisting or Promoting Prostitution Purchasing Prostitution	0	0	0	0
				Weapon Law Violations	4	4	2	0
				Animal Cruelty	1	0	0	0
				Total Group A Offenses	199	61	50	4
				. Jul. Stoup / Officials	109	01	30	

<sup>(\*)</sup> Offenses are counted using the FBI Units of Count for Crime

<sup>(\*\*)</sup> The 'Arrests' column shows arrests made for incidents during the selected period, regardless of arrest date. Arrest counts for the same period may change over time.

	Oakla	nd PD -	N	IE0060500 - NIBRS Agency Crime Overvie	w - 2021			
2021 Population Estimate		6,351			Offens	ses (*)	Arrests (	**)
2021 Population Estimate		0,331		Group A Offenses	Reported	Cleared		Juvenile
Offense Overview				Crimes Against Persons				
Offense Total		94		Murder and Nonnegligent Manslaughter	1	1	1	
				Negligent Manslaughter	0	0	0	
Number Cleared		28		Kidnapping/Abduction	0	0	0	
Percent Cleared		29.79 %		Rape	2	0	0	
Group A Crimes per 100,000		1,480.1		Sodomy	0	0	0	
population				Sexual Assault With An Object	0	0	0	
				Fondling	2	0	0	
Arrest Overview				Incest	0	0	0	
Total Arrests		42		Statutory Rape	1	0	0	
				Aggravated Assault Simple Assault	1 15	0 10	7	
Adult Arrests		39		Intimidation	5	4	2	
Juvenile Arrests		3		Human Trafficking, Commercial Sex Acts	0	0	0	
Unknown Age		0		Human Trafficking, Involuntary Servitude	0	0	0	
Arrests per 100,000 population		661.3		Crimes Against Property				
Arrests per 100,000 population		001.5		Arson	0	0	0	
A		4.07		Bribery	0	0	0	
Average number offenses/incident		1.07		Burglary/Breaking & Entering	6	0	0	
Group B Arrests				Counterfeiting/Forgery	0	0	0	
				Destruction/Damage/Vandalism of Property	16	6	1	
Offense	Adult	Juvenile		Embezzlement	0	0	0	
Bad Checks	0		_	Extortion/Blackmail	0	0	0	
Curfew/Loitering/Vagrancy Violations	0	(	_	False Pretenses/Swindle/Confidence Game	3	0	0	
Disorderly Conduct	2	:	т.	Credit Card/Automated Teller Machine Fraud	1		0	
Driving Under the Influence	2	(	Λ	Impersonation	0	0	0	
Drunkenness	0			Welfare Fraud Wire Fraud	3	0	0	
Family Offenses (Nonviolent)	0			Identity Theft	1	0	0	
Liquor Law Violations				Hacking/Computer Invasion	0	0	0	
•	1		_	Robbery	0	0	0	
Peeping Tom	0		U	Pocket-picking	0	0	0	
Trespass of Real Property	0		0	Purse-snatching	0	0	0	
All Other Offenses	16	(	0	Shoplifting	0	0	0	
Total Group B	21	1	1	Theft From Building	0	0	0	
				Theft From Coin Operated Machine or Device	0	0	0	
				Theft From Motor Vehicle	0	0	0	
				Theft of Motor Vehicle Parts/Accessories	3	0	0	
				All Other Larceny	29	6	6	
				Motor Vehicle Theft Stolen Property Offenses	0	10	0	
				Crimes Against Society	U	U	U	
				Drug/Narcotic Violations	1	0	0	
				Drug Equipment Violations	0		0	
				Betting/Wagering	0	0	0	
				Operating/Promoting/Assisting Gambling	0		0	
				Gambling Equipment Violations	0		0	
				Sports Tampering	0		0	
				Pornography/Obscene Material	0	0	0	
				Prostitution	0	0	0	
				Assisting or Promoting Prostitution	0	0	0	
				Purchasing Prostitution	0		0	
				Weapon Law Violations	0	0	0	
				Animal Cruelty	0	0	0	
				Total Group A Offenses	94	28	18	

<sup>(\*)</sup> Offenses are counted using the FBI Units of Count for Crime

<sup>(\*\*)</sup> The 'Arrests' column shows arrests made for incidents during the selected period, regardless of arrest date. Arrest counts for the same period may change over time.

2024 Para Julia - Fall - 1				Offens	ses (*)	Arrest	s (**)
2021 Population Estimate		N/A	Crown A Offenses				
Offense Overview			Group A Offenses	Reported	Cleared	Adult	Juvenile
Offense Overview			Crimes Against Persons				
Offense Total		127	Murder and Nonnegligent Manslaughter	1 0	1 0	0	
Number Cleared		52	Negligent Manslaughter Kidnapping/Abduction	0		0	
Percent Cleared		40.94 %	Rape	0		0	
Group A Crimos por 100 000		N/A	Sodomy	0		0	
Group A Crimes per 100,000 population		IN/A	Sexual Assault With An Object	0		0	
population			Fondling	0		0	
			Incest	0	0	0	
Arrest Overview			Statutory Rape	0	0	0	
Total Arrests		49	Aggravated Assault	0	0	0	
Adult Arrests		26	Simple Assault	0	0	0	
Juvenile Arrests		23	Intimidation	2	0	0	
			Human Trafficking, Commercial Sex Acts	0	0	0	
Unknown Age		0	Human Trafficking, Involuntary Servitude	0	0	0	
Arrests per 100,000 population		N/A	Crimes Against Property				
			Arson	106	44	23	
Average number offenses/incident		1.18	Bribery	0		0	
		1.10	Burglary/Breaking & Entering	6		0	
Group B Arrests			Counterfeiting/Forgery	0		0	
Offense	Adult	Juvenile	Destruction/Damage/Vandalism of Property	7		2	
			Embezzlement	0		0	
ad Checks	0		Extortion/Blackmail	0		0	
urfew/Loitering/Vagrancy Violations	0		False Pretenses/Swindle/Confidence Game	1		0	
isorderly Conduct	0	(	Credit Card/Automated Teller Machine Fraud Impersonation	0		0	
riving Under the Influence	0	(	Welfare Fraud	0		0	
runkenness	0	(		0		0	
amily Offenses (Nonviolent)	0		Identity Theft	0		0	
iquor Law Violations	0		Hacking/Computer Invasion	0		0	
			Pohhory	0		0	
Peeping Tom	0		Pocket-picking	0	0	0	
respass of Real Property	0		Purse-snatching	0	0	0	
II Other Offenses	0	(	Shoplifting	0	0	0	
otal Group B	0	(	Theft From Building	0	0	0	
			Theft From Coin Operated Machine or Device	0	0	0	
			Theft From Motor Vehicle	0	0	0	
			Theft of Motor Vehicle Parts/Accessories	0	0	0	
			All Other Larceny	1		1	
			Motor Vehicle Theft	1		0	
			Stolen Property Offenses	0	0	0	
			Crimes Against Society				
			Drug/Narcotic Violations	1		0	
			Drug Equipment Violations	0		0	
			Betting/Wagering	0		0	
			Operating/Promoting/Assisting Gambling	0		0	
			Gambling Equipment Violations	0		0	
			Sports Tampering	0		0	
			Pronography/Obscene Material	0		0	
			Prostitution Assisting or Promoting Prostitution	0		0	
			Purchasing Prostitution	0		0	
			Weapon Law Violations	1		0	
			Animal Cruelty	0		0	
			Total Group A Offenses	127		26	

<sup>(\*)</sup> Offenses are counted using the FBI Units of Count for Crime

<sup>(\*\*)</sup> The 'Arrests' column shows arrests made for incidents during the selected period, regardless of arrest date. Arrest counts for the same period may change over time.

	Oguno	uit PD -	Λ	ME0161200 - NIBRS Agency Crime Overvie	w - 2021			
2021 Population Estimate		938			Offens	es (*)	Arrests (	**)
2021 Population Estimate		930		Group A Offenses	Reported	Cleared		Juvenile
Offense Overview				Crimes Against Persons				
Offense Total		57		Murder and Nonnegligent Manslaughter	0	0	0	
				Negligent Manslaughter	0	0	0	
Number Cleared		16		Kidnapping/Abduction	0	0	0	
Percent Cleared		28.07 %		Rape	1	0	0	
Group A Crimes per 100,000		6,076.8		Sodomy	0	0	0	
population				Sexual Assault With An Object	0	0	0	
				Fondling	1	0	0	
Arrest Overview				Incest	0	0	0	
Total Arrests		51		Statutory Rape	0	0	0	
				Aggravated Assault Simple Assault	6	1	3	
Adult Arrests		51		Intimidation	1	1	1	
Juvenile Arrests		0		Human Trafficking, Commercial Sex Acts	0	0	0	
Unknown Age		0		Human Trafficking, Involuntary Servitude	0	0	0	
Arrests per 100,000 population		5,437.1		Crimes Against Property				
Arrests per 100,000 population		3,437.1		Arson	0	0	0	
A				Bribery	0	0	0	
Average number offenses/incident		1.04		Burglary/Breaking & Entering	0	0	0	
Group B Arrests				Counterfeiting/Forgery	1	0	0	
				Destruction/Damage/Vandalism of Property	16	2	0	
Offense	Adult	Juvenile		Embezzlement	0	0	0	
Bad Checks	0		_	Extortion/Blackmail	0	0	0	
Curfew/Loitering/Vagrancy Violations	0	(	_	False Pretenses/Swindle/Confidence Game	4	2	1	
Disorderly Conduct	9	(	U	Credit Card/Automated Teller Machine Fraud	0	0	0	
Driving Under the Influence	12	(	Λ	Impersonation	0	0	0	
Drunkenness	0	(		Welfare Fraud Wire Fraud	0	0	0	
Family Offenses (Nonviolent)	0			Identity Theft	1	0	0	
Liquor Law Violations				Hacking/Computer Invasion	0	0	0	
•	4		_	Robbery	0	0	0	
Peeping Tom	0		U	Pocket-picking	0	0	0	
Trespass of Real Property	2	(		Purse-snatching	0	0	0	
All Other Offenses	12	(	0	Shoplifting	0	0	0	
Total Group B	39	(	0	Theft From Building	1	0	0	
				Theft From Coin Operated Machine or Device	0	0	0	
				Theft From Motor Vehicle	1	0	0	
				Theft of Motor Vehicle Parts/Accessories	0	0	0	
				All Other Larceny	17	2	2	
				Motor Vehicle Theft Stolen Property Offenses	0	0	0	
				Crimes Against Society	U	U	U	
					1	4	4	
				Drug/Narcotic Violations Drug Equipment Violations	0	0	0	
				Betting/Wagering	0	0	0	
				Operating/Promoting/Assisting Gambling	0	0	0	
				Gambling Equipment Violations	0	0	0	
				Sports Tampering	0	0	0	
				Pornography/Obscene Material	0	0	0	
				Prostitution	0	0	0	
				Assisting or Promoting Prostitution	0	0	0	
				Purchasing Prostitution	0	0	0	
				Weapon Law Violations	0	0	0	
				Animal Cruelty	0	0	0	
				Total Group A Offenses	57	16	12	

<sup>(\*)</sup> Offenses are counted using the FBI Units of Count for Crime

<sup>(\*\*)</sup> The 'Arrests' column shows arrests made for incidents during the selected period, regardless of arrest date. Arrest counts for the same period may change over time.

C	old Orchar	d Beach I	PD - ME0160300 - NIBRS Agency Crime	Overview - 20	)21		
2021 Population Estimate		9,145		Offens	es (*)	Arrests	(**)
opana		5,2.5	Group A Offenses	Reported	Cleared	Adult	Juvenile
Offense Overview			Crimes Against Persons				
Offense Total		529	Murder and Nonnegligent Manslaughter	0	0	0	
Number Cleared		250	Negligent Manslaughter	0	0	0	
			Kidnapping/Abduction	1	1	0	
Percent Cleared		47.26 %	Rape	7	1	0	
Group A Crimes per 100,000		5,784.6	Sodomy	0	0	0	
population			Sexual Assault With An Object	0	0	0	
			Fondling Incest	5	0	0	
Arrest Overview			Statutory Rape	1	0	0	
Total Arrests		615	Aggravated Assault	12	9	6	
Adult Arrests		587	Simple Assault	127	90	70	
			Intimidation	70	38	31	
Juvenile Arrests		28	Human Trafficking, Commercial Sex Acts	0	0	0	
Unknown Age		0	Human Trafficking, Involuntary Servitude	0	0	0	
Arrests per 100,000 population		6,725.0	Crimes Against Property				
			Arson	1	0	0	
Average number offenses/incident		1.13	Bribery	0	0	0	
,		1.13	Burglary/Breaking & Entering	13	2	1	
Group B Arrests			Counterfeiting/Forgery	20	2	1	
Offense	Adult	Juvenile	Destruction/Damage/Vandalism of Property	43	16	8	
Bad Checks			Embezzlement	0	0	0	
	0		Extortion/Blackmail	0	0	0	
Curfew/Loitering/Vagrancy Violations	0	0	False Pretenses/Swindle/Confidence Game		3	0	
Disorderly Conduct	35	1	Credit Card/Automated Teller Machine Fraud Impersonation	4	1	1	
Oriving Under the Influence	83	2	Welfare Fraud	1	0	0	
Drunkenness	2	0	Wire Fraud	0	0	0	
Family Offenses (Nonviolent)	0		Identity Theft	0	0	0	
iquor Law Violations	84	7	Hacking/Computer Invasion	0	0	0	
Peeping Tom	0	0	Robbery	1	0	2	
Trespass of Real Property	38	0	Pocket-picking	0	0	0	
. ,			Purse-snatching	0	0	0	
All Other Offenses	177	6		8	5	2	
Total Group B	419	16	Theft From Building	0	0	0	
			Theft From Coin Operated Machine or Device	0	0	0	
			Theft From Motor Vehicle Theft of Motor Vehicle Parts/Accessories	6 0	1 0	0	
			All Other Larceny	95	8	5	
			Motor Vehicle Theft	7	5	3	
			Stolen Property Offenses	0	0	0	
			Crimes Against Society				
			Drug/Narcotic Violations	55	48	24	
			Drug Equipment Violations	20	18	10	
			Betting/Wagering	0	0	0	
			Operating/Promoting/Assisting Gambling	0	0	0	
			Gambling Equipment Violations	0	0	0	
			Sports Tampering	0	0	0	
			Pornography/Obscene Material	1	0	0	
			Prostitution	0	0	0	
			Assisting or Promoting Prostitution	0	0	0	
			Purchasing Prostitution	0	0	0	
			Weapon Law Violations	5	0	0	
			Animal Cruelty				1
			Total Group A Offenses	529	250	168	1

<sup>(\*)</sup> Offenses are counted using the FBI Units of Count for Crime

<sup>(\*\*)</sup> The 'Arrests' column shows arrests made for incidents during the selected period, regardless of arrest date. Arrest counts for the same period may change over time.

	Old To	wn PD -	N	1E0100500 - NIBRS Agency Crime Overvi	ew - 2021			
2021 Population Estimate		7,362			Offens	es (*)	Arrests (	**)
2021 r opulation Estimate		7,302	(	Group A Offenses	Reported	Cleared		Juvenile
Offense Overview			(	Crimes Against Persons				
Offense Total		229	ſ	Murder and Nonnegligent Manslaughter	1	0	0	
				Negligent Manslaughter	0	0	0	
Number Cleared		105	ŀ	Kidnapping/Abduction	0	0	0	
Percent Cleared		45.85 %		Rape	0	0	0	
Group A Crimes per 100,000		3,110.6		Sodomy	0	0	0	
population				Sexual Assault With An Object	0	0	0	
				Fondling Incest	0	0	0	
Arrest Overview				Statutory Rape	0	0	0	
Total Arrests		165		Aggravated Assault	2	2	2	
Adult Arrests		164		Simple Assault	17	16	13	
			Ī	ntimidation	18	5	5	
Juvenile Arrests		1	H	Human Trafficking, Commercial Sex Acts	0	0	0	
Unknown Age		0	H	Human Trafficking, Involuntary Servitude	0	0	0	
Arrests per 100,000 population		2,241.2	(	Crimes Against Property				
				Arson	0	0	0	
Average number offenses/incident		1.16		Bribery	0	0	0	
				Burglary/Breaking & Entering	15	3	2	
Group B Arrests				Counterfeiting/Forgery	1	0	0	
Offense	Adult	Juvenile		Destruction/Damage/Vandalism of Property Embezzlement	43	15 0	9	
Bad Checks	1			Extortion/Blackmail	0	0	0	
Curfew/Loitering/Vagrancy Violations	0		_	False Pretenses/Swindle/Confidence Game	5	0	1	
			- 7	Credit Card/Automated Teller Machine Fraud	0	0	0	
Disorderly Conduct	6	C	Ϊ	mpersonation	1	0	0	
Driving Under the Influence	37	С	_ \	Welfare Fraud	0	0	0	
Drunkenness	0	C	) (	Wire Fraud	0	0	0	
Family Offenses (Nonviolent)	0		_	dentity Theft	0	0	0	
Liquor Law Violations	0	C	) l	Hacking/Computer Invasion	0	0	0	
Peeping Tom	0	C	, .	Robbery	0	0	0	
Trespass of Real Property	3	C		Pocket-picking	0	0	0	
All Other Offenses	19		_ +	Purse-snatching Shoplifting	22	0 16	0	
Total Group B	66			Theft From Building	1	0	0	
Total Group B	00	U		Theft From Coin Operated Machine or Device	0	0	0	
				Theft From Motor Vehicle	11	1	1	
				Theft of Motor Vehicle Parts/Accessories	10	1	0	
			1	All Other Larceny	50	15	32	
			ſ	Motor Vehicle Theft	1	0	0	
				Stolen Property Offenses	0	0	1	
				Crimes Against Society				
				Drug/Narcotic Violations	27	27	30	
				Drug Equipment Violations	3	3	2	
				Betting/Wagering	0	0	0	
				Operating/Promoting/Assisting Gambling	0	0	0	
				Gambling Equipment Violations Sports Tampering	0	0	0	
				Pornography/Obscene Material	0	0	0	
				Prostitution	0	0	0	
				Assisting or Promoting Prostitution	0	0	0	
				Purchasing Prostitution	0	0	0	
			١	Weapon Law Violations	1	1	0	
				Animal Cruelty	0	0	0	
			1	Total Group A Offenses	229	105	98	

<sup>(\*)</sup> Offenses are counted using the FBI Units of Count for Crime

<sup>(\*\*)</sup> The 'Arrests' column shows arrests made for incidents during the selected period, regardless of arrest date. Arrest counts for the same period may change over time.

	Oron	o PD - N	ΛE	0100600 - NIBRS Agency Crime Overview	ı - 2021			
2021 Population Estimate		10,666			Offens	es (*)	Arrests (*	*)
2021 ropulation Estimate		10,000		Group A Offenses	Reported	Cleared		uvenile
Offense Overview				Crimes Against Persons				
Offense Total		186		Murder and Nonnegligent Manslaughter	0	0	0	
				Negligent Manslaughter	0	0	0	
Number Cleared		63	Ī	Kidnapping/Abduction	0	0	0	
Percent Cleared		33.87 %	Ī	Rape	1	0	0	
Group A Crimes per 100,000		1,743.9		Sodomy	0	0	0	
population				Sexual Assault With An Object	0	0	0	
			- 1	Fondling	1	0	0	
Arrest Overview				Incest	0	0	0	
Total Arrests		111		Statutory Rape	0	0	0	
			- 1	Aggravated Assault	2	2	2	
Adult Arrests		111	- 1	Simple Assault Intimidation	18 23	10	12	
Juvenile Arrests		0		Human Trafficking, Commercial Sex Acts	0	0	0	
Unknown Age		0		Human Trafficking, Involuntary Servitude	0	0	0	
Arrests per 100,000 population		1,040.7		Crimes Against Property		Ü		
Arrests per 100,000 population		1,040.7		Arson	0	0	0	
				Bribery	0	0	0	
Average number offenses/incident		1.09		Burglary/Breaking & Entering	8	1	0	
Group P Arrests			- 11	Counterfeiting/Forgery	2	1	1	
Group B Arrests				Destruction/Damage/Vandalism of Property	34	5	3	
Offense	Adult	Juvenile	Į į	Embezzlement	0	0	0	
Bad Checks	0	C	0	Extortion/Blackmail	0	0	0	
Curfew/Loitering/Vagrancy Violations	0	C	0	False Pretenses/Swindle/Confidence Game	1	0	0	
Disorderly Conduct	6	C	0	Credit Card/Automated Teller Machine Fraud	0	0	0	
Driving Under the Influence	28	(	Λ.	Impersonation	0	0	0	
Drunkenness	0		_	Welfare Fraud	0	0	0	
				Wire Fraud	0	0	0	
Family Offenses (Nonviolent)	2		_	Identity Theft	0	0	0	
Liquor Law Violations	5	C	_	Hacking/Computer Invasion	0	0	0	
Peeping Tom	0	C	U	Robbery Pocket-picking	0	0	0	
Trespass of Real Property	6	C		Purse-snatching	1	0	0	
All Other Offenses	14	C		Shoplifting	4	3	0	
Total Group B	61			Theft From Building	1	0	0	
Total Group B				Theft From Coin Operated Machine or Device	0	0	0	
				Theft From Motor Vehicle	6	0	0	
				Theft of Motor Vehicle Parts/Accessories	3	0	0	
			i	All Other Larceny	42	7	10	
				Motor Vehicle Theft	2	1	1	
				Stolen Property Offenses	0	0	0	
				Crimes Against Society				
			- 1	Drug/Narcotic Violations	22	17	16	
				Drug Equipment Violations	14	12	3	
				Betting/Wagering	0	0	0	
				Operating/Promoting/Assisting Gambling	0	0	0	
				Gambling Equipment Violations	0	0	0	
				Sports Tampering Pornography/Obscene Material	0	0	0 1	
				Prostitution	0	0	0	
				Assisting or Promoting Prostitution	0	0	0	
				Purchasing Prostitution	0	0	0	
				Weapon Law Violations	1	1	0	
				Animal Cruelty	0	0	0	
				Total Group A Offenses	186	63	50	

<sup>(\*)</sup> Offenses are counted using the FBI Units of Count for Crime

<sup>(\*\*)</sup> The 'Arrests' column shows arrests made for incidents during the selected period, regardless of arrest date. Arrest counts for the same period may change over time.

	Oxfo	rd PD - I	M	E0091000 - NIBRS Agency Crime Overview	v - 2021			
2021 Population Estimate		4,102			Offens	es (*)	Arrests	(**)
2021 Population Estimate		4,102		Group A Offenses	Reported	Cleared	Adult	Juvenile
Offense Overview				Crimes Against Persons				
Offense Total		117		Murder and Nonnegligent Manslaughter	0	0	0	0
				Negligent Manslaughter	0	0	0	0
Number Cleared		60		Kidnapping/Abduction	0	0	0	0
Percent Cleared		51.28 %		Rape	1	0	0	0
Group A Crimes per 100,000		2,852.3		Sodomy	0	0	0	0
population				Sexual Assault With An Object	0	0	0	0
				Fondling	0	0	0	0
Arrest Overview				Incest	0	0	0	0
Total Arrests		106		Statutory Rape	0	0	0	0
				Aggravated Assault Simple Assault	0 15	0 11	0 10	0
Adult Arrests		101		Intimidation	12	8	2	0
Juvenile Arrests		5		Human Trafficking, Commercial Sex Acts	0	0	0	0
Unknown Age		0		Human Trafficking, Involuntary Servitude	0	0	0	0
Arrests per 100,000 population		2,584.1		Crimes Against Property				
Arrests per 100,000 population		2,304.1		Arson	0	0	0	0
Avenue avenue affermentinaident		4.40		Bribery	0	0	0	0
Average number offenses/incident		1.13		Burglary/Breaking & Entering	9	1	2	0
Group B Arrests				Counterfeiting/Forgery	0	0	0	0
				Destruction/Damage/Vandalism of Property	6	2	0	0
Offense	Adult	Juvenile		Embezzlement	0	0	0	0
Bad Checks	0		_	Extortion/Blackmail	0	0	0	0
Curfew/Loitering/Vagrancy Violations	0		0	False Pretenses/Swindle/Confidence Game	6	1	0	0
Disorderly Conduct	12		0	Credit Card/Automated Teller Machine Fraud	0	0	0	0
Driving Under the Influence	21		0	Impersonation	0	0	0	0
Drunkenness	0		0	Welfare Fraud Wire Fraud	0	0	0	0
Family Offenses (Nonviolent)	2			Identity Theft	0	0	0	0
Liquor Law Violations				Hacking/Computer Invasion	0	0	0	0
	1		_	Robbery	0	0	0	0
Peeping Tom	0		0	Pocket-picking	0	0	0	0
Trespass of Real Property	1		0	Purse-snatching	0	0	0	0
All Other Offenses	15		0	Shoplifting	13	8	1	0
Total Group B	52		0	Theft From Building	0	0	0	0
				Theft From Coin Operated Machine or Device	0	0	0	0
				Theft From Motor Vehicle	2	1	0	2
				Theft of Motor Vehicle Parts/Accessories	0	0	0	0
				All Other Larceny	32	8	18	0
				Motor Vehicle Theft Stolen Property Offenses	0	0	0	0
				Crimes Against Society	0	U	U	U
				Drug/Narcotic Violations	16	15	13	0
				Drug Equipment Violations	2	2	13	0
				Betting/Wagering	0	0	0	0
				Operating/Promoting/Assisting Gambling	0	0	0	0
				Gambling Equipment Violations	0	0	0	0
				Sports Tampering	0	0	0	0
				Pornography/Obscene Material	0	0	0	0
				Prostitution	0	0	0	0
				Assisting or Promoting Prostitution	0	0	0	0
				Purchasing Prostitution	0	0	0	0
				Weapon Law Violations	2	2	2	0
				Animal Cruelty	0	0	0	0
				Total Group A Offenses	117	60	49	5

 $<sup>(\</sup>ensuremath{^*}\xspace)$  Offenses are counted using the FBI Units of Count for Crime

<sup>(\*\*)</sup> The 'Arrests' column shows arrests made for incidents during the selected period, regardless of arrest date. Arrest counts for the same period may change over time.

	Oxfo	ord SO -	M	E0090000 - NIBRS Agency Crime Overview	v - 2021			
2021 Population Estimate		32,973			Offens	es (*)	Arrests	; (**)
2021 Fobulation Estimate		32,373		Group A Offenses	Reported	Cleared	Adult	Juvenile
Offense Overview				Crimes Against Persons				
Offense Total		542		Murder and Nonnegligent Manslaughter	0	0	0	C
				Negligent Manslaughter	0	0	0	C
Number Cleared		152		Kidnapping/Abduction	0	0	0	C
Percent Cleared		28.04 %		Rape	21	0	0	(
Group A Crimes per 100,000		1,643.8		Sodomy	2	0	0	(
population				Sexual Assault With An Object	0	0	0	(
				Fondling	11	0	0	
Arrest Overview				Incest	0	0	0	(
Total Arrests		229		Statutory Rape	0	0	0	(
				Aggravated Assault	12	7	11 31	(
Adult Arrests		222		Simple Assault Intimidation	49 91	32 51	27	
Juvenile Arrests		7		Human Trafficking, Commercial Sex Acts	0	0	0	
Unknown Age		0		Human Trafficking, Involuntary Servitude	0	0	0	
Arrests per 100,000 population		694.5		Crimes Against Property				
Arrests per 100,000 population		054.5		Arson	0	0	0	(
				Bribery	0	0	0	(
Average number offenses/incident		1.18		Burglary/Breaking & Entering	43	9	6	
Group P Arrects				Counterfeiting/Forgery	2	1	0	(
Group B Arrests				Destruction/Damage/Vandalism of Property	70	21	11	:
Offense	Adult	Juvenile		Embezzlement	0	0	0	(
Bad Checks	0		0	Extortion/Blackmail	0	0	0	(
Curfew/Loitering/Vagrancy Violations	0		0	False Pretenses/Swindle/Confidence Game	18	0	0	(
Disorderly Conduct	5		0	Credit Card/Automated Teller Machine Fraud	1	0	0	(
Driving Under the Influence	43		0	Impersonation	0	0	0	(
Drunkenness	0		_	Welfare Fraud	0	0	0	(
				Wire Fraud	0	0	0	(
Family Offenses (Nonviolent)	0			Identity Theft	0	0	0	(
iquor Law Violations	0		_	Hacking/Computer Invasion	0	0	0	(
Peeping Tom	0		0	Robbery Pocket-picking	0	0	0	(
Trespass of Real Property	8		0	Purse-snatching	0	0	0	
All Other Offenses	56		0	Shoplifting	6	2	0	(
Total Group B	112			Theft From Building	0	0	0	
Total Gloup B	112		-	Theft From Coin Operated Machine or Device	0	0	0	(
				Theft From Motor Vehicle	22	0	0	(
				Theft of Motor Vehicle Parts/Accessories	3	0	0	
				All Other Larceny	161	13	12	
				Motor Vehicle Theft	11	5	4	
				Stolen Property Offenses	0	0	1	(
				Crimes Against Society				
				Drug/Narcotic Violations	10	7	5	
				Drug Equipment Violations	1	1	1	
				Betting/Wagering	0	0	0	(
				Operating/Promoting/Assisting Gambling	0	0	0	(
				Gambling Equipment Violations	0	0	0	
				Sports Tampering	0	0	0	(
				Pornography/Obscene Material	1	0	0	(
				Prostitution Assisting or Promoting Prostitution	0	0	0	
				Assisting or Promoting Prostitution Purchasing Prostitution	0	0	0	
				Weapon Law Violations	6	3	1	(
				Animal Cruelty	1	0	0	(
				Total Group A Offenses	542	152	110	6
				. Sta. C. Sup / Grichoco	542	192	110	

<sup>(\*)</sup> Offenses are counted using the FBI Units of Count for Crime

<sup>(\*\*)</sup> The 'Arrests' column shows arrests made for incidents during the selected period, regardless of arrest date. Arrest counts for the same period may change over time.

	Par	is PD - N	ΛE	0090500 - NIBRS Agency Crime Overview	- 2021			
2021 Population Estimate		5,161			Offense	es (*)	Arrests	(**)
2021 ropulation Estimate		3,101		Group A Offenses	Reported	Cleared	Adult	Juvenile
Offense Overview				Crimes Against Persons				
Offense Total		117		Murder and Nonnegligent Manslaughter	0	0	0	0
				Negligent Manslaughter	0	0	0	0
Number Cleared		46		Kidnapping/Abduction	2	2	0	0
Percent Cleared		39.32 %		Rape	0	0	0	0
Group A Crimes per 100,000		2,267.0		Sodomy	0	0	0	0
population				Sexual Assault With An Object	0	0	0	0
				Fondling	0	0	0	0
Arrest Overview				Incest Statutory Rape	0	0	0	0
Total Arrests		48		Aggravated Assault	3	3	2	0
Adult Arrests		42		Simple Assault	20	18	13	1
				Intimidation	22	2	2	0
Juvenile Arrests		6		Human Trafficking, Commercial Sex Acts	0	0	0	0
Unknown Age		0		Human Trafficking, Involuntary Servitude	0	0	0	0
Arrests per 100,000 population		930.1		Crimes Against Property				
				Arson	0	0	0	0
Average number offenses/incident		1.10		Bribery	0	0	0	0
				Burglary/Breaking & Entering	7	0	0	0
Group B Arrests				Counterfeiting/Forgery	1	0	0	0
Offense	Adult	Juvenile		Destruction/Damage/Vandalism of Property	15	5	1	1
Bad Checks	0		Λ	Embezzlement Extortion/Blackmail	0	0	0	0
				False Pretenses/Swindle/Confidence Game	3	0	0	0
Curfew/Loitering/Vagrancy Violations	0		_	Credit Card/Automated Teller Machine Fraud	0	0	0	0
Disorderly Conduct	3		3	Impersonation	1	0	0	0
Driving Under the Influence	4		0	Welfare Fraud	0	0	0	0
Drunkenness	0		0	Wire Fraud	0	0	0	0
Family Offenses (Nonviolent)	0			Identity Theft	0	0	0	0
Liquor Law Violations	0		0	Hacking/Computer Invasion	0	0	0	0
Peeping Tom	0		0	Robbery	0	0	0	0
Trespass of Real Property	0		1	Pocket-picking Purse-snatching	0	0	0	0
All Other Offenses	3		0	Shoplifting	2	1	0	0
Total Group B	10			Theft From Building	7	1	0	0
Total Gloup B	10		_	Theft From Coin Operated Machine or Device	0	0	0	0
				Theft From Motor Vehicle	4	1	1	0
				Theft of Motor Vehicle Parts/Accessories	2	0	0	0
				All Other Larceny	11	0	1	0
				Motor Vehicle Theft	3	0	0	0
				Stolen Property Offenses	0	0	0	0
				Crimes Against Society				
				Drug/Narcotic Violations	11	11	12	0
				Drug Equipment Violations	0	1	0	0
				Betting/Wagering Operating/Promoting/Assisting Gambling	0	0	0	0
				Gambling Equipment Violations	0	0	0	0
				Sports Tampering	0	0	0	0
				Pornography/Obscene Material	0	0	0	0
				Prostitution	0	0	0	0
				Assisting or Promoting Prostitution	0	0	0	0
				Purchasing Prostitution	0	0	0	0
				Weapon Law Violations	1	1	0	0
				Animal Cruelty	0	0	0	0
				Total Group A Offenses	117	46	32	2

<sup>(\*)</sup> Offenses are counted using the FBI Units of Count for Crime

<sup>(\*\*)</sup> The 'Arrests' column shows arrests made for incidents during the selected period, regardless of arrest date. Arrest counts for the same period may change over time.

	Penob	scot SO	-	ME0100000 - NIBRS Agency Crime Overvi	ew - <b>2021</b>			
2021 Population Estimate		63,415			Offense	es (*)	Arrests (	**)
2021 ropulation Estimate		03,413		Group A Offenses	Reported	Cleared	Adult .	Juvenile
Offense Overview				Crimes Against Persons				
Offense Total		955		Murder and Nonnegligent Manslaughter	0	0	0	0
				Negligent Manslaughter	0	0	0	0
Number Cleared		249		Kidnapping/Abduction	0	0	0	0
Percent Cleared		26.07 %		Rape	0	0	1	0
Group A Crimes per 100,000		1,506.0		Sodomy	0	0	0	0
population				Sexual Assault With An Object	0	0	0	0
				Fondling	0	0	0	0
Arrest Overview				Incest Statutory Rape	0	0	0	0
Total Arrests		424		Aggravated Assault	15	12	9	0
Adult Arrests		379		Simple Assault	101	53	45	4
				Intimidation	188	22	18	1
Juvenile Arrests		45		Human Trafficking, Commercial Sex Acts	0	0	0	0
Unknown Age		0		Human Trafficking, Involuntary Servitude	0	0	0	0
Arrests per 100,000 population		668.6		Crimes Against Property				
				Arson	1	1	1	0
Average number offenses/incident		1.09		Bribery	0	0	0	0
				Burglary/Breaking & Entering	66	11	8	1
Group B Arrests				Counterfeiting/Forgery	1 127	1	1	0
Offense	Adult	Juvenile		Destruction/Damage/Vandalism of Property	137	42	17	26
Bad Checks	3		Ω	Embezzlement Extortion/Blackmail	0	0	0	0
Curfew/Loitering/Vagrancy Violations	0			False Pretenses/Swindle/Confidence Game	92	2	4	0
			Ŭ	Credit Card/Automated Teller Machine Fraud	4	0	0	0
Disorderly Conduct	9		0	Impersonation	0	0	0	0
Driving Under the Influence	47		0	Welfare Fraud	0	0	0	0
Drunkenness	0		0	Wire Fraud	2	0	0	0
Family Offenses (Nonviolent)	2			Identity Theft	0	0	0	0
Liquor Law Violations	4		1	Hacking/Computer Invasion	0	0	0	0
Peeping Tom	0		0	Robbery	0	0	0	0
Trespass of Real Property	2		1	Pocket-picking Purse-snatching	0	0	0	0
All Other Offenses	113			Shoplifting	12	3	0	0
Total Group B	180			Theft From Building	19	1	0	0
Total Group B	100		_	Theft From Coin Operated Machine or Device	0	0	0	0
				Theft From Motor Vehicle	33	4	2	0
				Theft of Motor Vehicle Parts/Accessories	81	2	0	0
				All Other Larceny	109	23	29	6
				Motor Vehicle Theft	34	14	5	4
				Stolen Property Offenses	2	2	5	0
				Crimes Against Society	<u> </u>			
				Drug/Narcotic Violations	47	46	48	0
				Drug Equipment Violations	5	5	2	0
				Betting/Wagering Operating/Promoting/Assisting Gambling	0	0	0	0
				Gambling Equipment Violations	0	0	0	0
				Sports Tampering	0	0	0	0
				Pornography/Obscene Material	1	1	1	0
				Prostitution	0	0	0	0
				Assisting or Promoting Prostitution	0	0	0	0
				Purchasing Prostitution	0	0	0	0
				Weapon Law Violations	2	2	0	0
				Animal Cruelty	2	2	1	0
				Total Group A Offenses	955	249	199	42

<sup>(\*)</sup> Offenses are counted using the FBI Units of Count for Crime

<sup>(\*\*)</sup> The 'Arrests' column shows arrests made for incidents during the selected period, regardless of arrest date. Arrest counts for the same period may change over time.

Phippsburg PD - ME0120500 - NIBRS Agency Crime Overview - 2021										
2021 Population Estimate		2,281		Offens	es (*)	Arrests (**)	)			
2021 ropulation Estimate		2,201	Group A Offenses	Reported	Cleared		venile			
Offense Overview			Crimes Against Persons							
Offense Total		21	Murder and Nonnegligent Manslaughter	0	0	0				
			Negligent Manslaughter	0	0	0				
Number Cleared		1	Kidnapping/Abduction	0	0	0				
Percent Cleared		4.76 %	Rape	0	0	0				
Group A Crimes per 100,000		920.6	Sodomy	0	0	0				
population			Sexual Assault With An Object	0	0	0				
			Fondling	0	0	0				
Arrest Overview			Incest	0	0	0				
		2	Statutory Rape	0	0	0				
Total Arrests		3	Aggravated Assault	0	0	0				
Adult Arrests		3	Simple Assault	1	1	1				
Juvenile Arrests		0	Intimidation Human Trafficking, Commercial Sex Acts	5	0	0				
Unknown Age		0	Human Trafficking, Involuntary Servitude	0	0	0				
_			Crimes Against Property	0	0	U				
Arrests per 100,000 population		131.5	Arson	0	0	0				
			Bribery	0	0	0				
Average number offenses/incident		1.11	Burglary/Breaking & Entering	1	0	0				
			Counterfeiting/Forgery	0	0	0				
Group B Arrests			Destruction/Damage/Vandalism of Property	5	0	0				
Offense	Adult .	Juvenile	Embezzlement	0	0	0				
Bad Checks	0	0	Extortion/Blackmail	0	0	0				
Curfew/Loitering/Vagrancy Violations	0	0	False Pretenses/Swindle/Confidence Game	3	0	0				
Disorderly Conduct	0	0	Credit Card/Automated Teller Machine Fraud	0	0	0				
Driving Under the Influence	1	0	Impersonation	0	0	0				
			Welfare Fraud	0	0	0				
Drunkenness	0		Wire Fraud	1	0	0				
Family Offenses (Nonviolent)	0		Identity Theft	0	0	0				
Liquor Law Violations	0	0	Hacking/Computer Invasion	0	0	0				
Peeping Tom	0	0	Robbery	0	0	0				
Trespass of Real Property	0	0	Pocket-picking Purse-snatching	0	0	0				
All Other Offenses	1	0	Shoplifting	0	0	0				
Total Group B	2		Theft From Building	0	0	0				
Total Group B		U	Theft From Coin Operated Machine or Device	0	0	0				
			Theft From Motor Vehicle	1	0	0				
			Theft of Motor Vehicle Parts/Accessories	0	0	0				
			All Other Larceny	1	0	0				
			Motor Vehicle Theft	1	0	0				
			Stolen Property Offenses	0	0	0				
			Crimes Against Society							
			Drug/Narcotic Violations	0	0	0				
			Drug Equipment Violations	0	0	0				
			Betting/Wagering	0	0	0				
			Operating/Promoting/Assisting Gambling	0	0	0				
			Gambling Equipment Violations	0	0	0				
			Sports Tampering	0	0	0				
			Pornography/Obscene Material	0	0	0				
			Prostitution	0	0	0				
			Assisting or Promoting Prostitution	0	0	0				
			Durchasing Prostitution	^	^	0				
			Purchasing Prostitution	0	0	0				
			Purchasing Prostitution Weapon Law Violations Animal Cruelty	0 2 0	0 0	0 0 0				

<sup>(\*)</sup> Offenses are counted using the FBI Units of Count for Crime

<sup>(\*\*)</sup> The 'Arrests' column shows arrests made for incidents during the selected period, regardless of arrest date. Arrest counts for the same period may change over time.

	Piscata	quis SO	ا -	ME0110000 - NIBRS Agency Crime Overvi	ew - 2021				
2021 Population Estimate		9,179			Offens	ses (*)	Arrests (**)		
2021 Copulation Estimate		3,273		Group A Offenses	Reported	Cleared	Adult J	uvenile	
Offense Overview				Crimes Against Persons					
Offense Total		206		Murder and Nonnegligent Manslaughter	0	0	0		
		74		Negligent Manslaughter	0	0	0		
Number Cleared			i	Kidnapping/Abduction	0	0	0		
Percent Cleared		35.92 %		Rape	0	0	0		
Group A Crimes per 100,000		2,244.3		Sodomy	0	0	0		
population				Sexual Assault With An Object	0	0	0		
				Fondling	6	2	1		
Arrest Overview				Incest Statutory Page	0	0	0		
Total Arrests		175		Statutory Rape Aggravated Assault	2	0 2	1		
				Simple Assault	30	23	18		
Adult Arrests		171		Intimidation	43	4	2		
Juvenile Arrests		4		Human Trafficking, Commercial Sex Acts	0	0	0		
Unknown Age		0		Human Trafficking, Involuntary Servitude	0	0	0		
Arrests per 100,000 population		1,906.5		Crimes Against Property					
/ in colo per 100,000 population		2,500.5		Arson	0	0	0		
Average number offences lineident		4.02		Bribery	0	0	0		
Average number offenses/incident		1.03	Ī	Burglary/Breaking & Entering	8	0	1		
Group B Arrests				Counterfeiting/Forgery	0	0	0		
		,	- 1	Destruction/Damage/Vandalism of Property	27	11	9		
Offense	Adult	Juvenile		Embezzlement	0	0	0		
Bad Checks	1		_	Extortion/Blackmail	0	0	0		
Curfew/Loitering/Vagrancy Violations	0	C	~	False Pretenses/Swindle/Confidence Game	3	0	0		
Disorderly Conduct	5	C	v	Credit Card/Automated Teller Machine Fraud	0	0	0		
Driving Under the Influence	35	C	Λ.	Impersonation	0	0	0		
Drunkenness	0	(		Welfare Fraud Wire Fraud	0	0	0		
Family Offenses (Nonviolent)	0			Wire Fraud Identity Theft	0	0	0		
· · · · · · · · · · · · · · · · · · ·				Hacking/Computer Invasion	0	0	0		
Liquor Law Violations	2		_	Robbery	0	0	0		
Peeping Tom	0	C		Pocket-picking	0	0	0		
Trespass of Real Property	3	C		Purse-snatching	0	0	0		
All Other Offenses	66	1		Shoplifting	1	0	0		
Total Group B	112		_	Theft From Building	6	3	0		
				Theft From Coin Operated Machine or Device	0	0	0		
				Theft From Motor Vehicle	8	1	0		
				Theft of Motor Vehicle Parts/Accessories	15	3	0		
				All Other Larceny	28	4	9		
				Motor Vehicle Theft	8	3	0		
				Stolen Property Offenses	0	0	0		
				Crimes Against Society					
				Drug/Narcotic Violations	21		18		
				Drug Equipment Violations	0		0		
				Betting/Wagering	0	0	0		
				Operating/Promoting/Assisting Gambling	0		0		
				Gambling Equipment Violations	0		0		
				Sports Tampering Pornography/Obscene Material	0		0		
				Pornograpny/Obscene Material Prostitution	0	0	0		
				Assisting or Promoting Prostitution	0		0		
				Purchasing Prostitution	0		0		
				Weapon Law Violations	0	0	0		
				Animal Cruelty	0	0	0		

<sup>(\*)</sup> Offenses are counted using the FBI Units of Count for Crime

<sup>(\*\*)</sup> The 'Arrests' column shows arrests made for incidents during the selected period, regardless of arrest date. Arrest counts for the same period may change over time.

	Pittsf	ield PD -	- 1	ME0130400 - NIBRS Agency Crime Overvie	w - 2021			
2021 Population Estimate		3,982			Offens	es (*)	Arrests	(**)
2021 Population Estimate		3,302		Group A Offenses	Reported	Cleared	Adult	Juvenile
Offense Overview				Crimes Against Persons				
Offense Total		72		Murder and Nonnegligent Manslaughter	0	0	0	(
				Negligent Manslaughter	0	0	0	(
Number Cleared		31		Kidnapping/Abduction	0	0	0	(
Percent Cleared		43.06 %		Rape	1	0	0	(
Group A Crimes per 100,000		1,808.1		Sodomy	0	0	0	(
population				Sexual Assault With An Object	0	0	0	(
				Fondling	0	0	0	(
Arrest Overview				Incest	0	0	0	(
Total Arrests		56		Statutory Rape	3	3	3	(
				Aggravated Assault Simple Assault	18	14	8	(
Adult Arrests		54		Intimidation	7	6	2	
Juvenile Arrests		2		Human Trafficking, Commercial Sex Acts	0	0	0	
Unknown Age		0		Human Trafficking, Involuntary Servitude	0	0	0	(
Arrests per 100,000 population		1,406.3		Crimes Against Property				
rarests per 100,000 population		1, 100.5		Arson	0	0	0	(
Average number offenses lineident		4.42		Bribery	0	0	0	(
Average number offenses/incident		1.13		Burglary/Breaking & Entering	4	1	0	(
Group B Arrests				Counterfeiting/Forgery	0	0	0	(
				Destruction/Damage/Vandalism of Property	11	3	3	(
Offense	Adult	Juvenile		Embezzlement	0	0	0	(
Bad Checks	0			Extortion/Blackmail	0	0	0	(
Curfew/Loitering/Vagrancy Violations	0		0	False Pretenses/Swindle/Confidence Game	0	0	0	(
Disorderly Conduct	1		0	Credit Card/Automated Teller Machine Fraud	0	0	0	(
Driving Under the Influence	4		0	Impersonation Welfare Fraud	0	0	0	(
Drunkenness	0		0	Wire Fraud	0	0	0	(
Family Offenses (Nonviolent)	0			Identity Theft	10	0	0	(
iquor Law Violations	1			Hacking/Computer Invasion	0	0	0	(
			0	Robbery	1	1	1	(
Peeping Tom	0		_	Pocket-picking	0	0	0	(
Frespass of Real Property	4		0	Purse-snatching	0	0	0	(
All Other Offenses	25		1	Shoplifting	0	0	0	(
Total Group B	35		1	Theft From Building	3	0	0	(
				Theft From Coin Operated Machine or Device	0	0	0	(
				Theft From Motor Vehicle	0	0	0	(
				Theft of Motor Vehicle Parts/Accessories	0	0	0	(
				All Other Larceny	10	1	1	(
				Motor Vehicle Theft Stolen Property Offenses	0	0	0	
				Crimes Against Society	U	0	U	,
				Drug/Narcotic Violations	2	1	0	(
				Drug Equipment Violations	0	0	0	(
				Betting/Wagering	0	0	0	(
				Operating/Promoting/Assisting Gambling	0	0	0	(
				Gambling Equipment Violations	0	0	0	(
				Sports Tampering	0	0	0	(
				Pornography/Obscene Material	0	0	0	(
				Prostitution	0	0	0	(
				Assisting or Promoting Prostitution	0	0	0	(
				Purchasing Prostitution	0	0	0	(
				Weapon Law Violations	0	0	0	(
				Animal Cruelty	1	0	0	(
				Total Group A Offenses	72	31	19	1

 $<sup>(\</sup>ensuremath{^*}\xspace)$  Offenses are counted using the FBI Units of Count for Crime

<sup>(\*\*)</sup> The 'Arrests' column shows arrests made for incidents during the selected period, regardless of arrest date. Arrest counts for the same period may change over time.

	Portla	and PD -	٠ ١	1E0030500 - NIBRS Agency Crime Overvie	w - 2021			
2021 Population Estimate		66,875			Offens	es (*)	Arrests	s (**)
2021 ropulation Estimate		00,873		Group A Offenses	Reported	Cleared	Adult	Juvenile
Offense Overview				Crimes Against Persons				
Offense Total		2,698		Murder and Nonnegligent Manslaughter	0	0	0	0
		•		Negligent Manslaughter	0	0	0	0
Number Cleared		834		Kidnapping/Abduction	1	0	0	0
Percent Cleared		30.91 %		Rape	22	5	3	2
Group A Crimes per 100,000		4,034.4		Sodomy	2	0	0	0
population				Sexual Assault With An Object	0	0	0	0
				Fondling	14 0	4 0	0	0
Arrest Overview				Incest Statutory Rape	2	0	0	0
Total Arrests		1,612		Aggravated Assault	107	62	54	2
Adult Arrests		1,588		Simple Assault	397	260	238	6
		•		Intimidation	102	32	30	0
Juvenile Arrests		24		Human Trafficking, Commercial Sex Acts	0	0	0	0
Unknown Age		0		Human Trafficking, Involuntary Servitude	0	0	0	0
Arrests per 100,000 population		2,410.5		Crimes Against Property				
				Arson	11	2	2	0
Average number offenses/incident		1.05		Bribery	0	0	0	0
/werage namber offenses/meraent		1.03		Burglary/Breaking & Entering	87	16	17	0
Group B Arrests				Counterfeiting/Forgery	23	1	1	0
Offense	Adult	Juvenile		Destruction/Damage/Vandalism of Property	368	88	68	1
				Embezzlement	1	0	0	0
Bad Checks	0		_	Extortion/Blackmail	7	0	0	0
Curfew/Loitering/Vagrancy Violations	0		0	False Pretenses/Swindle/Confidence Game	52 65	2	2	0
Disorderly Conduct	66		1	Credit Card/Automated Teller Machine Fraud Impersonation	11	0	0	0
Driving Under the Influence	248		0	Welfare Fraud	0	0	0	0
Drunkenness	13		0	Wire Fraud	25	0	0	0
Family Offenses (Nonviolent)	3			Identity Theft	46	0	0	0
Liquor Law Violations	2		0	Hacking/Computer Invasion	0	0	0	0
Peeping Tom	1		0	Robbery	20	6	4	2
Trespass of Real Property	188		_	Pocket-picking	2	0	0	0
All Other Offenses			1	Purse-snatching	1	0	0	0
	306			Shoplifting	200	90	91	1
Total Group B	827		4	Theft From Building	277	20	18	0
				Theft From Coin Operated Machine or Device	0	0	0	0
				Theft From Motor Vehicle Theft of Motor Vehicle Parts/Accessories	239 47	14	13	0
				All Other Larceny	276	26	26	0
				Motor Vehicle Theft	82	10	8	2
				Stolen Property Offenses	5	5	5	0
				Crimes Against Society				
				Drug/Narcotic Violations	177	171	166	2
				Drug Equipment Violations	0	0	0	0
				Betting/Wagering	0	0	0	0
				Operating/Promoting/Assisting Gambling	0	0	0	0
				Gambling Equipment Violations	0	0	0	0
				Sports Tampering	0	0	0	0
				Pornography/Obscene Material	1	1	1	0
				Prostitution Assisting or Promoting Prostitution	0	1	1	0
				Assisting or Promoting Prostitution Purchasing Prostitution	0	0	0	0
				Weapon Law Violations	22	9	5	1
				Animal Cruelty	5	4	2	0
				Total Group A Offenses	2,698	834	761	20

<sup>(\*)</sup> Offenses are counted using the FBI Units of Count for Crime

<sup>(\*\*)</sup> The 'Arrests' column shows arrests made for incidents during the selected period, regardless of arrest date. Arrest counts for the same period may change over time.

2021 Denulation Estimate		0.003		Offens	es (*)	Arrest	s (**)
2021 Population Estimate		8,882	Group A Offenses	Reported	Cleared	Adult	Juvenile
Offense Overview			Crimes Against Persons	перопеш	Olean ea	7100110	Javenne
Offense Total		374	Murder and Nonnegligent Manslaughter	0	0	0	
			Negligent Manslaughter	0	0	0	
Number Cleared		229	Kidnapping/Abduction	0	0	0	
Percent Cleared		61.23 %	Rape	8	4	2	
Group A Crimes per 100,000		4,210.8	Sodomy	0	0	0	
population			Sexual Assault With An Object	0	0	0	
			Fondling	7	2	1	
Arrest Overview			Incest	0	0	0	
		202	Statutory Rape	0	0	0	
Total Arrests		393	Aggravated Assault	9	7	6	
Adult Arrests		367	Simple Assault	54	40	32	
Juvenile Arrests		26	Intimidation Human Trafficking, Commercial Sex Acts	0	23	15 0	
Unknown Age		0	Human Trafficking, Involuntary Servitude	0	0	0	
_			Crimes Against Property	U	U	U	
Arrests per 100,000 population		4,424.7	Arson	0	0	0	
			Bribery	0	0	0	
Average number offenses/incident		1.15	Burglary/Breaking & Entering	15	3	3	
			Counterfeiting/Forgery	0	0	0	
Group B Arrests			Destruction/Damage/Vandalism of Property	48	25	10	
Offense	Adult	Juvenile	Embezzlement	0	0	0	
ad Checks	0	0	Extortion/Blackmail	0	0	0	
urfew/Loitering/Vagrancy Violations	0	0	False Pretenses/Swindle/Confidence Game	10	7	9	
isorderly Conduct	7	0	Credit Card/Automated Teller Machine Fraud	1	1	0	
			Impersonation	2	2	1	
riving Under the Influence	31	0	Welfare Fraud	0	0	0	
runkenness	0	0	Wire Fraud	0	0	0	
amily Offenses (Nonviolent)	0		Identity Theft	0	0	0	
quor Law Violations	3	11		0	0	0	
eeping Tom	0	0	Robbery	0	0	0	
respass of Real Property	17	0	Pocket-picking	0	0	0	
Il Other Offenses	120		Purse-snatching	0	0	0	
			Shoplifting Theft From Building	0	0	0	
otal Group B	178	13	Theft From Coin Operated Machine or Device	0	0	0	
			Theft From Motor Vehicle	3	1	0	
			Theft of Motor Vehicle Parts/Accessories	0	0	0	
			All Other Larceny	113	57	61	
			Motor Vehicle Theft	14	8	7	
			Stolen Property Offenses	0	0	0	
			Crimes Against Society				
			Drug/Narcotic Violations	48	42	39	
			Drug Equipment Violations	3	3	0	
			Betting/Wagering	0	0	0	
			Operating/Promoting/Assisting Gambling	0	0	0	
			Gambling Equipment Violations	0	0	0	
			Sports Tampering	0	0	0	
			Pornography/Obscene Material	2	1	1	
			Prostitution	0	0	0	
			Assisting or Promoting Prostitution	0	0	0	
			Purchasing Prostitution	0	0	0	
			Weapon Law Violations	3	3	2	
			Animal Cruelty  Total Group A Offenses	3 <b>74</b>	0 <b>229</b>	0 189	

<sup>(\*)</sup> Offenses are counted using the FBI Units of Count for Crime

<sup>(\*\*)</sup> The 'Arrests' column shows arrests made for incidents during the selected period, regardless of arrest date. Arrest counts for the same period may change over time.

	Range	eley PD	- N	ME0040400 - NIBRS Agency Crime Overvie	w - 2021			
2021 Population Estimate		1,149			Offens	ses (*)	Arrests	s (**)
2021 ropulation Estimate		1,143		Group A Offenses	Reported	Cleared	Adult	Juvenile
Offense Overview				Crimes Against Persons				
Offense Total		13		Murder and Nonnegligent Manslaughter	0	0	0	0
				Negligent Manslaughter	0	0	0	0
Number Cleared		4		Kidnapping/Abduction	0	0	0	0
Percent Cleared		30.77 %		Rape	0	0	0	0
Group A Crimes per 100,000		1,131.4		Sodomy	0	0	0	0
population				Sexual Assault With An Object	0	0	0	0
				Fondling	0	0	0	0
Arrest Overview				Incest Statutory Page	0	0	0	0
Total Arrests		15		Statutory Rape Aggravated Assault	0	0	0	0
				Simple Assault	4	4	4	0
Adult Arrests		15		Intimidation	1	0	0	0
Juvenile Arrests		0		Human Trafficking, Commercial Sex Acts	0	0	0	0
Unknown Age		0		Human Trafficking, Involuntary Servitude	0	0	0	0
Arrests per 100,000 population		1,305.5		Crimes Against Property				
The second per acceptance of the second per a		_,=====================================		Arson	0	0	0	0
Average number offenses/incident		1.00		Bribery	0	0	0	0
Average number offenses/incident		1.00		Burglary/Breaking & Entering	0	0	0	0
Group B Arrests				Counterfeiting/Forgery	0	0	0	0
	A d di			Destruction/Damage/Vandalism of Property	2	0	0	0
Offense	Adult	Juvenile		Embezzlement	0	0	0	0
Bad Checks	0			Extortion/Blackmail	0	0	0	0
Curfew/Loitering/Vagrancy Violations	0		0	False Pretenses/Swindle/Confidence Game	0	0	0	0
Disorderly Conduct	0		0	Credit Card/Automated Teller Machine Fraud	0	0	0	0
Driving Under the Influence	1		0	Impersonation Welfare Fraud	0	0	0	0
Drunkenness	0		0	Wire Fraud	0	0	0	0
Family Offenses (Nonviolent)	0			Identity Theft	0	0	0	0
Liquor Law Violations	0			Hacking/Computer Invasion	0	0	0	0
			0	Robbery	0	0	0	0
Peeping Tom	0		_	Pocket-picking	0	0	0	0
Trespass of Real Property	1		0	Purse-snatching	0	0	0	0
All Other Offenses	9		0	Shoplifting	0	0	0	0
Total Group B	11		0	Theft From Building	1	0	0	0
				Theft From Coin Operated Machine or Device	0	0	0	0
				Theft From Motor Vehicle	0	0	0	0
				Theft of Motor Vehicle Parts/Accessories	0	0	0	0
				All Other Larceny	4	0	0	0
				Motor Vehicle Theft Stolen Property Offenses	0	0	0	0
				Crimes Against Society	0	U	U	U
				Drug/Narcotic Violations	1	0	0	0
				Drug Equipment Violations	0	0	0	0
				Betting/Wagering	0	0	0	0
				Operating/Promoting/Assisting Gambling	0		0	0
				Gambling Equipment Violations	0	0	0	0
				Sports Tampering	0	0	0	0
				Pornography/Obscene Material	0	0	0	0
				Prostitution	0	0	0	0
				Assisting or Promoting Prostitution	0		0	0
				Purchasing Prostitution	0	0	0	0
				Weapon Law Violations	0	0	0	0
				Animal Cruelty	0	0	0	0
				Total Group A Offenses	13	4	4	0

<sup>(\*)</sup> Offenses are counted using the FBI Units of Count for Crime

<sup>(\*\*)</sup> The 'Arrests' column shows arrests made for incidents during the selected period, regardless of arrest date. Arrest counts for the same period may change over time.

	Kichm	ond PD	- [	ME0120300 - NIBRS Agency Crime Overv	iew - 2021			
2021 Population Estimate		3,493			Offens	es (*)	Arrest	s (**)
2021 i opulation Estimate		3,433		Group A Offenses	Reported	Cleared	Adult	Juvenile
Offense Overview				Crimes Against Persons				
Offense Total		35		Murder and Nonnegligent Manslaughter	0	0	0	(
				Negligent Manslaughter	0	0	0	(
Number Cleared		18		Kidnapping/Abduction	0	0	0	(
Percent Cleared		51.43 %		Rape	0	0	0	(
Group A Crimes per 100,000		1,002.0		Sodomy	0	0	0	(
population				Sexual Assault With An Object	0	0	0	(
				Fondling	0	0	0	(
Arrest Overview				Incest	0	0	0	(
Total Arrests		57		Statutory Rape	0	0	0	(
				Aggravated Assault Simple Assault	1 6	16	7	
Adult Arrests		54		Intimidation	3	3	0	
Juvenile Arrests		3		Human Trafficking, Commercial Sex Acts	0	0	0	
Unknown Age		0		Human Trafficking, Involuntary Servitude	0	0	0	
Arrests per 100,000 population		1,631.8		Crimes Against Property				
Arrests per 100,000 population		1,031.0		Arson	0	0	0	(
A				Bribery	0	0	0	(
Average number offenses/incident		1.03		Burglary/Breaking & Entering	2	0	0	(
Group B Arrests				Counterfeiting/Forgery	0	0	0	(
				Destruction/Damage/Vandalism of Property	7	1	3	(
Offense	Adult	Juvenile		Embezzlement	0	0	0	(
Bad Checks	0		0	Extortion/Blackmail	0	0	0	(
Curfew/Loitering/Vagrancy Violations	0		0	False Pretenses/Swindle/Confidence Game	7	0	0	(
Disorderly Conduct	0		0	Credit Card/Automated Teller Machine Fraud	0	0	0	(
Oriving Under the Influence	18		0	Impersonation	0	0	0	
Drunkenness	0		_	Welfare Fraud	0	0	0	(
				Wire Fraud	0	0	0	(
Family Offenses (Nonviolent)	0			Identity Theft	0	0	0	(
Liquor Law Violations	2		_	Hacking/Computer Invasion Robbery	0	0	0	
Peeping Tom	0		0	Pocket-picking	0	0	0	
Trespass of Real Property	2		0	Purse-snatching	0	0	0	
All Other Offenses	16		1	Shoplifting	2	2	0	
Total Group B	38			Theft From Building	0	0	0	(
Total Group 2			_	Theft From Coin Operated Machine or Device	0	0	0	(
				Theft From Motor Vehicle	0	0	0	(
				Theft of Motor Vehicle Parts/Accessories	0	0	0	(
				All Other Larceny	3	2	4	(
				Motor Vehicle Theft	0	0	0	(
				Stolen Property Offenses	0	0	0	(
				Crimes Against Society				
				Drug/Narcotic Violations	2	2	2	
				Drug Equipment Violations	0	0	0	(
				Betting/Wagering	0	0	0	
				Operating/Promoting/Assisting Gambling	0	0	0	
				Gambling Equipment Violations	0	0	0	
				Sports Tampering	0	0	0	(
				Parnagraphy/Obscana Matarial	^	•	^	
				Pornography/Obscene Material	0	0	0	
				Prostitution	0	0	0	(
				Prostitution Assisting or Promoting Prostitution	0	0	0	(
				Prostitution Assisting or Promoting Prostitution Purchasing Prostitution	0 0 0	0 0 0	0 0 0	(
				Prostitution Assisting or Promoting Prostitution	0	0	0	(

 $<sup>(\</sup>ensuremath{^*}\xspace)$  Offenses are counted using the FBI Units of Count for Crime

<sup>(\*\*)</sup> The 'Arrests' column shows arrests made for incidents during the selected period, regardless of arrest date. Arrest counts for the same period may change over time.

	Rockl	and PD -	· <b>I</b> /	ME0070200 - NIBRS Agency Crime Overvie	w - 2021			
2021 Population Estimate		7,172			Offense	es (*)	Arrests	s (**)
		- ,		Group A Offenses	Reported	Cleared	Adult	Juvenile
Offense Overview				Crimes Against Persons				
Offense Total		344		Murder and Nonnegligent Manslaughter	0	0	0	0
				Negligent Manslaughter	0	0	0	0
Number Cleared		83		Kidnapping/Abduction	0	0	0	0
Percent Cleared		24.13 %		Rape	3	3	0	1
Group A Crimes per 100,000		4,796.4		Sodomy	0	0	0	0
population				Sexual Assault With An Object	0	0	0	0
				Fondling	0	0	0	0
Arrest Overview				Incest	0	0	0	0
Total Arrests		165		Statutory Rape	3	0	2	0
				Aggravated Assault Simple Assault	52	28	12	0
Adult Arrests		161		Intimidation	119	16	8	1
Juvenile Arrests		4		Human Trafficking, Commercial Sex Acts	0	0	0	0
Unknown Age		0		Human Trafficking, Involuntary Servitude	0	0	0	0
Arrests per 100,000 population		2,300.6		Crimes Against Property				
Arrests per 100,000 population		2,300.0		Arson	0	0	0	0
A				Bribery	0	0	0	0
Average number offenses/incident		1.13		Burglary/Breaking & Entering	3	1	1	0
Group B Arrests				Counterfeiting/Forgery	0	0	0	0
				Destruction/Damage/Vandalism of Property	18	2	0	0
Offense	Adult	Juvenile		Embezzlement	0	0	0	0
Bad Checks	1		0	Extortion/Blackmail	0	0	0	0
Curfew/Loitering/Vagrancy Violations	0			False Pretenses/Swindle/Confidence Game	22	2	0	0
Disorderly Conduct	2		0	Credit Card/Automated Teller Machine Fraud	0	0	0	0
Driving Under the Influence	46		0	Impersonation	0	0	0	0
Drunkenness	0		_	Welfare Fraud	0	0	0	0
				Wire Fraud	0	0	0	0
Family Offenses (Nonviolent)	0			Identity Theft	0	0	0	0
Liquor Law Violations	0		_	Hacking/Computer Invasion	0	0	0	0
Peeping Tom	0		0	Robbery Pocket-picking	0	0	0	0
Trespass of Real Property	1			Purse-snatching	0	0	0	0
All Other Offenses	65			Shoplifting	5	2	0	0
Total Group B	115			Theft From Building	3	0	0	0
Court Croup 2			_	Theft From Coin Operated Machine or Device	0	0	0	0
				Theft From Motor Vehicle	12	0	0	0
				Theft of Motor Vehicle Parts/Accessories	2	0	0	0
				All Other Larceny	54	9	6	1
				Motor Vehicle Theft	3	0	0	0
				Stolen Property Offenses	0	0	0	0
				Crimes Against Society				
				Drug/Narcotic Violations	37	16	15	0
				Drug Equipment Violations	2	0	0	0
				Betting/Wagering	0	0	0	0
				Operating/Promoting/Assisting Gambling	0	0	0	0
				Gambling Equipment Violations	0	0	0	0
				Sports Tampering	0	0	0	0
				Pornography/Obscene Material	2	1	0	0
				Prostitution Assisting or Promoting Prostitution	0	0	0	0
				Assisting or Promoting Prostitution  Purchasing Prostitution	0	0	0	0
				Weapon Law Violations	4	2	2	0
				Animal Cruelty	0	0	0	0
				Total Group A Offenses	344	83	46	3
					J-1-1			

<sup>(\*)</sup> Offenses are counted using the FBI Units of Count for Crime

<sup>(\*\*)</sup> The 'Arrests' column shows arrests made for incidents during the selected period, regardless of arrest date. Arrest counts for the same period may change over time.

					Offens	os (*)	Arrest	·c (**)
2021 Population Estimate		3,395		Crown A Offensor		Cleared	Adult	Juvenile
Offense Overview				Group A Offenses	Reported	Cleared	Adult	Juvernie
				Crimes Against Persons	0	0	0	
Offense Total		44		Murder and Nonnegligent Manslaughter Negligent Manslaughter	0	0	0	
Number Cleared		22		Kidnapping/Abduction	0	0	0	
Percent Cleared		50.00 %		Rape	0	0	0	
Group A Crimes per 100,000		1,296.0		Sodomy	0	0	0	
population		1,230.0		Sexual Assault With An Object	0	0	0	
P. P. C. C.				Fondling	0	0	0	
Arrest Overview				Incest	0	0	0	
				Statutory Rape	0	0	0	
Total Arrests		44		Aggravated Assault	0	0	0	
Adult Arrests		44		Simple Assault	8	7	3	
Juvenile Arrests		0		Intimidation	2	2	2	
				Human Trafficking, Commercial Sex Acts	0	0	0	
Unknown Age		0		Human Trafficking, Involuntary Servitude	0	0	0	
Arrests per 100,000 population		1,296.0		Crimes Against Property				
				Arson	0	0	0	
Average number offenses/incident		1.05		Bribery	0	0	0	
				Burglary/Breaking & Entering	3	1	0	
Group B Arrests				Counterfeiting/Forgery	11	5	1	
Offense	Adult	Juvenile		Destruction/Damage/Vandalism of Property Embezzlement	0	0	0	
Bad Checks	0		Ω	Extortion/Blackmail	0	0	0	
Curfew/Loitering/Vagrancy Violations				False Pretenses/Swindle/Confidence Game	0	0	0	
	0		_	Credit Card/Automated Teller Machine Fraud	0	0	0	
Disorderly Conduct	1		0	Impersonation	0	0	0	
Priving Under the Influence	14		0	Welfare Fraud	0	0	0	
runkenness	0		0	Wire Fraud	0	0	0	
amily Offenses (Nonviolent)	0		0	Identity Theft	0	0	0	
iquor Law Violations	0		0	Hacking/Computer Invasion	0	0	0	
Peeping Tom	0		0	Robbery	0	0	0	
Frespass of Real Property			Ŭ	Pocket-picking	0	0	0	
· · · · ·	1		0	Purse-snatching	0	0	0	
All Other Offenses	16		0	Shoplifting	0	0	0	
Fotal Group B	32		0	Theft From Building	0	0	0	
				Theft From Coin Operated Machine or Device	0	0	0	
				Theft From Motor Vehicle	0	0	0	
				Theft of Motor Vehicle Parts/Accessories	1	0	0	
				All Other Larceny	13	3	2	
				Motor Vehicle Theft Stolen Property Offenses	0	1	0	
				Crimes Against Society	U	U	U	
					4	2	2	
				Drug/Narcotic Violations Drug Equipment Violations	1	2	0	
				Betting/Wagering	0		0	
				Operating/Promoting/Assisting Gambling	0	0	0	
				Gambling Equipment Violations	0	0	0	
				Sports Tampering	0	0	0	
				Pornography/Obscene Material	0	0	0	
				Prostitution	0	0	0	
				Assisting or Promoting Prostitution	0	0	0	
				Purchasing Prostitution	0	0	0	
				Weapon Law Violations	0	0	0	
				Animal Cruelty	0	0	0	
				Total Group A Offenses	44	22	12	

<sup>(\*)</sup> Offenses are counted using the FBI Units of Count for Crime

<sup>(\*\*)</sup> The 'Arrests' column shows arrests made for incidents during the selected period, regardless of arrest date. Arrest counts for the same period may change over time.

	Rumf	ord PD -	- 1	/IE0090100 - NIBRS Agency Crime Overvie	w - 2021			
2021 Population Estimate		5,726			Offens	es (*)	Arrest	s (**)
· op a		0,7.20		Group A Offenses	Reported	Cleared	Adult	Juvenile
Offense Overview				Crimes Against Persons				
Offense Total		248		Murder and Nonnegligent Manslaughter	0	0	0	
Number Cleared		45		Negligent Manslaughter	0	0	0	
				Kidnapping/Abduction	0	0	0	
Percent Cleared		18.15 %		Rape	4	0	0	
Group A Crimes per 100,000		4,331.1		Sodomy	0	0	0	
population				Sexual Assault With An Object	0	0	0	
				Fondling	3	0	0	
Arrest Overview				Incest	0	0	0	
Total Arrests		51		Statutory Rape	3	0	3	
				Aggravated Assault Simple Assault	26	7	7	
Adult Arrests		47		Intimidation	81	12	7	
Juvenile Arrests		4		Human Trafficking, Commercial Sex Acts	0	0	0	
Unknown Age		0		Human Trafficking, Involuntary Servitude	0	0	0	
Arrests per 100,000 population		890.7		Crimes Against Property				
Arrests per 100,000 population		030.7		Arson	2	1	0	
				Bribery	0	0	0	
Average number offenses/incident		1.04		Burglary/Breaking & Entering	6	1	3	
Curana B Annosto				Counterfeiting/Forgery	1	1	0	
Group B Arrests				Destruction/Damage/Vandalism of Property	24	3	0	
Offense	Adult	Juvenile		Embezzlement	0	0	0	
Bad Checks	0		0	Extortion/Blackmail	0	0	0	
Curfew/Loitering/Vagrancy Violations	0		0	False Pretenses/Swindle/Confidence Game	6	0	0	
Disorderly Conduct	3		0	Credit Card/Automated Teller Machine Fraud	0	0	0	
Priving Under the Influence	3		0	Impersonation	0	0	0	
			_	Welfare Fraud	0	0	0	
Orunkenness	0		0	Wire Fraud	1	0	0	
family Offenses (Nonviolent)	0			Identity Theft	0	0	0	
iquor Law Violations	0		0	Hacking/Computer Invasion	0	0	0	
Peeping Tom	0		0	Robbery	1	0	0	
Frespass of Real Property	2		0	Pocket-picking	0	0	0	
All Other Offenses	1		_	Purse-snatching	0	0	0	
				Shoplifting That Frank Pullding	10	4	1	
Total Group B	9		U	Theft From Building Theft From Coin Operated Machine or Device	0	0	0	
				Theft From Motor Vehicle	2	0	0	
				Theft of Motor Vehicle Parts/Accessories	1	0	0	
				All Other Larceny	46	3	8	
				Motor Vehicle Theft	1	1	1	
				Stolen Property Offenses	0	0	0	
				Crimes Against Society				
				Drug/Narcotic Violations	24	7	7	
				Drug Equipment Violations	1	1	1	
				Betting/Wagering	0	0	0	
				Operating/Promoting/Assisting Gambling	0	0	0	
				Gambling Equipment Violations	0	0	0	
				Sports Tampering	0	0	0	
				Pornography/Obscene Material	0	0	0	
				Prostitution	0	0	0	
				Assisting or Promoting Prostitution	0	0	0	
				Purchasing Prostitution	0	0	0	
				Weapon Law Violations	1	1	0	
				Animal Cruelty	3	0	0	
				Total Group A Offenses	248	45	38	

<sup>(\*)</sup> Offenses are counted using the FBI Units of Count for Crime

<sup>(\*\*)</sup> The 'Arrests' column shows arrests made for incidents during the selected period, regardless of arrest date. Arrest counts for the same period may change over time.

	Sabat	tus PD -	- 1	/IE0010700 - NIBRS Agency Crime Overvie	w - 2021			
2021 Population Estimate		5,077			Offens	es (*)	Arrests	; (**)
2021 Population Estimate		3,077		Group A Offenses	Reported	Cleared	Adult	Juvenile
Offense Overview				Crimes Against Persons				
Offense Total		50		Murder and Nonnegligent Manslaughter	0	0	0	C
				Negligent Manslaughter	0	0	0	(
Number Cleared		20		Kidnapping/Abduction	0	0	0	C
Percent Cleared		40.00 %		Rape	1	0	0	C
Group A Crimes per 100,000		984.8		Sodomy	0	0	0	(
population				Sexual Assault With An Object	0	0	0	(
				Fondling	0	0	0	(
Arrest Overview				Incest	0	0	0	(
Total Arrests		60		Statutory Rape	0	0	0	(
				Aggravated Assault Simple Assault	14	11	9	1
Adult Arrests		58		Intimidation	9	1	1	(
Juvenile Arrests		2		Human Trafficking, Commercial Sex Acts	0	0	0	
Unknown Age		0		Human Trafficking, Involuntary Servitude	0	0	0	(
Arrests per 100,000 population		1,181.8		Crimes Against Property				
rarests per 100,000 population		1,101.0		Arson	0	0	0	(
Average number offenses/incident		4.04		Bribery	0	0	0	(
Average number offenses/incident		1.04		Burglary/Breaking & Entering	2	1	1	(
Group B Arrests				Counterfeiting/Forgery	0	0	0	C
				Destruction/Damage/Vandalism of Property	10	1	0	(
Offense	Adult	Juvenile		Embezzlement	0	0	0	(
Bad Checks	0		_	Extortion/Blackmail	0	0	0	C
Curfew/Loitering/Vagrancy Violations	0		0	False Pretenses/Swindle/Confidence Game	0	0	0	(
Disorderly Conduct	0		0	Credit Card/Automated Teller Machine Fraud	0	0	0	(
Driving Under the Influence	10		0	Impersonation	1	0	0	(
Drunkenness	0		n	Welfare Fraud Wire Fraud	0	0	0	(
Family Offenses (Nonviolent)	0			Identity Theft	0	0	0	(
•				Hacking/Computer Invasion	0	0	0	(
Liquor Law Violations	0		_	Robbery	0	0	0	(
Peeping Tom	0		0	Pocket-picking	0	0	0	(
Trespass of Real Property	0		0	Purse-snatching	0	0	0	(
All Other Offenses	32		0	Shoplifting	0	0	0	(
Total Group B	42			Theft From Building	0	0	0	(
·				Theft From Coin Operated Machine or Device	0	0	0	(
				Theft From Motor Vehicle	0	0	0	(
				Theft of Motor Vehicle Parts/Accessories	0	0	0	(
				All Other Larceny	5	1	1	(
				Motor Vehicle Theft	1	0	0	
				Stolen Property Offenses	1	0	0	(
				Crimes Against Society				
				Drug/Narcotic Violations	3	3	2	
				Drug Equipment Violations	1	1	1	(
				Betting/Wagering Operating/Promoting/Assisting Gambling	0	0	0	(
				Gambling Equipment Violations	0	0	0	(
				Sports Tampering	0	0	0	(
				Pornography/Obscene Material	0	0	0	
				Prostitution	0	0	0	(
				Assisting or Promoting Prostitution	0	0	0	(
				Purchasing Prostitution	0	0	0	C
				Weapon Law Violations	0	0	0	C
				Animal Cruelty	1	0	0	C
				Total Group A Offenses	50	20	16	2

 $<sup>(\</sup>ensuremath{^*}\xspace)$  Offenses are counted using the FBI Units of Count for Crime

<sup>(\*\*)</sup> The 'Arrests' column shows arrests made for incidents during the selected period, regardless of arrest date. Arrest counts for the same period may change over time.

	Juc	O F D - N	/IL	0160400 - NIBRS Agency Crime Overview	- 2021			
2021 Population Estimate		20,290			Offens	es (*)	Arrest	s (**)
•		-		Group A Offenses	Reported	Cleared	Adult	Juvenile
Offense Overview				Crimes Against Persons				
Offense Total		790		Murder and Nonnegligent Manslaughter	0	0	0	
Number Cleared		243		Negligent Manslaughter	0	0	0	
Percent Cleared		30.76 %		Kidnapping/Abduction	0	0	0	
				Rape Sodomy	3	1	0	
Group A Crimes per 100,000 population		3,893.5		Sexual Assault With An Object	0	0	0	
population				Fondling	10	1	1	
				Incest	0	0	0	
Arrest Overview				Statutory Rape	1	0	0	
Total Arrests		500		Aggravated Assault	17	9	8	
Adult Arrests		474		Simple Assault	110	68	49	
Juvenile Arrests		26		Intimidation	91	31	22	
Unknown Age		0		Human Trafficking, Commercial Sex Acts	0	0	0	
_				Human Trafficking, Involuntary Servitude  Crimes Against Property	U	0	0	
Arrests per 100,000 population		2,464.3		Arson	3	1	0	
				Bribery	0	0	0	
Average number offenses/incident		1.11		Burglary/Breaking & Entering	24	4	2	
Group B Arrests				Counterfeiting/Forgery	17	0	0	
				Destruction/Damage/Vandalism of Property	123	33	11	
Offense	Adult	Juvenile		Embezzlement	1	1	0	
Bad Checks	0			Extortion/Blackmail	1	0	0	
Curfew/Loitering/Vagrancy Violations	0		0	False Pretenses/Swindle/Confidence Game	52	1	0	
isorderly Conduct	5		0	Credit Card/Automated Teller Machine Fraud	10	2	2	
Priving Under the Influence	100		0	Impersonation Welfare Fraud	1	0	0	
Prunkenness	0		0	Wire Fraud	0	0	0	
amily Offenses (Nonviolent)	5			Identity Theft	28	0	0	
iquor Law Violations	1			Hacking/Computer Invasion	0	0	0	
Peeping Tom	0		0	Robbery	3	2	2	
Frespass of Real Property			_	Pocket-picking	2	2	0	
· · · ·	11		0	Purse-snatching	1	0	0	
All Other Offenses	202			Shoplifting	31	16	14	
Total Group B	324		2	Theft From Building	30	3	2	
				Theft From Coin Operated Machine or Device Theft From Motor Vehicle	0	0	0	
				Theft of Motor Vehicle Parts/Accessories	38 19	1	0	
				All Other Larceny	67	5	4	
				Motor Vehicle Theft	12	3	1	
				Stolen Property Offenses	1	1	0	
				Crimes Against Society				
				Drug/Narcotic Violations	56	47	24	
				Drug Equipment Violations	4	2	2	
				Betting/Wagering	0	0	0	
				Operating/Promoting/Assisting Gambling	0	0	0	
				Gambling Equipment Violations	0	0	0	
				Sports Tampering Pornography/Obscene Material	5	0	0	
				Prostitution	0	0	0	
				Assisting or Promoting Prostitution	0	0	0	
				Purchasing Prostitution	0	0	0	
				Weapon Law Violations	7	6	5	
				Animal Cruelty	10	2	0	
				Total Group A Offenses	790	243	150	2

<sup>(\*)</sup> Offenses are counted using the FBI Units of Count for Crime

<sup>(\*\*)</sup> The 'Arrests' column shows arrests made for incidents during the selected period, regardless of arrest date. Arrest counts for the same period may change over time.

	Sagada	hoc SO -	ME0120000 - NIBRS Agency Crime Over	view - 2021			
2021 Population Estimate		13,600		Offense	es (*)	Arrests (*	**)
			Group A Offenses	Reported	Cleared	Adult J	uvenile
Offense Overview			Crimes Against Persons				
Offense Total		252	Murder and Nonnegligent Manslaughter	0	0	0	
Number Cleared		138	Negligent Manslaughter	0	0	0	
			Kidnapping/Abduction	0	0	0	
Percent Cleared		54.76 %	Rape	0	0	0	
Group A Crimes per 100,000		1,852.9	Sodomy	0	0	0	
population			Sexual Assault With An Object Fondling	0	0	0	
			Incest	0	0	0	
Arrest Overview			Statutory Rape	0	0	0	
Total Arrests		230	Aggravated Assault	7	7	5	
Adult Arrests		213	Simple Assault	31	27	20	
Juvenile Arrests		17	Intimidation	67	62	9	
			Human Trafficking, Commercial Sex Acts	0	0	0	
Unknown Age		0	Human Trafficking, Involuntary Servitude	0	0	0	
Arrests per 100,000 population		1,691.2	Crimes Against Property				
			Arson	1	0	0	
Average number offenses/incident		1.08	Bribery	0	0	0	
	,		Burglary/Breaking & Entering	8	1	1	
Group B Arrests			Counterfeiting/Forgery Destruction/Damage/Vandalism of Property	0 26	0 11	0 4	
Offense	Adult	Juvenile	Embezzlement	0	0	0	
Bad Checks	0	0	Extortion/Blackmail	0	0	0	
Curfew/Loitering/Vagrancy Violations	0		False Pretenses/Swindle/Confidence Game	44	0	0	
Disorderly Conduct	4	0	Credit Card/Automated Teller Machine Fraud	5	0	0	
•			Impersonation	0	0	0	
Driving Under the Influence	95	1	Welfare Fraud	0	0	0	
Drunkenness	0		Wilcitada	0	0	0	
Family Offenses (Nonviolent)	2		Identity Theft	0	0	0	
Liquor Law Violations	26	8	Hacking/Computer Invasion	0	0	0	
Peeping Tom	0	0	Robbery	1	0	0	
Trespass of Real Property	5	0	Pocket-picking Purse-snatching	0	0	0	
All Other Offenses	20	4	Shoplifting	2	2	1	
Total Group B	152		Theft From Building	2	2	1	
Total Gloup B	132		Theft From Coin Operated Machine or Device	0	0	0	
			Theft From Motor Vehicle	6	0	0	
			Theft of Motor Vehicle Parts/Accessories	3	0	0	
			All Other Larceny	22	3	2	
			Motor Vehicle Theft	3	1	0	
			Stolen Property Offenses	0	0	0	
			Crimes Against Society				
			Drug/Narcotic Violations	21	21	17	
			Drug Equipment Violations	0	0	0	
			Betting/Wagering Operating/Promoting/Assisting Gambling	0	0	0	
			Gambling Equipment Violations	0	0	0	
			Sports Tampering	0	0	0	
			Pornography/Obscene Material	0	0	0	
			Prostitution	0	0	0	
			Assisting or Promoting Prostitution	0	0	0	
			Purchasing Prostitution	0	0	0	
			Weapon Law Violations	3	1	1	
			Animal Cruelty	0	0	0	
			Total Group A Offenses	252	138	61	

<sup>(\*)</sup> Offenses are counted using the FBI Units of Count for Crime

<sup>(\*\*)</sup> The 'Arrests' column shows arrests made for incidents during the selected period, regardless of arrest date. Arrest counts for the same period may change over time.

	Sanfo	ord PD - I	/IE0160500 - NIBRS Agency Crime Ove	erview - 2021			
2021 Population Estimate		21,300		Offens	es (*)	Arrests	(**)
2021 i opulation Estimate		21,500	Group A Offenses	Reported	Cleared	Adult	Juvenile
Offense Overview			Crimes Against Persons				
Offense Total		1,320	Murder and Nonnegligent Manslaughter	0	0	0	(
		•	Negligent Manslaughter	0	0	0	(
Number Cleared		335	Kidnapping/Abduction	0	0	0	(
Percent Cleared		25.38 %	Rape	16	0	0	
Group A Crimes per 100,000		6,197.2	Sodomy	0	0	0	
population			Sexual Assault With An Object	0	0	0	
			Fondling	12	1	1	
Arrest Overview			Incest Statutent Pana	0	0	0	
Total Arrests		592	Statutory Rape Aggravated Assault	23	0 15	0 12	
			Simple Assault	246	106	82	1
Adult Arrests		544	Intimidation	74	18	9	
Juvenile Arrests		48	Human Trafficking, Commercial Sex Acts	0	0	0	
Unknown Age		0	Human Trafficking, Involuntary Servitude	0	0	0	
Arrests per 100,000 population		2,779.3	Crimes Against Property				
			Arson	2	0	0	(
Average number offenses/incident		1.13	Bribery	0	0	0	
Average number offenses/incluent		1.15	Burglary/Breaking & Entering	37	6	3	4
Group B Arrests			Counterfeiting/Forgery	49	8	3	
	A dul+	Juvenile	Destruction/Damage/Vandalism of Property	218	44	25	:
Offense	Adult		Embezzlement	0	0	0	
ad Checks	1		Extortion/Blackmail	3	1	0	(
Curfew/Loitering/Vagrancy Violations	0	C	False Pretenses/Swindle/Confidence Game	48	2	1	(
isorderly Conduct	5	6	Credit Card/Automated Teller Machine Fraud	40	5	4	(
Priving Under the Influence	27	1	Impersonation Welfare Fraud	3	0	0	(
Prunkenness	0	(	Wire Fraud	0	0	0	
amily Offenses (Nonviolent)	0		Identity Theft	2	0	0	
iquor Law Violations	4		Hacking/Computer Invasion	0	0	0	
•	0		Dobboni	1	0	0	
Peeping Tom			Pocket-picking	0	0	0	(
respass of Real Property	52	1	Purse-snatching	0	0	0	(
II Other Offenses	231		Shoplifting	0	0	0	
Fotal Group B	320	11	Theft From Building	0	0	0	(
			Theft From Coin Operated Machine or Device	0	0	0	(
			Theft From Motor Vehicle	36	3	2	
			Theft of Motor Vehicle Parts/Accessories	13	1	1	
			All Other Larceny Motor Vehicle Theft	414	86	66	
			Stolen Property Offenses	28	6	0	
			Crimes Against Society	0	U	U	,
			Drug/Narcotic Violations	38	25	12	•
			Drug Equipment Violations	9	6	0	
			Betting/Wagering	0	0	0	
			Operating/Promoting/Assisting Gambling	0	0	0	
			Gambling Equipment Violations	0	0	0	
			Sports Tampering	0	0	0	(
			Pornography/Obscene Material	2	0	0	
			Prostitution	1	0	0	(
			Assisting or Promoting Prostitution	0	0	0	
			Purchasing Prostitution	0	0	0	
			Weapon Law Violations	3	2	1	
			Animal Cruelty	0	0	0	(
			Total Group A Offenses	1,320	335	224	37

<sup>(\*)</sup> Offenses are counted using the FBI Units of Count for Crime

<sup>(\*\*)</sup> The 'Arrests' column shows arrests made for incidents during the selected period, regardless of arrest date. Arrest counts for the same period may change over time.

Number Cleared		Scarbor	ough PD	- ME0030700 - NIBRS Agency Crime Overv	riew - 2021			
Chiese Overview	2021 Population Estimate		21 810		Offens	es (*)	Arrests	(**)
Offense Total         7444 Munther Cleared         Market Persons         0 </th <th>2021 Population Estimate</th> <th></th> <th>21,610</th> <th>Group A Offenses</th> <th></th> <th></th> <th></th> <th></th>	2021 Population Estimate		21,610	Group A Offenses				
Mumber Cleaned   248	Offense Overview			Crimes Against Persons				
Number Cleared	Offense Total		7//		0	0	0	0
Percent Cleared								0
Science   Common   Science   Scien	Number Cleared		248	Kidnapping/Abduction	1	0	0	0
Sexual Assault With An Object   0	Percent Cleared		33.33 %	Rape	2	0	0	0
Arrest Overview  Arrest Overview  Adult Arrests Adult Arrests  Adult Arrests  Adult Arrests  Adult Arrests  Adult Arrests  Adult Arrests  Arrest per 100,000 population  Arrests per 100,000 population  Arrest per 100,0	Group A Crimes per 100,000		3,411.3	•	0	0	0	0
Arrest Overview  Total Arrests	population			,				0
Arrest Overledw Total Arrests   395								0
Total Adult Arrests   395	Arrest Overview							
Adult Arrests 383 Simple Assault 48 20 17 1 1 1 1 1 1 1 1 1 1 1 1 1 1 1 1 1 1	Total Arrests		395	•				
Intimidation   1,21   1,22   1,23   0   1,24   1,25   1,								1
See   See				·				0
Unknown Age         0         Human Trafficking, Involuntary Servitude         0         <	Juvenile Arrests		12					0
Average number offenses/incident	Unknown Age		0		0	0	0	0
Average number offenses/incident	Arrests per 100,000 population		1,811.1	Crimes Against Property				
Serial Property   11   1-16	, , , , ,		,	Arson	0	0	0	0
Burglary/Breaking & Entering   20   3   2   0   0	Average number offenses/incident		1 16	Bribery	0	0	0	0
Destruction/Damage/Vandalism of Property	Average number offenses/including		1.10	Burglary/Breaking & Entering	20	3	2	0
Destruction/Damage/Vandalism of Property	Group B Arrests				31	2	0	0
Bad Checks		Adult	luvonilo					0
Curlew/Loitering/Vagrancy Violations   0								0
Credit Card/Automated Teller Machine Fraud								0
Impersonation   33   0   0   Comprising Under the Influence   61   28     Welfare Fraud   0   0   0   0   0   0     Family Offenses (Nonviolent)   0   0   0   0   0   0   0     Family Offenses (Nonviolent)   0   0   0   0   0   0   0   0     Family Offenses (Nonviolent)   0   0   0   0   0   0   0   0     Family Offenses (Nonviolent)   0   0   0   0   0   0   0   0     Family Offenses (Nonviolent)   0   0   0   0   0   0   0   0     Family Offenses   0   0   0   0   0   0   0   0   0     Family Offenses   0   0   0   0   0   0   0   0   0     Foreign Tom	Curfew/Loitering/Vagrancy Violations	0	0					0
Driving Under the Influence         61         2         Welfare Fraud         0         0         0         Company of the Praid         0	Disorderly Conduct	2	0					
Drunkenness         0         0         Wire Fraud         0         0         0         0         Contact of Legistry Frame         0 <td>Driving Under the Influence</td> <td>61</td> <td>2</td> <td>·</td> <td></td> <td></td> <td></td> <td></td>	Driving Under the Influence	61	2	·				
Family Offenses (Nonviolent)         0         0         Identity Theft         0         0         0         0           Liquor Law Violations         3         0         Hacking/Computer Invasion         1         0	Drunkenness	0	0					0
Hacking/Computer Invasion	Family Offenses (Nonviolent)	0						0
Robbery				•	1		0	0
Trespass of Real Property 11 0 Pocket-picking 0 0 0 0 0 0 0 0 0 0 0 0 0 0 0 0 0 0 0					0	0	0	0
All Other Offenses   102   0   Shoplifting   139   82   84   66     Total Group B   179   2   Theft From Building   0   0   0   0   0     Theft From Building   0   0   0   0   0     Theft From Motor Vehicle   24   3   3   3   0     Theft From Motor Vehicle   24   3   3   3   0     Theft From Motor Vehicle   24   3   3   3   0     Theft Offenses   1   0   0   0   0     All Other Larceny   168   33   29   0     Motor Vehicle Theft   3   0   0   0   0     Stolen Property Offenses   1   0   0   0   0     Crimes Against Society     Drug/Narcotic Violations   57   48   32   3     Drug Equipment Violations   4   2   1   0     Betting/Wagering   0   0   0   0   0     Gambling Equipment Violations   0   0   0   0     Gambling Equipment Violations   0   0   0   0     Sports Tampering   0   0   0   0   0     Pornography/Obscene Material   1   0   0   0   0     Prostitution   3   3   3   3   0     Assisting or Promoting Prostitution   0   0   0   0     Weapon Law Violations   2   1   0   0     Meapon Law Violations   2   1   0   0     Animal Cruelty   1   0   0   0     Theft From Building   1   0   0   0     Theft From Coin Operated Machine or Device   0   0   0     Theft From Coin Operated Machine or Device   0   0   0     Theft From Coin Operated Machine or Device   0   0   0     Theft From Coin Operated Machine or Device   0   0   0     Theft From Coin Operated Machine or Device   0   0   0     Theft From Coin Operated Machine or Device   0   0   0     Theft From Coin Operated Machine or Device   0   0   0     Theft From Coin Operated Machine or Device   0   0   0     Theft From Coin Operated Machine or Device   0   0   0     Theft From Coin Operated Machine or Device   0   0   0     Theft From Coin Operated Machine or Device   0   0   0     Theft From Coin Operated Machine or Device   0   0   0     Theft From Coin Operated Machine or Device   0   0   0     Theft From Coin Operated Machine or Device			-	Pocket-picking	0	0	0	0
Total Group B   179   2   Theft From Building   0   0   0   0   0   0   0   0   0					0		0	0
Theft From Coin Operated Machine or Device 0 0 0 0 0 0 1 1 1 1 1 1 1 1 1 1 1 1 1	All Other Offenses	102						6
Theft From Motor Vehicle       24       3       3       0         Theft of Motor Vehicle Parts/Accessories       2       0       0       0         All Other Larceny       168       33       29       0         Motor Vehicle Theft       3       0       0       0         Stolen Property Offenses       1       0       0       0         Crimes Against Society         Drug/Narcotic Violations       57       48       32       3         Drug Equipment Violations       4       2       1       0         Betting/Wagering       0       0       0       0       0         Operating/Promoting/Assisting Gambling       0       0       0       0       0         Gambling Equipment Violations       0       0       0       0       0       0         Sports Tampering       0       0       0       0       0       0       0         Pornography/Obscene Material       1       0       0       0       0       0       0       0         Purchasing Prostitution       0       0       0       0       0       0       0       0       0       0       0	Total Group B	179	2	-				0
Theft of Motor Vehicle Parts/Accessories       2       0       0       0         All Other Larceny       168       33       29       0         Motor Vehicle Theft       3       0       0       0         Stolen Property Offenses       1       0       0       0         Crimes Against Society         Drug/Narcotic Violations       57       48       32       3         Drug Equipment Violations       4       2       1       0         Destting/Wagering       0       0       0       0       0         Operating/Promoting/Assisting Gambling       0       0       0       0       0         Gambling Equipment Violations       0       0       0       0       0       0         Sports Tampering       0       0       0       0       0       0       0       0         Pornography/Obscene Material       1       0       0       0       0       0       0         Assisting or Promoting Prostitution       0       0       0       0       0       0       0       0       0       0       0       0       0       0       0       0       0       0<								0
All Other Larceny       168       33       29       C         Motor Vehicle Theft       3       0       0       0         Stolen Property Offenses       1       0       0       0         Crimes Against Society         Drug/Narcotic Violations       57       48       32       3         Drug Equipment Violations       4       2       1       0         Betting/Wagering       0       0       0       0       0         Operating/Promoting/Assisting Gambling       0       0       0       0       0         Sports Tampering       0       0       0       0       0       0         Pornography/Obscene Material       1       0       0       0       0       0         Prostitution       3       3       3       3       3       3       3       0         Assisting or Promoting Prostitution       0       0       0       0       0       0         Purchasing Prostitution       0       0       0       0       0       0       0         Animal Cruelty       1       0       0       0       0       0       0       0 <td></td> <td></td> <td></td> <td></td> <td></td> <td></td> <td></td> <td></td>								
Motor Vehicle Theft       3       0       0       0         Stolen Property Offenses       1       0       0       0         Crimes Against Society         Drug/Narcotic Violations       57       48       32       3         Drug Equipment Violations       4       2       1       0         Betting/Wagering       0       0       0       0       0         Operating/Promoting/Assisting Gambling       0       0       0       0       0         Gambling Equipment Violations       0       0       0       0       0         Sports Tampering       0       0       0       0       0         Pornography/Obscene Material       1       0       0       0         Prostitution       3       3       3       3         Assisting or Promoting Prostitution       0       0       0       0         Purchasing Prostitution       0       0       0       0         Weapon Law Violations       2       1       0       0         Animal Cruelty       1       0       0       0								0
Stolen Property Offenses       1       0       0       0         Crimes Against Society       Urug/Narcotic Violations       57       48       32       3         Drug Equipment Violations       4       2       1       0         Betting/Wagering       0       0       0       0       0         Operating/Promoting/Assisting Gambling       0       0       0       0       0         Gambling Equipment Violations       0       0       0       0       0       0         Sports Tampering       0       0       0       0       0       0       0         Pornography/Obscene Material       1       0       0       0       0       0         Prostitution       3       3       3       3       3       3       0         Assisting or Promoting Prostitution       0       0       0       0       0         Weapon Law Violations       2       1       0       0         Animal Cruelty       1       0       0       0								0
Crimes Against Society         Drug/Narcotic Violations       57       48       32       3         Drug Equipment Violations       4       2       1       0         Betting/Wagering       0       0       0       0         Operating/Promoting/Assisting Gambling       0       0       0       0         Gambling Equipment Violations       0       0       0       0         Sports Tampering       0       0       0       0         Pornography/Obscene Material       1       0       0       0         Prostitution       3       3       3       3         Assisting or Promoting Prostitution       0       0       0       0         Purchasing Prostitution       0       0       0       0         Weapon Law Violations       2       1       0       0         Animal Cruelty       1       0       0       0								0
Drug/Narcotic Violations       57       48       32       3         Drug Equipment Violations       4       2       1       0         Betting/Wagering       0       0       0       0         Operating/Promoting/Assisting Gambling       0       0       0       0         Gambling Equipment Violations       0       0       0       0         Sports Tampering       0       0       0       0         Pornography/Obscene Material       1       0       0       0         Prostitution       3       3       3       3         Assisting or Promoting Prostitution       0       0       0       0         Purchasing Prostitution       0       0       0       0         Weapon Law Violations       2       1       0       0         Animal Cruelty       1       0       0       0								
Drug Equipment Violations       4       2       1       0         Betting/Wagering       0       0       0       0         Operating/Promoting/Assisting Gambling       0       0       0       0         Gambling Equipment Violations       0       0       0       0         Sports Tampering       0       0       0       0         Pornography/Obscene Material       1       0       0       0         Prostitution       3       3       3       3       3         Assisting or Promoting Prostitution       0       0       0       0         Purchasing Prostitution       0       0       0       0         Weapon Law Violations       2       1       0       0         Animal Cruelty       1       0       0       0				-	57	48	32	3
Betting/Wagering       0       0       0       0         Operating/Promoting/Assisting Gambling       0       0       0       0         Gambling Equipment Violations       0       0       0       0         Sports Tampering       0       0       0       0         Pornography/Obscene Material       1       0       0       0         Prostitution       3       3       3       3       3         Assisting or Promoting Prostitution       0       0       0       0         Purchasing Prostitution       0       0       0       0         Weapon Law Violations       2       1       0       0         Animal Cruelty       1       0       0       0								0
Gambling Equipment Violations       0       0       0       0         Sports Tampering       0       0       0       0         Pornography/Obscene Material       1       0       0       0         Prostitution       3       3       3       3         Assisting or Promoting Prostitution       0       0       0       0         Purchasing Prostitution       0       0       0       0         Weapon Law Violations       2       1       0       0         Animal Cruelty       1       0       0       0					0	0	0	0
Sports Tampering         0         0         0         0         0           Pornography/Obscene Material         1         0         0         0           Prostitution         3         3         3         3           Assisting or Promoting Prostitution         0         0         0         0           Purchasing Prostitution         0         0         0         0           Weapon Law Violations         2         1         0         0           Animal Cruelty         1         0         0         0				Operating/Promoting/Assisting Gambling	0	0	0	0
Pornography/Obscene Material         1         0         0         0           Prostitution         3         3         3         3           Assisting or Promoting Prostitution         0         0         0         0           Purchasing Prostitution         0         0         0         0           Weapon Law Violations         2         1         0         0           Animal Cruelty         1         0         0         0				Gambling Equipment Violations	0	0	0	0
Prostitution       3       0 <t< td=""><td></td><td></td><td></td><td></td><td></td><td></td><td></td><td>0</td></t<>								0
Assisting or Promoting Prostitution 0 0 0 0 0 0 0 0 0 0 0 0 0 0 0 0 0 0 0								0
Purchasing Prostitution         0         0         0         0           Weapon Law Violations         2         1         0         0           Animal Cruelty         1         0         0         0								0
Weapon Law Violations         2         1         0         0           Animal Cruelty         1         0         0         0								0
Animal Cruelty 1 0 0 0								0
								0
								10

<sup>(\*)</sup> Offenses are counted using the FBI Units of Count for Crime

<sup>(\*\*)</sup> The 'Arrests' column shows arrests made for incidents during the selected period, regardless of arrest date. Arrest counts for the same period may change over time.

	Sears	port PD	- [	ME0140200 - NIBRS Agency Crime Overvie	w - 2021			
2021 Population Estimate		2,635			Offens	ses (*)	Arrests	(**)
2021 Population Estimate		2,033		Group A Offenses	Reported	Cleared	Adult	Juvenile
Offense Overview				Crimes Against Persons				
Offense Total		6		Murder and Nonnegligent Manslaughter	0	0	0	(
				Negligent Manslaughter	0	0	0	(
Number Cleared		2		Kidnapping/Abduction	0	0	0	(
Percent Cleared		33.33 %		Rape	0	0	0	(
Group A Crimes per 100,000		227.7		Sodomy	0	0	0	(
population				Sexual Assault With An Object	0	0	0	(
				Fondling	0	0	0	(
Arrest Overview				Incest	0	0	0	(
Total Arrests		0		Statutory Rape	0	0	0	
				Aggravated Assault Simple Assault	2	0	0	
Adult Arrests		0		Intimidation	0	0	0	
Juvenile Arrests		0		Human Trafficking, Commercial Sex Acts	0	0	0	
Unknown Age		0		Human Trafficking, Involuntary Servitude	0	0	0	
Arrests per 100,000 population		0.0		Crimes Against Property				
2003 per 100,000 population		0.0		Arson	0	0	0	(
A		4.00		Bribery	0	0	0	
Average number offenses/incident		1.00		Burglary/Breaking & Entering	0	0	0	(
Group B Arrests				Counterfeiting/Forgery	0	0	0	(
				Destruction/Damage/Vandalism of Property	0	0	0	(
Offense	Adult	Juvenile		Embezzlement	1	1	0	(
Bad Checks	0		_	Extortion/Blackmail	0	0	0	(
Curfew/Loitering/Vagrancy Violations	0		0	False Pretenses/Swindle/Confidence Game	0	0	0	(
Disorderly Conduct	0		0	Credit Card/Automated Teller Machine Fraud	0	0	0	(
Driving Under the Influence	0		0	Impersonation	0	0	0	(
Orunkenness	0		n	Welfare Fraud Wire Fraud	0	0	0	(
Family Offenses (Nonviolent)	0			Identity Theft	0	0	0	(
•				Hacking/Computer Invasion	0	0	0	
iquor Law Violations	0		_	Robbery	0	0	0	(
Peeping Tom	0		0	Pocket-picking	0	0	0	(
Trespass of Real Property	0		0	Purse-snatching	0	0	0	(
All Other Offenses	0		0	Shoplifting	0	0	0	
Total Group B	0			Theft From Building	0	0	0	(
				Theft From Coin Operated Machine or Device	0	0	0	(
				Theft From Motor Vehicle	0	0	0	
				Theft of Motor Vehicle Parts/Accessories	3	0	0	
				All Other Larceny	0	0	0	
				Motor Vehicle Theft	0		0	
				Stolen Property Offenses	0	0	0	(
				Crimes Against Society				
				Drug/Narcotic Violations	0	0	0	(
				Drug Equipment Violations	0	0	0	(
				Betting/Wagering Operating/Promoting/Assisting Gambling	0	0	0	(
				Gambling Equipment Violations	0	0	0	(
				Sports Tampering	0	0	0	(
				Pornography/Obscene Material	0	0	0	(
				Prostitution	0	0	0	(
				Assisting or Promoting Prostitution	0		0	(
				Purchasing Prostitution	0	0	0	(
				Weapon Law Violations	0	0	0	(
				Animal Cruelty	0	0	0	(
				Total Group A Offenses	6	2	0	(

 $<sup>(\</sup>ensuremath{^*}\xspace)$  Offenses are counted using the FBI Units of Count for Crime

<sup>(\*\*)</sup> The 'Arrests' column shows arrests made for incidents during the selected period, regardless of arrest date. Arrest counts for the same period may change over time.

	Skowhe	egan PD -	- N	ME0130200 - NIBRS Agency Crime Overv	iew - 2021			
2021 Population Estimate		8,205			Offens	es (*)	Arrests (	(**)
2021 i opulation Estimate		0,203	G	Group A Offenses	Reported	Cleared	Adult	Juvenile
Offense Overview			c	Crimes Against Persons				
Offense Total		599	Ν	Aurder and Nonnegligent Manslaughter	0	0	0	
				Negligent Manslaughter	0	0	0	
Number Cleared		177	K	(idnapping/Abduction	0	0	0	
Percent Cleared		29.55 %		Rape	3	0	0	
Group A Crimes per 100,000		7,300.4		Sodomy	0	0	0	
population				Sexual Assault With An Object	0	0	0	
				ondling ncest	5	0	0	
Arrest Overview				Statutory Rape	1	0	0	
Total Arrests		261		Aggravated Assault	4	4	5	
Adult Arrests		233		Simple Assault	103	45	29	
			Īr	ntimidation	53	10	3	
Juvenile Arrests		28	Н	Human Trafficking, Commercial Sex Acts	0	0	0	
Unknown Age		0		Human Trafficking, Involuntary Servitude	0	0	0	
Arrests per 100,000 population		3,181.0	C	Crimes Against Property				
				Arson	0	0	0	
Average number offenses/incident		1.16		Bribery	0	0	0	
				Burglary/Breaking & Entering	17	5	3	
Group B Arrests			_	Counterfeiting/Forgery Destruction/Damage/Vandalism of Property	8	0	0 8	
Offense	Adult	Juvenile		Embezzlement	104	31	0	
Bad Checks	0	0		extortion/Blackmail	0	0	0	
Curfew/Loitering/Vagrancy Violations	0		_	alse Pretenses/Swindle/Confidence Game	18	3	3	
Disorderly Conduct	12	0		Credit Card/Automated Teller Machine Fraud	5	0	0	
Driving Under the Influence			_ Ir	mpersonation	0	0	0	
	24	0	_ V	Welfare Fraud	1	0	0	
Orunkenness	0			Vire Fraud	0	0	0	
Family Offenses (Nonviolent)	0		_	dentity Theft	1	0	0	
iquor Law Violations	0	1		Hacking/Computer Invasion	0	0	0	
Peeping Tom	0	0	, –	Robbery Pocket-picking	6	0	0	
Trespass of Real Property	10	1		Purse-snatching	0	0	0	
All Other Offenses	77	4		Shoplifting	6	5	5	
Total Group B	123	6		Theft From Building	0	0	0	
-			Т	heft From Coin Operated Machine or Device	0	0	0	
			Т	heft From Motor Vehicle	19	5	5	
				heft of Motor Vehicle Parts/Accessories	2	1	0	
				All Other Larceny	183	31	22	
				Motor Vehicle Theft	8	1	0	
				Stolen Property Offenses Crimes Against Society	U	U	U	
				Orug/Narcotic Violations	26	20	17	
				Drug Equipment Violations	21	14	8	
				Betting/Wagering	0	0	0	
				Operating/Promoting/Assisting Gambling	0	0	0	
				Gambling Equipment Violations	0	0	0	
				Sports Tampering	0	0	0	
				Pornography/Obscene Material	1	0	0	
				Prostitution	0	0	0	
				Assisting or Promoting Prostitution	0	0	0	
				Purchasing Prostitution  Weapon Law Violations	0	0	0 1	
				Animal Cruelty	0	0	0	
				Total Group A Offenses	599	177	110	2
			•		333	1,,	110	

<sup>(\*)</sup> Offenses are counted using the FBI Units of Count for Crime

<sup>(\*\*)</sup> The 'Arrests' column shows arrests made for incidents during the selected period, regardless of arrest date. Arrest counts for the same period may change over time.

	Some	rset SO -	N	ME0130000 - NIBRS Agency Crime Overvie	w - 2021			
2021 Population Estimate		32,495			Offens	es (*)	Arrests	; (**)
2021 r opulation Estimate		32,433		Group A Offenses	Reported	Cleared	Adult	Juvenile
Offense Overview				Crimes Against Persons				
Offense Total		1,003		Murder and Nonnegligent Manslaughter	0	0	0	0
		,		Negligent Manslaughter	0	0	0	0
Number Cleared		542		Kidnapping/Abduction	0	0	0	0
Percent Cleared		54.04 %		Rape	14	8	3	0
Group A Crimes per 100,000		3,086.6		Sodomy	2	1	1	0
population				Sexual Assault With An Object	0	0	0	0
				Fondling	15	4	1	1
Arrest Overview				Incest	0	0	0	0
Total Arrests		655		Statutory Rape	6	5	3	0
				Aggravated Assault	17	14	8	0
Adult Arrests		605		Simple Assault Intimidation	219 110	168 76	85 19	5
Juvenile Arrests		50		Human Trafficking, Commercial Sex Acts	0	0	0	0
Unknown Age		0		Human Trafficking, Involuntary Servitude	0	0	0	0
Arrests per 100,000 population		2,015.7		Crimes Against Property				
Arrests per 100,000 population		2,013.7		Arson	1	0	0	0
				Bribery	0	0	0	0
Average number offenses/incident		1.10		Burglary/Breaking & Entering	42	13	11	7
Group P Arrosts				Counterfeiting/Forgery	6	3	1	0
Group B Arrests				Destruction/Damage/Vandalism of Property	207	97	20	14
Offense	Adult	Juvenile	j	Embezzlement	0	0	0	0
Bad Checks	1	0	)	Extortion/Blackmail	0	0	0	0
Curfew/Loitering/Vagrancy Violations	0	0	•	False Pretenses/Swindle/Confidence Game	30	9	3	0
Disorderly Conduct	16	0	)	Credit Card/Automated Teller Machine Fraud	8	2	0	0
Driving Under the Influence	94	0	٦.	Impersonation	0	0	0	0
Drunkenness	0		_	Welfare Fraud	0	0	0	0
				Wire Fraud	0	0	0	0
Family Offenses (Nonviolent)	1		_	Identity Theft	0	0	0	0
Liquor Law Violations	3	1	- 1	Hacking/Computer Invasion	0	0	0	0
Peeping Tom	0	0		Robbery Pocket-picking	0	1 0	0	0
Trespass of Real Property	11	2		Purse-snatching	0	0	0	0
All Other Offenses	259	7		Shoplifting	0	0	0	0
Total Group B	385			Theft From Building	0	0	0	0
Total Group B	303			Theft From Coin Operated Machine or Device	0	0	0	0
				Theft From Motor Vehicle	9	0	0	0
				Theft of Motor Vehicle Parts/Accessories	1	0	0	0
				All Other Larceny	221	72	28	8
			ĺ	Motor Vehicle Theft	31	15	5	1
				Stolen Property Offenses	0	0	0	0
				Crimes Against Society				
			Ì	Drug/Narcotic Violations	43	41	28	0
			Ī	Drug Equipment Violations	5	5	0	0
				Betting/Wagering	0	0	0	0
				Operating/Promoting/Assisting Gambling	0	0	0	0
				Gambling Equipment Violations	0	0	0	0
				Sports Tampering	0	0	0	0
				Pornography/Obscene Material	3	1	0	0
				Prostitution Assisting or Promoting Prostitution	0	0	0	0
				Assisting or Promoting Prostitution Purchasing Prostitution	0	0	0	0
				Weapon Law Violations	9	7	3	0
				Animal Cruelty	0	0	0	0
				Total Group A Offenses	1,003	542	220	40
				. 3.2. 3. 3. 3. 4. 5. 1. 6. 1. 5. 5. 5. 5. 5. 5. 5. 5. 5. 5. 5. 5. 5.	1,000	342	220	70

<sup>(\*)</sup> Offenses are counted using the FBI Units of Count for Crime

<sup>(\*\*)</sup> The 'Arrests' column shows arrests made for incidents during the selected period, regardless of arrest date. Arrest counts for the same period may change over time.

	South B	erwick P	D	- ME0161300 - NIBRS Agency Crime Over	view - 202	1		
2021 Population Estimate		7,654			Offens	es (*)	Arrests	(**)
2021 i opulation Estimate		7,054		Group A Offenses	Reported	Cleared	Adult	Juvenile
Offense Overview				Crimes Against Persons				
Offense Total		115		Murder and Nonnegligent Manslaughter	0	0	0	(
				Negligent Manslaughter	0	0	0	(
Number Cleared		28		Kidnapping/Abduction	0	0	0	(
Percent Cleared		24.35 %		Rape	3	0	0	(
Group A Crimes per 100,000		1,502.5		Sodomy	0	0	0	(
population				Sexual Assault With An Object	0	0	0	(
				Fondling	0	0	0	
Arrest Overview				Incest	0	0	0	
Total Arrests		60		Statutory Rape	0	0	0	
				Aggravated Assault Simple Assault	24	18	10	
Adult Arrests		49		Intimidation	9	18	10	
Juvenile Arrests		11		Human Trafficking, Commercial Sex Acts	0	0	0	
Unknown Age		0		Human Trafficking, Involuntary Servitude	0	0	0	
Arrests per 100,000 population		783.9		Crimes Against Property	i		Ĭ	
Arrests per 100,000 population		103.3		Arson	0	0	0	(
				Bribery	0	0	0	
Average number offenses/incident		1.14		Burglary/Breaking & Entering	6	1	0	
Cuerra B Auresta				Counterfeiting/Forgery	1	0	0	
Group B Arrests				Destruction/Damage/Vandalism of Property	19	4	1	
Offense	Adult	Juvenile		Embezzlement	0	0	0	
Bad Checks	0		0	Extortion/Blackmail	1	0	0	
Curfew/Loitering/Vagrancy Violations	0		0	False Pretenses/Swindle/Confidence Game	5	0	0	
Disorderly Conduct	0		0	Credit Card/Automated Teller Machine Fraud	1	0	0	(
Priving Under the Influence	11		0	Impersonation	0	0	0	
Orunkenness	0		_	Welfare Fraud	0	0	0	
				Wire Fraud	1	0	0	
amily Offenses (Nonviolent)	0			Identity Theft	5	0	0	
iquor Law Violations	0		_	Hacking/Computer Invasion	0	0	0	
Peeping Tom	0		0	Robbery Pocket-picking	0	0	0	
Frespass of Real Property	1		2	Purse-snatching	0	0	0	
All Other Offenses	21		0	Shoplifting	0	0	0	
Total Group B	33			Theft From Building	3	0	0	
otal Gloup B			•	Theft From Coin Operated Machine or Device	0	0	0	(
				Theft From Motor Vehicle	1	0	0	
				Theft of Motor Vehicle Parts/Accessories	6	0	0	
				All Other Larceny	20	1	0	
				Motor Vehicle Theft	3	0	0	
				Stolen Property Offenses	1	1	2	
				Crimes Against Society				
				Drug/Narcotic Violations	3	1	1	
				Drug Equipment Violations	0	0	0	
				Betting/Wagering	0	0	0	(
				Operating/Promoting/Assisting Gambling	0	0	0	
				Gambling Equipment Violations	0	0	0	
				Sports Tampering	0	0	0	(
				Pornography/Obscene Material	0	0	0	(
				Prostitution Assisting Prostitution	0	0	0	
				Assisting or Promoting Prostitution	0	0	0	
				Purchasing Prostitution Weapon Law Violations	0	0	0	
				Animal Cruelty	0	0	0	(
				Total Group A Offenses	115	28	16	
				Total Group A Offenses	113	20	10	

<sup>(\*)</sup> Offenses are counted using the FBI Units of Count for Crime

<sup>(\*\*)</sup> The 'Arrests' column shows arrests made for incidents during the selected period, regardless of arrest date. Arrest counts for the same period may change over time.

2021 Population Estimate		26,048		Offens	es (*)	Arrest	s (**)
2021 Population Estimate		20,048	Group A Offenses	Reported	Cleared	Adult	Juvenile
Offense Overview			Crimes Against Persons		5.5		
Offense Total		1 001	Murder and Nonnegligent Manslaughter	0	0	0	
		1,001	Negligent Manslaughter	0	0	0	
Number Cleared		343	Kidnapping/Abduction	4	3	3	
Percent Cleared		34.27 %	Rape	10	4	0	
Group A Crimes per 100,000		3,842.9	Sodomy	4	1	1	
population		,	Sexual Assault With An Object	1	0	0	
			Fondling	8	1	1	
Arrest Overview			Incest	0	0	0	
		F.C.7	Statutory Rape	0	0	0	
Total Arrests		567	Aggravated Assault	35	18	14	
Adult Arrests		543	Simple Assault	103	74	54	
Juvenile Arrests		24	Intimidation	42 0	20	13	
Unknown Age		0	Human Trafficking, Commercial Sex Acts Human Trafficking, Involuntary Servitude	0	0	0	
_			Crimes Against Property	U	U	U	
Arrests per 100,000 population		2,176.8		1	0		
			Arson Bribery	0	0	0	
Average number offenses/incident		1.08	Burglary/Breaking & Entering	21	5	5	
			Counterfeiting/Forgery	15	2	2	
Group B Arrests			Destruction/Damage/Vandalism of Property	172	27	15	
Offense	Adult	Juvenile	Embezzlement	6	3	3	
ad Checks	0	0	Extortion/Blackmail	0	0	0	
Curfew/Loitering/Vagrancy Violations	0		False Pretenses/Swindle/Confidence Game	25	3	2	
Disorderly Conduct	31	0	Credit Card/Automated Teller Machine Fraud	34	3	1	
			Impersonation	27	3	2	
riving Under the Influence	86	1	Welfare Fraud	0	0	0	
runkenness	0	0	Wire Fraud	52	1	0	
amily Offenses (Nonviolent)	5		Identity Theft	0	0	0	
iquor Law Violations	5	5	Hacking/Computer Invasion	0	0	0	
Peeping Tom	0	0	Robbery	6	3	4	
respass of Real Property	40	0	Pocket-picking	0	0	0	
All Other Offenses	105	0	Purse-snatching	0	0	0	
		0	siiopiiitiii 6	116	62	62	
Total Group B	272	6	Theft From Building	59	4_	3	
			Theft From Coin Operated Machine or Device Theft From Motor Vehicle	45	0 2	0	
			Theft of Motor Vehicle Parts/Accessories	20	0	0	
			All Other Larceny	63	10	7	
			Motor Vehicle Theft	30	9	7	
			Stolen Property Offenses	5	3	3	
			Crimes Against Society				
			Drug/Narcotic Violations	76	70	59	
			Drug Equipment Violations	6	5	3	
			Betting/Wagering	0	0	0	
			Operating/Promoting/Assisting Gambling	0	0	0	
			Gambling Equipment Violations	0	0	0	
			Sports Tampering	0	0	0	
			Pornography/Obscene Material	3	0	0	
			Prostitution	0	0	0	
			Assisting or Promoting Prostitution	0	0	0	
			Purchasing Prostitution	0	0	0	
			Weapon Law Violations	10	6	5	
			Animal Cruelty	1	1	1	

<sup>(\*)</sup> Offenses are counted using the FBI Units of Count for Crime

<sup>(\*\*)</sup> The 'Arrests' column shows arrests made for incidents during the selected period, regardless of arrest date. Arrest counts for the same period may change over time.

2021 Population Estimate		1,796			Offens	es (*)	Arrests (**)		
2021 Population Estimate		1,750		Group A Offenses	Reported	Cleared	Adult	Juvenile	
Offense Overview				Crimes Against Persons					
Offense Total		18		Murder and Nonnegligent Manslaughter	0	0	0		
				Negligent Manslaughter	0	0	0		
Number Cleared		0		Kidnapping/Abduction	0	0	0		
Percent Cleared		0.00 %		Rape	0	0	0		
Group A Crimes per 100,000		1,002.2		Sodomy	0	0	0		
population				Sexual Assault With An Object	0	0	0		
				Fondling	1	0	0		
Arrest Overview				Incest	0	0	0		
		_		Statutory Rape	0	0	0		
Total Arrests		5		Aggravated Assault	0	0	0		
Adult Arrests		5		Simple Assault	1	0	0		
Juvenile Arrests		0		Intimidation Human Trafficking, Commercial Sex Acts	0	0	0		
Unknown Age		0		Human Trafficking, Involuntary Servitude	0	0	0		
<u> </u>				Crimes Against Property	J	U	J		
Arrests per 100,000 population		278.4		Arson	0	0	0		
				Bribery	0	0	0		
Average number offenses/incident		1.06		Burglary/Breaking & Entering	1	0	0		
				Counterfeiting/Forgery	0	0	0		
Group B Arrests				Destruction/Damage/Vandalism of Property	0	0	0		
Offense	Adult	Juvenile		Embezzlement	0	0	0		
Bad Checks	0		0	Extortion/Blackmail	0	0	0		
Curfew/Loitering/Vagrancy Violations	0		0	False Pretenses/Swindle/Confidence Game	1	0	0		
Disorderly Conduct	0		0	Credit Card/Automated Teller Machine Fraud	0	0	0		
Driving Under the Influence	0		0	Impersonation	0	0	0		
			_	Welfare Fraud	0	0	0		
Drunkenness	0			Wire Fraud	0	0	0		
Family Offenses (Nonviolent)	0			Identity Theft	0	0	0		
iquor Law Violations	0		_	Hacking/Computer Invasion	0	0	0		
Peeping Tom	0		υ	Robbery	0	0	0		
Trespass of Real Property	0		$\sim$	Pocket-picking Purse-snatching	0	0	0		
All Other Offenses	5			Shoplifting	0	0	0		
Total Group B	5			Theft From Building	1	0	0		
Total Gloup B			•	Theft From Coin Operated Machine or Device	0	0	0		
				Theft From Motor Vehicle	1	0	0		
				Theft of Motor Vehicle Parts/Accessories	0	0	0		
				All Other Larceny	2	0	0		
				Motor Vehicle Theft	0	0	0		
				Stolen Property Offenses	0	0	0		
				Crimes Against Society					
				Drug/Narcotic Violations	8	0	0		
				Drug Equipment Violations	0	0	0		
				Betting/Wagering	0	0	0		
				Operating/Promoting/Assisting Gambling	0	0	0		
				Gambling Equipment Violations	0	0	0		
				Sports Tampering	0	0	0		
				Pornography/Obscene Material	0	0	0		
				Prostitution	0	0	0		
				Assisting or Promoting Prostitution	0	0	0		
				Purchasing Prostitution  Weapon Law Violations	0	0	0		
				Weapon Law Violations Animal Cruelty	0	0	0		
				rammar crucity	U	U	U		

<sup>(\*)</sup> Offenses are counted using the FBI Units of Count for Crime

<sup>(\*\*)</sup> The 'Arrests' column shows arrests made for incidents during the selected period, regardless of arrest date. Arrest counts for the same period may change over time.

Thomaston PD - ME0070300 - NIBRS Agency Crime Overview - 2021											
2021 Population Estimate		2,761			Offense	s (*)	Arrests (**)				
		_,		Group A Offenses	Reported	Cleared	Adult Ju	ıvenile			
Offense Overview				Crimes Against Persons							
Offense Total		61		Murder and Nonnegligent Manslaughter	0	0	0				
Number Cleared		8		Negligent Manslaughter	0	0	0				
				Kidnapping/Abduction	0	0	0				
Percent Cleared		13.11 %		Rape	0	0	0				
Group A Crimes per 100,000		2,209.3		Sodomy	0	0	0				
population				Sexual Assault With An Object Fondling	0	0	0				
				Incest	0	0	0				
Arrest Overview				Statutory Rape	0	0	0				
Total Arrests		19		Aggravated Assault	1	1	1				
Adult Arrests		19		Simple Assault	2	1	1				
Juvenile Arrests		0		Intimidation	5	1	0				
				Human Trafficking, Commercial Sex Acts	0	0	0				
Unknown Age		0		Human Trafficking, Involuntary Servitude	0	0	0				
Arrests per 100,000 population		688.2		Crimes Against Property							
				Arson	0	0	0				
Average number offenses/incident		1.00		Bribery	0	0	0				
,				Burglary/Breaking & Entering	0	0	0				
Group B Arrests				Counterfeiting/Forgery  Destruction/Damage/Vandalism of Property	6	0	0				
Offense	Adult	Juvenile		Embezzlement	0	0	0				
Bad Checks	0			Extortion/Blackmail	0	0	0				
Curfew/Loitering/Vagrancy Violations	0		_	False Pretenses/Swindle/Confidence Game	3	0	0				
Disorderly Conduct	1			Credit Card/Automated Teller Machine Fraud	0	0	0				
			Ŭ	Impersonation	0	0	0				
Driving Under the Influence	5		0	Welfare Fraud	0	0	0				
Drunkenness	0			Wire Fraud	0	0	0				
Family Offenses (Nonviolent)	0			Identity Theft	0	0	0				
Liquor Law Violations	0		-	Hacking/Computer Invasion	0	0	0				
Peeping Tom	0		υ	Robbery	0	0	0				
Trespass of Real Property	1		$\sim$	Pocket-picking Purse-snatching	0	0	0				
All Other Offenses	5			Shoplifting	1	0	0				
Total Group B	12			Theft From Building	0	0	0				
Total Group B				Theft From Coin Operated Machine or Device	0	0	0				
				Theft From Motor Vehicle	1	0	0				
				Theft of Motor Vehicle Parts/Accessories	1	0	0				
				All Other Larceny	37	4	4				
				Motor Vehicle Theft	2	0	0				
				Stolen Property Offenses	0	0	0				
				Crimes Against Society							
				Drug/Narcotic Violations	1	1	1				
				Drug Equipment Violations	0	0	0				
				Betting/Wagering	0	0	0				
				Operating/Promoting/Assisting Gambling Gambling Equipment Violations	0	0	0				
				Sports Tampering	0	0	0				
				Pornography/Obscene Material	0	0	0				
				Prostitution	0	0	0				
				Assisting or Promoting Prostitution	0	0	0				
				Purchasing Prostitution	0	0	0				
				Weapon Law Violations	0	0	0				
				Animal Cruelty	0	0	0				
				Total Group A Offenses	61	8	7				

<sup>(\*)</sup> Offenses are counted using the FBI Units of Count for Crime

<sup>(\*\*)</sup> The 'Arrests' column shows arrests made for incidents during the selected period, regardless of arrest date. Arrest counts for the same period may change over time.

		iaiii i D		ME0120200 - NIBRS Agency Crime Overvie					
2021 Population Estimate		8,960			Offens	ses (*)	Arrests (**)		
				Group A Offenses	Reported	Cleared	Adult	Juvenile	
Offense Overview				Crimes Against Persons					
Offense Total		207		Murder and Nonnegligent Manslaughter	0	0	0		
Number Cleared		115		Negligent Manslaughter	0	0	0		
Percent Cleared		55.56 %		Kidnapping/Abduction	0	0	0		
				Rape Sodomy	0	0	0		
Group A Crimes per 100,000 population		2,310.3		Sexual Assault With An Object	0	0	0		
population				Fondling	0	0	0		
				Incest	0	0	0		
Arrest Overview				Statutory Rape	0	0	0		
Total Arrests		151		Aggravated Assault	8	6	4		
Adult Arrests		129		Simple Assault	23	18	14		
Juvenile Arrests		22		Intimidation	50	44	4		
				Human Trafficking, Commercial Sex Acts	0	0	0		
Unknown Age		0		Human Trafficking, Involuntary Servitude	0	0	0		
Arrests per 100,000 population		1,685.3		Crimes Against Property					
				Arson	0	0	0		
Average number offenses/incident		1.07		Bribery	0	0	0		
				Burglary/Breaking & Entering	4	0	0		
Group B Arrests				Counterfeiting/Forgery Destruction/Damage/Vandalism of Property	20	15	0		
Offense	Adult	Juvenile		Embezzlement	0	0	0		
Bad Checks	0			Extortion/Blackmail	0	0	0		
Curfew/Loitering/Vagrancy Violations	0			False Pretenses/Swindle/Confidence Game	14	2	1		
			_	Credit Card/Automated Teller Machine Fraud	0	0	0		
Disorderly Conduct	1		U	Impersonation	0	0	0		
Priving Under the Influence	36			Welfare Fraud	0	0	0		
Prunkenness	0		0	Wire Fraud	0	0	0		
family Offenses (Nonviolent)	0			Identity Theft	0	0	0		
iquor Law Violations	2		-	Hacking/Computer Invasion	0	0	0		
Peeping Tom	0		υ	Robbery	2		0		
Frespass of Real Property	3		1	Pocket-picking	0	0	0		
All Other Offenses	38			Purse-snatching	1	0	0		
				Shoplifting Theft From Building	26 1	16	0		
Total Group B	80	1.		Theft From Coin Operated Machine or Device	0	0	0		
				Theft From Motor Vehicle	3	1	1		
				Theft of Motor Vehicle Parts/Accessories	2		0		
				All Other Larceny	34	9	18		
				Motor Vehicle Theft	6	4	0		
				Stolen Property Offenses	1	1	4		
				Crimes Against Society					
				Drug/Narcotic Violations	8	6	2		
				Drug Equipment Violations	0	0	0		
				Betting/Wagering	0	0	0		
				Operating/Promoting/Assisting Gambling	0	0	0		
				Gambling Equipment Violations	0		0		
				Sports Tampering	0		0		
				Pornography/Obscene Material	0	0	0		
				Prostitution Assisting or Promoting Prostitution	0	0	0		
				Purchasing Prostitution	0		0		
				Weapon Law Violations	3	2	0		
				Animal Cruelty	0	0	0		
				Total Group A Offenses	207	115	49	1	

<sup>(\*)</sup> Offenses are counted using the FBI Units of Count for Crime

<sup>(\*\*)</sup> The 'Arrests' column shows arrests made for incidents during the selected period, regardless of arrest date. Arrest counts for the same period may change over time.

	UM	F PD - M	1E	0040600 - NIBRS Agency Crime Overview	- 2021			
2021 Population Estimate		N/A			Offens	es (*)	Arrests (**	*)
2021 Fopulation Estimate		N/A		Group A Offenses	Reported	Cleared		venile
Offense Overview				Crimes Against Persons				
Offense Total		20		Murder and Nonnegligent Manslaughter	0	0	0	
				Negligent Manslaughter	0	0	0	
Number Cleared		4		Kidnapping/Abduction	0	0	0	
Percent Cleared		20.00 %		Rape	1	0	0	
Group A Crimes per 100,000		N/A		Sodomy	0	0	0	
population				Sexual Assault With An Object	0	0	0	
				Fondling	0	0	0	
Arrest Overview				Incest	0	0	0	
Total Arrests		3		Statutory Rape	0	0	0	
				Aggravated Assault	0	0	0	
Adult Arrests		3		Simple Assault Intimidation	0	10	0	
Juvenile Arrests		0		Human Trafficking, Commercial Sex Acts	0	0	0	
Unknown Age		0		Human Trafficking, Involuntary Servitude	0	0	0	
_		NI/A		Crimes Against Property	J			
Arrests per 100,000 population		N/A		Arson	0	0	0	
				Bribery	0	0	0	
Average number offenses/incident		1.05		Burglary/Breaking & Entering	0	0	0	
Cusum B Auresta				Counterfeiting/Forgery	0	0	0	
Group B Arrests				Destruction/Damage/Vandalism of Property	9	0	0	
Offense	Adult	Juvenile		Embezzlement	0	0	0	
Bad Checks	0	(	0	Extortion/Blackmail	0	0	0	
Curfew/Loitering/Vagrancy Violations	0		0	False Pretenses/Swindle/Confidence Game	0	0	0	
Disorderly Conduct	0		0	Credit Card/Automated Teller Machine Fraud	0	0	0	
Driving Under the Influence	0		Λ	Impersonation	0	0	0	
Drunkenness			_	Welfare Fraud	0	0	0	
	0			Wire Fraud	0	0	0	
Family Offenses (Nonviolent)	0			Identity Theft	0	0	0	
Liquor Law Violations	0		_	Hacking/Computer Invasion	0	0	0	
Peeping Tom	0		u	Robbery Pocket-picking	0	0	0	
Trespass of Real Property	0			Purse-snatching	0	0	0	
All Other Offenses	1			Shoplifting	0	0	0	
Total Group B	1		_	Theft From Building	0	0	0	
Total Group B		<u>'</u>		Theft From Coin Operated Machine or Device	0	0	0	
				Theft From Motor Vehicle	0	0	0	
				Theft of Motor Vehicle Parts/Accessories	0	0	0	
				All Other Larceny	3	0	0	
				Motor Vehicle Theft	0	0	0	
				Stolen Property Offenses	0	0	0	
				Crimes Against Society				
				Drug/Narcotic Violations	3	1	1	
				Drug Equipment Violations	2	2	1	
				Betting/Wagering	0	0	0	
				Operating/Promoting/Assisting Gambling	0	0	0	
				Gambling Equipment Violations	0	0	0	
				Sports Tampering	0	0	0	
				Pornography/Obscene Material Prostitution	0	0	0	
				Assisting or Promoting Prostitution	0	0	0	
				Purchasing Prostitution	0	0	0	
					0	J	<u> </u>	
				Weapon Law Violations	n	n	n	
				Weapon Law Violations Animal Cruelty	0	0	0	

<sup>(\*)</sup> Offenses are counted using the FBI Units of Count for Crime

<sup>(\*\*)</sup> The 'Arrests' column shows arrests made for incidents during the selected period, regardless of arrest date. Arrest counts for the same period may change over time.

						/#\	- (A) A)		
2021 Population Estimate		N/A			Offens		Arrest		
				Group A Offenses	Reported	Cleared	Adult	Juvenile	
Offense Overview				Crimes Against Persons					
Offense Total		156		Murder and Nonnegligent Manslaughter	0	0	0		
Number Cleared		6		Negligent Manslaughter	0	0	0		
Percent Cleared		3.85 %		Kidnapping/Abduction Rape	1	0	0		
				Sodomy	0	0	0		
Group A Crimes per 100,000 population		N/A		Sexual Assault With An Object	0	0	0		
population				Fondling	1	0	0		
				Incest	0	0	0		
Arrest Overview				Statutory Rape	0	0	0		
Total Arrests		8		Aggravated Assault	1	0	1		
Adult Arrests		8		Simple Assault	2	1	0		
Juvenile Arrests		0		Intimidation	3	0	0		
				Human Trafficking, Commercial Sex Acts	0	0	0		
Unknown Age		0		Human Trafficking, Involuntary Servitude	0	0	0		
Arrests per 100,000 population		N/A		Crimes Against Property					
				Arson	2	0	0		
Average number offenses/incident		1.03		Bribery	0	0	0		
,				Burglary/Breaking & Entering	3	0	0		
Group B Arrests				Counterfeiting/Forgery	0	0	0		
Offense	Adult	Juvenile		Destruction/Damage/Vandalism of Property	67	1	0		
				Embezzlement	0	0	0		
ad Checks	0			Extortion/Blackmail	0	0	0		
urfew/Loitering/Vagrancy Violations	0			False Pretenses/Swindle/Confidence Game	0	0	0		
isorderly Conduct	0		U	Credit Card/Automated Teller Machine Fraud	0	0	0		
riving Under the Influence	3		Λ	Impersonation Welfare Fraud	0	0	0		
runkenness	0		_	Wire Fraud	0	0	0		
amily Offenses (Nonviolent)	0		_	Identity Theft	0	0	0		
iquor Law Violations	0			Hacking/Computer Invasion	0	0	0		
			-	Robbery	0	0	0		
eeping Tom	0		U	Pocket-picking	0	0	0		
respass of Real Property	0			Purse-snatching	0	0	0		
II Other Offenses	2		0	Shoplifting	1	0	0		
otal Group B	5		0	Theft From Building	15	0	0		
				Theft From Coin Operated Machine or Device	0	0	0		
				Theft From Motor Vehicle	3	0	0		
				Theft of Motor Vehicle Parts/Accessories	3	0	0		
				All Other Larceny	26		0		
				Motor Vehicle Theft	1		0		
				Stolen Property Offenses	0	0	0		
				Crimes Against Society					
				Drug/Narcotic Violations	24	2	0		
				Drug Equipment Violations	3		2		
				Betting/Wagering	0		0		
				Operating/Promoting/Assisting Gambling Gambling Equipment Violations	0		0		
				Sports Tampering	0		0		
				Pornography/Obscene Material	0		0		
				Prostitution	0		0		
				Assisting or Promoting Prostitution	0		0		
				Purchasing Prostitution	0		0		
				Weapon Law Violations	0	0	0		
				Animal Cruelty	0	0	0		
				Total Group A Offenses	156		3		

<sup>(\*)</sup> Offenses are counted using the FBI Units of Count for Crime

<sup>(\*\*)</sup> The 'Arrests' column shows arrests made for incidents during the selected period, regardless of arrest date. Arrest counts for the same period may change over time.

	USM - G	USM - Gorham - ME0031800 - NIBRS Agency Crime Overview - 2021										
2021 Population Estimate		N/A		Offens	es (*)	Arrests (**)						
2021 ropulation Estimate		N/A	Group A Offenses	Reported	Cleared		, venile					
Offense Overview			Crimes Against Persons									
Offense Total		40	Murder and Nonnegligent Manslaughter	0	0	0						
			Negligent Manslaughter	0	0	0						
Number Cleared		4	Kidnapping/Abduction	0	0	0						
Percent Cleared		10.00 %	Rape	0	0	0						
Group A Crimes per 100,000		N/A	Sodomy	0	0	0						
population			Sexual Assault With An Object	0	0	0						
			Fondling	0	0	0						
Arrest Overview			Incest	0	0	0						
Total Arrests		6	Statutory Rape	0	0	0						
			Aggravated Assault	0	0	0						
Adult Arrests		6	Simple Assault Intimidation	8		1						
Juvenile Arrests		0	Human Trafficking, Commercial Sex Acts	0	0	0						
Unknown Age		0	Human Trafficking, Involuntary Servitude	0	0	0						
Arrests per 100,000 population		N/A	Crimes Against Property									
Arrests per 100,000 population		IN/A	Arson	0	0	0						
			Bribery	0	0	0						
Average number offenses/incident		1.14	Burglary/Breaking & Entering	0	0	0						
Group P Arrosts			Counterfeiting/Forgery	0	0	0						
Group B Arrests			Destruction/Damage/Vandalism of Property	10	0	0						
Offense	Adult	Juvenile	Embezzlement	0	0	0						
Bad Checks	0	0	Extortion/Blackmail	1	0	0						
Curfew/Loitering/Vagrancy Violations	0	0	False Pretenses/Swindle/Confidence Game	0	0	0						
Disorderly Conduct	0	0	Credit Card/Automated Teller Machine Fraud	0	0	0						
Driving Under the Influence	1	0	Impersonation	0	0	0						
Drunkenness	0		Welfare Fraud	0	0	0						
			Wire Fraud	0	0	0						
Family Offenses (Nonviolent)	0		Identity Theft	0	0	0						
Liquor Law Violations	1		Hacking/Computer Invasion	0	0	0						
Peeping Tom	0	0	Robbery Pocket-picking	0	0	0						
Trespass of Real Property	0	0	Purse-snatching	0	0	0						
All Other Offenses	0	0	Shoplifting	0	0	0						
Total Group B	2		Theft From Building	5	0	0						
retail ereap 2	<del>_</del> _		Theft From Coin Operated Machine or Device	0	0	0						
			Theft From Motor Vehicle	0	0	0						
			Theft of Motor Vehicle Parts/Accessories	0	0	0						
			All Other Larceny	4	0	0						
			Motor Vehicle Theft	2	0	0						
			Stolen Property Offenses	0	0	0						
			Crimes Against Society									
			Drug/Narcotic Violations	4	0	1						
			Drug Equipment Violations	3	1	0						
			Betting/Wagering	0	0	0						
			Operating/Promoting/Assisting Gambling	0	0	0						
			Gambling Equipment Violations Sports Tamporing	0	0	0						
			Sports Tampering Pornography/Obscene Material	0	0	0						
			Prostitution	0	0	0						
			Assisting or Promoting Prostitution	0	0	0						
			Purchasing Prostitution	0	0	0						
			Weapon Law Violations	0	0	0						
			· ·									
			Animal Cruelty	0	0	0						

<sup>(\*)</sup> Offenses are counted using the FBI Units of Count for Crime

<sup>(\*\*)</sup> The 'Arrests' column shows arrests made for incidents during the selected period, regardless of arrest date. Arrest counts for the same period may change over time.

	Veaz	ie PD - N	VΙΙ	E0101300 - NIBRS Agency Crime Overview	v - 2021				
2021 Population Estimate		1,815			Offens	ses (*)	Arrests (**)		
2021 ropulation Estimate		1,013		Group A Offenses	Reported	Cleared		uvenile	
Offense Overview				Crimes Against Persons					
Offense Total		23		Murder and Nonnegligent Manslaughter	0	0	0		
		2		Negligent Manslaughter	0	0	0		
Number Cleared				Kidnapping/Abduction	0	0	0		
Percent Cleared		8.70 %		Rape	0	0	0		
Group A Crimes per 100,000		1,267.2		Sodomy	0	0	0		
population				Sexual Assault With An Object	0	0	0		
				Fondling Incest	0	0	0		
Arrest Overview				Statutory Rape	0	0	0		
Total Arrests		9		Aggravated Assault	0	0	0		
Adult Arrests		9		Simple Assault	0	0	0		
				Intimidation	1	0	0		
Juvenile Arrests		0		Human Trafficking, Commercial Sex Acts	0	0	0		
Unknown Age		0		Human Trafficking, Involuntary Servitude	0	0	0		
Arrests per 100,000 population		495.9		Crimes Against Property					
				Arson	0	0	0		
Average number offenses/incident		1.00		Bribery	0	0	0		
		1.00		Burglary/Breaking & Entering	2	0	0		
Group B Arrests				Counterfeiting/Forgery	0	0	0		
Offense	Adult	Juvenile		Destruction/Damage/Vandalism of Property	0	0	0		
Bad Checks				Embezzlement	0	0	0		
	0		_	Extortion/Blackmail False Pretenses/Swindle/Confidence Game	0	0	0		
Curfew/Loitering/Vagrancy Violations	0		_	Credit Card/Automated Teller Machine Fraud	0	0	0		
Disorderly Conduct	1	(	U	Impersonation	0	0	0		
Driving Under the Influence	1	(	Λ	Welfare Fraud	0	0	0		
Drunkenness	0	(		Wire Fraud	0	0	0		
Family Offenses (Nonviolent)	0			Identity Theft	0	0	0		
Liquor Law Violations	0	(	0	Hacking/Computer Invasion	0	0	0		
Peeping Tom	0	(	0	Robbery	0	0	0		
Trespass of Real Property	0		_	Pocket-picking	0	0	0		
All Other Offenses			_	Purse-snatching	0	0	0		
	6			Shoplifting	0	0	0		
Total Group B	8	(		Theft From Building	1	1	0		
				Theft From Coin Operated Machine or Device Theft From Motor Vehicle	0	0	0		
				Theft of Motor Vehicle Parts/Accessories	2	0	0		
				All Other Larceny	6		0		
				Motor Vehicle Theft	2		0		
				Stolen Property Offenses	0		0		
				Crimes Against Society					
				Drug/Narcotic Violations	1	1	1		
				Drug Equipment Violations	0	0	0		
				Betting/Wagering	0	0	0		
				Operating/Promoting/Assisting Gambling	0		0		
				Gambling Equipment Violations	0		0		
				Sports Tampering	0		0		
				Pornography/Obscene Material	0		0		
				Prostitution	0	0	0		
				Assisting or Promoting Prostitution Purchasing Prostitution	0		0		
				Weapon Law Violations	0		0		
				Animal Cruelty	0	0	0		
				Total Group A Offenses	23	2	1		
					-3	-	-		

<sup>(\*)</sup> Offenses are counted using the FBI Units of Count for Crime

<sup>(\*\*)</sup> The 'Arrests' column shows arrests made for incidents during the selected period, regardless of arrest date. Arrest counts for the same period may change over time.

	Wald	do SO - N	ΛE	0140000 - NIBRS Agency Crime Overviev	v - 2021				
2021 Population Estimate		30,710			Offens	es (*)	Arrests (**)		
				Group A Offenses	Reported	Cleared	Adult	Juvenile	
Offense Overview				Crimes Against Persons					
Offense Total		253	i	Murder and Nonnegligent Manslaughter	0	0	0		
				Negligent Manslaughter	0	0	0		
Number Cleared		157	i	Kidnapping/Abduction	1	1	1		
Percent Cleared		62.06 %	ı	Rape	3	2	1		
Group A Crimes per 100,000		823.8		Sodomy	0	0	0		
population			10	Sexual Assault With An Object	0	0	0		
				Fondling	1	1	0		
Arrest Overview				ncest	0	0	0		
Total Arrests		241		Statutory Rape	0	0	0		
			11	Aggravated Assault	3	3	8		
Adult Arrests		227		Simple Assault Intimidation	51 24	43 15	39 11		
Juvenile Arrests		14		Human Trafficking, Commercial Sex Acts	0	0	0		
Unknown Age		0	10	Human Trafficking, Involuntary Servitude	0	0	0		
Arrests per 100,000 population		784.8		Crimes Against Property		- U			
Arrests per 100,000 population		704.0		Arson	0	0	0		
				Bribery	0	0	0		
Average number offenses/incident		1.16		Burglary/Breaking & Entering	19	12	8		
C B A			10	Counterfeiting/Forgery	3	3	0		
Group B Arrests				Destruction/Damage/Vandalism of Property	13	10	3		
Offense	Adult	Juvenile	- 1	Embezzlement	0	0	0		
Bad Checks	0	0	o i	Extortion/Blackmail	0	0	0		
Curfew/Loitering/Vagrancy Violations	0	0	j i	False Pretenses/Swindle/Confidence Game	2	2	1		
Disorderly Conduct	16	3	3	Credit Card/Automated Teller Machine Fraud	1	0	0		
Driving Under the Influence	42	0	- 1	mpersonation	0	0	0		
			_	Welfare Fraud	0	0	0		
Drunkenness	0			Wire Fraud	0	0	0		
Family Offenses (Nonviolent)	1		_	dentity Theft	0	0	0		
Liquor Law Violations	4	2	_	Hacking/Computer Invasion	0	0	0		
Peeping Tom	0	0	, ,	Robbery	0	0	0		
Trespass of Real Property	6	1		Pocket-picking Purse-snatching	0	0	0		
All Other Offenses	31	0		Shoplifting	0	0	0		
Total Group B	100			Theft From Building	0	0	0		
Total Group B	100	0	10	Theft From Coin Operated Machine or Device	0	0	0		
				Theft From Motor Vehicle	1	0	1		
				Theft of Motor Vehicle Parts/Accessories	15	1	1		
				All Other Larceny	60	25	26		
				Motor Vehicle Theft	9	4	3		
				Stolen Property Offenses	3	2	2		
				Crimes Against Society					
				Drug/Narcotic Violations	29	23	18		
			10	Drug Equipment Violations	6	3	1		
				Betting/Wagering	0	0	0		
			(	Operating/Promoting/Assisting Gambling	0	0	0		
			10	Gambling Equipment Violations	0	0	0		
				Sports Tampering	0	0	0		
				Pornography/Obscene Material	0	0	0		
				Prostitution	0	0	0		
				Assisting or Promoting Prostitution	0	0	0		
				Purchasing Prostitution	0	0	0		
				Weapon Law Violations	9	7	3		
				Animal Cruelty	0	0	0		
				Total Group A Offenses	253	157	127		

<sup>(\*)</sup> Offenses are counted using the FBI Units of Count for Crime

<sup>(\*\*)</sup> The 'Arrests' column shows arrests made for incidents during the selected period, regardless of arrest date. Arrest counts for the same period may change over time.

	Waldob	oro PD	- ſ	ME0080300 - NIBRS Agency Crime Overview - 2021								
2021 Population Estimate		5,079			Offens	ses (*)	Arrests (**)					
· opananon		2,015	(	Group A Offenses	Reported	Cleared	Adult	Juvenile				
Offense Overview			(	Crimes Against Persons								
Offense Total		111	١	Murder and Nonnegligent Manslaughter	0	0	0					
			1	Negligent Manslaughter	0	0	0					
Number Cleared		45	ŀ	Kidnapping/Abduction	0	0	0					
Percent Cleared	2	40.54 %	F	Rape	1	0	0					
Group A Crimes per 100,000		2,185.5	9	Sodomy	0	0	0					
population			9	Sexual Assault With An Object	0	0	0					
			F	ondling	1	0	0					
Arrest Overview			I	ncest	0	0	0					
		112		Statutory Rape	0	0	0					
Total Arrests		113		Aggravated Assault	1	1	3					
Adult Arrests		113		Simple Assault	17	11	9					
Juvenile Arrests		0		ntimidation	21	16	10					
Unknown Age		0		Human Trafficking, Commercial Sex Acts	0	0	0					
_				Human Trafficking, Involuntary Servitude Crimes Against Property	0	0	U					
Arrests per 100,000 population		2,224.8		• • •								
				Arson	1	0	0					
Average number offenses/incident		1.18		Bribery	12	3	2					
				Burglary/Breaking & Entering Counterfeiting/Forgery	2	0	0					
Group B Arrests				Destruction/Damage/Vandalism of Property	21	7	5					
Offense	Adult	Juvenile		Embezzlement	0	0	0					
Bad Checks	0	C		Extortion/Blackmail	0	0	0					
urfew/Loitering/Vagrancy Violations	0		_	False Pretenses/Swindle/Confidence Game	5	1	1					
			- 7	Credit Card/Automated Teller Machine Fraud	0	0	0					
Pisorderly Conduct	1		- ī	mpersonation	0	0	0					
Priving Under the Influence	23	C	Λ.	Velfare Fraud	0	0	0					
runkenness	0	C	0 \	Nire Fraud	0	0	0					
amily Offenses (Nonviolent)	0	C	0 Ī	dentity Theft	0	0	0					
iquor Law Violations	0	C	o F	Hacking/Computer Invasion	0	0	0					
Peeping Tom	0	(	n F	Robbery	0	0	0					
respass of Real Property	0		Λ.	Pocket-picking	0	0	0					
· · · · ·			- 1	Purse-snatching	0	0	0					
All Other Offenses	55		_	Shoplifting	0	0	0					
Total Group B	79	0	-	Theft From Building	1	0	0					
				Theft From Coin Operated Machine or Device	0	0	0					
				Theft From Motor Vehicle	3	0	0					
				Theft of Motor Vehicle Parts/Accessories	0	0	0					
				All Other Larceny  Motor Vehicle Theft	16		0					
				Stolen Property Offenses	0		0					
				Crimes Against Society	U	U	U					
					7		1					
				Orug/Narcotic Violations Orug Equipment Violations	7		1					
				Betting/Wagering	0		0					
				Operating/Promoting/Assisting Gambling	0		0					
				Gambling Equipment Violations	0		0					
				Sports Tampering	0		0					
				Pornography/Obscene Material	0		0					
				Prostitution	0		0					
				Assisting or Promoting Prostitution	0		0					
				Purchasing Prostitution	0		0					
				Weapon Law Violations	1		0					
				Animal Cruelty	0		0					
				Fotal Group A Offenses	111		34					

<sup>(\*)</sup> Offenses are counted using the FBI Units of Count for Crime

<sup>(\*\*)</sup> The 'Arrests' column shows arrests made for incidents during the selected period, regardless of arrest date. Arrest counts for the same period may change over time.

	Washb	urn PD -	ME0021600 - NIBRS Ag	gency Crime Overview - 2021				
2021 Population Estimate		1,519		Offe	nses (*)	Arrests (**)		
2021 Population Estimate		1,515	Group A Offenses	Reported	Cleared	Adult	Juvenile	
Offense Overview			Crimes Against Persons					
Offense Total		18	Murder and Nonnegligent Mar	nslaughter	0 0	0		
			Negligent Manslaughter		0 0	0		
Number Cleared		11	Kidnapping/Abduction		0 0	0		
Percent Cleared		61.11 %	Rape		0 0	0		
Group A Crimes per 100,000		1,185.0	Sodomy		0 0	0		
population			Sexual Assault With An Object		0 0	0		
			Fondling		0 0	0		
Arrest Overview			Incest		0 0	0		
Total Arrests		22	Statutory Rape		0 0	0		
			Aggravated Assault Simple Assault		2 2 6 5	5		
Adult Arrests		22	Intimidation		2 2	2		
Juvenile Arrests		0	Human Trafficking, Commercia	Il Sex Acts	0 0	0		
Unknown Age		0	Human Trafficking, Involuntary		0 0	0		
Arrests per 100,000 population		1,448.3	Crimes Against Property					
Arrests per 100,000 population		1,440.5	Arson		0 0	0		
Average number offenses lineident		4.42	Bribery		0 0	0		
Average number offenses/incident		1.13	Burglary/Breaking & Entering		1 0	0		
Group B Arrests			Counterfeiting/Forgery		0 0	0		
	A -1 -11	1	Destruction/Damage/Vandalis	m of Property	1 0	0		
Offense	Adult	Juvenile	Embezzlement		0 0	0		
Bad Checks	0		Extortion/Blackmail		0 0	0		
Curfew/Loitering/Vagrancy Violations	0	0	False Pretenses/Swindle/Confi		0 0	0		
Disorderly Conduct	4	0	Credit Card/Automated Teller	Machine Fraud	0 0	0		
Driving Under the Influence	0	0	Impersonation Welfare Fraud		0 0	0		
Drunkenness	0	0	Wire Fraud		$\frac{0}{1}$ 0	0		
Family Offenses (Nonviolent)	0		Identity Theft		0 0	0		
iguor Law Violations	0		Hacking/Computer Invasion		0 0	0		
•		0	Robbery		0 0	0		
Peeping Tom	0		Pocket-picking		0 0	0		
Trespass of Real Property	0	0	Purse-snatching		0 0	0		
All Other Offenses	8	0	Shoplifting		0 0	0		
Total Group B	12	0	Theft From Building		0 0	0		
			Theft From Coin Operated Mad	chine or Device	0 0	0		
			Theft From Motor Vehicle		0 0	0		
			Theft of Motor Vehicle Parts/A	ccessories	0 0	0		
			All Other Larceny Motor Vehicle Theft		$\frac{2}{1}$ 0	0		
			Stolen Property Offenses		$\frac{1}{0}$ $\frac{0}{0}$	0		
			Crimes Against Society		0 0	- U		
			Drug/Narcotic Violations		1 1	1		
			Drug Equipment Violations		1 1			
			Betting/Wagering		0 0	0		
			Operating/Promoting/Assisting	g Gambling	0 0			
			Gambling Equipment Violation		0 0	0		
			Sports Tampering		0 0	0		
			Pornography/Obscene Materia	al	0 0	0		
			Prostitution		0 0	0		
			Assisting or Promoting Prostitu	ition	0 0			
			Purchasing Prostitution		0 0	0		
			Weapon Law Violations		0 0	0		
			Animal Cruelty		0 0	0		
			Total Group A Offenses	1	8 11	10		

<sup>(\*)</sup> Offenses are counted using the FBI Units of Count for Crime

<sup>(\*\*)</sup> The 'Arrests' column shows arrests made for incidents during the selected period, regardless of arrest date. Arrest counts for the same period may change over time.

2021 Population Estimate		22,954			Offens	es (*)	Arrests (**)		
2021 Population Estimate		22,954		Group A Offenses	Reported	Cleared	Adult	Juvenile	
Offense Overview				Crimes Against Persons					
Offense Total		292		Murder and Nonnegligent Manslaughter	0	0	0		
				Negligent Manslaughter	0	0	0		
Number Cleared		99		Kidnapping/Abduction	2	0	0		
Percent Cleared		33.90 %		Rape	3	0	0		
Group A Crimes per 100,000		1,272.1		Sodomy	1	0	0		
population				Sexual Assault With An Object	0	0	0		
				Fondling	3	0	0		
Arrest Overview				Incest	0	0	0		
		225		Statutory Rape	1	0	0		
Total Arrests		225		Aggravated Assault	14	6	5		
Adult Arrests		221		Simple Assault	78	36	27		
Juvenile Arrests		4		Intimidation	26	6	3		
Unknown Age		0		Human Trafficking, Commercial Sex Acts Human Trafficking, Involuntary Servitude	0	0	0		
_				Crimes Against Property	U	U	U		
Arrests per 100,000 population		980.2			1	0			
				Arson Bribery	0	0	0		
Average number offenses/incident		1.12		Burglary/Breaking & Entering	15	2	1		
				Counterfeiting/Forgery	13	1	2		
Group B Arrests				Destruction/Damage/Vandalism of Property	29	7	6		
Offense	Adult	Juvenile		Embezzlement	0	0	0		
Bad Checks	0			Extortion/Blackmail	0	0	0		
Curfew/Loitering/Vagrancy Violations	0			False Pretenses/Swindle/Confidence Game	3	0	0		
Disorderly Conduct	4			Credit Card/Automated Teller Machine Fraud	1	0	0		
			U	Impersonation	4	1	0		
Oriving Under the Influence	57		1	Welfare Fraud	1	0	0		
Drunkenness	0		0	Wire Fraud	0	0	0		
family Offenses (Nonviolent)	1			Identity Theft	0	0	0		
iquor Law Violations	5		-	Hacking/Computer Invasion	0	0	0		
Peeping Tom	0		υ	Robbery	2	0	0		
Frespass of Real Property	4		$\sim$	Pocket-picking	0	0	0		
All Other Offenses	74		_	Purse-snatching	0	0	0		
				Shoplifting The first and Deliberation	4	2	2		
Total Group B	145		_	Theft From Building	8	1	1		
				Theft From Coin Operated Machine or Device Theft From Motor Vehicle	5	0	0		
				Theft of Motor Vehicle Parts/Accessories	5	0	0		
				All Other Larceny	31	6	5		
				Motor Vehicle Theft	13	4	2		
				Stolen Property Offenses	0	0	0		
				Crimes Against Society					
				Drug/Narcotic Violations	29	22	20		
				Drug Equipment Violations	3	2	0		
				Betting/Wagering	0	0	0		
				Operating/Promoting/Assisting Gambling	0	0	0		
				Gambling Equipment Violations	0	0	0		
				Sports Tampering	0	0	0		
				Pornography/Obscene Material	3	0	0		
				Prostitution	0	0	0		
				Assisting or Promoting Prostitution	0	0	0		
				Purchasing Prostitution	0	0	0		
				Weapon Law Violations	5	3	2		
				Animal Cruelty	1	0	0		

<sup>(\*)</sup> Offenses are counted using the FBI Units of Count for Crime

<sup>(\*\*)</sup> The 'Arrests' column shows arrests made for incidents during the selected period, regardless of arrest date. Arrest counts for the same period may change over time.

2021 ropulation Estimate 10,007			_	
	21 Panulation Estimate	Arrests (**)	nses (*)	•)
Offernse Total         1,367         Murder and Nonnegligent Manslaughter         0         0         0           Number Cleared         669         Many of Compeant Cleared         48,948         48,948         Rape         9         1         0         0           Group A Cimes per 100,000         8,218         8,2018         8,2018         8,2018         8,2018         8,2018         8,2018         8,2018         8,2018         8,2018         8,2018         8,2018         8,2018         8,2018         5,2018         9,2018 <t< th=""><th>11 Population Estimate</th><th></th><th>_</th><th>venile</th></t<>	11 Population Estimate		_	venile
Namber Cleared	ense Overview			
Namber Cleared	Offense Total	0 0	0	0
Marce		0 0	0	0
Sodomy	Number Cleared	0 0	0	0
Population	'ercent Cleared	1 0	9	0
Arrest Overview         Fonding         13         1         0           Total Arrests         1,131         Agravated Assault         16         13         8           Adult Arrests         1,093         38         1,115         87         10         8           Juvenile Arrests         388         Jimple Arsault         18         115         87         10         0	oup A Crimes per 100,000	0 0	1	0
Arrest Overview         Incest         2         0         0           Total Arrests         1,131         Aggravated Assault         16         13         8           Adult Arrests         1,093         Islinition (a)         48         38         21           Juvenile Arrests         38         Interimidation         48         38         21           Unknown Age         5 78559         Human Trafficking, Involuntary Servitude         0         0         0           Arrests per 100,000 population         6 78559         Crimes Against Property         0         0         0           Average number offenses/incident         111         Bribery         0         0         0         0           Average number offenses/incident         111         Juvenile         Primes Against Property         11         6         5           Group B Arrests         111         Juvenile         Primes Property         11         6         5           Group B Arrests         1         Juvenile         2         0         Counterficting/Forget Property         211         63         23           Offense         3         Adult         Juvenile         1         0         0         0         0 <td>pulation</td> <td></td> <td>-</td> <td>0</td>	pulation		-	0
Arrest Overview         1,131         Statutory Rape         5         1         0           Total Arrests         1,093         Simple Assault         138         115         87           Juvenile Arrests         38         35         Intimidation         48         38         21           Marcets per 100,000 population         6,785.9         Human Trafficking, Involuntary Servitude         0         0         0           Average number offenses/incident         1.11         Arrosn         0         0         0         0           Average number offenses/incident         1.11         Arrosn         0				1
Total Arrests         1,131         Aggravated Assault         16         13         8           Adult Arrests         1,093         Intimidation         48         38         21           Juvenile Arrests         38         1 Intimidation         48         38         21           Human Trafficking, Commercial Sex Acts         0         0         0         0           Arrests per 100,000 population         6,785,9         Crimes Against Property         0         0         0         0           Average number offenses/incident         1.11         6,785,9         Crimes Against Property         0<	est Overview			0
Adult Arrests 1,093 Juvenile Arrests 1,093 Unknown Age	Total Arrests			0
Juvenile Arrests   38				10
Muman Trafficking, Commercial Sex Acts   0   0   0   0   0	Adult Arrests			4
Oknown Age         0         Human Trafficking, Involuntary Servitude         0         0         0           Arrests per 100,000 population         6,785,59         Climes Against Property         0	uvenile Arrests			0
Arrests per 100,000 population         6,785.99         Crimes Against Property         0         0         0           Average number offenses/incident         1.11         4rson         0         0         0           Group B Arrests         2         Counterfeiting/Forgery         10         4         1           Offense         Adult         Juvenile         2         0         Estruction/Damage/Vandalism of Property         21         63         2           Bad Checks         2         0         Estruction/Damage/Vandalism of Property         21         63         2           Burding/Voldetioning/Vagrancy Violations         0         0         0         0         0           Diving Under the Influence         170         Credit Card/Automated Teller Machine Fraud         11         0         0           Drunkenness         0         0         0         0         0         0           Family Offenses (Nonviolent)         0 <td>Jnknown Age</td> <td></td> <td></td> <td>0</td>	Jnknown Age			0
Average number offenses/incident         4 rson Bribery Briber	ests per 100 000 population			
Average number offenses/incident         1.11         Bribery Burglary/Breaking & Entering         49         6         5           Group B Arrests         7         1         2         3         3         3         3         3         3         3         3         3         3         3         3         3         3         3	ests per 100,000 population	0 0	0	0
Burglary/Breaking & Entering			-	0
Group B Arrests         Counterfeiting/Forgery         10         4         1           Offense         Adult         Juvenile         Estruction/Damage/Vandalism of Property         211         63         23           Bad Checks         2         0         Extortion/Blackmail         1         0         0           Curfew/Loitering/Vagrancy Violations         0         0         Extortion/Blackmail         1         0         0           Disorderly Conduct         7         0         False Pretenses/Swindle/Confidence Game         53         19         18           Disorderly Conduct         7         0         False Pretenses/Swindle/Confidence Game         53         19         18           Diving Under the Influence         170         0         Cerdit Card/Automated Teller Machine Fraud         11         0         0           Drukeness         0         0         0         0         0         0         0           Family Offenses (Nonviolent)         0         0         0         0         0         0         0         0         0           Evening Tom         8         4         Hacking/Computer Invasion         0         0         0         0         0         0 <t< td=""><td>erage number offenses/incident</td><td>6 5</td><td>19</td><td>0</td></t<>	erage number offenses/incident	6 5	19	0
Offense         Adult         Juvenile         Destruction/Damage/Vandalism of Property         211         63         23           Bad Checks         2         0         Extortion/Blackmail         1         0         0           Curfew/Loitering/Vagrancy Violations         0         0         False Pretenses/Swindle/Confidence Game         53         19         18           Disorderly Conduct         7         0         Credit Card/Automated Teller Machine Fraud         11         0         0           Driving Under the Influence         170         0         Credit Card/Automated Teller Machine Fraud         11         0         0           Drunkenness         0         0         0         Wire Fraud         0         0         0           Drunkenness         0         0         1         Identity Theft         0         0         0           Family Offenses (Nonviolent)         0         0         Identity Theft         0         0         0           Liquor Law Violations         8         4         Hacking/Computer Invasion         0         0         0           Trespass of Real Property         25         3         Nobery         9         1         1           Tespass of Real P	uin B Arrects	4 1	.0	0
Embeziement   Composition		63 23	1	12
Curfew/Loitering/Vagrancy Violations         0         False Pretenses/Swindle/Confidence Game         53         19         18           Disorderly Conduct         7         0         Credit Card/Automated Teller Machine Fraud         11         0         0           Driving Under the Influence         170         0         Impersonation         1         0         0           Drunkenness         0         0         Welfare Fraud         0         0         0           Family Offenses (Nonviolent)         0         0         Identity Theft         0         0         0           Liquor Law Violations         8         4         Hacking/Computer Invasion         0         0         0           Peeping Tom         0         0         Robbery         9         1         1         0         0           Trespass of Real Property         25         33         Nobbery         9         1         1         0         0         0           All Other Offenses         396         1         Theft From Building         0         0         0         0         0           Total Group B         608         8         Theft From Motor Vehicle         Prometry Offenses         0         0	nse	0 0	0	0
Disorderly Conduct   7	Checks	0 0	1	0
Impersonation   Impersonatio	ew/Loitering/Vagrancy Violations		3	1
Driving Under the Influence         170         0         Welfare Fraud         0         0         0           Drunkenness         0         0         Wire Fraud         0         0         0           Family Offenses (Nonviolent)         0         0         Identity Theft         0         0         0           Liquor Law Violations         8         4         Hacking/Computer Invasion         0         0         0           Peeping Tom         0         0         Robbery         9         1         1           Prespass of Real Property         25         3         Purse-snatching         0         0         0           All Other Offenses         396         1         Theft From Building         0         0         0           Total Group B         608         8         Theft From Building         0         0         0           Theft From Motor Vehicle         111         3         4           Theft From Motor Vehicle         111         3         4           Theft of Motor Vehicle Parts/Accessories         0         0         0           All Other Larceny         294         94         86           Motor Vehicle Theft         18	rderly Conduct			0
Drunkenness   0 0 0 0   Wire Fraud   0 0 0 0 0 0 0 0 0 0 0 0 0 0 0 0 0 0	ing Under the Influence			0
Family Offenses (Nonviolent)         0         Identity Theft         0         0         0           Liquor Law Violations         8         4         Hacking/Computer Invasion         0         0         0           Peeping Tom         0         0         Robbery         9         1         1           Trespass of Real Property         25         39         1         0         0         0           All Other Offenses         396         1         5hoplifting         191         137         140           Total Group B         608         8         Theft From Building         0         0         0         0           Theft From Building         0	-		-	0
Liquor Law Violations   8				0
Robbery   9	· · · · · · · · · · · · · · · · · · ·			0
Peeping form				0
Trespass of Real Property   25   3   25   3   396   1   191   137   140	oing Tom		-	0
All Other Offenses 396 1 Shoplifting 191 137 140  Total Group B 608 8 Theft From Building 0 0 0 0 0 0 0 0 0 0 0 0 0 0 0 0 0 0 0	pass of Real Property		-	0
Total Group B         608         8         Theft From Building         0         0         0           Theft From Coin Operated Machine or Device         0         0         0           Theft From Motor Vehicle         111         3         4           Theft of Motor Vehicle Parts/Accessories         0         0         0           All Other Larceny         294         94         86           Motor Vehicle Theft         18         4         3           Stolen Property Offenses         0         0         0           Crimes Against Society         0         156         154         86           Drug Equipment Violations         7         7         0	ther Offenses			0
Theft From Coin Operated Machine or Device       0       0         Theft From Motor Vehicle       111       3       4         Theft of Motor Vehicle Parts/Accessories       0       0       0         All Other Larceny       294       94       86         Motor Vehicle Theft       18       4       3         Stolen Property Offenses       0       0       0         Crimes Against Society         Drug/Narcotic Violations       156       154       86         Drug Equipment Violations       7       7       0	al Group B	0 0	0	0
Theft of Motor Vehicle Parts/Accessories         0         0         0           All Other Larceny         294         94         86           Motor Vehicle Theft         18         4         3           Stolen Property Offenses         0         0         0           Crimes Against Society         0         0         0           Drug/Narcotic Violations         156         154         86           Drug Equipment Violations         7         7         0	•	0 0	0	0
All Other Larceny       294       94       86         Motor Vehicle Theft       18       4       3         Stolen Property Offenses       0       0       0         Crimes Against Society         Drug/Narcotic Violations       156       154       86         Drug Equipment Violations       7       7       0		3 4	1	0
Motor Vehicle Theft1843Stolen Property Offenses000Crimes Against SocietyDrug/Narcotic Violations15615486Drug Equipment Violations770		0 0	0	0
Stolen Property Offenses000Crimes Against SocietyUrug/Narcotic Violations15615486Drug Equipment Violations770			94	0
Crimes Against SocietyDrug/Narcotic Violations15615486Drug Equipment Violations770				0
Drug/Narcotic Violations15615486Drug Equipment Violations770		0 0	0	0
Drug Equipment Violations 7 7 0				
				0
Betting/Wagering 0 0 0				0
On austing / December / Assisting / Assisting Countries				0
Operating/Promoting/Assisting Gambling 1 1 1 1 Gambling Equipment Violations 0 0 0				0
Sports Tampering 0 0 0				0
Pornography/Obscene Material 1 0 0				0
Prostitution 1 0 0				
Assisting or Promoting Prostitution 0 0 0				0
Purchasing Prostitution 0 0 0				0
Weapon Law Violations 10 7 1		7 1	.0	1
Animal Cruelty 0 0 0		0 0	0	0
Total Group A Offenses 1,367 669 485		669 485	57	30

<sup>(\*)</sup> Offenses are counted using the FBI Units of Count for Crime

<sup>(\*\*)</sup> The 'Arrests' column shows arrests made for incidents during the selected period, regardless of arrest date. Arrest counts for the same period may change over time.

	Wel	ls PD - M	1E0	161400 - NIBRS Agency Crime Overview	- 2021			
2021 Population Estimate		10,950			Offens	es (*)	Arrests	(**)
2021 Population Estimate		10,550	Gr	roup A Offenses	Reported	Cleared	Adult	Juvenile
Offense Overview			Cr	rimes Against Persons				
Offense Total		314	М	lurder and Nonnegligent Manslaughter	0	0	0	0
				egligent Manslaughter	0	0	0	0
Number Cleared		116	Kid	dnapping/Abduction	1	1	0	0
Percent Cleared		36.94 %	Ra	эре	2	0	0	0
Group A Crimes per 100,000		2,867.6		odomy	3	0	0	0
population				exual Assault With An Object	0	0	0	0
				ondling	4	2	0	0
Arrest Overview				cest	0	0	0	0
Total Arrests		244		ratutory Rape	6	0	3	0
				ggravated Assault mple Assault	41	33	25	3
Adult Arrests		228		timidation	23	20	8	0
Juvenile Arrests		16		uman Trafficking, Commercial Sex Acts	0	0	0	0
Unknown Age		0		uman Trafficking, Involuntary Servitude	0	0	0	0
Arrests per 100,000 population		2,228.3		rimes Against Property				
Arrests per 100,000 population		2,220.5		rson	0	0	0	0
A				ribery	0	0	0	0
Average number offenses/incident		1.10	Βι	urglary/Breaking & Entering	11	5	3	0
Group B Arrests				ounterfeiting/Forgery	10	2	2	0
			De	estruction/Damage/Vandalism of Property	42	11	5	1
Offense	Adult	Juvenile	En	mbezzlement	0	0	0	0
Bad Checks	1		_	ctortion/Blackmail	1	0	0	0
Curfew/Loitering/Vagrancy Violations	0	0	_	alse Pretenses/Swindle/Confidence Game	35	5	2	0
Disorderly Conduct	4	0	, –	redit Card/Automated Teller Machine Fraud	0	0	0	0
Driving Under the Influence	43	0	` —	npersonation	0	0	0	0
Drunkenness	1		_ W	/elfare Fraud /ire Fraud	0	0	0	0
Family Offenses (Nonviolent)				entity Theft	0	0	0	0
· · · · · · · · · · · · · · · · · · ·	1		_	acking/Computer Invasion	18	1	0	0
Liquor Law Violations	0	0	D.	bbbery	1	1	1	0
Peeping Tom	0	0		ocket-picking	0	0	0	0
Trespass of Real Property	4	0		urse-snatching	0	0	0	0
All Other Offenses	103	10		noplifting	22	9	10	0
Total Group B	157			neft From Building	17	2	1	0
•			Th	neft From Coin Operated Machine or Device	0	0	0	0
			Th	neft From Motor Vehicle	15	1	1	0
			Th	neft of Motor Vehicle Parts/Accessories	7	2	1	C
				l Other Larceny	27	3	3	C
				otor Vehicle Theft	7	3	1	2
				olen Property Offenses	1	0	0	0
				rimes Against Society				
				rug/Narcotic Violations	10	6	4	0
				rug Equipment Violations	5	2	0	0
				etting/Wagering	0	0	0	0
				perating/Promoting/Assisting Gambling ambling Equipment Violations	0	0	0	0
				ports Tampering	0	0	0	0
			_	pringraphy/Obscene Material	1	1	0	0
				rostitution	0	0	0	0
				ssisting or Promoting Prostitution	1	0	0	0
				urchasing Prostitution	0	0	0	0
				/eapon Law Violations	2	2	0	0
				nimal Cruelty	0	0	0	0
			To	otal Group A Offenses	314	116	71	6

<sup>(\*)</sup> Offenses are counted using the FBI Units of Count for Crime

<sup>(\*\*)</sup> The 'Arrests' column shows arrests made for incidents during the selected period, regardless of arrest date. Arrest counts for the same period may change over time.

	Westbr	ook PD -	ME0030800 - NIBRS Agency Crime Ov	erview - 2021			
2021 Population Estimate		19,451		Offens	ses (*)	Arrest	5 (**)
		-, -	Group A Offenses	Reported	Cleared	Adult	Juvenile
Offense Overview			Crimes Against Persons				
Offense Total		704	Murder and Nonnegligent Manslaughter	0	0	0	
Number Cleared		322	Negligent Manslaughter	0	0	0	
			Kidnapping/Abduction	1	0	0	
Percent Cleared		45.74 %	Rape	4	0	0	
Group A Crimes per 100,000		3,619.4	Sodomy	1	0	0	
population			Sexual Assault With An Object	0	0	0	
			Fondling	6	1	0	
Arrest Overview			Incest	0	0	0	
Total Arrests		624	Statutory Rape	0	0	0	
			Aggravated Assault	18	16	14	
Adult Arrests		600	Simple Assault Intimidation	100 41	55 19	42 7	
Juvenile Arrests		24	Human Trafficking, Commercial Sex Acts	0	0	0	
Unknown Age		0	Human Trafficking, Involuntary Servitude	0	0	0	
· ·			Crimes Against Property	0	U	J	
Arrests per 100,000 population		3,208.1	Arson	0	0	0	
			Bribery	0	0	0	
Average number offenses/incident		1.17	Burglary/Breaking & Entering	20	5	4	
			Counterfeiting/Forgery	9	2	1	
Group B Arrests			Destruction/Damage/Vandalism of Property	105	15	4	
Offense	Adult	Juvenile	Embezzlement	1	0	0	
Bad Checks	0	0	Extortion/Blackmail	1	0	0	
Curfew/Loitering/Vagrancy Violations	0	0	False Pretenses/Swindle/Confidence Game	23	1	0	
Disorderly Conduct	10	1	Credit Card/Automated Teller Machine Fraud	14	2	1	
Driving Under the Influence	60		Impersonation	2	0	0	
		1	Welfare Fraud	0	0	0	
Drunkenness	0	0	VIIICITUUU	1	0	0	
Family Offenses (Nonviolent)	3		Identity Theft	0	0	0	
Liquor Law Violations	12	0	Hacking/Computer Invasion	0	0	0	
Peeping Tom	0	0	Robbery	7	4	5	
Trespass of Real Property	23	0	Pocket-picking	2	0	0	
All Other Offenses	257	8	Purse-snatching Shoplifting	63	0	0	
			Theft From Building	14	46	39	
Total Group B	365	10	Theft From Coin Operated Machine or Device	0	0	0	
			Theft From Motor Vehicle	24	6	3	
			Theft of Motor Vehicle Parts/Accessories	20	1	0	
			All Other Larceny	55		9	
			Motor Vehicle Theft	19	4	3	
			Stolen Property Offenses	1	0	0	
			Crimes Against Society				
			Drug/Narcotic Violations	136	127	99	
			Drug Equipment Violations	3		1	
			Betting/Wagering	0	0	0	
			Operating/Promoting/Assisting Gambling	0	0	0	
			Gambling Equipment Violations	0	0	0	
			Sports Tampering	0	0	0	
			Pornography/Obscene Material	3	0	0	
			Prostitution	0		0	
			Assisting or Promoting Prostitution	0		0	
			Purchasing Prostitution	1		1	
			Weapon Law Violations	9		2	
			Animal Cruelty	0	0	0	
			Total Group A Offenses	704	322	235	:

<sup>(\*)</sup> Offenses are counted using the FBI Units of Count for Crime

<sup>(\*\*)</sup> The 'Arrests' column shows arrests made for incidents during the selected period, regardless of arrest date. Arrest counts for the same period may change over time.

	Wilto	on PD - I	M	E0040300 - NIBRS Agency Crime Overviev	v - 2021			
2021 Population Estimate		3,912			Offense	es (*)	Arrests (	**)
		-,		Group A Offenses	Reported	Cleared	Adult	Juvenile
Offense Overview				Crimes Against Persons				
Offense Total		137		Murder and Nonnegligent Manslaughter	0	0	0	
Number Cleared		63		Negligent Manslaughter	0	0	0	
				Kidnapping/Abduction	0	0	0	
Percent Cleared		45.99 %		Rape	1	0	0	
Group A Crimes per 100,000		3,502.0		Sodomy	0	0	0	
population				Sexual Assault With An Object Fondling	0	0 2	0	
				Incest	0	0	0	
Arrest Overview				Statutory Rape	0	0	0	
Total Arrests		91		Aggravated Assault	8	8	8	
Adult Arrests		87		Simple Assault	33	24	14	
Juvenile Arrests		4		Intimidation	12	5	3	
				Human Trafficking, Commercial Sex Acts	0	0	0	
Unknown Age		0		Human Trafficking, Involuntary Servitude	0	0	0	
Arrests per 100,000 population		2,326.2		Crimes Against Property				
				Arson	0	0	0	
Average number offenses/incident		1.17		Bribery	0	0	0	
				Burglary/Breaking & Entering	3	2	1	
Group B Arrests				Counterfeiting/Forgery	1	0	0	
Offense	Adult	Juvenile		Destruction/Damage/Vandalism of Property Embezzlement	32	13	5	
Bad Checks	0			Extortion/Blackmail	0	0	0	
Curfew/Loitering/Vagrancy Violations	0			False Pretenses/Swindle/Confidence Game	7	0	0	
			~	Credit Card/Automated Teller Machine Fraud	1	0	0	
Disorderly Conduct	3		U	Impersonation	0	0	0	
Driving Under the Influence	9		0	Welfare Fraud	0	0	0	
Drunkenness	0		0	Wire Fraud	0	0	0	
Family Offenses (Nonviolent)	0			Identity Theft	0	0	0	
Liquor Law Violations	0	(	-	Hacking/Computer Invasion	0	0	0	
Peeping Tom	0		U	Robbery	0	0	0	
Trespass of Real Property	3		1	Pocket-picking	0	0	0	
All Other Offenses	34		_	Purse-snatching Shoplifting	0	0	0	
Total Group B	49			Theft From Building	0	0	0	
Total Group B	43	-	_	Theft From Coin Operated Machine or Device	0	0	0	
				Theft From Motor Vehicle	3	0	0	
				Theft of Motor Vehicle Parts/Accessories	0	0	0	
				All Other Larceny	23	3	2	
				Motor Vehicle Theft	1	0	0	
				Stolen Property Offenses	0	0	0	
				Crimes Against Society				
				Drug/Narcotic Violations	4	3	3	
				Drug Equipment Violations	1	1	0	
				Betting/Wagering	0	0	0	
				Operating/Promoting/Assisting Gambling	0	0	0	
				Gambling Equipment Violations	0	0	0	
				Sports Tampering Pornography/Obscene Material	0	0	0	
				Prostitution	0	0	0	
				Assisting or Promoting Prostitution	0	0	0	
				Purchasing Prostitution	0	0	0	
				Weapon Law Violations	2	1	1	
				Animal Cruelty	0	0	0	
				Total Group A Offenses	137	63	38	

<sup>(\*)</sup> Offenses are counted using the FBI Units of Count for Crime

<sup>(\*\*)</sup> The 'Arrests' column shows arrests made for incidents during the selected period, regardless of arrest date. Arrest counts for the same period may change over time.

	Windh	nam PD -	٠ ١	ME0031500 - NIBRS Agency Crime Overvio	ew - 2021			
2021 Population Estimate		19,118			Offens	es (*)	Arrests	(**)
2021 i opulation Estimate		13,110		Group A Offenses	Reported	Cleared	Adult	Juvenile
Offense Overview				Crimes Against Persons				
Offense Total		266		Murder and Nonnegligent Manslaughter	0	0	0	
				Negligent Manslaughter	0	0	0	
Number Cleared		139		Kidnapping/Abduction	0	0	0	
Percent Cleared		52.26 %		Rape	7	2	0	
Group A Crimes per 100,000		1,391.4		Sodomy	0	0	0	
population				Sexual Assault With An Object	0	0	0	
				Fondling Incest	0	0	0	
Arrest Overview				Statutory Rape	1	0	0	
Total Arrests		246		Aggravated Assault	9	8	6	
Adult Arrests		224		Simple Assault	51	42	24	1
				Intimidation	8	4	4	
Juvenile Arrests		22		Human Trafficking, Commercial Sex Acts	0	0	0	
Unknown Age		0		Human Trafficking, Involuntary Servitude	0	0	0	
Arrests per 100,000 population		1,286.7		Crimes Against Property				
				Arson	1	0	0	
Average number offenses/incident		1.08		Bribery	0	0	0	
				Burglary/Breaking & Entering	13	1	1	
Group B Arrests				Counterfeiting/Forgery	0	0	0	
Offense	Adult	Juvenile		Destruction/Damage/Vandalism of Property	43	11	7	
Bad Checks	0	(		Embezzlement Extortion/Blackmail	0	0	0	
Curfew/Loitering/Vagrancy Violations	0		_	False Pretenses/Swindle/Confidence Game	3	1	0	
			_	Credit Card/Automated Teller Machine Fraud	2	1	1	
Disorderly Conduct	9	C	0	Impersonation	2	1	2	
Driving Under the Influence	36	C	_	Welfare Fraud	0	0	0	
Drunkenness	0	C	0	Wire Fraud	3	0	0	
Family Offenses (Nonviolent)	0			ldentity Theft	0	0	0	
iquor Law Violations	1	2	2	Hacking/Computer Invasion	0	0	0	
Peeping Tom	0	C		Robbery	2	1	1	
Frespass of Real Property	5	C		Pocket-picking	0	0	0	
All Other Offenses	67		_	Purse-snatching Shoplifting	3 16	11	7	
Total Craum B	118			Theft From Building	3	2	1	
Total Group B	110			Theft From Coin Operated Machine or Device	0	0	0	
				Theft From Motor Vehicle	8	1	0	
				Theft of Motor Vehicle Parts/Accessories	2	0	1	
				All Other Larceny	53	25	28	
				Motor Vehicle Theft	8	1	0	
				Stolen Property Offenses	0	0	0	
				Crimes Against Society				
				Drug/Narcotic Violations	23	20	19	
				Drug Equipment Violations	2		1	
				Betting/Wagering	0	0	0	
				Operating/Promoting/Assisting Gambling Gambling Equipment Violations	0	0	0	
				Sports Tampering	0	0	0	
				Pornography/Obscene Material	0	0	0	
				Prostitution	0	0	0	
				Assisting or Promoting Prostitution	0	0	0	
				Purchasing Prostitution	0	0	0	
				Weapon Law Violations	3	3	2	
				Animal Cruelty	0	0	0	
				Total Group A Offenses	266	139	106	2

<sup>(\*)</sup> Offenses are counted using the FBI Units of Count for Crime

<sup>(\*\*)</sup> The 'Arrests' column shows arrests made for incidents during the selected period, regardless of arrest date. Arrest counts for the same period may change over time.

		_			Officer	os (*)	Annach	c /**\
2021 Population Estimate		7,641		0	Offens		Arrest	
011				Group A Offenses	Reported	Cleared	Adult	Juvenile
Offense Overview				Crimes Against Persons				
Offense Total		297		Murder and Nonnegligent Manslaughter Negligent Manslaughter	0	0	0	
Number Cleared		77		Kidnapping/Abduction	0	0	0	
Percent Cleared		25.93 %		Rape	7	0	0	
Group A Crimes per 100,000		3,886.9		Sodomy	0	0	0	
population		3,000.3		Sexual Assault With An Object	0	0	0	
				Fondling	1	0	0	
Arrest Overview			Ī	ncest	2	0	0	
Arrest Overview			9	Statutory Rape	0	0	0	
Total Arrests		163	1	Aggravated Assault	6	2	1	
Adult Arrests		157		Simple Assault	37	21	16	
Juvenile Arrests		6		ntimidation	17	8	5	
				Human Trafficking, Commercial Sex Acts	0	0	0	
Unknown Age		0		Human Trafficking, Involuntary Servitude	0	0	0	
Arrests per 100,000 population		2,133.2		Crimes Against Property				
				Arson	1	0	0	
Average number offenses/incident		1.29		Bribery	0	0	0	
				Burglary/Breaking & Entering	8	1	1	
Group B Arrests				Counterfeiting/Forgery Destruction/Damage/Vandalism of Property	71	10	1 4	
ffense	Adult	Juvenile		Embezzlement	0	0	0	
ad Checks	0	(	_	Extortion/Blackmail	0	0	0	
urfew/Loitering/Vagrancy Violations	0		_	False Pretenses/Swindle/Confidence Game	20	3	1	
			- 7	Credit Card/Automated Teller Machine Fraud	12	1	1	
sorderly Conduct	3		± i	mpersonation	0	0	0	
riving Under the Influence	49	(	Λ.	Welfare Fraud	0	0	0	
runkenness	0	(	0 \	Wire Fraud	0	0	0	
amily Offenses (Nonviolent)	0	(	0 1	dentity Theft	0	0	0	
quor Law Violations	3		4 I	Hacking/Computer Invasion	0	0	0	
eeping Tom	0	(	0	Robbery	0	0	0	
respass of Real Property	0		<u> </u>	Pocket-picking	0	0	0	
Il Other Offenses			_	Purse-snatching	0	0	0	
	55		_	Shoplifting	1	1	1	
otal Group B	110	•	-	Theft From Building	0	0	0	
				Theft From Coin Operated Machine or Device	0	0	0	
				Theft From Motor Vehicle Theft of Motor Vehicle Parts/Accessories	8	1	0	
				All Other Larceny	66		1	
				Motor Vehicle Theft	6	2	1	
				Stolen Property Offenses	0	0	0	
				Crimes Against Society				
				Drug/Narcotic Violations	17	13	11	
				Drug Equipment Violations	7	5	3	
				Betting/Wagering	0	0	0	
				Operating/Promoting/Assisting Gambling	0	0	0	
				Gambling Equipment Violations	0	0	0	
			9	Sports Tampering	0	0	0	
			ſ	Pornography/Obscene Material	1	0	0	
				Prostitution	0	0	0	
				Assisting or Promoting Prostitution	0	0	0	
				Purchasing Prostitution	0	0	0	
				Weapon Law Violations	2	1	0	
			- 1	Animal Cruelty	0	0	0	

<sup>(\*)</sup> Offenses are counted using the FBI Units of Count for Crime

<sup>(\*\*)</sup> The 'Arrests' column shows arrests made for incidents during the selected period, regardless of arrest date. Arrest counts for the same period may change over time.

2021 Population Estimate		510			Offens	ses (*)				
2021 Population Estimate		210		Group A Offenses	Reported	Cleared	Adult	Juvenile		
Offense Overview				Crimes Against Persons						
Offense Total		23		Murder and Nonnegligent Manslaughter	0	0	0			
				Negligent Manslaughter	0		0			
Number Cleared		4		Kidnapping/Abduction	0	0	0			
Percent Cleared		17.39 %		Rape	0	0	0			
Group A Crimes per 100,000		4,509.8		Sodomy	0	0	0			
population				Sexual Assault With An Object	0	0	0			
				Fondling	0		0			
Arrest Overview				Incest	0		0			
Total Arrests		10		Statutory Rape	0		0			
Total Arrests		10		Aggravated Assault	1		1			
Adult Arrests		10		Simple Assault Intimidation	1 2		0			
Juvenile Arrests		0		Human Trafficking, Commercial Sex Acts	0		0			
Unknown Age		0		Human Trafficking, Involuntary Servitude	0		0			
_				Crimes Against Property	J	U	U			
Arrests per 100,000 population		1,960.8		Arson	0	0	0			
				Bribery	0		0			
Average number offenses/incident		1.10		Burglary/Breaking & Entering	0		0			
				Counterfeiting/Forgery	0		0			
Group B Arrests				Destruction/Damage/Vandalism of Property	5	0	0			
Offense	Adult	Juvenile		Embezzlement	0		0			
Bad Checks	0			Extortion/Blackmail	0		0			
Curfew/Loitering/Vagrancy Violations	0		0	False Pretenses/Swindle/Confidence Game	6	1	0			
Disorderly Conduct	0		_	Credit Card/Automated Teller Machine Fraud	0	0	0			
			_	Impersonation	0	0	0			
Driving Under the Influence	1		0	Welfare Fraud	0	0	0			
Drunkenness	0		0	Wire Fraud	0	0	0			
Family Offenses (Nonviolent)	0			Identity Theft	0	0	0			
Liquor Law Violations	0		0	Hacking/Computer Invasion	0	0	0			
Peeping Tom	0		0	Robbery	0		0			
Trespass of Real Property	0		$\sim$	Pocket-picking	0		0			
All Other Offenses	7		_	Purse-snatching	0		0			
				Shoplifting	0		0			
Total Group B	8		0	Theft From Building	0		0			
				Theft From Coin Operated Machine or Device	0		0			
				Theft From Motor Vehicle Theft of Motor Vehicle Parts/Accessories	0	0	0			
				All Other Larceny	3	0	0			
				Motor Vehicle Theft	0		0			
				Stolen Property Offenses	0		0			
				Crimes Against Society	Ĭ	ŭ				
				Drug/Narcotic Violations	3	1	1			
				Drug Equipment Violations	1		0			
				Betting/Wagering	0		0			
				Operating/Promoting/Assisting Gambling	0		0			
				Gambling Equipment Violations	0		0			
				Sports Tampering	0		0			
				Pornography/Obscene Material	0		0			
				Prostitution	0	0	0			
				Assisting or Promoting Prostitution	0	0	0			
				Purchasing Prostitution	0	0	0			
				Weapon Law Violations	0	0	0			
				Animal Cruelty	0	0	0			
				Total Group A Offenses	23	4	2			

<sup>(\*)</sup> Offenses are counted using the FBI Units of Count for Crime

<sup>(\*\*)</sup> The 'Arrests' column shows arrests made for incidents during the selected period, regardless of arrest date. Arrest counts for the same period may change over time.

2021 Donulation Estimate		6.022			Offens	es (*)	Arrest	s (**)
2021 Population Estimate		6,023		Group A Offenses	Reported	Cleared	Adult	Juvenile
Offense Overview				Crimes Against Persons	neported	orear ea	710011	Javenne
Offense Total		166		Murder and Nonnegligent Manslaughter	0	0	0	
				Negligent Manslaughter	0	0	0	
Number Cleared		62		Kidnapping/Abduction	0	0	0	
Percent Cleared		37.35 %		Rape	0	0	1	
Group A Crimes per 100,000		2,756.1		Sodomy	1	1	0	
population				Sexual Assault With An Object	0	0	0	
				Fondling	2	0	0	
Arrest Overview				Incest Statutary Page	0	0	0	
Total Arrests		97		Statutory Rape Aggravated Assault	4	0 4	2	
		84		Simple Assault	23	20	12	
Adult Arrests				Intimidation	21	12	4	
Juvenile Arrests		13		Human Trafficking, Commercial Sex Acts	0	0	0	
Unknown Age		0		Human Trafficking, Involuntary Servitude	0	0	0	
Arrests per 100,000 population		1,610.5		Crimes Against Property				
				Arson	0	0	0	
Average number offenses/incident		1.06		Bribery	0	0	0	
,		1.00		Burglary/Breaking & Entering	7	2	0	
Group B Arrests				Counterfeiting/Forgery	0	0	0	
Offense	Adult	Juvenile		Destruction/Damage/Vandalism of Property	35	7	4	
				Embezzlement (a) I i i i i i i i i i i i i i i i i i i	0	0	0	
Bad Checks	0			Extortion/Blackmail	0	0	0	
Curfew/Loitering/Vagrancy Violations	0			False Pretenses/Swindle/Confidence Game	28	0	0	
Disorderly Conduct	7		U	Credit Card/Automated Teller Machine Fraud Impersonation	0	0	0	
Priving Under the Influence	18		Λ	Welfare Fraud	0	0	0	
Orunkenness	0		_	Wire Fraud	0	0	0	
amily Offenses (Nonviolent)	1			Identity Theft	0	0	0	
iquor Law Violations	1			Hacking/Computer Invasion	0	0	0	
Peeping Tom	0		_	Robbery	1	1	0	
Frespass of Real Property			Ŭ	Pocket-picking	0	0	0	
· · · ·	4			Purse-snatching	0	0	0	
All Other Offenses	21			Shoplifting	1	0	2	
Total Group B	52		_	Theft From Building	6	2	0	
				Theft From Coin Operated Machine or Device	0	0	0	
				Theft From Motor Vehicle	0	0	0	
				Theft of Motor Vehicle Parts/Accessories	22	5	3	
				All Other Larceny  Motor Vehicle Theft	6	2	1	
				Stolen Property Offenses	0	0	0	
				Crimes Against Society			Ĭ	
				Drug/Narcotic Violations	6	5	3	
				Drug Equipment Violations	1	1	0	
				Betting/Wagering	0	0	0	
				Operating/Promoting/Assisting Gambling	0	0	0	
				Gambling Equipment Violations	0	0	0	
				Sports Tampering	0	0	0	
				Pornography/Obscene Material	0	0	0	
				Prostitution	0	0	0	
				Assisting or Promoting Prostitution	0	0	0	
				Purchasing Prostitution	0	0	0	
				Weapon Law Violations	0	0	0	
				Animal Cruelty  Total Group A Offenses	0 <b>166</b>	0 <b>62</b>	0 <b>32</b>	

<sup>(\*)</sup> Offenses are counted using the FBI Units of Count for Crime

<sup>(\*\*)</sup> The 'Arrests' column shows arrests made for incidents during the selected period, regardless of arrest date. Arrest counts for the same period may change over time.

	Wiscas	sset PD -	- 1	ME0080400 - NIBRS Agency Crime Overvio	ew - 2021			
2021 Population Estimate		3,750			Offens	es (*)	Arrests	(**)
2021 ropulation Estimate		3,730		Group A Offenses	Reported	Cleared	Adult	Juvenile
Offense Overview				Crimes Against Persons				
Offense Total		149		Murder and Nonnegligent Manslaughter	0	0	0	
				Negligent Manslaughter	0	0	0	
Number Cleared		96		Kidnapping/Abduction	0	0	0	
Percent Cleared		64.43 %		Rape	1	0	0	
Group A Crimes per 100,000		3,973.3		Sodomy	0	0	0	
population				Sexual Assault With An Object	0	0	0	
				Fondling Incest	0	0	0	
Arrest Overview				Statutory Rape	1	0	0	
Total Arrests		189		Aggravated Assault	3	3	3	
Adult Arrests		182		Simple Assault	28	22	17	
Juvenile Arrests		7		Intimidation	42	32	17	
				Human Trafficking, Commercial Sex Acts	0	0	0	
Unknown Age		0		Human Trafficking, Involuntary Servitude	0	0	0	
Arrests per 100,000 population		5,040.0		Crimes Against Property				
				Arson	0	0	0	
Average number offenses/incident		1.25		Bribery	0	0	0	
				Burglary/Breaking & Entering Counterfeiting/Forgery	1	0	0	
Group B Arrests				Destruction/Damage/Vandalism of Property	23	10	1	
Offense	Adult	Juvenile		Embezzlement	0	0	0	
Bad Checks	0	(		Extortion/Blackmail	0	0	0	
Curfew/Loitering/Vagrancy Violations	0		_	False Pretenses/Swindle/Confidence Game	3	0	0	
Disorderly Conduct	5		•	Credit Card/Automated Teller Machine Fraud	0	0	0	
Driving Under the Influence	43		1	Impersonation	0	0	0	
			_	Welfare Fraud	0	0	0	
Drunkenness	0			Wire Fraud	0	0	0	
Family Offenses (Nonviolent)	0			Identity Theft	0	0	0	
Liquor Law Violations	0		_	Hacking/Computer Invasion	0	0	0	
Peeping Tom	0	(	U	Robbery Pocket-picking	0	0	0	
Trespass of Real Property	2	(		Purse-snatching	0	0	0	
All Other Offenses	73	3		Shoplifting	1	1	1	
Total Group B	123			Theft From Building	0	0	0	
				Theft From Coin Operated Machine or Device	0	0	0	
				Theft From Motor Vehicle	0	0	0	
				Theft of Motor Vehicle Parts/Accessories	0	0	0	
				All Other Larceny	19	4	5	
				Motor Vehicle Theft	0	0	0	
				Stolen Property Offenses Crimes Against Society	0	0	0	
					20	10	15	
				Drug/Narcotic Violations Drug Equipment Violations	20 5		15 0	
				Betting/Wagering	0	0	0	
				Operating/Promoting/Assisting Gambling	0	0	0	
				Gambling Equipment Violations	0	0	0	
				Sports Tampering	0	0	0	
				Pornography/Obscene Material	0	0	0	
				Prostitution	0	0	0	
				Assisting or Promoting Prostitution	0	0	0	
				Purchasing Prostitution	0	0	0	
				Weapon Law Violations	0	0	0	
				Animal Cruelty	0	0	0	
				Total Group A Offenses	149	96	59	

<sup>(\*)</sup> Offenses are counted using the FBI Units of Count for Crime

<sup>(\*\*)</sup> The 'Arrests' column shows arrests made for incidents during the selected period, regardless of arrest date. Arrest counts for the same period may change over time.

	Yarmo	uth PD - I	ME0031400 - NIBRS Agency Crime Over	view - 2021			
2021 Population Estimate		8,628		Offens	es (*)	Arrests (*	*)
2021 i opulation Estimate		0,020	Group A Offenses	Reported	Cleared		uvenile
Offense Overview			Crimes Against Persons				
Offense Total		118	Murder and Nonnegligent Manslaughter	0	0	0	
			Negligent Manslaughter	0	0	0	
Number Cleared		34	Kidnapping/Abduction	0	0	0	
Percent Cleared		28.81 %	Rape	2	0	0	
Group A Crimes per 100,000		1,367.6	Sodomy	0	0	0	
population			Sexual Assault With An Object	0	0	0	
			Fondling	0	0	0	
Arrest Overview			Incest Statutory Rape	0	0	0	
Total Arrests		67	Aggravated Assault	0	0	0	
Adult Arrests		43	Simple Assault	15	10	7	
			Intimidation	10	4	1	
Juvenile Arrests		24	Human Trafficking, Commercial Sex Acts	0	0	0	
Unknown Age		0	Human Trafficking, Involuntary Servitude	0	0	0	
Arrests per 100,000 population		776.5	Crimes Against Property				
			Arson	0	0	0	
Average number offenses/incident		1.11	Bribery	0	0	0	
			Burglary/Breaking & Entering	2	0	0	
Group B Arrests			Counterfeiting/Forgery	2	0	0	
Offense	Adult	Juvenile	Destruction/Damage/Vandalism of Property	29	2	1	
Bad Checks			Embezzlement	0	0	0	
	0		Extortion/Blackmail False Pretenses/Swindle/Confidence Game	8	0	0	
Curfew/Loitering/Vagrancy Violations	0		Credit Card/Automated Teller Machine Fraud	3	0	0	
Disorderly Conduct	0	1	Impersonation	0	0	0	
Oriving Under the Influence	8	1	Welfare Fraud	0	0	0	
Drunkenness	0	0	Wire Fraud	0	0	0	
Family Offenses (Nonviolent)	0		Identity Theft	1	0	0	
iquor Law Violations	2	7	Hacking/Computer Invasion	0	0	0	
Peeping Tom	0	0	Robbery	1	1	0	
Trespass of Real Property	0	0	Pocket-picking	0	0	0	
All Other Offenses	18		Purse-snatching	0	0	0	
			Shoplifting	0	0	0	
Total Group B	28	10	Theft From Building	0	0	0	
			Theft From Coin Operated Machine or Device Theft From Motor Vehicle	0 1	0	0	
			Theft of Motor Vehicle Parts/Accessories	0	0	0	
			All Other Larceny	35	8	6	
			Motor Vehicle Theft	0	0	0	
			Stolen Property Offenses	0	0	0	
			Crimes Against Society				
			Drug/Narcotic Violations	7	7	0	
			Drug Equipment Violations	1	1	0	
			Betting/Wagering	0	0	0	
			Operating/Promoting/Assisting Gambling	0	0	0	
			Gambling Equipment Violations	0	0	0	
			Sports Tampering	0	0	0	
			Pornography/Obscene Material	0	0	0	
			Prostitution Assisting or Promoting Prostitution	0	0	0	
			Purchasing Prostitution	0	0	0	
					0		
			weapon law violations		1.7	()	
			Weapon Law Violations Animal Cruelty	0	0	0	

<sup>(\*)</sup> Offenses are counted using the FBI Units of Count for Crime

<sup>(\*\*)</sup> The 'Arrests' column shows arrests made for incidents during the selected period, regardless of arrest date. Arrest counts for the same period may change over time.

	Yor	k PD - N	1E	0161600 - NIBRS Agency Crime Overview	- 2021			
2021 Population Estimate		13,413			Offens	es (*)	Arrests	(**)
2021 ropulation Estimate		13,413		Group A Offenses	Reported	Cleared	Adult	Juvenile
Offense Overview				Crimes Against Persons				
Offense Total		307		Murder and Nonnegligent Manslaughter	1	0	0	0
				Negligent Manslaughter	0	0	0	0
Number Cleared		79		Kidnapping/Abduction	0	0	0	0
Percent Cleared		25.73 %		Rape	1	0	0	0
Group A Crimes per 100,000		2,288.8		Sodomy	0	0	0	0
population				Sexual Assault With An Object	0	0	0	0
				Fondling	0	0	0	0
Arrest Overview				Incest Statutory Rape	1	0	0	0
Total Arrests		269		Aggravated Assault	3	3	3	0
Adult Arrests		263		Simple Assault	56	30	23	2
				Intimidation	10	4	2	0
Juvenile Arrests		6		Human Trafficking, Commercial Sex Acts	0	0	0	0
Unknown Age		0		Human Trafficking, Involuntary Servitude	0	0	0	0
Arrests per 100,000 population		2,005.5		Crimes Against Property				
				Arson	1	0	0	0
Average number offenses/incident		1.07		Bribery	0	0	0	0
		2.07		Burglary/Breaking & Entering	8	1	1	0
Group B Arrests				Counterfeiting/Forgery	3	0	0	0
Offense	Adult	Juvenile		Destruction/Damage/Vandalism of Property	46	4	2	0
Bad Checks	0		0	Embezzlement Extortion/Blackmail	0 1	0	0	0
				False Pretenses/Swindle/Confidence Game	24	0	0	0
Curfew/Loitering/Vagrancy Violations	0		Ŭ	Credit Card/Automated Teller Machine Fraud	15	1	0	0
Disorderly Conduct	8		0	Impersonation	0	0	0	0
Driving Under the Influence	122		1	Welfare Fraud	0	0	0	0
Drunkenness	0		0	Wire Fraud	1	0	0	0
Family Offenses (Nonviolent)	0		0	Identity Theft	2	0	0	0
Liquor Law Violations	1		0	Hacking/Computer Invasion	0	0	0	0
Peeping Tom	0		0	Robbery	1	0	0	0
Trespass of Real Property	8		0	Pocket-picking	0	0	0	0
All Other Offenses	71			Purse-snatching Shoplifting	0	0	0	0
Total Group B	210			Theft From Building	0	0	0	0
тосат Group в	210		3	Theft From Coin Operated Machine or Device	0	0	0	0
				Theft From Motor Vehicle	23	3	2	0
				Theft of Motor Vehicle Parts/Accessories	0	0	0	0
				All Other Larceny	76	10	8	0
				Motor Vehicle Theft	1	0	0	0
				Stolen Property Offenses	0	0	0	0
				Crimes Against Society				
				Drug/Narcotic Violations	25	21	12	1
				Drug Equipment Violations	3	1	0	0
				Betting/Wagering Operating/Promoting/Assisting Gambling	0	0	0	0
				Gambling Equipment Violations	0	0	0	0
				Sports Tampering	0	0	0	0
				Pornography/Obscene Material	1	0	0	0
				Prostitution	0	0	0	0
				Assisting or Promoting Prostitution	0	0	0	0
				Purchasing Prostitution	0	0	0	0
				Weapon Law Violations	0	0	0	0
				Animal Cruelty	0	0	0	0
				Total Group A Offenses	307	79	53	3

<sup>(\*)</sup> Offenses are counted using the FBI Units of Count for Crime

<sup>(\*\*)</sup> The 'Arrests' column shows arrests made for incidents during the selected period, regardless of arrest date. Arrest counts for the same period may change over time.

	You	k SO - N	1E	0160000 - NIBRS Agency Crime Overview	- 2021			
2021 Population Estimate		54,288			Offens	es (*)	Arrests	(**)
2021 ropulation Estimate		34,200		Group A Offenses	Reported	Cleared	Adult	Juvenile
Offense Overview				Crimes Against Persons				
Offense Total		783		Murder and Nonnegligent Manslaughter	0	0	0	0
				Negligent Manslaughter	3	3	2	0
Number Cleared		247		Kidnapping/Abduction	1	0	0	0
Percent Cleared		31.55 %		Rape	25	5	4	1
Group A Crimes per 100,000		1,442.3		Sodomy	3	0	0	0
population				Sexual Assault With An Object	0	0	0	0
				Fondling	8	2	1	1
Arrest Overview				Incest	0	0	0	0
Total Arrests		521		Statutory Rape Aggravated Assault	8	4	4	0
				Simple Assault	104	57	49	4
Adult Arrests		487		Intimidation	65	23	16	3
Juvenile Arrests		34		Human Trafficking, Commercial Sex Acts	0	0	0	C
Unknown Age		0		Human Trafficking, Involuntary Servitude	0	0	0	0
Arrests per 100,000 population		959.7		Crimes Against Property				
				Arson	0	0	0	0
Average number offenses/incident		1 11		Bribery	0	0	0	0
Average number offenses/incluent		1.11		Burglary/Breaking & Entering	47	4	4	0
Group B Arrests				Counterfeiting/Forgery	7	1	1	0
	٠ - ا - ا -	lautla		Destruction/Damage/Vandalism of Property	134	19	6	2
Offense	Adult	Juvenile		Embezzlement	1	1	1	0
Bad Checks	3		_	Extortion/Blackmail	0	0	0	0
Curfew/Loitering/Vagrancy Violations	0		0	False Pretenses/Swindle/Confidence Game	37	7	4	1
Disorderly Conduct	4		1	Credit Card/Automated Teller Machine Fraud	16	2	1	0
Driving Under the Influence	60		1	Impersonation Welfare Fraud	0	0	0	0
Drunkenness	0		0	Wire Fraud	0	0	0	0
Family Offenses (Nonviolent)	1			Identity Theft	11	0	0	0
Liquor Law Violations	6			Hacking/Computer Invasion	0	0	0	0
			0	Robbery	4	2	3	0
Peeping Tom	0		_	Pocket-picking	0	0	0	0
Trespass of Real Property	11		0	Purse-snatching	0	0	0	0
All Other Offenses	225		6	Shoplifting	24	17	13	4
Total Group B	310		8	Theft From Building	6	1	1	0
				Theft From Coin Operated Machine or Device	0	0	0	0
				Theft From Motor Vehicle	52	2	1	0
				Theft of Motor Vehicle Parts/Accessories	28	2	1	C
				All Other Larceny	109	20	13	3
				Motor Vehicle Theft Stolen Property Offenses	8	3	0	3
				Crimes Against Society	U	U	U	,
				Drug/Narcotic Violations	69	62	46	4
				Drug Equipment Violations	7	7	40	0
				Betting/Wagering	0	0	0	0
				Operating/Promoting/Assisting Gambling	0	0	0	0
				Gambling Equipment Violations	0	0	0	0
				Sports Tampering	0	0	0	0
				Pornography/Obscene Material	3	0	0	0
				Prostitution	0	0	0	C
				Assisting or Promoting Prostitution	0	0	0	0
				Purchasing Prostitution	0	0	0	0
				Weapon Law Violations	3	3	2	0
				Animal Cruelty	0	0	0	0
				Total Group A Offenses	783	247	177	26

<sup>(\*)</sup> Offenses are counted using the FBI Units of Count for Crime

<sup>(\*\*)</sup> The 'Arrests' column shows arrests made for incidents during the selected period, regardless of arrest date. Arrest counts for the same period may change over time.