

HEALTH QUARTERLY STATEMENT

AS OF JUNE 30, 2022 OF THE CONDITION AND AFFAIRS OF THE

UnitedHealthcare of New England, Inc.

NAIC (0707 NAIC Company C	ode 95149 Employer's	D Number05-0413469
Organized under the Laws of	Rhode	Island	, State of Domicile or Port of E	entryRI
Country of Domicile		United States	s of America	
Licensed as business type:		Health Maintenan	ce Organization	
Is HMO Federally Qualified? Ye	s[] No[X]			
Incorporated/Organized	11/14/1984		Commenced Business	12/27/1984
Statutory Home Office	475 Kilvert Street	, Suite 310	NA 815 - 2 - 2 - 2 - 2 - 2 - 2 - 2 - 2 - 2 -	Warwick, RI, US 02886-1392
	(Street and N	umber)	(City or	Town, State, Country and Zip Code)
Main Administrative Office	· · · · · · · · · · · · · · · · · · ·			
Mi	nnetonka, MN, US 55343	(Street and	inumber)	952-979-6169
(City or To	wn, State, Country and Zip	Code)	(A	rea Code) (Telephone Number)
Mail Address	9800 Health Care Lane, MN (Street and Number or P		(City or	Minnetonka, MN, US 55343 Town, State, Country and Zip Code)
		Company in a constraint.		Town, State, Country and Zip Code)
Primary Location of Books and R	ecords	9800 Health Care I (Street and	Lane, MN006-W500 Number)	
	nnetonka, MN, US 55343	(Code)		952-979-6169
	wn, State, Country and Zip			rea Code) (Telephone Number)
Internet Website Address		www,unitedhe	ealthcare.com	
Statutory Statement Contact _	Ojus	vi Loomba (Name)	,	91 120-676-2786 (Area Code) (Telephone Number)
oji	usvi_loomba@optum.com	(Name)		952-931-4651
	(E-mail Address)			(FAX Number)
Chief Evenutive Officer	Many Banks	OFFIC		Detec Marshall Cill
Chief Executive Officer President	Mary Rache Elizabeth Corl		Chief Financial Officer	Peter Marshall Gill Michael Stephen Gossner #
Patrice Evelyn Cooper, Vic		ОТН		
Operation Jessica Leigh Zuba, A		Nyle Brent Cotting	ton, Vice President	Heather Anastasia Lang, Assistant Secretary
Patrice Evely	n Cooper	DIRECTORS O	OR TRUSTEES thel Snyder	Elizabeth Corkum Winsor
State of Minus	A.	/	. /	
County of the County	DIV.	State of County of	1	State of
above, all of the herein describe this statement, together with relation of the condition and affairs of the completed in accordance with that state rules or regulations re- respectively. Furthermore, the	d assets were the absolute ted exhibits, schedules and e said reporting entity as of e NAIC Annual Statement In quire differences in reporting scope of this attestation by g_differences due to electre	property of the said reporting explanations therein contain the reporting period stated a nstructions and Accounting Property on the described officers also income the described officers also income.	entity, free and clear from any ed, annexed or referred to, is a above, and of its income and d ractices and Procedures manu actices and procedures, accor cludes the related correspondir	d reporting entity, and that on the reporting period stated liens or claims thereon, except as herein stated, and that a full and true statement of all the assets and liabilities and eductions therefrom for the period ended, and have been al except to the extent that: (1) state law may differ; or, (2) ding to the best of their information, knowledge and belief, ig electronic filing with the NAIC, when required, that is an may be requested by various regulators in lieu of or in
	3			
ALKX		Hint-1	-1/2	
Heather Anastasia Assistant Secret		/	rkum Winsor ident	Michael Stephen Gossner Chief Financial Officer
Subscribed and sworn to be	fore me this	Subscribed and sw	orn to before me this	Subscribed and sworn to before me this
day of herda	Cifen.	day o	July, 2022	day of
My Con	DA LOUISE RYAN otary Public Minnesota nomission Expires in 31, 2026	1031/20	b. Eno, State the amend	ment numbers attached

ASSETS

	_		Current Statement Date		4
		1	2	3 Net Admitted Assets	December 31 Prior Year Net
		Assets	Nonadmitted Assets	(Cols. 1 - 2)	Admitted Assets
1.	Bonds	261,248,264	0	261,248,264	252,228,035
2.	Stocks:				
	2.1 Preferred stocks				0
	2.2 Common stocks	0	0	0	0
3.	Mortgage loans on real estate:				
	3.1 First liens	0	0	0	0
	3.2 Other than first liens	0	0	0	0
4.	Real estate:				
	4.1 Properties occupied by the company (less \$				
	encumbrances)	0	0	0	0
	4.2 Properties held for the production of income (less				
	· •	0	0	0	0
		0	0	0	0
	4.3 Properties held for sale (less \$0				
	encumbrances)	0	0	0	0
5.	Cash (\$(300,770)), cash equivalents				
	(\$79,663,044) and short-term				
	investments (\$0)	79,362,274	0	79,362,274	110,967,749
6.	Contract loans (including \$0 premium notes)				
7.	Derivatives				0
8.	Other invested assets				0
-					
9.	Receivables for securities				0
10.	Securities lending reinvested collateral assets				0
11.	Aggregate write-ins for invested assets				
12.	Subtotals, cash and invested assets (Lines 1 to 11)	340,610,538	0	340,610,538	363, 195, 784
13.	Title plants less \$0 charged off (for Title insurers				
	only)				
14.	Investment income due and accrued	1,551,533	0	1,551,533	1,456,210
15.	Premiums and considerations:				
	15.1 Uncollected premiums and agents' balances in the course of collection	23,035,827	14,284	23,021,543	23,691,367
	15.2 Deferred premiums, agents' balances and installments booked but				
	deferred and not yet due (including \$0				
	earned but unbilled premiums)	0	0	0	0
	15.3 Accrued retrospective premiums (\$356,046) and				
	contracts subject to redetermination (\$15,978,518)	10 004 FG4	0	16 004 564	47 046 660
4.0		10, 334, 304	0	10,334,304	47 ,040 ,000
16.	Reinsurance:	.== .=.		450 404	
	16.1 Amounts recoverable from reinsurers		0		170,577
	16.2 Funds held by or deposited with reinsured companies		0	0	0
	16.3 Other amounts receivable under reinsurance contracts		0	24,837	56,592
17.	Amounts receivable relating to uninsured plans	4,097,327	4,998	4,092,329	18,389,215
18.1	Current federal and foreign income tax recoverable and interest thereon	1,204,659	0	1,204,659	912,028
18.2	Net deferred tax asset	836,968	0	836,968	3,085,068
19.	Guaranty funds receivable or on deposit	0	0	0	0
20.	Electronic data processing equipment and software		0	0	0
21.	Furniture and equipment, including health care delivery assets	-			-
۷۱.	(\$	0	0	0	0
00	Net adjustment in assets and liabilities due to foreign exchange rates		0	0	0
22.					
23.	Receivables from parent, subsidiaries and affiliates				3,605,369
24.	Health care (\$3,061,751) and other amounts receivable				30,424,243
25.	Aggregate write-ins for other than invested assets	410	410	0	0
26.	Total assets excluding Separate Accounts, Segregated Accounts and	404 075 000	0 475 445	000 400 447	400 000 404
	Protected Cell Accounts (Lines 12 to 25)	401,275,292	3, 1/5, 145	398, 100, 147	492,033,121
27.	From Separate Accounts, Segregated Accounts and Protected Cell Accounts	0	0	0	0
20		401,275,292	3,175,145	398, 100, 147	492,033,121
28.	Total (Lines 26 and 27)	401,273,292	3, 173, 143	390, 100, 147	492,000,121
	DETAILS OF WRITE-INS				
1101.					
1102.					
1103.					
1198.	Summary of remaining write-ins for Line 11 from overflow page	0	0	0	0
1199.	Totals (Lines 1101 through 1103 plus 1198)(Line 11 above)	0	0	0	0
2501.	Prepaid Commissions		410	0	0
2502.				†	
2503.			-		-
2598.	Summary of remaining write-ins for Line 25 from overflow page		0	0	0
2599.	Totals (Lines 2501 through 2503 plus 2598)(Line 25 above)	410	410	0	0

LIABILITIES, CAPITAL AND SURPLUS

	,		Current Period		Prior Year
		1 Covered	2 Uncovered	3 Total	4 Total
1	Claims unpaid (less \$1,218,180 reinsurance ceded)		Unicovered 0		
1. 2.	Accrued medical incentive pool and bonus amounts		0		
3.	Unpaid claims adjustment expenses		0		1,006,386
4.	Aggregate health policy reserves, including the liability of				1,000,000
7.	\$25,392,939 for medical loss ratio rebate per the Public				
	Health Service Act	100 409 010	0	100,409,010	72 931 476
5.	Aggregate life policy reserves		0	0	0
6.	Property/casualty unearned premium reserve		0	0	0
7.	Aggregate health claim reserves		0	502 . 154	725,993
8.	Premiums received in advance		0	76,464	56,309,747
9.	General expenses due or accrued		0		5,406,574
10.1		1,000,102		1,000,102	5,400,074
10.1	(including \$0 on realized gains (losses))	0	0	0	0
10.0	Net deferred tax liability		0	0	0
	Ceded reinsurance premiums payable				485,363
11.	Amounts withheld or retained for the account of others				153,350
12.	Remittances and items not allocated		0		-
13.		300,113	0	300,113	29,964
14.	Borrowed money (including \$				
	interest thereon \$		0	0	0
	\$0 current)		0	0	0
15.	Amounts due to parent, subsidiaries and affiliates		0	0	0
16.	Derivatives		0	0	0
17.	Payable for securities			3,621,499	0
18.	Payable for securities lending	0	0	0	0
19.	Funds held under reinsurance treaties (with \$				
	authorized reinsurers, \$		•		
	reinsurers and \$	0	0	0	0
20.	Reinsurance in unauthorized and certified (\$0)				
	companies		0		0
21.	Net adjustments in assets and liabilities due to foreign exchange rates				0
22.	Liability for amounts held under uninsured plans	1,350,562	0	1,350,562	7,302,672
23.	Aggregate write-ins for other liabilities (including \$16, 124				
	current)			16,124	
	Total liabilities (Lines 1 to 23)			176,574,627	285,848,6//
25.	Aggregate write-ins for special surplus funds			0	0
26.	Common capital stock				_
27.	Preferred capital stock				0
28.	Gross paid in and contributed surplus				
29.	Surplus notes				0
30.	Aggregate write-ins for other than special surplus funds				0
31.	Unassigned funds (surplus)	XXX	XXX	203,662,685	188,321,609
32.	Less treasury stock, at cost:				
	32.10 shares common (value included in Line 26				
	\$0)	XXX	XXX	0	0
	32.20 shares preferred (value included in Line 27				
	\$0)				0
33.	Total capital and surplus (Lines 25 to 31 minus Line 32)	XXX	XXX		206, 184, 444
34.	Total liabilities, capital and surplus (Lines 24 and 33)	XXX	XXX	398, 100, 147	492,033,121
	DETAILS OF WRITE-INS				
2301.	Unclaimed Property	16, 124	0	16,124	9,792
2302.					
2303.					
2398.	Summary of remaining write-ins for Line 23 from overflow page	0	0	0	0
2399.	Totals (Lines 2301 through 2303 plus 2398)(Line 23 above)	16,124	0	16,124	9,792
2501.		xxx	XXX		
2502.		xxx	XXX		
2503.		xxx	XXX		
2598.	Summary of remaining write-ins for Line 25 from overflow page				0
2599.	Totals (Lines 2501 through 2503 plus 2598)(Line 25 above)	XXX	XXX	0	0
3001.		XXX	XXX		
3002.					
3003.					
3098.	Summary of remaining write-ins for Line 30 from overflow page				
3099.	Totals (Lines 3001 through 3003 plus 3098)(Line 30 above)	XXX	XXX	0	0

STATEMENT OF REVENUE AND EXPENSES

		Current To Da	ate	Prior Year To Date	Prior Year Ended December 31
		1 Uncovered	2 Total	3 Total	4 Total
1.	Member Months				2,141,709
2.	Net premium income (including \$0 non-health				
	premium income)	xxx	352,107,713	800,634,310	1,634,306,387
3.	Change in unearned premium reserves and reserve for rate credits	xxx	(28,484,852)	(12,220,730)	(49,918,114)
4.	Fee-for-service (net of \$0 medical expenses)	XXX	0	0	0
5.	Risk revenue				0
6.	Aggregate write-ins for other health care related revenues				0
7.	Aggregate write-ins for other non-health revenues			0	0
8.	Total revenues (Lines 2 to 7)	XXX	323,622,861	788,413,580	1,584,388,273
	Hospital and Medical:		004 004 700	504 000 040	4 400 700 047
9.	Hospital/medical benefits				
10.	Other professional services		203,741		
11.	Outside referrals Emergency room and out-of-area				0
12.	Prescription drugs				0
13. 14.	Aggregate write-ins for other hospital and medical				02,510,382
15.	Incentive pool, withhold adjustments and bonus amounts				15.074.979
16.	Subtotal (Lines 9 to 15)				1,353,231,573
10.	Less:		270,020,010		1,000,201,070
17.	Net reinsurance recoveries	0	1,816,598	1,839,860	2 956 757
18.	Total hospital and medical (Lines 16 minus 17)			662,908,643	
19.	Non-health claims (net)			, ,	0
20.	Claims adjustment expenses, including \$6, 137,709 cost				
	containment expenses	0	8,070,740	26,106,991	55,244,420
21.	General administrative expenses		19,515,824	54,228,511	100, 187, 979
22.	Increase in reserves for life and accident and health contracts				
	(including \$0 increase in reserves for life only)	0	0	0	0
23.	Total underwriting deductions (Lines 18 through 22)	0	305,397,981	743,244,145	1,505,707,215
24.	Net underwriting gain or (loss) (Lines 8 minus 23)	xxx	18,224,880	45 , 169 , 435	78,681,058
25.	Net investment income earned	0	2,754,740	2,617,550	5,337,101
26.	Net realized capital gains (losses) less capital gains tax of				
	\$56,627		· ·	103,259	
27.	Net investment gains (losses) (Lines 25 plus 26)	0	2,967,766	2,720,809	6,596,627
28.	Net gain or (loss) from agents' or premium balances charged off [(amount				
	recovered \$78,804)				
	(amount charged off \$(222,356))]				
29.	Aggregate write-ins for other income or expenses	0	0	0	0
30.	Net income or (loss) after capital gains tax and before all other federal income taxes (Lines 24 plus 27 plus 28 plus 29)	XXX	21,049,094	47,749,677	84,965,404
31.	Federal and foreign income taxes incurred			8,014,888	
32.	Net income (loss) (Lines 30 minus 31)	xxx	19,352,353	39,734,789	67,172,242
	DETAILS OF WRITE-INS				
0601.		XXX			
0602.		XXX			
0603.		xxx			
0698.	Summary of remaining write-ins for Line 6 from overflow page			0	0
0699.	Totals (Lines 0601 through 0603 plus 0698)(Line 6 above)	XXX	0	0	0
0701.					
0702.					
0703.					
0798.	Summary of remaining write-ins for Line 7 from overflow page			0	0
0799.	Totals (Lines 0701 through 0703 plus 0798)(Line 7 above)	XXX	0	0	0
1401.	, , , , ,				
1402.					
1403					
1498.	Summary of remaining write-ins for Line 14 from overflow page		0	0	n
1490.	Totals (Lines 1401 through 1403 plus 1498)(Line 14 above)	0	0	0	0
2901.	Totals (Lines 1401 tillough 1405 plus 1450)(Line 14 above)	, i		Ŭ	· ·
2902.					
2902.					
	Summary of remaining write ine for Line 20 from everflow nego	0		0	^
2998.	Summary of remaining write-ins for Line 29 from overflow page	0	0	0	0
2999.	Totals (Lines 2901 through 2903 plus 2998)(Line 29 above)	U	U	U	0

STATEMENT OF REVENUE AND EXPENSES (Continued)

	STATEMENT OF REVENUE AND EX	LINOLO	2	3
		Current Year to Date	Prior Year to Date	Prior Year Ended December 31
	CAPITAL AND SURPLUS ACCOUNT			
33.	Capital and surplus prior reporting year	206,184,444	204,411,638	204,411,638
34.	Net income or (loss) from Line 32	19,352,353	39,734,789	67, 172,242
35.	Change in valuation basis of aggregate policy and claim reserves	0	0	0
36.	Change in net unrealized capital gains (losses) less capital gains tax of \$0	(110,811)	(44,504)	28,083
37.	Change in net unrealized foreign exchange capital gain or (loss)	0	0	0
38.	Change in net deferred income tax			
39.	Change in nonadmitted assets	(1,652,366)	(585,317)	493,166
40	Change in unauthorized and certified reinsurance		0	
41.	Change in treasury stock	0	0	0
42.	Change in surplus notes		0	
43.	Cumulative effect of changes in accounting principles		0	0
44.	Capital Changes:			
	44.1 Paid in	0	0	0
	44.2 Transferred from surplus (Stock Dividend)			
	44.3 Transferred to surplus		0	
45.	Surplus adjustments:			······································
40.	45.1 Paid in	0	0	0
	45.2 Transferred to capital (Stock Dividend)		0	0
	45.3 Transferred from capital		0	0
46	Dividends to stockholders			(66,200,733)
46.	Aggregate write-ins for gains or (losses) in surplus			(00,200,700)
47.	Net change in capital & surplus (Lines 34 to 47)		37,274,461	
48.				
49.	Capital and surplus end of reporting period (Line 33 plus 48)	221,525,520	241,686,099	206, 184, 444
4==-	DETAILS OF WRITE-INS			
4701.				
4702.				
4703.				
4798.	Summary of remaining write-ins for Line 47 from overflow page	0	0	0
4799.	Totals (Lines 4701 through 4703 plus 4798)(Line 47 above)	0	0	0

CASH FLOW

	CASH FLOW		1	
		1 Current Year To Date	2 Prior Year To Date	3 Prior Year Ended December 31
	Cash from Operations			
1.	Premiums collected net of reinsurance	326,396,758	770,824,469	1,642,845,612
2.	Net investment income	3,487,246	3,626,034	7,539,001
3.	Miscellaneous income	0	0	0
4.	Total (Lines 1 to 3)	329,884,004	774,450,503	1,650,384,613
5.	Benefit and loss related payments	325,916,268	679,555,814	1,388,838,485
6.	Net transfers to Separate Accounts, Segregated Accounts and Protected Cell Accounts	0	0	0
7.	Commissions, expenses paid and aggregate write-ins for deductions	23,950,238	71,765,644	162,339,034
8.	Dividends paid to policyholders	0	0	0
9.	Federal and foreign income taxes paid (recovered) net of \$0 tax on capital gains (losses)	2,046,000	10,139,000	16,425,909
10.	Total (Lines 5 through 9)	351,912,506	761,460,458	1,567,603,428
11.	Net cash from operations (Line 4 minus Line 10)	(22,028,502)	12,990,045	82,781,185
	Net cash non operations (Line + minus Line 10)	(22,020,302)	12,000,040	02,701,100
ı	Cash from Investments			
12.	Proceeds from investments sold, matured or repaid:			
	12.1 Bonds	13,907,456	19,807,999	64,862,194
	12.2 Stocks	0	0	0
	12.3 Mortgage loans	0	0	0
	12.4 Real estate	0	0	0
	12.5 Other invested assets	0	0	0
	12.6 Net gains or (losses) on cash, cash equivalents and short-term investments	0	0	0
	12.7 Miscellaneous proceeds	3,621,499	2,295,902	0
	12.8 Total investment proceeds (Lines 12.1 to 12.7)	17,528,955	22,103,901	64,862,194
13.	Cost of investments acquired (long-term only):			
	13.1 Bonds	23,628,819	33,068,384	53, 113, 133
	13.2 Stocks	0	0	0
	13.3 Mortgage loans	0	0	0
	13.4 Real estate	0	0	0
	13.5 Other invested assets	0	0	0
	13.6 Miscellaneous applications	0	0	710,000
	13.7 Total investments acquired (Lines 13.1 to 13.6)	23,628,819	33,068,384	53,823,133
14.	Net increase (or decrease) in contract loans and premium notes	0	0	0
15.	Net cash from investments (Line 12.8 minus Line 13.7 and Line 14)	(6,099,864)	(10,964,483)	11,039,061
	Cash from Financing and Miscellaneous Sources			
16.	Cash provided (applied):			
	16.1 Surplus notes, capital notes	0	0	0
	16.2 Capital and paid in surplus, less treasury stock	0	0	0
	16.3 Borrowed funds		0	0
	16.4 Net deposits on deposit-type contracts and other insurance liabilities		0	0
	16.5 Dividends to stockholders	0	0	66,200,733
	16.6 Other cash provided (applied)	(3,477,109)	936,079	(5,203,703)
17.	Net cash from financing and miscellaneous sources (Line 16.1 through Line 16.4 minus Line 16.5 plus Line 16.6)	(3,477,109)	936,079	(71,404,436)
	RECONCILIATION OF CASH, CASH EQUIVALENTS AND SHORT-TERM INVESTMENTS			
18.	Net change in cash, cash equivalents and short-term investments (Line 11, plus Lines 15 and 17)	(31,605,475)	2,961,641	22,415,810
19.	Cash, cash equivalents and short-term investments:			
	19.1 Beginning of year	110,967,749	88,551,939	88,551,939
	19.2 End of period (Line 18 plus Line 19.1)	79,362,274	91,513,581	110,967,749

Note: Supplemental disclosures of cash flow information for non-cash transactions:		

EXHIBIT OF PREMIUMS, ENROLLMENT AND UTILIZATION

	1	Comprehe (Hospital &	ensive Medical)	4	5	6	7	8	9	10
	Total	2 Individual	3 Group	Medicare Supplement	Vision Only	Dental Only	Federal Employees Health Benefit Plan	Title XVIII Medicare	Title XIX Medicaid	Other
Total Members at end of:										
1. Prior Year	180,005	22	653	0	0	0	0	81,678	97,652	
2. First Quarter	99,358	19	681	0	0	0	0	0	98,658	
3. Second Quarter	99,550	19	653	0	0	0	0	0	98,878	
4. Third Quarter	0	0	0	0	0	0	0	0	0	
5. Current Year	0	0	0	0	0	0	0	0	0	
6. Current Year Member Months	595,686	117	4,031	0	0	0	0	9	591,529	
Total Member Ambulatory Encounters for Period:										
7 Physician	453,878	83	3,885	0	0	0	0	0	449,910	
8. Non-Physician	221,969	13	205	0	0	0	0	0	221,751	
9. Total	675,847	96	4,090	0	0	0	0	0	671,661	
10. Hospital Patient Days Incurred	9,145	0	42	0	0	0	0	0	9,103	
11. Number of Inpatient Admissions	2,509	0	18	0	0	0	0	0	2,491	
12. Health Premiums Written (a)	354,462,194	51,958	2,110,079	0	0	0	0	1,874,285	350,425,872	
13. Life Premiums Direct	0	0	0	0	0	0	0	0	0	
14. Property/Casualty Premiums Written	0	0	0	0	0	0	0	0	0	
15. Health Premiums Earned	325,948,686	51,958	2,059,574	0	0	0	0	630,487	323,206,667	
16. Property/Casualty Premiums Earned	0	0	0	0	0	0	0	0	0	
17. Amount Paid for Provision of Health Care Services	327,356,896	23,932	1,701,301	0	0	0	0	71,354,229	254,277,434	
18. Amount Incurred for Provision of Health Care Services	279,628,015	3,089	1,638,273	0	0	0	0	(4,824,014)	282,810,667	

CLAIMS UNPAID AND INCENTIVE POOL, WITHHOLD AND BONUS (Reported and Unreported)

Agir	ng Analysis of Unpaid Claims					
1	2	3	4	5	6	7
Account	1 - 30 Days	31 - 60 Days	61 - 90 Days	91 - 120 Days	Over 120 Days	Total
Claims Unpaid (Reported)						
0299999 Aggregate accounts not individually listed-uncovered	0	0	0	0	0	0
0399999 Aggregate accounts not individually listed-covered	16,782,888		826,424		375,484	20,106,371
0499999 Subtotals	16,782,888	1,982,655	826,424	138,920	375,484	20, 106, 371
0599999 Unreported claims and other claim reserves						30,397,954
0699999 Total amounts withheld						0
0799999 Total claims unpaid	<u>-</u>					50,504,325
0899999 Accrued medical incentive pool and bonus amounts		·				18,888,542

UNDERWRITING AND INVESTMENT EXHIBIT

ANALYSIS OF CLAIMS UNPAID - PRIOR YEAR - NET OF REINSURANCE

ANALYSIS OF CLAIMS UNPAID - PRIOR V						
	Claims		Liab	oility	5	6
	Year to		End of Curr	ent Quarter		
	1	2	3	4		
	_		_			Estimated Claim
	On	_	On			Reserve and
	Claims Incurred Prior	On	Claims Unpaid	On	Claims Incurred in	Claim Liability
	to January 1 of	Claims Incurred	Dec. 31	Claims Incurred	Prior Years	December 31 of
Line of Business	Current Year	During the Year	of Prior Year	During the Year	(Columns 1 + 3)	Prior Year
Comprehensive (hospital and medical)	91,471	598,622	14.872	250, 196	106,343	255 , 187
1. Compensive (nospital and medical)	91,471		14,072	230, 190	100,040	200, 107
2. Medicare Supplement	0	0	0	0	0	0
	0	^	0	0	٥	^
3. Dental Only	b	0	0	0	U	U
4. Vision Only	0	0	0	0	0	0
violation,						
5. Federal Employees Health Benefits Plan		0	0	0	0	0
O THE NAME AS I	66,347,133	٥	1,856,962	0	68,204,095	100,368,591
6. Title XVIII - Medicare	00,347,133	0	1,656,962	0	08,204,095	100,308,391
7 Title XIX - Medicaid	18,088,689	235,797,733	1,485,247	46, 181, 023	19,573,936	30,509,957
		200,.0.,.00				
	_	_	_	_	_	_
8. Other health	0	0	0	0	0	0
9. Health subtotal (Lines 1 to 8)	84,527,293	236.396.355	3.357.081	46,431,219	87,884,374	131, 133, 735
9. Health subtotal (Lines 1 to 6)	54,327,293	200,090,000		40,451,219	01,004,014	101, 100,700
10. Healthcare receivables (a)	2,480,652	3,300,218	0	436,334	2,480,652	31,634,389
	, , ,	, ,		,	, , ,	, ,
				•	_	^
11. Other non-health	0	0	0	0	0	0
12. Medical incentive pools and bonus amounts	5,007,095	n	17,744,727	1, 143,815	22,751,822	11,079,618
12. Wedget floorities pool and bolids amounts						
13. Totals (Lines 9-10+11+12)	87,053,736	233,096,137	21,101,808	47,138,700	108, 155, 544	110,578,964

NOTES TO FINANCIAL STATEMENTS

1. SUMMARY OF SIGNIFICANT ACCOUNTING POLICIES AND GOING CONCERN

Effective January 1, 2022, UnitedHealthcare of New England, Inc. (the "Company") novated its Centers for Medicare and Medicaid Services ("CMS") contracts to affiliate, UnitedHealthcare of Wisconsin, Inc. ("UHC WI"). The novation agreement resulted in full control of the contracts being transferred to UHC WI at \$0 net book value for dates of service on or after January 1, 2022. The Medicare revenue associated with this novation represented 58% of total direct premiums written as of December 31, 2021. Approval for the asset transfers related to the novation was received from the State of Rhode Island Department of Business Regulation (the "Department").

Organization and Operation

The Company is a wholly owned subsidiary of United HealthCare Services, Inc. ("UHS"), with UnitedHealth Group Incorporated as its ultimate parent. The Company is licensed as a health maintenance organization ("HMO") in Rhode Island by the Department and is also licensed in five additional states . The Company offers comprehensive commercial products and has contracts in the State of Rhode Island (the "State") to offer Medicaid plans.

A. Accounting Practices

The statutory basis financial statements (herein referred to as "financial statements") of the Company are presented on the basis of accounting practices prescribed or permitted by the Department.

The Department recognizes only statutory accounting practices prescribed or permitted by the State for determining and reporting the financial condition and results of operations of an HMO for determining its solvency under Rhode Island Insurance Law. The State prescribes the use of the National Association of Insurance Commissioners' ("NAIC") Accounting Practices and Procedures manual ("NAIC SAP") in effect for the accounting periods covered in the financial statements.

No significant differences exist between the practices prescribed or permitted by the State and the NAIC SAP which materially affect the statutory basis net income and capital and surplus, as illustrated in the table below:

		SSAP#	F/S Page #	F/S Line #	June 30, 2022	December 31, 2021
Net	Income		•			
(1)	Company state basis (Page 4, Line 32, Columns 2 & 4)	XXX	XXX	XXX	\$ 19,352,353	\$ 67,172,242
(2)	State prescribed practices that are an increase/(decrease) from NAIC SAP:					
(3)	Not Applicable State permitted practices that are an				-	-
	increase/(decrease) from NAIC SAP: Not Applicable				-	-
(4)	NAIC SAP (1 - 2 - 3 = 4)	XXX	XXX	XXX	\$ 19,352,353	\$ 67,172,242
Cap	oital and Surplus					
(5)	Company state basis (Page 3, Line 33,	xxx	xxx	XXX	¢ 224 E2E E20	¢ 206 494 444
(6)	Columns 3 & 4) State prescribed practices that are an increase/(decrease) from NAIC SAP:	***	***	***	\$ 221,525,520	\$ 206,184,444
	Not Applicable				-	-
(7)	State permitted practices that are an increase/(decrease) from NAIC SAP:					
(0)	Not Applicable	VVV	VVV	VVV	- 0.004 E0E E00	<u>-</u>
(8)	NAIC SAP $(5 - 6 - 7 = 8)$	XXX	XXX	XXX	\$221,525,520	<u>\$ 206,184,444</u>

B. Use of Estimates in the Preparation of the Financial Statements

No significant change.

C. Accounting Policy

- (1) No significant change.
- (2) The Company does not have any mandatory convertible securities or Securities Valuation Office of the NAIC identified funds (i.e.: exchange traded funds or bond mutual funds) in its bond portfolio.
- (3-5) No significant change.

U.S. government and agency securities and corporate debt securities include loan-backed securities (mortgage-backed securities and asset-backed securities), which are valued using the retrospective adjustment methodology. Prepayment assumptions for the determination of the book/adjusted carrying value, commonly referred to as amortized cost, of loan-backed securities are based on a three-month constant prepayment rate history obtained from external data source vendors. The Company's investment policy limits investments in nonagency residential mortgage-backed securities, including home equity and sub-prime mortgages, to 10% of total cash and invested assets. Total combined investments in mortgage-backed securities and asset-backed securities cannot exceed more than 30% of total cash and invested assets.

(7–13) No significant change.

D. Going Concern

The Company has the ability and will continue to operate for a period of time sufficient to carry out its commitments, obligations, and business objectives.

2. ACCOUNTING CHANGES AND CORRECTIONS OF ERRORS

No significant change.

3. BUSINESS COMBINATIONS AND GOODWILL

A-E. No significant change.

4. DISCONTINUED OPERATIONS

- A. Discontinued Operation Disposed of or Classified as Held for Sale
 - (1-4) No significant change.
- B. Change in Plan of Sale of Discontinued Operations Not applicable.
- C. Nature of any Significant Continuing Involvement with Discontinued Operations after Disposal Not applicable.
- D. Equity Interest Retained in the Discontinued Operation after Disposal Not applicable.

5. INVESTMENTS

- A. Mortgage Loans, including Mezzanine Real Estate Loans Not applicable.
- B. Debt Restructuring Not applicable.
- C. Reverse Mortgages Not applicable.

D. Loan-Backed Securities

- (1) U.S. government and agency securities and corporate debt securities include loan-backed securities (mortgage-backed securities and asset-backed securities), which are valued using the retrospective adjustment methodology. Prepayment assumptions for the determination of the book/adjusted carrying value, commonly referred to as amortized cost, of loan-backed securities are based on a three-month constant prepayment rate history obtained from external data source vendors.
- (2) The Company did not recognize any other-than-temporary impairments ("OTTIs") on loan-backed securities as of June 30, 2022.
- (3) The Company did not have any loan-backed securities with OTTIs to report by CUSIP as of June 30, 2022.

(4) The following table illustrates the fair value, gross unrecognized unrealized losses, and length of time that the loan-backed securities have been in a continuous unrecognized unrealized loss position as of June 30, 2022 and December 31, 2021:

	Jι	ıne 30, 2022
The aggregate amount of unrealized losses:		
1. Less than 12 months	\$	3,592,266
2. 12 months or longer		2,333,842
The aggregate related fair value of securities with unrealized losses:		
1. Less than 12 months		54,798,824
2. 12 months or longer		15,452,483
	Dece	ember 31, 2021
The aggregate amount of unrealized losses:	Dece	ember 31, 2021
The aggregate amount of unrealized losses: 1. Less than 12 months	Dece \$	ember 31, 2021 553,357
		,
1. Less than 12 months		553,357
Less than 12 months Z. 12 months or longer		553,357

- (5) The Company believes that it will continue to collect timely the principal and interest due on its loan-backed securities that have an amortized cost in excess of fair value. The unrealized losses were primarily caused by interest rate changes and not by unfavorable changes in the credit quality associated with these securities that impacted the assessment on collectability of principal and interest. At each reporting period, the Company evaluates available-for-sale debt securities for any credit-related impairment when the fair value of the investment is less than its amortized cost. The Company evaluated the expected cash flows, the underlying credit quality and credit ratings of the issuers, noting no significant credit deterioration since purchase. As of June 30, 2022, the unrealized loss on any security that the Company classified as intent to sell was not material to the Company's investment portfolio. Any other securities in an unrealized loss position as of June 30, 2022, the Company considers to be temporary.
- E. Dollar Repurchase Agreements and/or Securities Lending Transactions Not applicable.
- F. Repurchase Agreements Transactions Accounted for as Secured Borrowing Not applicable.
- G. Reverse Repurchase Agreements Transactions Accounted for as Secured Borrowing Not applicable.
- H. Repurchase Agreements Transactions Accounted for as a Sale Not applicable.
- I. Reverse Repurchase Agreements Transactions Accounted for as a Sale Not applicable.
- J. Real Estate Not applicable.
- K. Low-Income Housing Tax Credits Not applicable.
- L. Restricted Assets No significant change.
- M. Working Capital Finance Investments Not applicable.
- N. Offsetting and Netting of Assets and Liabilities

The Company does not have any offsetting or netting of assets and liabilities as it relates to derivatives, repurchase and reverse repurchase agreements, and securities borrowing and securities lending activities.

O. 5GI Securities

The Company does not have any investments with an NAIC designation of 5GI as of June 30, 2022 and December 31, 2021.

- P. Short Sales Not applicable.
- $\begin{tabular}{ll} {\bf Q.} & {\bf Prepayment\ Penalty\ and\ Acceleration\ Fees} -- \ {\bf No\ significant\ change}. \end{tabular}$

R. Reporting Entity's Share of Cash Pool by Asset Type

The Company's investment in the qualified cash pool is reported in cash equivalents. The Company's investment in the qualified cash pool is \$68,187,822 and \$97,016,876 as of June 30, 2022 and December 31, 2021, respectively. The following table presents the percent share distribution by underlying asset type of the total qualified cash pool balance as of June 30, 2022:

Asset Type	Percent Share
(1) Cash	-
(2) Cash Equivalents	70%
(3) Short-Term Investments	30%
(4) Total	100%

6. JOINT VENTURES, PARTNERSHIPS, AND LIMITED LIABILITY COMPANIES

A-B. No significant change.

7. INVESTMENT INCOME

A-B. No significant change.

8. DERIVATIVE INSTRUMENTS

A-B. Not applicable.

9. INCOME TAXES

A. Deferred Tax Asset/Liability

The Company's net deferred tax asset decreased \$2,248,100 from December 31, 2021 to June 30, 2022 as a result of the decrease in unearned premiums. The change in net deferred income taxes, excluding the impact of the change in nonadmitted assets, had a corresponding impact on the current federal income tax provision.

B–I. No significant change.

10. INFORMATION CONCERNING PARENT, SUBSIDIARIES, AND AFFILIATES

A-O. Material Related Party Transactions

No significant change.

11. DEBT

A–B. The Company had no outstanding debt with third-parties or outstanding Federal Home Loan Bank agreements during 2022 and 2021.

12. RETIREMENT PLANS, DEFERRED COMPENSATION, POSTEMPLOYMENT BENEFITS AND COMPENSATED ABSENCES, AND OTHER POSTRETIREMENT BENEFIT PLANS

A–I. The Company has no defined benefit plans, defined contribution plans, multiemployer plans, consolidated/holding company plans, postemployment benefits, and compensated absences plans and is not impacted by the Medicare Modernization Act on postretirement benefits, since all personnel are employees of UHS, which provides services to the Company under the terms of a management agreement (the "Agreement").

13. CAPITAL AND SURPLUS, DIVIDEND RESTRICTIONS, AND QUASI-REORGANIZATIONS

A-M. No significant change.

14. LIABILITIES, CONTINGENCIES AND ASSESSMENTS

A-F. No significant change.

15. LEASES

A–B. No significant change.

16. INFORMATION ABOUT FINANCIAL INSTRUMENTS WITH OFF-BALANCE-SHEET RISK AND FINANCIAL INSTRUMENTS WITH CONCENTRATIONS OF CREDIT RISK

(1-4) No significant change.

17. SALE, TRANSFER, AND SERVICING OF FINANCIAL ASSETS AND EXTINGUISHMENTS OF LIABILITIES

A–C. The Company did not participate in any transfers of receivables, financial assets, or wash sales.

18. GAIN OR LOSS TO THE REPORTING ENTITY FROM UNINSURED PLANS AND THE UNINSURED PORTION OF PARTIALLY INSURED PLANS

A–B. No significant change.

C. Medicare or Other Similarly Structured Cost Based Reimbursement Contract

The Medicare Part D program is a partially insured plan. The Company recorded a receivable of \$2,474,740 and \$10,203,708 as of June 30, 2022 and December 31, 2021, respectively, for cost reimbursement under the Medicare Part D program for the catastrophic reinsurance and low-income member cost-sharing subsidies. The Company also recorded a receivable of \$0 and \$7,550,587 and also a payable of \$672,150 and \$6,042,526 as of June 30, 2022 and December 31, 2021, respectively, for the Medicare Part D coverage gap discount program. The receivables and payables are recorded in amounts receivable relating to uninsured plans and liability for amounts held under uninsured plans, respectively, in the financial statements.

The Company's Medicaid contract with the State includes provisions for various types of enhanced payments to participating providers. Funds are received from the State and the Company subsequently disburses these funds to providers as directed by the State. There is no risk to the Company as a result of these pass-through payments. The Company recorded a receivable of \$1,617,589 and \$634,920 as of June 30, 2022 and December 31, 2021, respectively and also a payable of \$678,412 and \$1,260,146 as of June 30, 2022 and December 31, 2021, respectively. The receivables and payables are recorded in amounts receivable relating to uninsured plans and liability for amounts held under uninsured plans, respectively, in the financial statements for the additional pass-through payments to providers.

19. DIRECT PREMIUM WRITTEN/PRODUCED BY MANAGING GENERAL AGENTS/THIRD-PARTY ADMINISTRATORS

No significant change.

20. FAIR VALUE MEASUREMENTS

The NAIC SAP defines fair value, establishes a framework for measuring fair value, and outlines the disclosure requirements related to fair value measurements. The fair value hierarchy is as follows:

Level 1 — Quoted (unadjusted) prices for identical assets in active markets.

Level 2 — Other observable inputs, either directly or indirectly, including:

- Quoted prices for similar assets in active markets;
- Quoted prices for identical or similar assets in nonactive markets (few transactions, limited information, noncurrent prices, high variability over time, etc.);
- Inputs other than quoted prices that are observable for the asset (interest rates, yield curves, volatilities, default rates, etc.);
- Inputs that are derived principally from or corroborated by other observable market data.

Level 3 — Unobservable inputs that cannot be corroborated by observable market data.

The estimated fair values of bonds and cash equivalents are based on quoted market prices, where available. The Company obtains one price for each security primarily from a third-party pricing service ("pricing service"), which generally uses quoted prices or other observable inputs for the determination of fair value. The pricing service normally derives the security prices through recently reported trades for identical or similar securities, making adjustments through the reporting date based upon available observable market information. For securities not actively traded, the pricing service may use quoted market prices of comparable instruments or discounted cash flow analyses, incorporating inputs that are currently observable in the markets for similar securities. Inputs that are often used in the valuation methodologies include, but are not limited to, non-binding broker quotes, benchmark yields, credit spreads, default rates and prepayment speeds. As the Company is responsible for the determination of fair value, it performs quarterly analyses on the prices received from the pricing service to determine whether the prices are reasonable estimates of fair value. Specifically, the Company compares the prices received from the pricing service to a secondary pricing source; prices reported by its custodian, its investment consultant and third-party investment advisors. Additionally, the Company compares changes in the reported market values and returns to relevant market indices to test the reasonableness of the reported prices. The Company's internal price verification procedures and review of fair value methodology documentation provided by independent pricing services have not historically resulted in an adjustment in the prices obtained from the pricing service.

In instances in which the inputs used to measure fair value fall into different levels of the fair value hierarchy, the fair value measurement has been determined based on the lowest-level input that is significant to the fair value measurement in its entirety. The Company's assessment of the significance of a particular item to the fair value measurement in its entirety requires judgment, including the consideration of inputs specific to the asset or liability.

A. Fair Value

(1) Fair Value Measurements at Reporting Date

The following tables present information about the Company's financial assets that are measured and reported at fair value at June 30, 2022 and December 31, 2021, in the financial statements according to the valuation techniques the Company used to determine their fair value:

	June 30, 2022										
Description for Each Class of Asset or Liability	(L	(Level 1)		(Level 2)		evel 3)	Net Asset Value (NAV)			Total	
Assets at fair value: Perpetual preferred stock: Industrial and misc Parent, subsidiaries, and affiliates	\$	- -	\$	- -	\$	- -	\$	- -	\$	<u>-</u>	
Total perpetual preferred stocks								-			
Bonds: U.S. governments Industrial and misc Hybrid securities Parent, subsidiaries, and affiliates	<u> </u>	- - - -	_	- - -		- - -		- - -		- - - -	
Total bonds							_	-		-	
Common stock: Industrial and misc Parent, subsidiaries, and affiliates		-		- -		-		-		-	
Total common stock				-		_		-		-	
Derivative assets: Interest rate contracts Foreign exchange contracts Credit contracts		- - -		- -		- -		- -		- - -	
Commodity futures contracts Commodity forward contracts		-		-		-		-		-	
Total derivatives		-		-		-		_		-	
Money-market funds Qualified cash pool Separate account assets		475,222 187,822 <u>-</u>		- -		- - -		- - -		11,475,222 68,187,822 -	
Total assets at fair value/NAV	<u>\$ 79,</u>	663,044	\$		\$		\$	_	\$	79,663,044	
b. Liabilities at fair value: Derivative liabilities	\$	-	\$	-	\$	-	\$	_	\$	-	
Total liabilities at fair value	\$		\$		\$	-	\$		\$	<u> </u>	

	December 31, 2021									
Description for Each Class of Asset or Liability	(Level 1)	(Level 2)	(Level 3)	Net Asset Value (NAV)	Total					
Assets at fair value: Perpetual preferred stock: Industrial and misc Parent, subsidiaries, and affiliates	\$ - 	\$ - 	\$ - 	\$ - 	\$ - 					
Total perpetual preferred stocks										
Bonds: U.S. governments Industrial and misc Hybrid securities Parent, subsidiaries, and affiliates	2,443,911 - - - 	- - - -	- - - -	- - - -	2,443,911 - - - -					
Total bonds	2,443,911				2,443,911					
Common stock: Industrial and misc Parent, subsidiaries, and affiliates	<u>-</u>	<u>-</u> 	- -	<u>-</u>	<u> </u>					
Total common stock										
Derivative assets: Interest rate contracts Foreign exchange contracts Credit contracts Commodity futures contracts Commodity forward contracts	- - - -	- - - - -	- - - - -	- - - -	- - - - -					
Total derivatives	-	-	-	-	-					
Money-market funds Qualified cash pool Separate account assets	14,390,338 97,016,876	- - -	- - -	- - 	14,390,338 97,016,876 -					
Total assets at fair value/NAV	\$ 113,851,125	\$ -	\$ -	<u>\$ - </u>	\$ 113,851,125					
b. Liabilities at fair value:										
Derivative liabilities Total liabilities at fair value	\$ <u>-</u> \$ -	\$ - \$ -	\$ - \$ -	\$ - \$ -	\$ - \$ -					

- (2) The Company does not have any financial assets with a fair value hierarchy of Level 3 that were measured and reported at fair value for the six months ended June 30, 2022 and the year ended December 31, 2021.
- (3) Transfers between fair value hierarchy levels, if any, are recorded as of the beginning of the reporting period in which the transfer occurs. There were no transfers between Levels 1, 2, or 3 of any financial assets or liabilities during the six months ended June 30, 2022 and the year ended December 31, 2021.
- (4) The Company has no investments reported with a fair value hierarchy of Level 2 or Level 3 as of June 30, 2022 and December 31, 2021 and therefore has no valuation technique to disclose.
- (5) The Company has no derivatives assets and liabilities to disclose.
- **B. Fair Value Combination** Not applicable.

C. Aggregate Fair Value Hierarchy

The aggregate fair value by hierarchy of all financial instruments as of June 30, 2022 and December 31, 2021, is presented in the table below:

				June 30, 2022			
Type of Financial Instrument	Aggregate Fair Value	Admitted Assets	(Level 1)	(Level 2)	(Level 3)	Net Asset Value (NAV)	Not Practicable (Carrying Value)
U.S. government and agency securities	\$ 51,694,987	\$ 55,110,557	\$ 13,075,994	\$ 38,618,993	\$ -	\$ -	\$ -
State and agency municipal securities	29,775,630	30,171,355	-	29,775,630	-	-	-
City and county municipal securities	21,466,599	22,095,324	-	21,466,599	-	-	-
Corporate debt securities	139,339,401	153,871,028	-	139,339,401	-	-	-
Cash equivalents	79,663,044	79,663,044	79,663,044				
Total bonds and cash equivalents	\$ 321,939,661	\$ 340,911,308	\$ 92,739,038	\$ 229,200,623	\$ -	<u> </u>	\$ -
				December 31, 202	:1		
Type of	Aggregate	Admitted				Net Asset Value	Not Practicable
Financial Instrument	Fair Value	Assets	(Level 1)	(Level 2)	(Level 3)	(NAV)	(Carrying Value)
U.S. government and agency securities	\$ 55,409,029	\$ 54,623,522	\$ 14,021,401	\$ 41,387,628	\$ -	\$ -	\$ -
State and agency municipal securities	28,813,584	27,345,799	-	28,813,584	-	-	-
City and county municipal securities	21,908,660	20,886,475	-	21,908,660	-	-	-
Corporate debt securities	148,955,919	149,372,239	-	148,955,919	-	-	-
Cash equivalents	111,407,214	111,407,214	111,407,214				
Total bonds and cash equivalents	\$ 366,494,406	\$ 363,635,249	\$ 125,428,615	\$ 241,065,791	\$ -	\$ -	\$ -

- D. Not Practicable to Estimate Fair Value Not applicable.
- **E.** Investments Measured Using the NAV Practical Expedient Not applicable.

21. OTHER ITEMS

COVID-19 Trends and Uncertainties

The COVID-19 pandemic continues to evolve and the ultimate overall impact to the Company's financial statements is uncertain and dependent on the future pacing, intensity and duration of the pandemic, the severity of new variants of the COVID-19 virus, the effectiveness and extent of administration of vaccination and treatments and general economic uncertainty.

A–I. No significant change.

22. EVENTS SUBSEQUENT

Subsequent events have been evaluated through August 11, 2022 which is the date these financial statements were available for issuance.

<u>TYPE I — Recognized Subsequent Events</u>

Any material Type I events subsequent to June 30, 2022, have been recognized in the financial statements and corresponding disclosures.

TYPE II — Non-Recognized Subsequent Events

There are no material non-recognized Type II events that require disclosure.

23. REINSURANCE

A-E. No significant change.

24. RETROSPECTIVELY RATED CONTRACTS AND CONTRACTS SUBJECT TO REDETERMINATION

- A-B. No significant change.
- **C.** Pursuant to the Affordable Care Act ("ACA"), the Company's commercial and Medicare business is subject to retrospectively rated features based on the actual medical loss ratio ("MLR") experienced on the commercial and Medicare lines of business and redetermination features for premium adjustments for changes to each member's health scores based on guidelines determined by the ACA. The total amount of direct premiums written for the commercial and Medicare lines of business for which a portion is subject to the retrospectively rated and redetermination features was \$2,162,037 and \$5,225,015, and \$1,874,285 and \$947,904,610, representing <1% and <1%, and <1% and 58% of total direct premiums written as of June 30, 2022 and December 31, 2021, respectively.

The Company has Medicare Part D risk-corridor amounts from CMS which are subject to a retrospectively rated feature. The Company has estimated accrued retrospective premiums related to certain Part D premiums based on guidelines determined by CMS. The formula is tiered and based on the bid MLR. The amount of Medicare Part D direct premiums written subject to the retrospectively rated feature was \$0 and \$30,658,390, representing 0% and 2% of total direct premiums written as of June 30, 2022 and December 31, 2021, respectively.

CMS has released the final Medicaid Managed Care Rule which is subject to each State's administration elections. This rule is the first major update to the Medicaid Managed Care regulations in more than a decade, which includes a minimum loss ratio requirement. Pursuant to the regulations, premiums associated with the Company's Medicaid line of business is subject to retrospectively rated features based on the actual MLR experienced on this product. The calculation is pursuant to the Medicaid Managed Care guidance. The total amount of direct premiums written for the Medicaid line of business for which a portion is subject to the retrospectively rated and redetermination features was \$350,425,872 and \$687,088,473, representing 99% and 42% of total direct premiums written as of June 30, 2022 and December 31, 2021, respectively.

D. The Company is required to maintain specific minimum loss ratios on the comprehensive commercial line of business. Effective January 1, 2022, the Company novated its Medicare contract (see Note 1) and is no longer subject to MLR requirements. Prior to novation, the Company was required to maintain specific MLR on the Medicare line of business.

The following table discloses the minimum MLR liability for the comprehensive commercial and Medicare lines of business which is included in aggregate health policy reserves in the financial statements for the six months ended June 30, 2022 and the year ended December 31, 2021:

	1	2 Small Group	3 Large Group	4 Other Categories	5
	Individual	Employer	Employer	with Rebates	Total
Prior reporting year					
(1) Medical loss ratio rebates incurred	\$ -	\$ -	\$ -	\$ (2,098,589)	\$ (2,098,589)
(2) Medical loss ratio rebates paid	-	-	-	-	-
(3) Medical loss rebates unpaid	-	-	-	25,373,835	25,373,835
(4) Plus reinsurance assumed amounts	XXX	XXX	XXX	XXX	-
(5) Less reinsurance ceded amounts	XXX	XXX	XXX	XXX	-
(6) Rebates unpaid net of reinsurance	XXX	XXX	XXX	XXX	25,373,835
Current reporting year-to-date					
(7) Medical loss ratio rebates incurred	-	47,760	-	-	47,760
(8) Medical loss ratio rebates paid	-	-	-	-	-
(9) Medical loss rebates unpaid	-	47,760	-	25,373,835	25,421,595
(10) Plus reinsurance assumed amounts	XXX	XXX	XXX	XXX	-
(11) Less reinsurance ceded amounts	XXX	XXX	XXX	XXX	28,656
(12) Rebates unpaid net of reinsurance	XXX	XXX	XXX	XXX	25,392,939

E. Risk-Sharing Provisions of the Affordable Care Act

(1) The Company has accident and health insurance premiums in 2022 and 2021 subject to the risk-sharing provisions of the ACA.

The ACA imposed fees and premium stabilization provisions on health insurance issuers offering comprehensive commercial health insurance. The three premium stabilization programs are commonly referred to as the 3Rs – risk adjustment, reinsurance, and risk corridors.

Risk Adjustment — The risk adjustment program is a permanent program designed to mitigate the potential impact of adverse selection that generally applies to non-grandfathered individual and small group plans inside and outside of exchanges. The program helps to stabilize market premiums by transferring funds from plans with relatively low-risk enrollees to plans with relatively high-risk enrollees. The data used by CMS to determine the risk adjustment transfer amount is subject to audits along with the true-up to the final CMS report, which may result in a material change to arrive at the final risk adjustment amount from the initial risk adjustment estimate recorded. Premium adjustments pursuant to the risk adjustment program are accounted for as premium subject to redetermination and user fees are accounted for as assessments.

Reinsurance and Risk Corridors — The transitional reinsurance program and risk corridors program were temporary programs which expired at the end of 2016. The details of the years impacted and the amounts received from CMS for settlement of the temporary ACA risk corridor program are included in Note 24E(5) below.

(2) The following table presents the current year impact of risk-sharing provisions of the ACA on assets, liabilities, and operations.

a. Permanent ACA Risk Adjustment Program	June 30, 2022
Assets	
Premium adjustments receivable due to ACA Risk Adjustment (including high risk payments)	pool \$ 304,098
<u>Liabilities</u>	
2. Risk adjustment user fees payable for ACA Risk Adjustment	2,598
Premium adjustments payable due to ACA Risk Adjustment (including high risk popremium)	ol 72,875
Operations (Revenue & Expense)	
4. Reported as revenue in premium for accident and health	
contracts (written/collected) due to ACA Risk Adjustment	(63,212)
Reported in expenses as ACA risk adjustment user fees (incurred/paid)	866
(mountaipaid)	000
b. Transitional ACA Reinsurance Program	
<u>Assets</u>	
Amounts recoverable for claims paid due to ACA Reinsurance	\$ -
2. Amounts recoverable for claims unpaid due to ACA Reinsurance (Contra Liability)	-
Amounts receivable relating to uninsured plans for contributions for ACA Reinsurance	-
<u>Liabilities</u>	
Liabilities for contributions payable due to ACA Reinsurance	
 - not reported as ceded premium 5. Ceded reinsurance premiums payable due to ACA Reinsurance 	-
Cedear reinsurance premiums payable due to ACA Reinsurance Liability for amounts held under uninsured plans contributions	-
for ACA Reinsurance	-
Operations (Revenue & Expense)	
7. Ceded reinsurance premiums due to ACA Reinsurance	-
8. Reinsurance recoveries (income statement) due to ACA	
reinsurance payments or expected payments	-
ACA Reinsurance contributions - not reported as ceded premium	-
c. Temporary ACA Risk Corridors Program	
<u>Assets</u>	
Accrued retrospective premium due to ACA Risk Corridors	\$ -
<u>Liabilities</u>	
Reserve for rate credits or policy experience rating refunds due to ACA Risk Corridors	-
Operations (Revenue & Expense)	
3. Effect of ACA Risk Corridors on net premium income (paid/received)4. Effect of ACA Risk Corridors on change in reserves for rate credits	-

(3) The following table is a rollforward of the prior year ACA risk-sharing provisions for asset and liability balances, along with reasons for adjustments to prior year balances:

					Differ	ences	Adjus	stments		Unsettled Balances as o the Reporting Date		
	the Pri on Busine before De	d During ior Year ess Written ecember 31 rior Year	the Curr on Busine before De		Prior Year Accrued Less Payments (Col 1 - 3)	Prior Year Accrued Less Payments (Col 2 - 4)	To Prior Year Balances	To Prior Year Balances 8	_	Cumulative Balance from Prior Years (Col 1 - 3 + 7)	Cumulative Balance from Prior Years (Col 2 - 4 + 8)	
	Receivable	(Payable)	Receivable	(Payable)	Receivable	(Payable)	Receivable	(Payable)	Ref	Receivable	(Payable)	
Permanent ACA Risk Adjustment Program 1. Premium adjustment receivable (including high risk pool payments)	\$314,714	s -	•	•	\$ 314.714	s -	\$ (96,243)	\$ -		\$ 218.471	s -	
Premium adjustment (payable) (including high risk pool premium)	\$ 3 14,7 14 	(20,280)			5 3 14,7 14	(20,280)	\$ (90,243) 	(37,057)	В	\$ 218,471 	(57,337)	
Subtotal ACA Permanent Risk Adjustment Program	314,714	(20,280)			314,714	(20,280)	(96,243)	(37,057)		218,471	(57,337)	
b. Transitional ACA Reinsurance Program 1. Amounts recoverable for claims paid 2. Amounts recoverable for claims	-	-	-	-	-	-	-	-	С	-	-	
unpaid (contra liability) 3. Amounts receivable relating to	-	-	-	-	-	-	-	-	D	-	-	
uninsured plans 4. Liabilities for contributions payable due to ACA Reinsurance—not	-	-	-	-	-	=	-	-	E	-	-	
reported as ceded premium	-	-	-	-	-	-	-	-	F	-	-	
Ceded reinsurance premiums payable Liability for amounts held under	-	-	-	-	-	-	-	-	G	-	-	
uninsured plans 7. Subtotal ACA Transitional		-						<u>-</u>	н			
Reinsurance Program												
Temporary ACA Risk Corridors Program Accrued retrospective premium Reserve for rate credits or policy	-	-	-	-	-	-	-	-	ı	-	-	
experience rating refunds									J			
Subtotal ACA Risk Corridors Program							_ _					
d. Total for ACA Risk-Sharing Provisions	\$314,714	\$ (20,280)	<u> </u>	<u> </u>	\$ 314,714	\$ (20,280)	\$ (96,243)	\$ (37,057)		\$ 218,471	\$ (57,337)	

Explanation of Adjustments

A The risk adjustment receivable as of December 31, 2021 utilized paid claims through October 31, 2021. As of the Reporting Date, the risk adjustment receivable related to prior periods was adjusted based on CMS' Gammary Report on Permanent Risk Adjustment Transfers for the 2021 Benefit Year as revised on July 19, 2022. The risk adjustment receivable was further adjusted based on CMS' Final Rule amending Risk Adjustment Data Validation beginning with the 2019 Benefit Year, and Benefit Years 2019 and 2020 Risk Adjustment Data Validation IVA results, as well as CMS' Updated Summary Report of 2018 Benefit Year Risk Adjustment Data Validation Adjustments to Risk Adjustment Transfers published January 20, 2022.

B. The risk adjustment payable as of December 31, 2021 thized paid claims through October 31, 2021. As of the Reporting Date, the risk adjustment payable related to prior periods was adjusted based on CMS' Summary Report on Permanent Risk Adjustment Transfers for the 2021 Benefit Year as revised on July 19, 2022. The risk adjustment payable was further adjusted based on CMS' Final Rule amending Risk Adjustment Data Validation beginning with the 2019 Benefit Year, and Benefit Years 2019 and 2020 Risk Adjustment Data Validation IVA results, as well as CMS' Updated Summary Report of 2018 Benefit Year Risk Adjustment Data Validation Adjustments to Risk Adjustment Transfers published January 20, 2022.

C. NIA

D. NIA

F. NIA

G. NIA

H. NIA

J. NIA

J. NIA

J. NIA

(4) The Company does not have any risk corridor receivables or payables to present in the table below.

	Acor	Accrued During the Prior				Received or Paid as of			Differences			Adjustments					Unsettled Balances as of the Reporting Date				
	Year on Business Written Before December 31 of the Prior Year		the Current Year on Business Written Before December 31 of the Prior Year			Prior Year Accrued Less Payments (Col 1-3) Accrue Accrue Accrue Cos Paymer (Col 2-		crued ess ments	rued To Prior ss Year nents Balances		Year			Balar Prio	nulative nce from r Years 1–3+7)	Cumulative Balance from Prior Years (Col 2–4+8)					
		1	2	2	3			4		5		6		7		8			9		10
Risk Corridors Program Year:	Rece	ivable	(Paya	able)	Receiv	able	(Pay	able)	Rece	ivable	(Pay	yable)	Rece	ivable	(Pay	able)	Ref	Rec	eivable	(Pa	yable)
a. 2014																					
Accrued retrospective premium Reserve for rate credits or policy experience rating refunds	\$	-	\$	-	\$	-	\$	-	\$	-	\$	-	\$	-	\$	-	A B	\$	-	\$	-
b. 2015																					
Accrued retrospective premium		-		-		-		-		-		-		-		-	С		-		-
Reserve for rate credits or policy experience rating refunds		-		-		-		-		-		-		-		-	D		-		-
c. 2016																					
Accrued retrospective premium Reserve for rate credits or policy experience rating refunds		-		-		-		-		-		-		-		-	E F		-		-
d. Total for Risk Corridors	\$		\$		\$	_	\$		\$		\$		\$		\$			\$		\$	
a. rota. io. raon comunio	Ψ		Ψ		Ψ		Ψ		Ψ		Ψ		Ψ		Ψ			Ψ		Ψ	

Explanation of Adjustments

B. _{N/A} C. _{N/A}

D. N/A E. N/A

F. N/A

(5) The following table discloses ACA risk corridor receivable balances by risk corridor program year.

	1		2		3		4	5		6
Risk Corridors Program Year:	Estimated Amo to be Filed or F Amount Filed v CMS	inal	Non-Accrued Amounts for Impairment or Other Reasons	Am	nounts received from CMS	(0 Nona	et Balance Gross of Idmissions) (1-2-3)	 ndmitted nount	Net A	dmitted Asset (4-5)
a. 2014	\$	763	\$ -	\$	763	\$	-	\$ -	\$	-
b. 2015		-	-		-		-	-		-
c. 2016		-	-		-		-	-		-
d. Total (a+b+c)	\$	763	\$ -	\$	763	\$	-	\$ -	\$	-

CHANGE IN INCURRED CLAIMS AND CLAIMS ADJUSTMENT EXPENSES

A. Changes in estimates related to the prior year incurred claims are included in total hospital and medical expenses in the current year in the financial statements. The following tables disclose paid claims, incurred claims, and the balance in claims unpaid, accrued medical incentive pool and bonus amounts, aggregate health claim reserves, health care and other amounts receivable and reinsurance recoverables at June 30, 2022 and December 31, 2021:

		June 30, 2022	
	Current Year Incurred Claims	Prior Years Incurred Claims	Total
Beginning of year claim reserve	\$ -	\$ (142,213,353)	\$ (142,213,353)
Paid claims—net of health care receivables			
and reinsurance recoveries collected	236,546,625	89,369,643	325,916,268
End of year claim reserve	47,575,034	21,101,808	68,676,842
Incurred claims excluding the change in health care receivables and reinsurance recoverables as presented below	284,121,659	(31,741,902)	252,379,757
Beginning of year health care receivables and reinsurance recoverables	-	31,804,966	31,804,966
End of year health care receivables and reinsurance recoverables	(3,886,822)	(2,486,484)	(6,373,306)
Total incurred claims	\$ 280,234,837	\$ (2,423,420)	\$ 277,811,417

	December 31, 2021								
	Current Year Incurred Claims	Prior Years Incurred Claims	Total						
Beginning of year claim reserve Paid claims—net of health care receivables	\$ -	\$ (176,413,879)	\$ (176,413,879)						
and reinsurance recoveries collected	1,251,235,342	137,603,143	1,388,838,485						
End of year claim reserve	138,699,310	3,514,043	142,213,353						
Incurred claims excluding the change in health care receivables and reinsurance recoverables as presented below	1,389,934,652	(35,296,693)	1,354,637,959						
Beginning of year health care receivables and reinsurance recoverables	-	27,441,823	27,441,823						
End of year health care receivables and reinsurance recoverables	(31,052,689)	(752,277)	(31,804,966)						
Total incurred claims	\$ 1,358,881,963	\$ (8,607,147)	\$ 1,350,274,816						

The liability for claims unpaid, accrued medical incentive pool and bonus amounts, and aggregate health claim reserves, net of health care and other amounts receivable and reinsurance recoverables as of December 31, 2021, was \$110,408,387. As of June 30, 2022 \$89,369,643 has been paid for incurred claims attributable to insured events of prior years. Reserves remaining for prior years, health care and other amounts receivable and reinsurance recoverables are now \$18,615,324 as a result of re-estimation of unpaid claims. Therefore, there has been \$2,423,420 favorable prior year development since December 31, 2021, to June 30, 2022. The primary drivers consist of favorable development of \$8,384,231 in retroactivity for inpatient, outpatient, physician, and pharmacy claims, favorable development as a result of a change in the provision for adverse deviations in experience of \$7,662,414, partially offset by an unfavorable change of \$11,967,473 in risk share activity and an unfavorable change of \$1,788,320 in capitation.

At December 31, 2021, the Company recorded \$8,607,147 favorable prior year development. The primary drivers consist of favorable development as a result of a change in the provision for adverse deviations in experience of \$7,310,959, favorable development of \$5,662,527 in retroactivity for inpatient, outpatient, physician, and pharmacy claims partially offset by unfavorable change of \$3,460,173 in risk share activity. Original estimates are increased or decreased, as additional information becomes known regarding individual claims, which could have an impact to the accruals for MLR and retrospectively rated contracts. As a result of the prior year effects, on a regular basis, the Company adjusts revenue and the corresponding liability and/or receivable related to retrospectively rated policies and the impact of the change is included as a component of change in unearned premium reserves and reserve for rate credits in the financial statements.

The Company incurred claims adjustment expenses ("CAE") of \$8,070,740 and \$55,244,420 for the six months ended June 30, 2022 and the year ended December 31, 2021, respectively. These costs are included in the management service fees paid by the Company to UHS as a part of the Agreement. The following table discloses paid CAE, incurred CAE, and the balance in unpaid CAE reserve for the six months ended June 30, 2022 and the year ended December 31, 2021:

	J	ine 30, 2022	Dec	ember 31, 2021
Total claims adjustment expenses Less: current year unpaid claims adjustment expenses Add: prior year unpaid claims adjustment expenses	\$	8,070,740 (396,860) 1,006,386	\$	55,244,420 (1,006,386) 1,156,247
Total claims adjustment expenses paid	\$	8,680,266	\$	55,394,281

B. The Company did not make any significant changes in methodologies and assumptions used in the calculation of the liability for claims unpaid and unpaid CAE in 2022.

26. INTERCOMPANY POOLING ARRANGEMENTS

A-G. No significant change.

27. STRUCTURED SETTLEMENTS

A-B. No significant change.

28. HEALTH CARE AND OTHER AMOUNTS RECEIVABLE

A. Pharmacy rebates receivable are recorded when reasonably estimated or billed by the affiliated pharmaceutical benefit manager in accordance with pharmaceutical rebate contract provisions. Information used to support rebates billed to the manufacturer is based on utilization information gathered by the pharmaceutical benefit manager and adjusted for significant changes in pharmaceutical contract provisions.

The Company evaluates admissibility of all pharmacy rebates receivable based on the administration of each underlying pharmaceutical benefit management agreement. The Company has nonadmitted and excluded all pharmacy rebates receivable that do not meet the admissibility criteria of SSAP No. 84, Health Care and Government Insured Plan Receivables ("SSAP No. 84") from the financial statements.

For each pharmaceutical management agreement for which a portion of the total pharmacy rebates receivable can be admitted based on the admissibility criteria of SSAP No. 84, the pharmacy rebate transaction history is summarized as follows:

Quarter	Estimated Pharmacy Rebates as Reported on Financial Statements	Pharmacy Rebates as Billed or Otherwise Confirmed	Actual Rebates Received within 90 Days of Billing	Actual Rebates Received within 91 to 180 Days of Billing	Actual Rebates Received More than 180 Days After Billing		
6/30/2022	\$ 1,723,360	\$ 456,953	\$ -	\$ -	\$ -		
3/31/2022	1,516,792	1,401,898	604,591	-	-		
12/31/2021	20,706,827	20,564,401	16,906,528	2,980,550	-		
9/30/2021	20,335,866	20,618,045	18,595,084	1,173,350	197,187		
6/30/2021	20,430,061	20,053,283	17,829,519	2,026,728	(35,128)		
3/31/2021	20,367,318	19,863,819	15,853,091	3,217,838	626,824		
12/31/2020	17,188,497	16,783,587	13,469,974	2,890,964	224,208		
9/30/2020	16,857,695	16,812,277	13,841,799	2,368,500	584,682		
6/30/2020	16,884,654	16,353,536	13,566,548	2,525,664	317,776		
3/31/2020	17,052,463	16,517,284	6,371,604	10,225,103	188,256		
12/31/2019	15,187,697	15,451,492	11,383,470	2,790,752	984,687		
9/30/2019	14,964,097	15,125,220	11,002,671	2,720,992	1,235,888		

Of the amount reported as health care and other amounts receivable, \$2,504,856 and \$28,229,001 relates to pharmacy rebates receivable as of June 30, 2022 and December 31, 2021, respectively.

B. The Company has nonadmitted all risk-sharing receivables from the financial statements.

29. PARTICIPATING POLICIES — Not applicable.

30. PREMIUM DEFICIENCY RESERVES ("PDR")

The Company has not recorded any PDR as of June 30, 2022 and December 31, 2021. The analysis of PDR was completed as of June 30, 2022 and December 31, 2021. The Company did consider anticipated investment income when calculating the PDR.

June 30, 2022

The following table summarizes the Company's PDR as of June 30, 2022 and December 31, 2021:

		,
Liability carried for premium deficiency reserves	\$	-
2. Date of the most recent evaluation of this liability	6/3	30/2022
3. Was anticipated investment income utilized in this calculation?	Yes X	No
	Decem	ber 31, 2021
Liability carried for premium deficiency reserves	\$	-
2. Date of the most recent evaluation of this liability	12	2/31/2021
3. Was anticipated investment income utilized in this calculation?	Yes X	No □

31. ANTICIPATED SALVAGE AND SUBROGATION

No significant change.

GENERAL INTERROGATORIES

PART 1 - COMMON INTERROGATORIES

GENERAL

1.1	Did the reporting entity experience any material transactions requiring th Domicile, as required by the Model Act?	ne filing of Disc	closure of Material Tran	sactions with the S	tate of	Yes []	No [X]		
1.2	.2 If yes, has the report been filed with the domiciliary state?								
2.1	Has any change been made during the year of this statement in the charter, by-laws, articles of incorporation, or deed of settlement of the reporting entity?								
2.2	If yes, date of change:				<u>-</u>				
3.1	Is the reporting entity a member of an Insurance Holding Company Syste is an insurer?					Yes [X]	No []		
3.2	Have there been any substantial changes in the organizational chart since the prior quarter end?								
3.3	If the response to 3.2 is yes, provide a brief description of those changes April 20, 2022 – Collaborative Care Holdings, LLC acquired a grouping Administrators LLC and KS Plan Administrators, LLC.		which includes two inst	urance entities, Kel	sey Care				
	June 15, 2022 - LifePrint Health, Inc. changed its name to Optum Health	n Networks, In	С.						
3.4	Is the reporting entity publicly traded or a member of a publicly traded gr	oup?				Yes [X]	No []		
3.5	If the response to 3.4 is yes, provide the CIK (Central Index Key) code is	ssued by the S	EC for the entity/group	·	·····-	0000	731766		
4.1	Has the reporting entity been a party to a merger or consolidation during	the period co	vered by this statement	?		Yes []	No [X]		
4.2	If yes, provide the name of the entity, NAIC Company Code, and state or ceased to exist as a result of the merger or consolidation.	f domicile (us	e two letter state abbrev	riation) for any entit	y that has				
	1 Name of Entity		2 NAIC Company Code	3 State of Domici	le				
5.	If the reporting entity is subject to a management agreement, including t in-fact, or similar agreement, have there been any significant changes re If yes, attach an explanation.	third-party adn egarding the to	ninistrator(s), managing erms of the agreement o	general agent(s), a or principals involve	attorney- ed? Yes [] No [)	(] N/A [
6.1	State as of what date the latest financial examination of the reporting en	ntity was made	or is being made		<u>-</u>	12/3	1/2018		
6.2	State the as of date that the latest financial examination report became date should be the date of the examined balance sheet and not the date					12/3	1/2018		
6.3	State as of what date the latest financial examination report became avaithe reporting entity. This is the release date or completion date of the example.	kamination rep	ort and not the date of	the examination (ba	alance sheet	06/1	1/2020		
6.4	By what department or departments?								
6.5	Rhode Island Department of Business Regulation Have all financial statement adjustments within the latest financial exam statement filed with Departments?	ination report	been accounted for in a	subsequent finan	cial Yes [] No [] N/A [X		
6.6	6.6 Have all of the recommendations within the latest financial examination report been complied with?Yes [
7.1	Has this reporting entity had any Certificates of Authority, licenses or regrevoked by any governmental entity during the reporting period?					Yes []	No [X]		
7.2	If yes, give full information:								
8.1	3.1 Is the company a subsidiary of a bank holding company regulated by the Federal Reserve Board?								
8.2	If response to 8.1 is yes, please identify the name of the bank holding co	ompany.							
8.3	Is the company affiliated with one or more banks, thrifts or securities firm	ns?				Yes [X]	No []		
8.4	If response to 8.3 is yes, please provide below the names and location (regulatory services agency [i.e. the Federal Reserve Board (FRB), the C Insurance Corporation (FDIC) and the Securities Exchange Commission	Office of the Co	emptroller of the Curren	cy (OCC), the Fede	eral Deposit				
	1 Affiliate Name		2	3	4 5	6			
	Affiliate Name Optum Bank, Inc. Sa	Lake City,	ocation (City, State)	FRB	OCC FDIC	SECNO			

GENERAL INTERROGATORIES

9.1	Yes [X] No []	
	(b) Full, fair, accurate, timely and understandable disclosure in the periodic reports required to be filed by the reporting entity;(c) Compliance with applicable governmental laws, rules and regulations;	
	(d) The prompt internal reporting of violations to an appropriate person or persons identified in the code; and	
	(e) Accountability for adherence to the code.	
9.11	If the response to 9.1 is No, please explain:	
9.2	Has the code of ethics for senior managers been amended?	Yes [] No [X]
9.21	If the response to 9.2 is Yes, provide information related to amendment(s).	
9.3	Have any provisions of the code of ethics been waived for any of the specified officers?	. Yes [] No [X]
9.31	If the response to 9.3 is Yes, provide the nature of any waiver(s).	
	FINANCIAL	
10.1	Does the reporting entity report any amounts due from parent, subsidiaries or affiliates on Page 2 of this statement?	
10.2	If yes, indicate any amounts receivable from parent included in the Page 2 amount:\$	7,205,324
	INVESTMENT	
11.1	Were any of the stocks, bonds, or other assets of the reporting entity loaned, placed under option agreement, or otherwise made available for	
11.2	use by another person? (Exclude securities under securities lending agreements.)	
12.	Amount of real estate and mortgages held in other invested assets in Schedule BA:	
13.	Amount of real estate and mortgages held in short-term investments:	
14.1 14.2	Does the reporting entity have any investments in parent, subsidiaries and affiliates?	
	1 Prior Year-End	2 Current Quarter
	Book/Adjusted	Book/Adjusted
	Carrying Value	Carrying Value
14.21	Bonds	\$0
	Preferred Stock	\$0
	Common Stock	\$0
	Short-Term Investments	\$0
	Mortgage Loans on Real Estate	\$0
	All Other\$0	\$0
	Total Investment in Parent, Subsidiaries and Affiliates (Subtotal Lines 14.21 to 14.26)	\$0
14.28	Total Investment in Parent included in Lines 14.21 to 14.26 above0	\$0
15.1	Has the reporting entity entered into any hedging transactions reported on Schedule DB?	I Y 1 old I 1 seV
15.2		
10.2	If no, attach a description with this statement.	[] 140 [] 147 A []
16.	For the reporting entity's security lending program, state the amount of the following as of the current statement date:	
	16.1 Total fair value of reinvested collateral assets reported on Schedule DL, Parts 1 and 2.	\$0
	16.2 Total book adjusted/carrying value of reinvested collateral assets reported on Schedule DL, Parts 1 and 2	\$0
	16.3 Total payable for securities lending reported on the liability page.	

GENERAL INTERROGATORIES

17. Excluding items in Schedule E - Part 3 - Special Deposits, real estate, mortgage loans and investments held physically in the reporting entity's

		requirements of the NAIC Financi				landbook? e the following:	Yes		
	New York Mellon	todian(s)				th Floor, New York NY 10			
	reements that do not comply on a complete explanation:	with the requirements of the NAIC	Financial Conditi	on Examine	ers Handbook, p	rovide the name,			
	1 Name(s)	2 Location(s)			3 Complete Expla	nation(s)			
	e been any changes, including the full information relating there	g name changes, in the custodian(eto:	(s) identified in 1	7.1 during tl	ne current quarte	er?	Yes]	No [X
	1 Old Custodian	2 New Custodian		3 Change		4 Reason			
make inve	estment decisions on behalf o	nvestment advisors, investment m f the reporting entity. For assets th stment accounts"; "handle secur	nat are managed	dealers, inc internally by	luding individual y employees of t	s that have the authority the reporting entity, note as	0 s		
BlackRock Internall	stment Management Americas I k Financial Management, Inc Iy Managed	1 n or Individual nc.	U U I						
17.5097 F	or those firms/individuals liste	ed in the table for Question 17.5, demore than 10% of the reporting e	lo anv firms/indiv	iduals unaff	iliated with the re	eporting entity (i.e.	Yes	[X]	No [
		d with the reporting entity (i.e. des nt aggregate to more than 50% of					Yes	[X]	No [
For those table belo		ne table for 17.5 with an affiliation o	code of "A" (affili	ated) or "U"	(unaffiliated), pr	rovide the information for t	the		
	1	2			3	4		Inves Manag	5 tment jement
Deposito	Registration						l		ement
	ory Number	Name of Firm or Individual		_egal Entity	Identifier (LEI)	Registered With		(IMA)	
	DWS Investment BlackRock Finan	Management Americas Inc cial Management, Inc	C2	283K4EEEX8Q 19300LVXYTV	VCT3B128 JKE13M84	SEC		NO NO	
107105 Have all th	DWS Investment BlackRock Finan	Management Americas Inc	C.	783K4EEEX8Q 19300LVXYTV	VCT3B128 JKE13M84	SEC SEC		NO	
Have all the street of the str	DWS Investment BlackRock Finan the filing requirements of the Fexceptions: resignating 5GI securities, the recumentation necessary to percurity is not available, user or obligor is current on all e insurer has an actual expec	Management Americas Inc cial Management, Inc	of the NAIC Investorming elements fourity does not expayments.	283K4EEEX80 19300LVXYIV etment Anai or each self ist or an NA	VCT3B128 JKE13M84 lysis Office been -designated 5GI NC CRP credit ra	security: ating for an FE or PL	Yes	NO NO	
Have all the second of the sec	DWS Investment BlackRock Finan the filing requirements of the Fexceptions: resignating 5GI securities, the recurrent available. resignating to percurity is not available. resignating PLGI securities, the research as an actual expect a reporting entity self-designated executive as purchased prior are reporting entity is holding cap as NAIC Designation was derive a current private letter rating he reporting entity is not permitted.	Management Americas Inc. cial Management, Inc. durposes and Procedures Manual of the porting entity is certifying the follogmit a full credit analysis of the section of ultimate payment of all costs of the securities? ereporting entity is certifying the fort January 1, 2018. bital commensurate with the NAIC and from the credit rating assigned led by the insurer and available foed to share this credit rating of the	of the NAIC Investigation of the NAIC Invest	etment Anai or each self ist or an NA and princip of each se prited for the in its legal state insur-	VCT3B128	security: ating for an FE or PL GI security: GSRO which is shown	Yes	(X)	No [
Have all the second of the sec	DWS Investment BlackRock Finan the filing requirements of the Fexceptions: resignating 5GI securities, the recurrentation necessary to percurity is not available, user or obligor is current on all the insurer has an actual expectagoriting entity self-designated responding entity is holding cally a NAIC Designation was derived a current private letter rating the reporting entity is not permitted activities and the reporting entity is not permitted and the reporting entity is not permitted activities and the reporting entity is not permitted and the reporting entity is not permitted activities and the reporting entity is not permitted and the reporting entity is not permitted.	Management Americas Inc. cial Management, Inc. cial Management, Inc. cial Management, Inc. cial Management, Inc. curposes and Procedures Manual of the section of the section of ultimate payment of all costs of the section of ultimate payment of all costs of securities? creporting entity is certifying the foot to January 1, 2018. contracted interest and principal plation of ultimate payment of all costs of securities? creporting entity is certifying the foot to January 1, 2018. contracted interest and available foot of the credit rating assigned led by the insurer and available foot of the pLGI securities? cregistered private fund, the report to January 1, 2019. cital commensurate with the NAIC ating(s) with annual surveillance as olds bonds in its portfolio. nation was derived from the public and the public contraction was derived from the public contraction.	of the NAIC Investigation reports and NAIC Investigation of the NAIC I	283K4EEEX80 19300LVXYIV strment Analor each self ist or an NA and princip of each se in its legal in its legal the SVO. Tying the following the following the for the such that the SVO.	VCT3B128	SEC	Yes	(X)	No [

GENERAL INTERROGATORIES

PART 2 - HEALTH

1. Operating Percentages:

	1.1 A&H loss percent	 		87.7	
	1.2 A&H cost containment percent	 		1.9	
	1.3 A&H expense percent excluding cost containment expenses	 		6.5	
2.1	Do you act as a custodian for health savings accounts?	 Yes []	No [X]	
2.2	If yes, please provide the amount of custodial funds held as of the reporting date	\$ 		0)
2.3	Do you act as an administrator for health savings accounts?	 Yes []	No [X]	
2.4	If yes, please provide the balance of the funds administered as of the reporting date	\$ 		0	
3.	Is the reporting entity licensed or chartered, registered, qualified, eligible or writing business in at least two states?	 Yes [X]	No []	
3.1	If no, does the reporting entity assume reinsurance business that covers risks residing in at least one state other than the state of	Yes []	No [1	

SCHEDULE S - CEDED REINSURANCE Showing All New Reinsurance Treaties - Current Year to Date

Showing All New Reinsurance Treaties - Current Year to Date 1 2 3 4 5 6 7 8 9 10									
1 NAIC	2					8	9 Certified Reinsurer	10 Effective Date of Certified	
Company	ID Number	Effective Date Name of Reinsurer	Domiciliary Jurisdiction	Type of Reinsurance Ceded	Type of Business Ceded	Type of Reinsurer	Rating (1 through 6)	Reinsurer	
								ſ	
								 I	
								L	
								<u> </u>	
								Γ	
								i	
·								 I	
								L	
								۲	
				-				,I	
								 I	
	-							·	
								 I	
		NO						 I	
								L	
								L	
·					<u> </u>				
·								i	
								 I	
								·	
								r	
·									
·								 I	
								I	
								r	
				-				 I	
								I	
								 L	
				-					
				-				 I	
l				-				, I	
								 L	
								i	

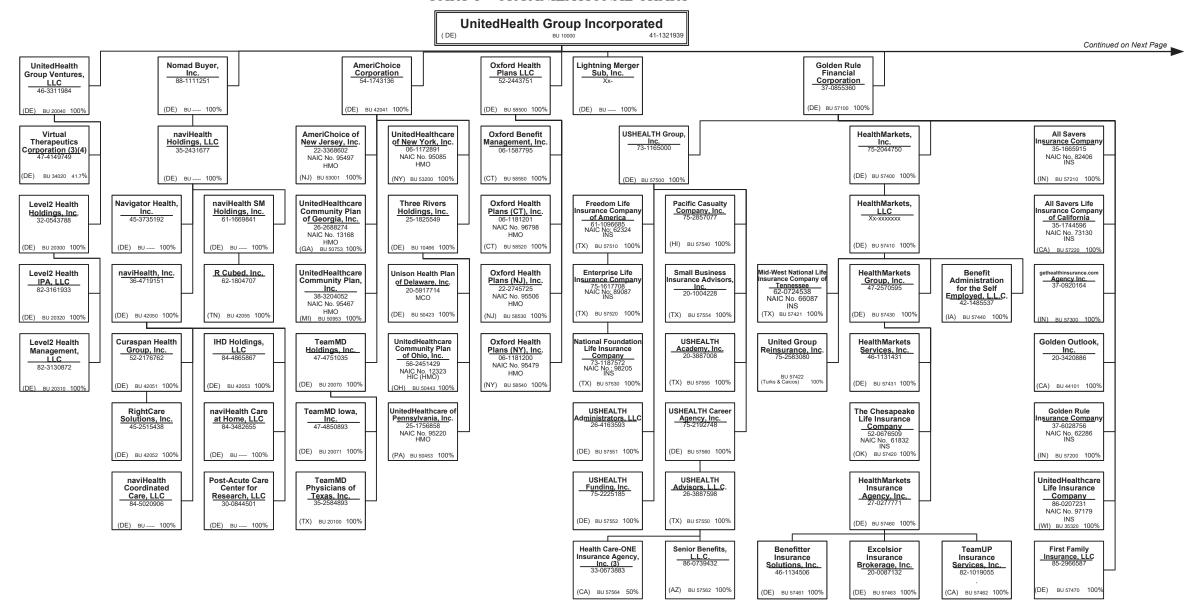
SCHEDULE T - PREMIUMS AND OTHER CONSIDERATIONS

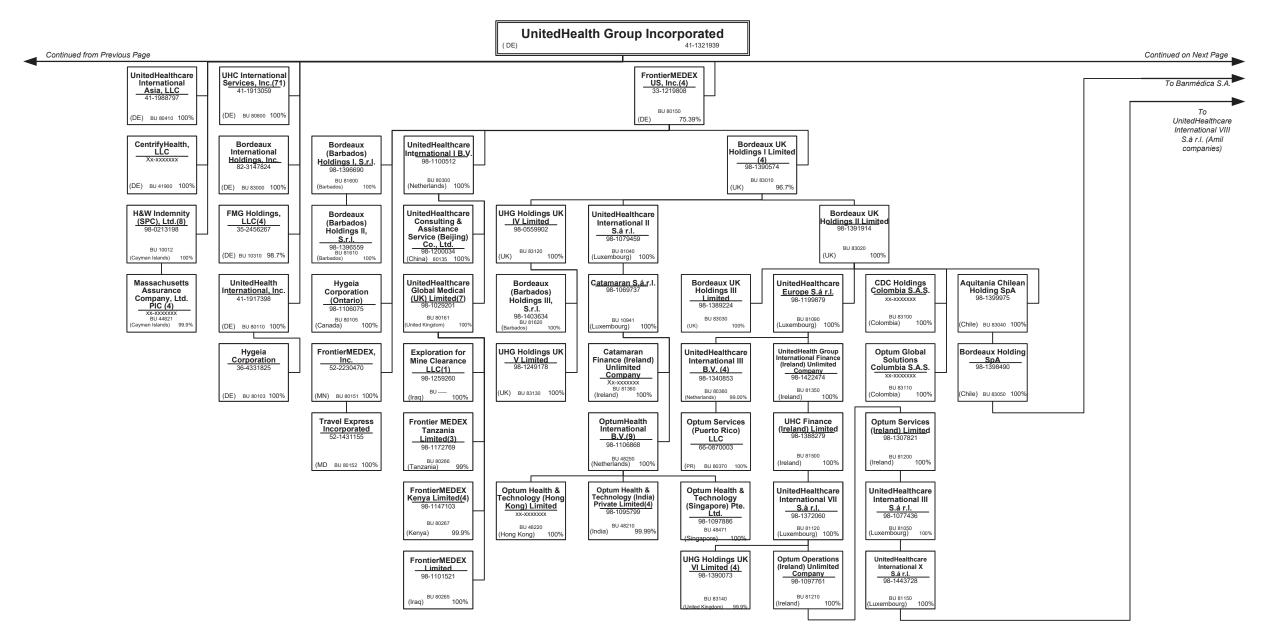
Current Year to Date - Allocated by States and Territories

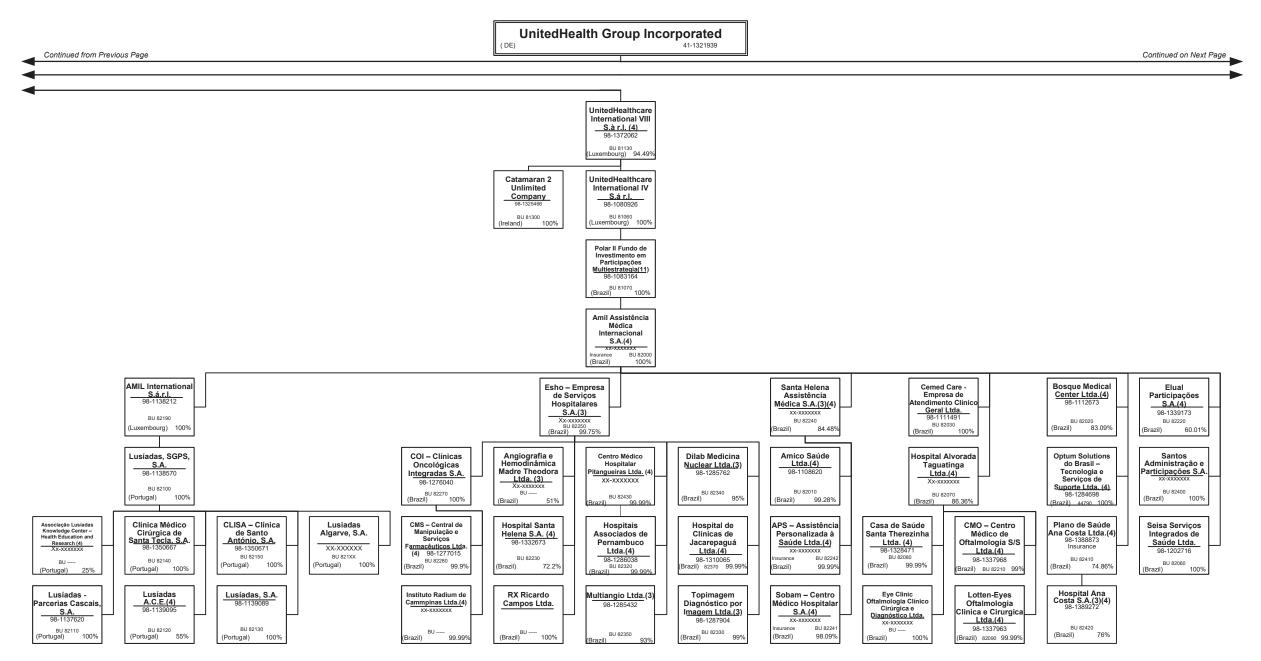
			1			ate - Allocate	Di	rect Business O	nly	1	I	I
				2	3	4	5	6 Fodoral	7	8	9	10
								Federal Employees	Life and			
								Health	Annuity			
			Active	Accident and	Madiana	Madiaaid	CLUD THE	Benefits	Premiums &	Property/	Total	Danasit Tuna
	States, etc.		Status (a)	Health Premiums	Medicare Title XVIII	Medicaid Title XIX	CHIP Title XXI	Program Premiums	Other Considerations	Casualty Premiums	Columns 2 Through 8	Deposit-Type Contracts
1.	Alabama	AL	N	0	0	0	0	0	0	0	0	0
2.	Alaska	AK	N	0	0	0	0	0	0	0	0	0
3.	Arizona		N	0	0	0	0	0	0	0	0	0
4.	Arkansas	AR	N	0	0	0	0	0	0	0	0	0
5.	California	CA	N	0	0	0	0	0	0	0	0	0
6.	Colorado	CO	N	0	0	0	0	0	0	0	0	0
7.	Connecticut	CT	N	0	0	0	0	0	0	0	0	0
8.	Delaware	DE	N	0	0	0	0	0	0	0	0	0
9.	District of Columbia		N	0	0	0	0	0	0	0	0	
	Florida		N	0	0	0	0	0	0	0	0	0
11.	Georgia	GA	NN	0	0	0	0	0	0	0		
		-	N N		0	0	0	0			0	0
12.	Hawaii	HI		0					0	0	0	0
13.	Idaho	ID 	N	0	0	0	0	0	0	0	0	0
14.	Illinois		N	0	0	0	0	0	0	0	0	0
15.	Indiana	IN	N	0	0	0	0	0	0	0	0	0
16.	lowa	IA	N	0	0	0	0	0	0	0	0	0
17.	Kansas	KS	N	0	0	0	0	0	0	0	ļ0	ļ0
18.	Kentucky		N	0	0	0	0	0	0	0	0	0
19.	Louisiana		N	0	0	0	0	0	0	0	0	C
20.	Maine	ME	LL	260,026	0	0	0	0	0	0	260,026	(
21.	Maryland	MD	N	0	0	0	0	0	0	0	0	
22.	Massachusetts	MA	L	0	152,355	0	0	0	0	0	152,355	0
23.	Michigan	MI	N	0	0	0	0	0	0	0	0	
24.	Minnesota	MN	N	0	0	0	0	0	0	0	0	
25.	Mississippi	MS	N	0	0	0	0	0	0	0	0	C
26.	Missouri	MO	N	0	0	0	0	0	0	0	0	C
27.	Montana	MT	N	0	0	0	0	0	0	0	0	C
28.	Nebraska	NE	N	0	0	0	0	0	0	0	0	L
29.	Nevada		N	0	0	0	0	0	0	0	0	C
30.	New Hampshire		L	0	120,790	0	0	0	0	0	120.790	0
31.	New Jersey		N	0	0	0	0	0	0	0	0	0
32.	New Mexico	. NM	N	0	0	0	0	0	0	0	0	0
33.	New York		N	0	0	0	0	0	0	0	0	0
34.	North Carolina		N	0	0	0	0	0	0	0	0	0
35.	North Dakota		N	0	0	0	0	0	0	0	0	0
36.	Ohio	OH	NN	0	0	0	0	0	0	0	0	
	Oklahoma	OK	NN	0	0	0	0	0	0	0	0	0
37.			N N		0	0	0	0	0	0	0	0
38.	Oregon	OR	N	0							0	0
39.	Pennsylvania		L	0	650,355	350.425.872	0	0	0	0	650,355	0
40.	Rhode Island	RI	L	1,902,011	629,409		0	0	0	0	352,957,292	0
	South Carolina		N	0	0	0	0	0	0	0	0	0
42.	South Dakota	SD	N	0	0	0	0	0	0	0	0	0
43.	Tennessee		N	0	0	0	0	0	0	0	0	0
44.	Texas		N	0	0	0	0	0	0	0	0	0
45.	Utah		N	0	0	0	0	0	0	0	0	0
46.	Vermont		L	0	321,376	0	0	0	0	0	321,376	0
47.	Virginia		N	0	0	0	0	0	0	0	0	0
48.	Washington		N	0	0	0	0	0	0	0	0	
49.	West Virginia	. WV	N	0	0	0	0	0	0	0	0	
50.	Wisconsin	WI	N	0	0	0	0	0	0	0	0	
51.	Wyoming	WY	N	0	0	0	0	0	0	0	0	
52.	American Samoa	AS	N	0	0	0	0	0	0	0	0	
53.	Guam		N	0	0	0	0	0	0	0	0	
54.	Puerto Rico		N.	0	0	0	0	0	0	0	0	
55.	U.S. Virgin Islands		N	0	0	0	0	0	0	0	0	(
56.	Northern Mariana	-										
	Islands	MP	N	0	0	0	0	0	0	0	0	
57.	Canada	CAN	N	0	0	0	0	0	0	0	0	C
58.	Aggregate Other							1				
	Aliens		XXX	0	0	0	0	0	0	0	0	(
59.	Subtotal		XXX	2, 162, 037	1,874,285	350,425,872	0	0	0	0	354,462,194	0
60.	Reporting Entity							1				
	Contributions for Er	nployee		_							_	
	Benefit Plans		XXX	0	0	0	0	0	0	0	0	(
61.	Totals (Direct Busine		XXX	2,162,037	1,874,285	350,425,872	0	0	0	0	354,462,194	(
	DETAILS OF WRITE	E-INS						<u> </u>				
58001.			XXX	ļ				 	 			
58002.			XXX									
58003.			XXX									
58998.	Summary of remaini											
	write-ins for Line 58		1001		_	_	_	1 _	_	_	_	_
50000	overflow page		XXX	0	0	0	0	0	0	0	0	0
JOYYY.	Totals (Lines 58001 58003 plus 58998)(L]				
	above)		XXX	0	0	0	0	0	0	0	0	0
					J		J					

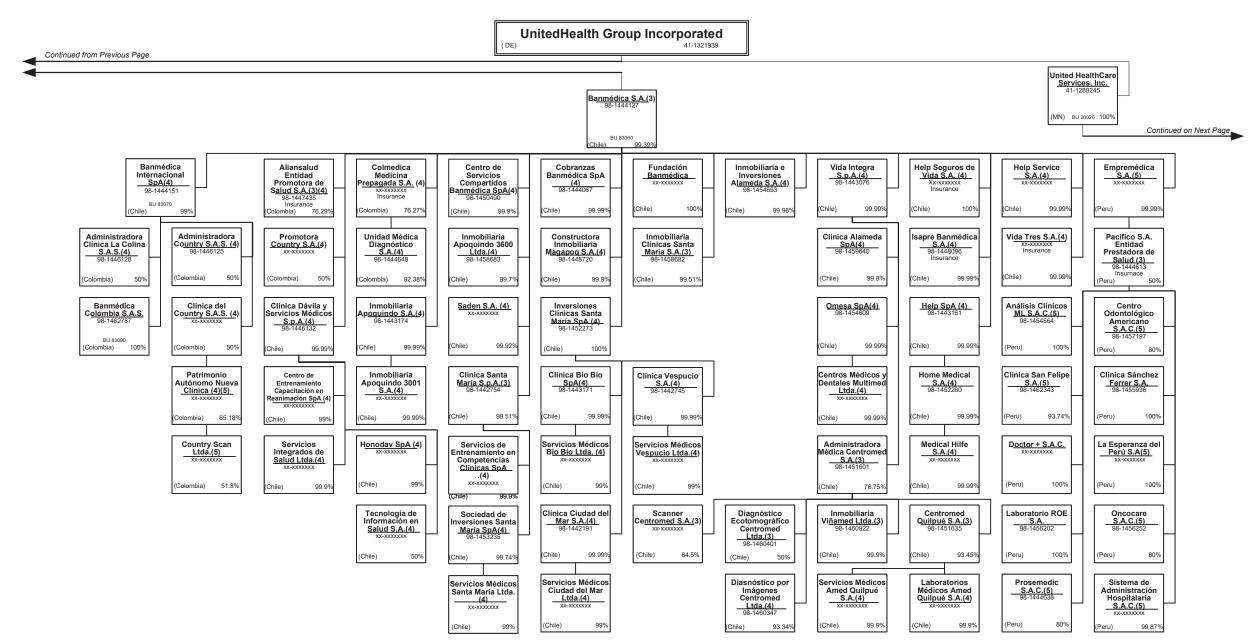
L - Licensed or Chartered - Licensed Insurance carrier or domiciled RRG	6
E - Eligible - Reporting entities eligible or approved to write surplus lines in the state	0
N - None of the above - Not allowed to write business in the state	51
Premiums are allocated by state based on geographic market.	

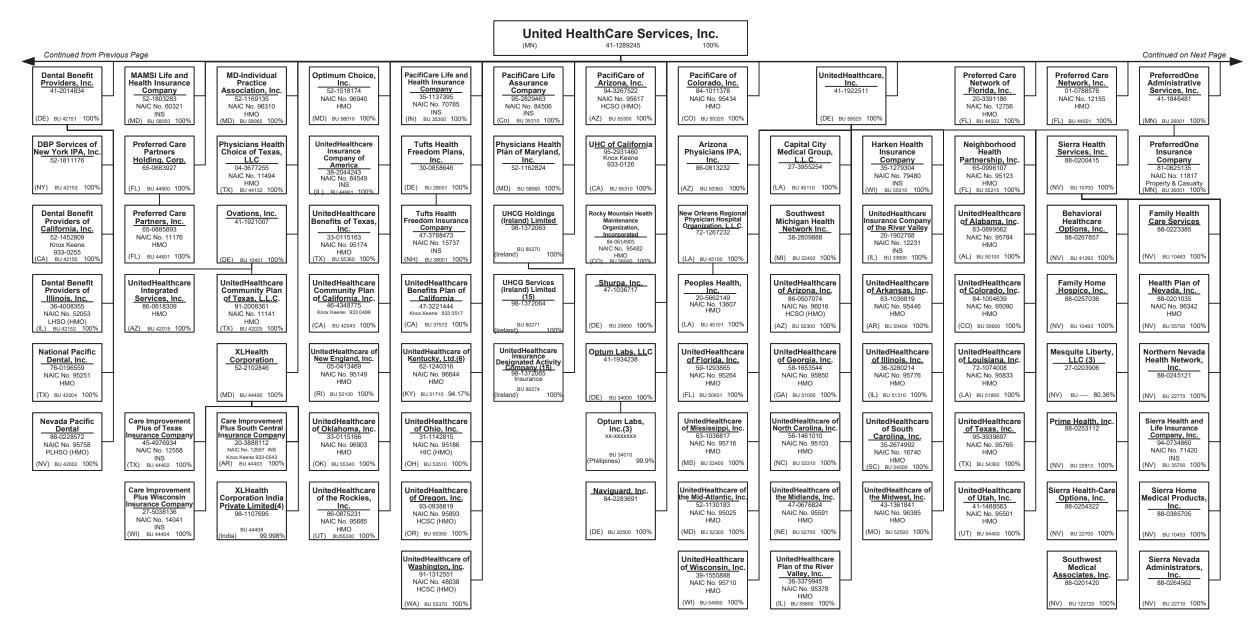
Q - Qualified - Qualified or accredited reinsurer.0

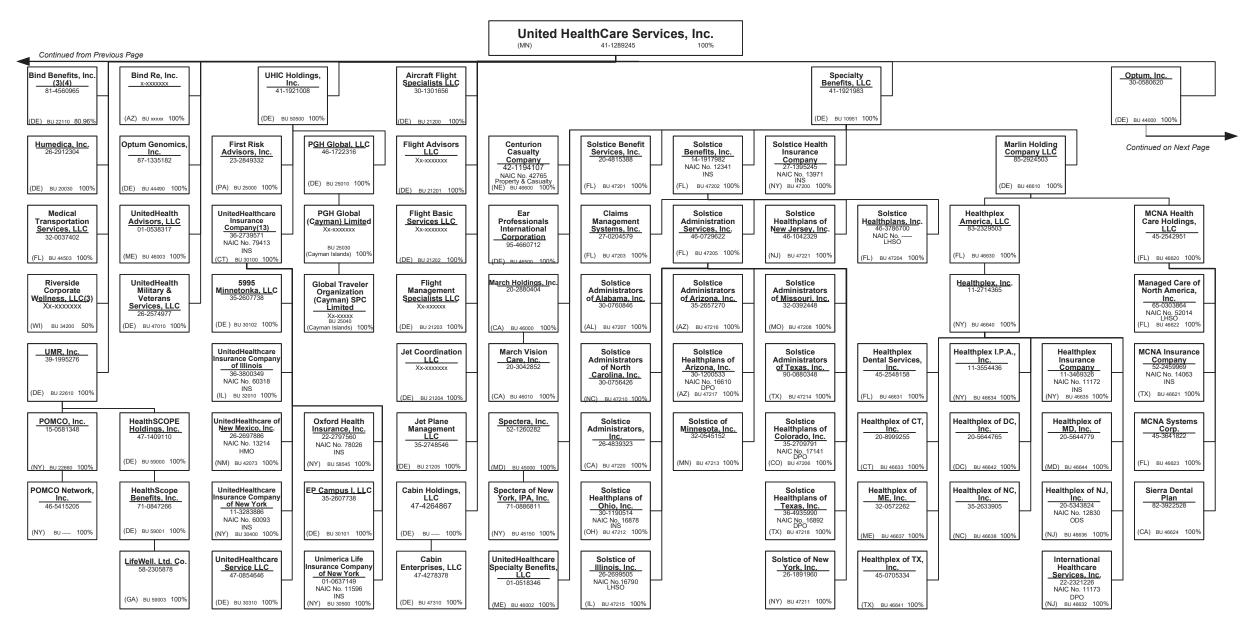


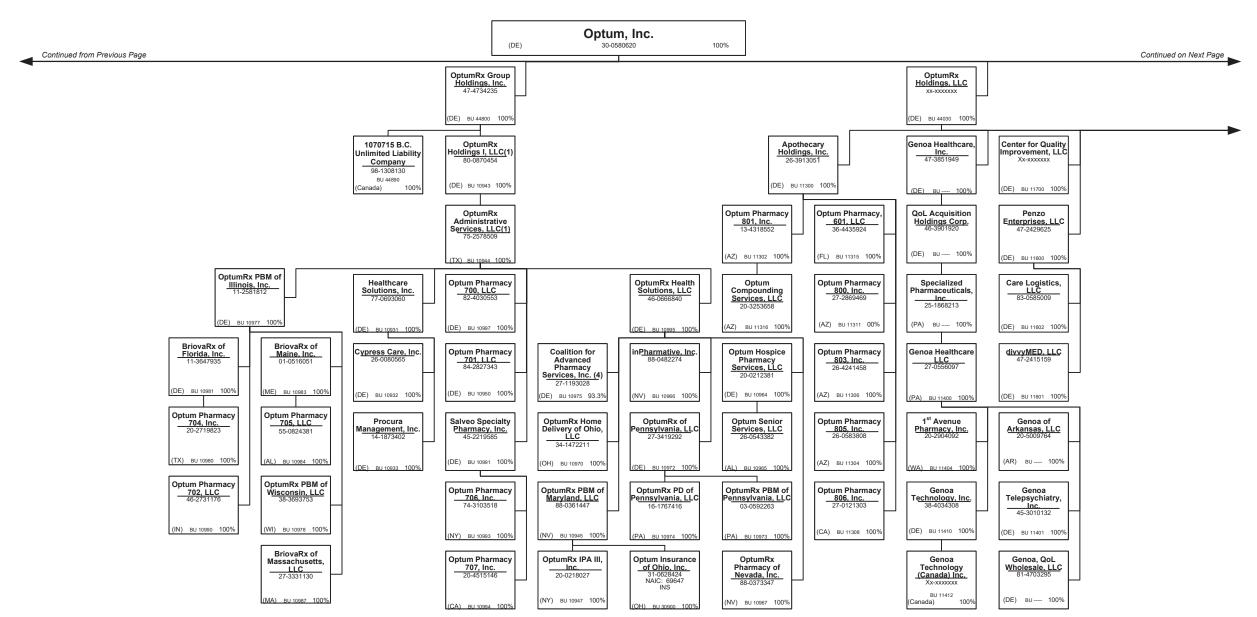


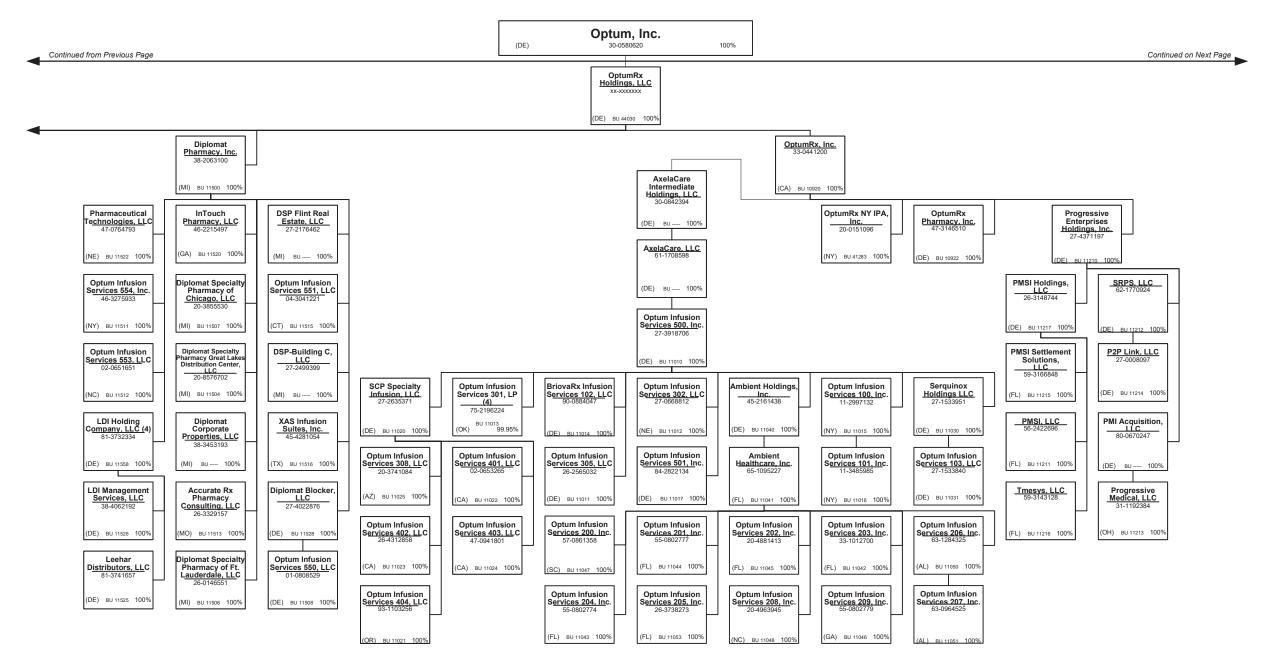


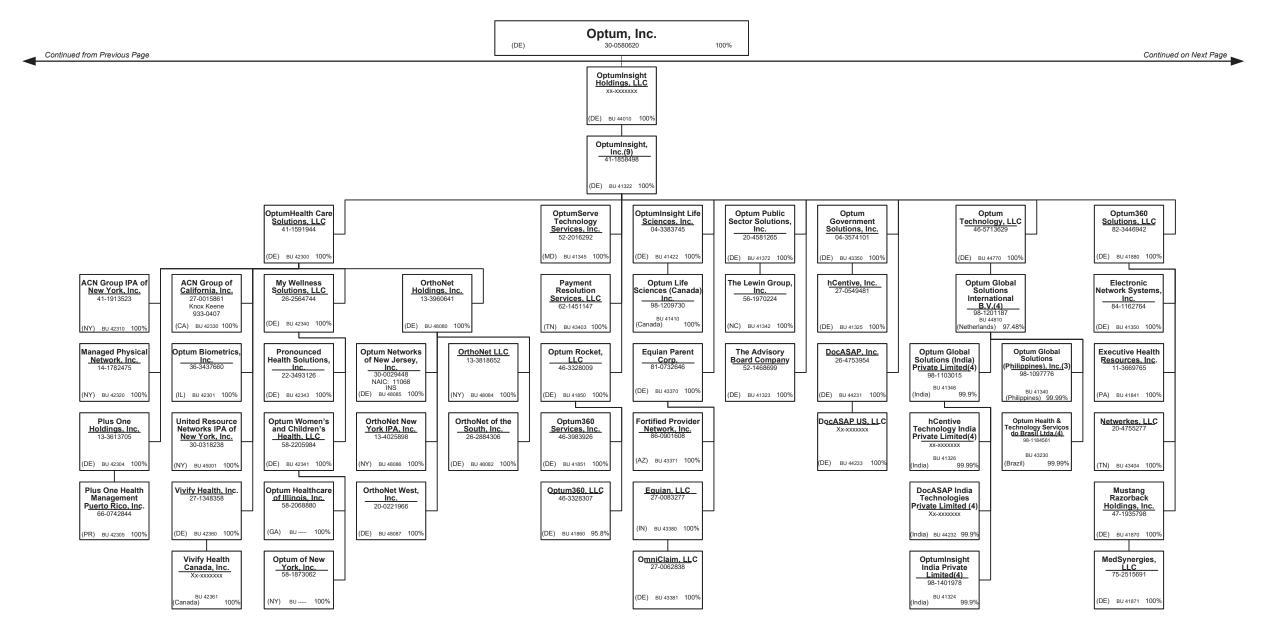


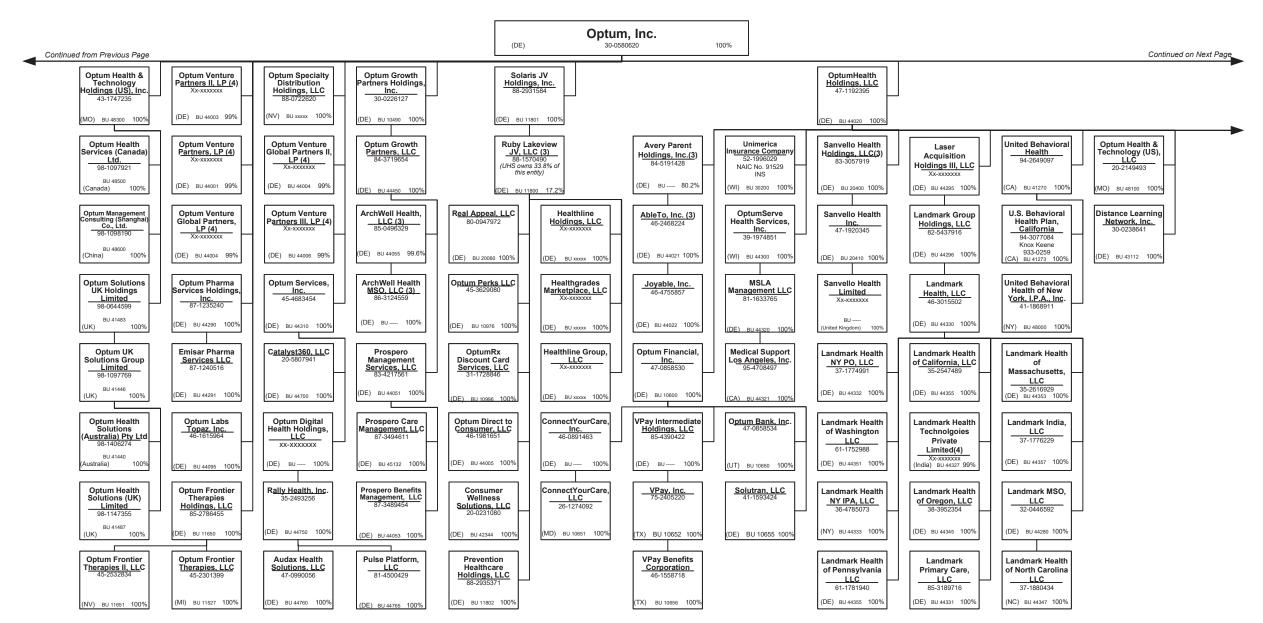


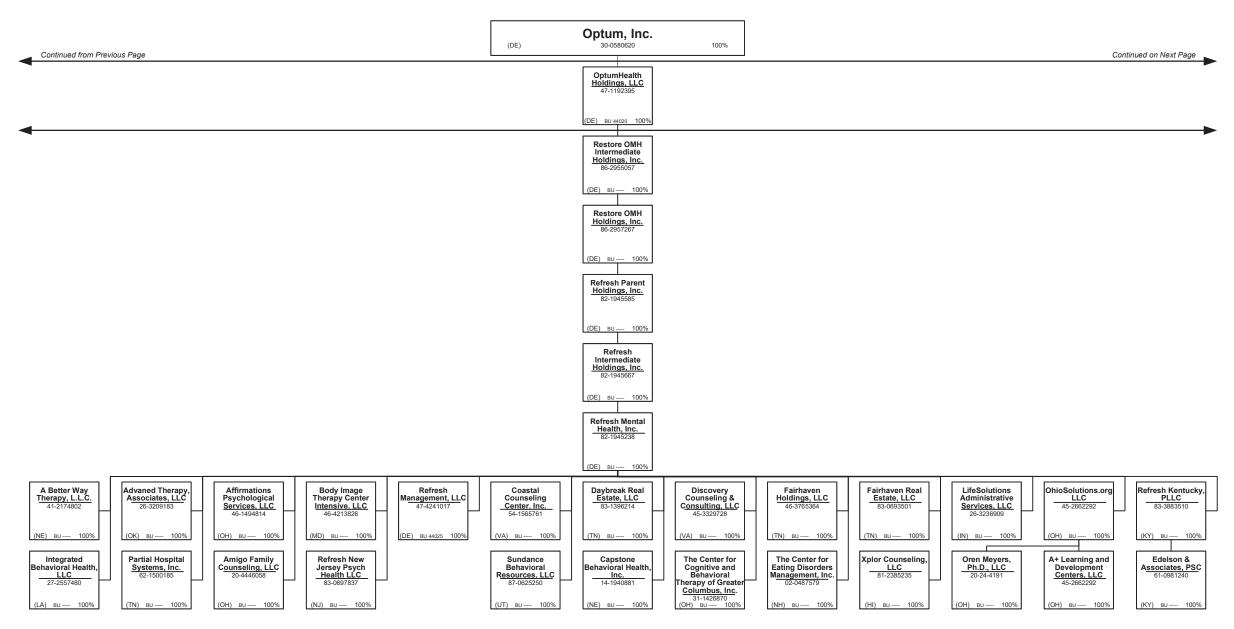


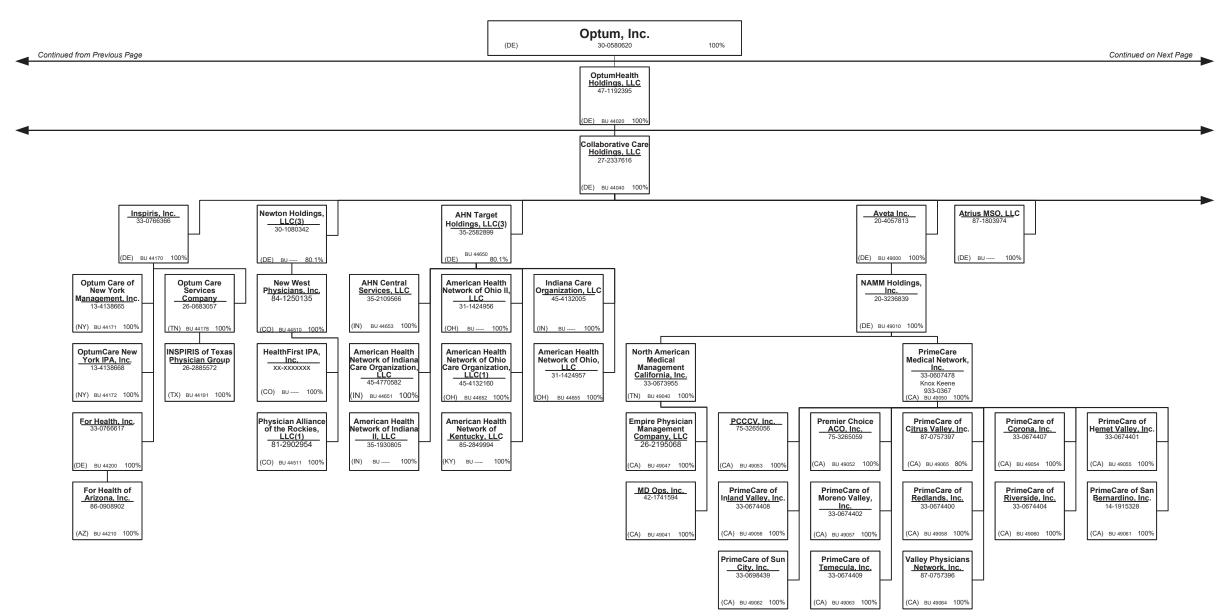


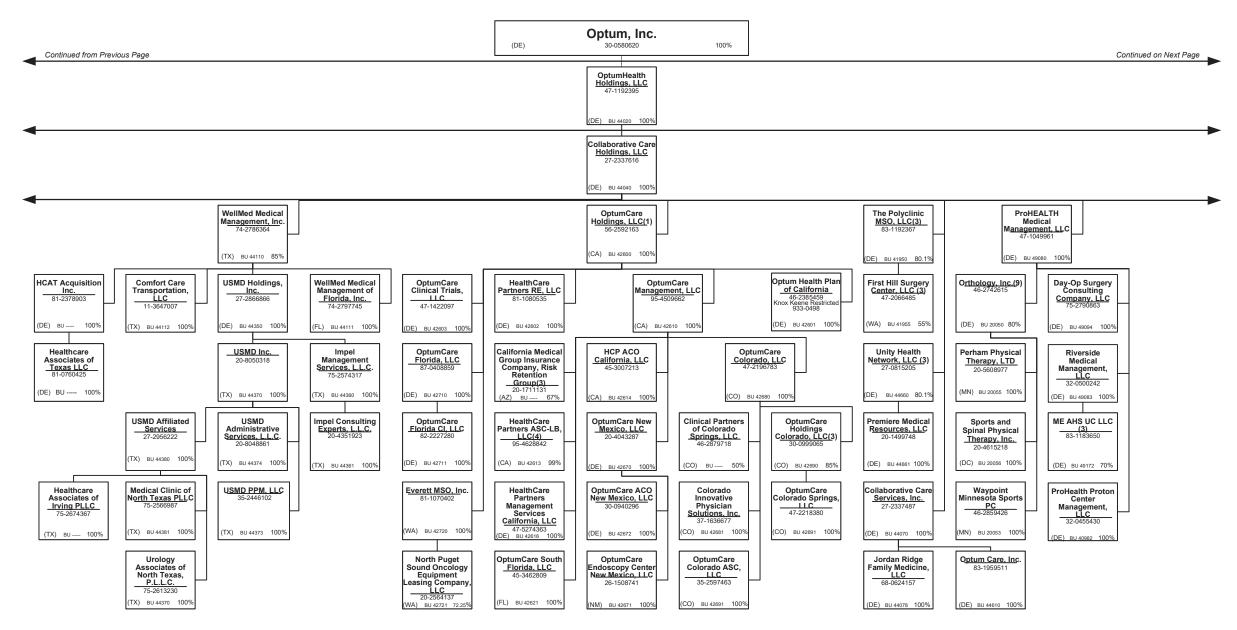


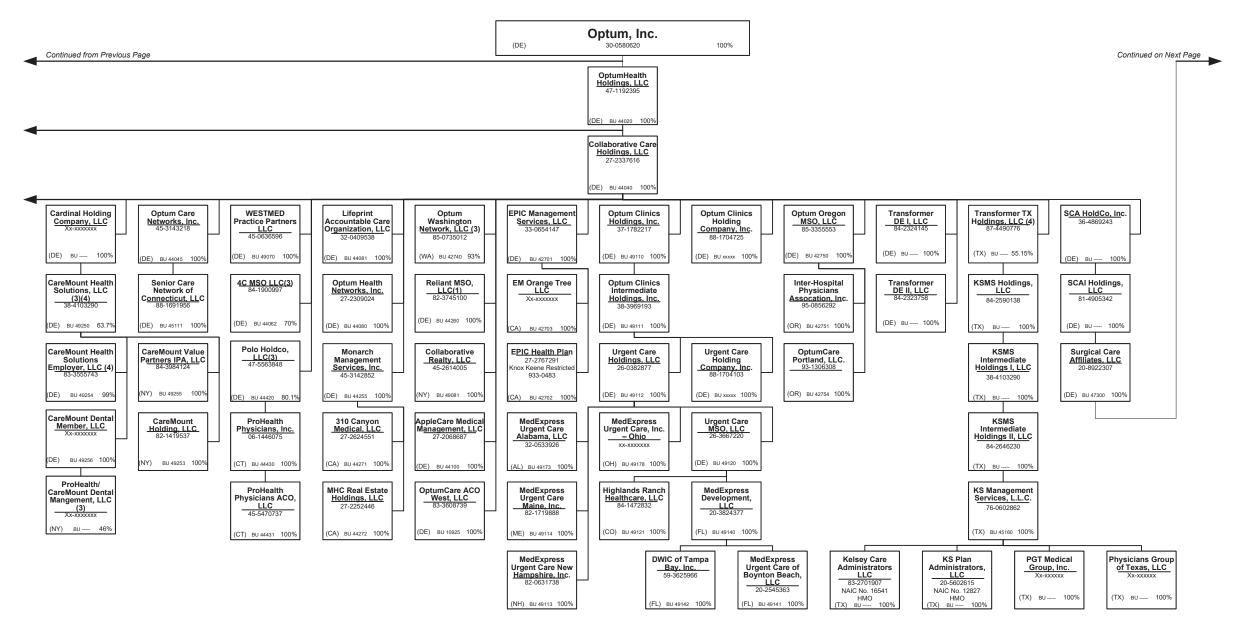


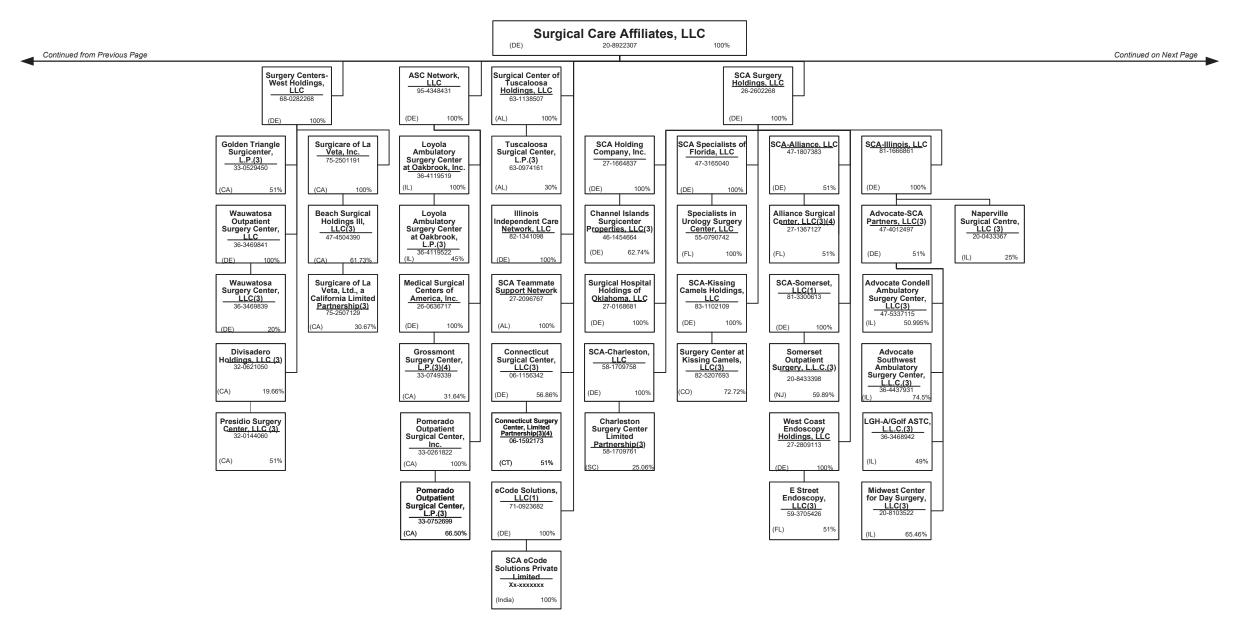


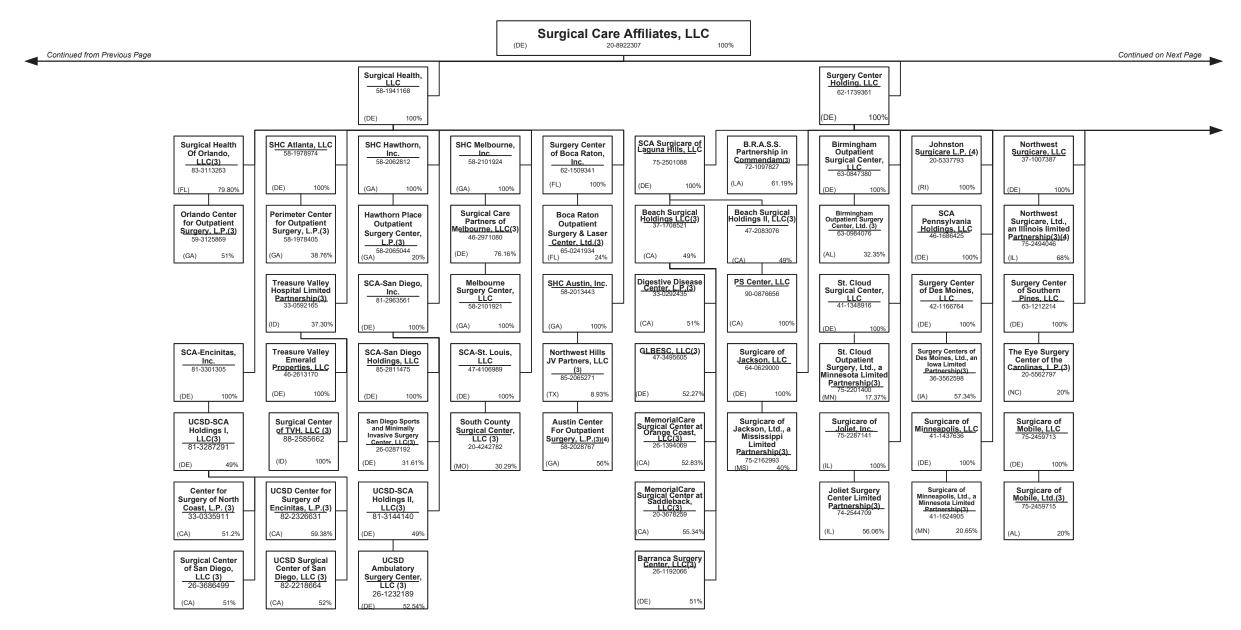


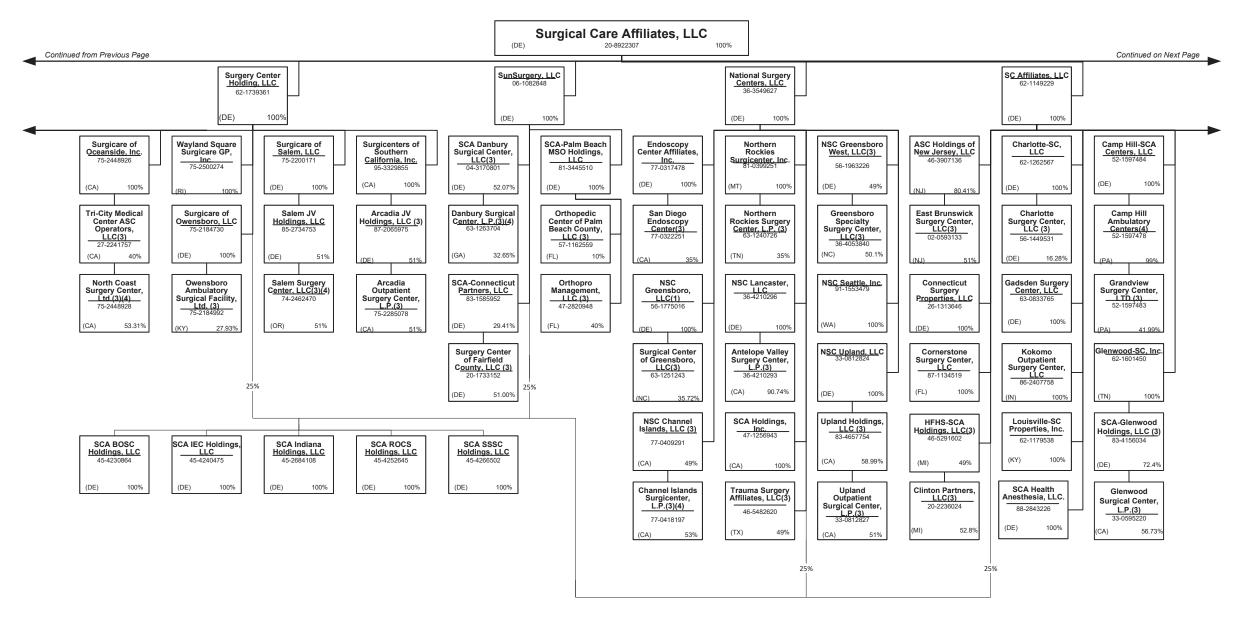


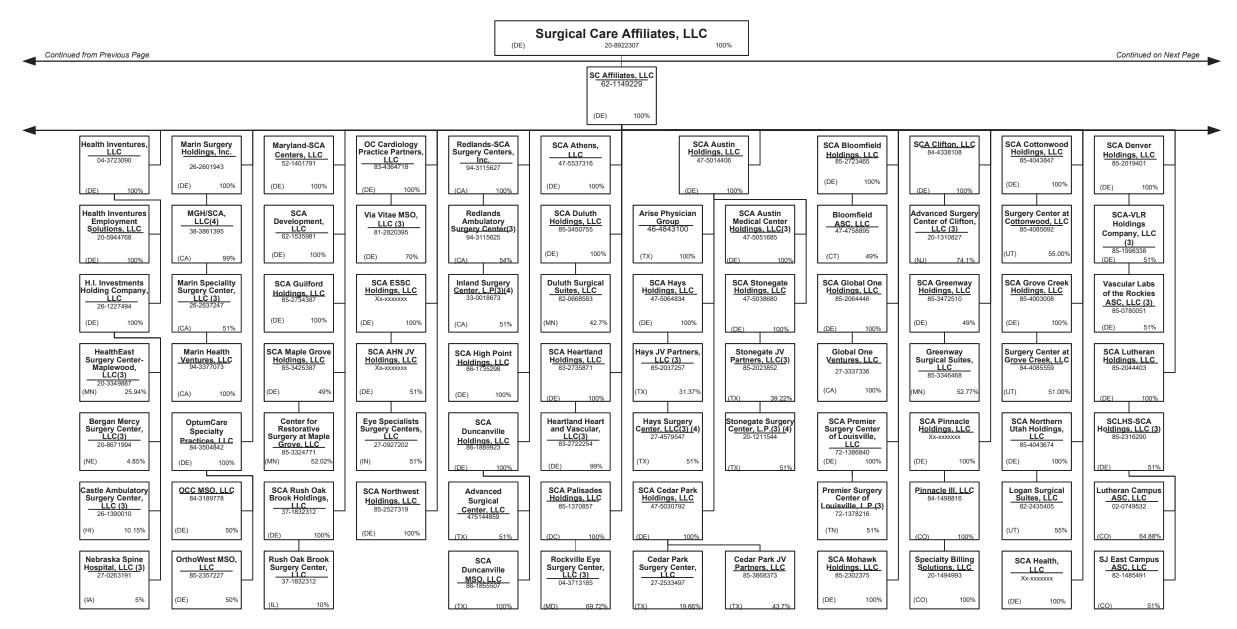











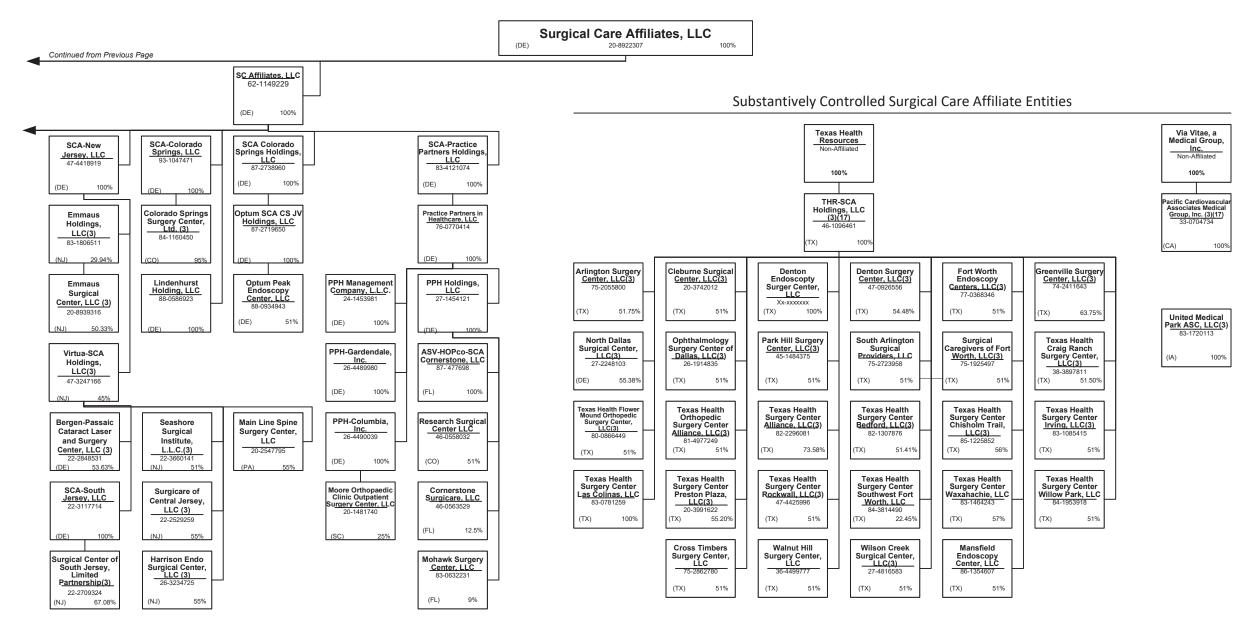












PART 1 – ORGANIZATIONAL CHART

Entity Name	Juris.	Federal Tax ID	Entity Name	Juris.	Federal Tax ID
4C Medical Group, PLC	AZ	45-2402948	Carolina Behavioral Care, P.A.	NC NC	56-1780933
A.G. Dikengil, Inc.	NJ	22-3149900	Carroll Counseling Center LLC	MD	52-2072546
AbleTo Behavioral Health Services of Michigan, P.C.	MI	85-4328419	Centers for Family Medicine, GP	CA	33-0483510
AbleTo Behavioral Health Services of New Jersey, P.C.	NJ	85-4306375	Cielo House, Inc.	CA	87-2440218
AbleTo Behavioral Health Services, PC	СТ	47-5519672	Cognitive-Behavioral Therapy Center of Western North Carolina, P.A.	NC	20-3056794
AbleTo Licensed Clinical Social Worker Services, P.C.	CA	85-0739865	Columbia Counseling Center P.A.	MD	52-2052733
AbleTo Psychiatry Health Services, P.C.	MA	88-2290313	Connect Medical, P.C.	NY	32-0551188
AHN Accountable Care Organization, LLC	IN	45-4171713	David C. Anderholm, M.D., P.A.	MN	41-1879063
Aleph Psychological Services Inc.	CA	46-3477124	David Moen, M.D. P.C.	NY	81-5101448
American Health Network of Indiana, LLC	IN	35-2108729	David Moen, M.D., P.C.	CA	85-3287029
AppleCare Hospitalists Medical Group, Inc.	CA	14-1890491	David R. Ferrell, M.D., P.C.	NV	45-2380022
AppleCare Medical ACO, LLC	CA	45-2852872	Day-OP Center Of Long Island Inc.	NY	11-2811353
AppleCare Medical Group St. Francis, Inc.	CA	33-0845269	DBT and EMDR Specialists, P.A.	MN	47-3322541
AppleCare Medical Group, Inc.	CA	33-0898174	Durable Medical Equipment, Inc.	MA	04-3106404
ArchWell Health Professional Services Holding Co.	DE	86-3278602	Elite Focus Clinic, Inc., a Professional Corporation	CA	47-3861802
ArchWell Health Professional Services of Alabama, LLC	AL	86-3152173	Empire Physicians' Medical Group, Inc.	CA	33-0181426
Archwell Health Professional Services of Arizona, LLC	AZ	87-2986923	Eugene Center of Anxiety and Stress, LLC	OR	83-2740282
ArchWell Health Professional Services of Kansas, P.A.	KS	86-3241870	Eugene Therapy, LLC	OR	90-0624377
Archwell Health Professional Services of Nebraska, LLC	NE	87-3065955	Everett Physicians, Inc. P.S.	WA	81-1625636
Archwell Health Professional Services of Nevada, P.C.	NV	88-1285211	Evolve, LLC	WI	61-1752488
ArchWell Health Professional Services of North Carolina, P.C.	NC	86-3222071	Excel MSO, LLC	CA	77-0560460
ArchWell Health Professional Services of Oklahoma, LLC	OK	86-3190019	Family Counseling Associates of Salem Andover LLC	NH	27-0820363
ARTA Westem California, Inc.	CA	33-0658815	Ferrell Physician Services, P.C.	NY	87-4007730
Aspectus, Inc.	MA	04-3403101	First Hill Surgery Center, LLC	WA	47-2066485
Atrius Health, Inc.	MA	n/a	First Step Services, LLC	NC	51-0484581
Beaver Medical Group, P.C.	CA	33-0645967	Greater Phoenix Collaborative Care, P.C.	AZ	27-2337725
Behavioral Solutions, P.C.	MA	04-3316367	HealthCare Partners Affiliates Medical Group	CA	95-4526112
Better Health Value Network, LLC	WA	47-4349079	HealthCare Partners ASC-HB, LLC	CA	26-4247365
Bexar Imaging Center, LLC	TX	22-3858211	HealthCare Partners Associates Medical Group, P.C.	CA	45-5273760
California Spring Holdings, PC	CA	81-0881243	HealthCare Partners Medical Group, P.C.	CA	95-4340584
Carbondale Counseling Associates LLC	IL	47-1130641	Heron Ridge Assoc., P.L.C.	MI	80-0020865
CareMount Health Solutions ACO, LLC	NY	_	Homecare Dimensions of Florida, Inc.	TX	81-0884465
CareMount Medical, P.C.	NY	13-3544120	Homecare Dimensions, Inc.	TX	74-2758644

PART 1 – ORGANIZATIONAL CHART

Entity Name	Juris.	Federal Tax ID	Entity Name	Juris.	Federal Tax ID
IN Style OPTICAL, LLC	MA	27-3296953	Landmark Medical of Utah, PC	UT	84-2660339
Inland Faculty Medical Group, Inc.	CA	33-0618077	Landmark Medical of Virginia, P.C.	VA	85-0839774
Inspiris Medical Services of New Jersey, P.C.	NJ	45-2563134	Landmark Medical of Washington, PC	WA	47-3028655
INSPIRIS of Michigan Medical Services, P.C.	MI	27-1561674	Landmark Medical, P.C.	NY	47-1588943
INSPIRIS of New York Medical Services, P.C.	NY	13-4168739	Level2 Medical Services, P.A.	DE	84-5003916
INSPIRIS of Pennsylvania Medical Services, P.C.	PA	26-2895670	Level2 Medical Services, P.A. New Jersey	NJ	87-2684015
Jonathan E. Goldberg, Ph.D., Inc.	MA	26-3013277	Level2 Medical Services, P.C. Alaska	AK	87-2600511
Joyce Marter & Associates, P.C.	IL	26-3478896	Level2 Medical Services, P.C. California	CA	84-5003916
K.P. Counseling, Ltd.	IL	30-0089259	Level2 Medical Services, P.C. Utah	UT	87-0989804
Kelsey-Seybold Medical Group, PLLC	TX	76-0386391	Life Strategies Counseling, Inc.	AR	20-0468524
KS Pharm, LLC	TX	84-2355006	LifeSolutions Counseling Associates, P.C.	IN	26-3292877
KS SC, LLC	TX	84-2241460	March Vision Care Group, Incorporated	CA	95-4874334
Landmark Connect of Pennsylvania, PC	PA	82-4513634	March Vision Care IPA, Inc.	NY	27-3115058
Landmark Medical of Arkansas, P.A.	AR	85-0997438	March Vision Care of Texas, Inc.	TX	45-4227915
Landmark Medical of California, PC	CA	47-4553619	MAT-RX DEVELOPMENT, L.L.C.	TX	43-1967820
Landmark Medical of Connecticut, PC	CT	83-2295301	Mat-Rx Fort Worth GP, L.L.C.	TX	35-2262695
Landmark Medical of Florida, P.A.	FL	85-0838149	ME Urgent Care Nebraska, Inc.	NE	81-0936574
Landmark Medical of Idaho, PC	ID		MedExpress Employed Services, Inc.	DE	81-1265129
Landmark Medical of Kansas, P.A.	KS	82-4633545	MedExpress Primary Care Arizona, P.C.	AZ	81-4550969
Landmark Medical of Kentucky, PSC	KY	82-4881602	MedExpress Primary Care Arkansas, P.A.	AR	84-4234388
Landmark Medical of Louisiana, a Professional Corporation	LA	82-4881732	MedExpress Primary Care Kansas, P.A.	KS	81-4605885
Landmark Medical of Massachusetts, PLLC	MA	81-5364097	MedExpress Primary Care Maryland, P.C.	MD	82-3384324
Landmark Medical of Michigan, P.C.	MI	86-3599871	MedExpress Primary Care Massachusetts, P.C.	MA	82-1096099
Landmark Medical of Mississippi, P.C.	MS	82-5084178	MedExpress Primary Care Minnesota P.C.	MN	81-4396738
Landmark Medical of Missouri, P.C.	MO	82-4857713	MedExpress Primary Care Oklahoma, P.C.	ОК	83-1077265
Landmark Medical of New Hampshire, P.C.	NH	85-1174070	MedExpress Primary Care South Carolina, P.C.	sc	83-0764858
Landmark Medical of North Carolina, P.C.	NC	82-4256752	MedExpress Primary Care Texas, P.A.	TX	84-2500750
Landmark Medical of Ohio, Professional Corporation	OH	82-4864947	MedExpress Primary Care Virginia, P.C.	VA	82-3395792
Landmark Medical of Oregon, PC	OR	47-2926188	MedExpress Primary Care West Virginia, Inc.	WV	82-4401181
Landmark Medical of Pennsylvania, PC	PA	81-1605378	MedExpress Primary Care Wisconsin, S.C.	WI	81-4563448
Landmark Medical of Rhode Island, PC	RI	84-2830065	MedExpress Urgent Care - New Jersey, P.C.	NJ	45-5388778
Landmark Medical of Tennessee, PC	TN	30-1288593	MedExpress Urgent Care - Northern New Jersey PC	NJ	83-2089623
Landmark Medical of Texas, PA	TX	83-2296389	MedExpress Urgent Care Arizona, P.C.	AZ	81-4030280

PART 1 – ORGANIZATIONAL CHART

Entity Name	Juris.	Federal Tax ID	Entity Name	Juris.	Federal Tax ID
MedExpress Urgent Care Arkansas, P.A.	AR	46-4348120	Mindscapes Counseling, LLC	CT	47-2117693
MedExpress Urgent Care California, P.C.	CA	82-0930142	Mobile Medical Services of New Jersey, PC	NJ	81-2977678
MedExpress Urgent Care Connecticut, P.C.	CT	81-1956812	Mobile Medical Services, P.C.	NY	30-0445773
MedExpress Urgent Care Idaho, P.C.	ID	82-1135336	Monarch Health Plan, Inc.	CA	22-3935634
MedExpress Urgent Care Illinois, P.C.	IL	47-4308614	Monarch HealthCare, A Medical Group, Inc.	CA	33-0587660
MedExpress Urgent Care Iowa, P.C.	IA	81-5353472	Monika Roots, M.D., P.C.	CA	84-4887072
MedExpress Urgent Care Kansas, P.A.	KS	47-1919283	Mosaic Management Services, Inc.	CA	20-5892451
MedExpress Urgent Care Minnesota P.C.	MN	81-1125396	NAMM Medical Group Holdings, Inc.	CA	56-2627070
MedExpress Urgent Care Missouri P.C.	MO	47-3132625	NAMM MGH, Inc.	CA	61-1627269
MedExpress Urgent Care North Carolina, P.C.	NC	81-5138747	naviHealth Coordinated Care SC, P.C.	MI	85-0975337
MedExpress Urgent Care Oregon, P.C.	OR	82-1919436	naviHealth Michigan HBPC, P.C.	MI	84-3469040
MedExpress Urgent Care Rhode Island, P.C.	RI	81-5362765	NC Center For Resiliency, PLLC	NC	47-2693055
MedExpress Urgent Care South Carolina, P.C.	SC	81-5380706	New Perspectives Center for Counseling & Therapy, L.L.C.	OR	93-1173779
MedExpress Urgent Care Texas, P.A.	TX	47-5147441	New York Licensed Clinical Social Work, P.C.	NY	86-3891057
MedExpress Urgent Care Washington, P.C.	WA	82-2443118	Northlight Counseling Associates, Inc.	AZ	86-0646417
MedExpress Urgent Care Wisconsin, S.C.	WI	81-4281678	Northwest Medical Group Alliance, LLC	WA	91-1699944
MedExpress Urgent Care, Inc. – West Virginia	WV	26-4546400	NPN IPA Washington, PLLC	WA	61-1855159
MedExpress Urgent Care, P.C. – Georgia	GA	47-1804667	Oakland Psychological Clinic, P.C.	MI	38-2481929
MedExpress Urgent Care, P.C. – Indiana	IN	90-0929572	OHR Physician Group, P.C.	OR	93-0979031
MedExpress Urgent Care, P.C. – Maryland	MD	45-3461101	Optum Clinic, P.A.	TX	75-2778455
MedExpress Urgent Care, P.C Massachusetts	MA	47-1857908	Optum Medical Care of New Jersey, P.C.	NJ	22-3624559
MedExpress Urgent Care, P.C. – Michigan	MI	46-4793937	Optum Medical Services of California, P.C.	CA	30-0826311
MedExpress Urgent Care, P.C. – Oklahoma	ОК	47-1824365	Optum Medical Services of Colorado, P.C.	co	45-5424191
MedExpress Urgent Care, P.C Pennsylvania	PA	26-3750502	Optum Medical Services, P.C.	NC	45-3866363
MedExpress Urgent Care, P.C Tennessee	TN	45-4973138	Oregon Healthcare Resources, LLC	OR	27-3674492
MedExpress Urgent Care, P.C Virginia	VA	45-3123110	Peninsula Psychological Center, Inc., P.S.	WA	91-1885912
MedExpress Urgent Care, P.S.C Kentucky	KY	83-1565124	Perspectives of Troy, P.C.	MI	38-2592367
MedExpress, Inc. – Delaware	DE	45-5436856	Physician Partners Medical Group, Inc.	CA	30-0516435
Memorial Healthcare IPA, GP	CA	95-4688463	Physicians Care Network, L.L.C.	WA	91-1822767
Mental Health Resources, PLLC	TN	62-1396317	Physicians Medical Group of San Jose, Inc.	CA	94-2722082
MH Physician Three Holdco, a Medical Corporation	CA	27-4691544	Physicians Medical Health Plan	CA	84-3715606
MHCH, Inc.	CA	80-0507474	Physicians Medical Holdings	CA	86-2631012
MHIPA Physician Two Holdco, a Medical Corporation	CA	27-4691508	Pilot Holdings, P.C.	CA	87-3931756

PART 1 – ORGANIZATIONAL CHART

Entity Name	Juris.	Federal Tax ID	Entity Name	Juris.	Federal Tax II
Pinnacle Medical Group, Inc.	CA	33-0795271	Riverside Community Healthplan Medical Group, Inc.	CA	33-0055097
Polyclinic Holdings, P.C.	WA	83-3042027	Riverside Electronic Healthcare Resources, Inc.	CA	20-3420379
POLYCLINIC MANAGEMENT SERVICES COMPANY, LLC	WA	46-0508606	Robert B. McBeath, M.D. II, P.C.	NV	86-0857176
Primary Care Associated Medical Group, Inc.	CA	33-0527335	Robert B. McBeath, M.D. III, P.C.	NV	46-2662506
Prime Community Care, Inc.	CA	30-0516440	Robert B. McBeath, M.D., Professional Corporation	NV	88-0310956
ProHEALTH Accountable Care Medical Group, PLLC	NY	45-4469117	Saad A. Shakir, M.D., Inc.	CA	77-0398259
ProHEALTH Ambulatory Surgery Center, Inc.	NY	11-3447394	San Bernardino Medical Group, Inc.	CA	
ProHEALTH Care Associates of New Jersey LLP	NJ	47-5656253	Sanvello Behavioral Health Services of Michigan, P.C.	DE	85-1941832
ProHEALTH Care Associates, L.L.P.	NY	11-3355604	Sanvello Behavioral Health Services of New Jersey, P.C.	NJ	85-0666386
ProHEALTH Medical NY, P.C.	NY	47-1388406	Sanvello Behavioral Health Services of North Carolina, P.C.	NC	85-1959641
ProHealth Physicians, P.C.	CT	06-1469068	Sanvello Behavioral Health Services of Texas, P.A.	TX	84-3152209
ProHEALTH Urgent Care Medicine of New Jersey LLP	NJ	47-5661535	Sanvello Behavioral Health Services, P.A.	DE	84-1754732
ProHEALTH Urgent Care Medicine, PLLC	NY	46-1883579	Saris Counseling, LLC	WI	
Prospero Health Partners Florida, Inc.	FL	85-0775386	Seattle Psychology, P.L.L.C.	WA	46-3238571
Prospero Health Partners New York, P.C.	NY	82-2400620	Serenity Family and Psychology Counseling Center, P.C.	CA	45-3802527
Prospero Health Partners North Carolina, P.C.	NC	84-4569314	Shark Holdings, P.C.	CA	87-3142148
Prospero Health Partners, P.C.	MN	84-3234753	Sherman Counseling Management, LLC	WI	47-5082677
Prospero Medical Services New Jersey, P.C.	NJ	84-3844362	Silicon Valley TMS of Monterey Bay, GP	CA	81-3200297
Prospero Medical Services, P.A.	FL	87-2406404	Southern California Medical Practice Concepts, LLC	CA	30-0743767
Psychiatry Services of New York, P.C.	NY	85-0921665	Spring Behavioral Health of New Jersey, LLC	NJ	82-3087236
Psychiatry Specialists Inc.	IL	27-3409538	Springfield Psychological, P.C.	PA	23-2833266
Psychological Healthcare, PLLC	NY	16-1484552	Surgical Eye Experts, LLC	MA	65-1321064
Red Oak Counseling, Ltd.	WI	20-0785644	Talbert Medical Group, P.C.	CA	93-1172065
Redlands Family Practice Medical Group, Inc.	CA	56-2627067	TeamMD Physicians, P.C.	IA	42-1446216
Refresh Canopy Cove, Inc.	FL	82-3603285	The Everett Clinic, PLLC	WA	91-0214500
Refresh Centers, Inc.	IN	30-0358493	The Evergreen Clinic, PLLC	WA	91-1882555
Refresh Connecticut LLC	CT	84-2663780	The Polyclinic, PLLC	WA	91-0369070
Refresh Evolve, LLC	WI	83-4507157	The Potter's House Family & Children Treatment Center, LLC	GA	20-8357849
Refresh In-Home Counseling LLC	IL	82-5351068	The Tabor Therapy Group, Inc.	IL	46-5461304
Refresh Midwest Operations, S.C.	WI	82-2491689	Triangle Counseling Agency, Inc.	NC	26-2552129
Refresh Pennsylvania, LLC	PA	84-1756547	USMD Diagnostic Services, LLC	TX	27-2803133
Reliant Medical Group The Endoscopy Center, LLC	MA	20-5251393	USMD Hospital at Arlington, L.P.	TX	73-1662763
Reliant Medical Group, Inc.	MA	04-2472266	USMD Hospital at Fort Worth, L.P.	TX	20-3571243

PART 1 – ORGANIZATIONAL CHART

Entity Name	Juris.	Federal Tax ID
USMD of Arlington GP, L.L.C.	TX	73-1662757
Vitucci, LCSW, P.C.	IL	85-1453387
Waypoint Minnesota PC	MN	46-2854394
WellMed Florida Medicare ACO, LLC	TX	84-2233329
WellMed Florida Services, PLLC	TX	45-2158334
WellMed Greater Texas Medicare ACO, LLC	TX	84-2178104
WellMed Medical Group, P.A.	TX	74-2574229
WellMed Network of Florida, Inc.	TX	35-2314192
WellMed Networks - DFW, Inc.	TX	41-2250215
WellMed Networks, Inc.	TX	74-2889447
WellMed of Las Cruces, Inc.	TX	92-0183013
WellMed Tampa/Orlando Medicare ACO, LLC	TX	84-2193803
WellMed Texas Medicare ACO, LLC	TX	84-2219968
XLHome Michigan, P.C.	MI	46-3537245
XLHome Northeast, P.C.	NJ	45-5530241
XLHome Oklahoma, Inc.	ОК	46-2931689
XLHome, P.C.	MD	27-3543997

PART 1 – ORGANIZATIONAL CHART

Organizational Chart Footnotes

- (1) Entity is owned in full or in part by a UnitedHealth Group Incorporated friendly physician.
- (2) Control of the Foundation is based on sole membership, not the ownership of voting securities.
- (3) The remaining percentage is owned either by a non-affiliated entity, outside investor(s), current/former company officer(s), or third party shareholder(s).
- (4) The minority percentage is owned by one or more affiliated UnitedHealth Group Incorporated subsidiaries. Voting rights do vary.
- (5) No information of the other shareholder(s) has been provided
- (6) General partnership interests are held by United HealthCare Services, Inc. (89.77%) and by UnitedHealthcare, Inc. (10.23%). United HealthCare Services, Inc. also holds 100% of the limited partnership interests. When combining general and limited partner interests, United HealthCare Services, Inc. owns 94.18% and UnitedHealthcare, Inc. owns 5.83%.
- (7) Branch offices in Iraq and Uganda.
- (8) H&W Indemnity (SPC), Ltd. is an exempted segregated portfolio company organized under the laws of the Cayman Islands and holds a Cayman insurance license.
- (9) Registered as a foreign shareholder in Brazil.
- (10) Open
- (11) Polar II Fundo de Investimento em Participações is a Brazilian private equity investment fund incorporated in the form of a closed-end condominium.
- (12) N/A
- (13) Entity has a representative office in Beijing, China.
- (14) Open
- (15) Registered branch in the United Kingdom.
- (16) Open
- (17) Entity is not directly owned by the parent. However, the parent does have a viable economic interest as well as control over the entity through contractual agreements.

						` ==:/			. •	ING COMPANY			1		
1	2	3	4	5	6	7	8	9	10	11	12	13	14	15	16
											Туре	If			, ,
											of Control	Control			i I
											(Ownership,	is		ls an	, ,
						Name of Securities			Relation-		Board,	Owner-		SCA	, ,
						Exchange		Domi-	ship		Management,	ship		Filing	, ,
		NAIC					Names of								, ,
		NAIC				if Publicly Traded	Names of	ciliary	to	5: " 6 . "	Attorney-in-Fact,	Provide		Re-	, !
Group		Company	ID	Federal		(U.S. or	Parent, Subsidiaries	Loca-	Reporting	Directly Controlled by	Influence,	Percen-	Ultimate Controlling	quired?	, , ,
Code	Group Name	Code	Number	RSSD	CIK	International)	Or Affiliates	tion	Entity	(Name of Entity/Person)	Other)	tage	Entity(ies)/Person(s)	(Yes/No)	*
		00000	98-1308130				1070715 B.C. Unlimited Liability Company	CAN	NI A	OptumRx Group Holdings, Inc.	Ownership	100.000	UnitedHealth Group Incorporated	NO	
		00000	20-2904092				1st Avenue Pharmacy, Inc.	WA	NI A	Genoa Healthcare LLC	Ownership	100.000	UnitedHealth Group Incorporated	NO	ıl
		00000	27-2624551				310 Canyon Medical, LLC	CA	NI A	Monarch Management Services, Inc	Ownership	100.000	UnitedHealth Group Incorporated	NO	ıl
		00000	45-2402948				4C Medical Group, PLC	AZ	NI A	Greater Phoenix Collaborative Care, P.C	Ownership	100.000	UnitedHealth Group Incorporated	NO	1
		00000	84-1900997				4C MSO LLC	DE	NI A	Collaborative Care Holdings, LLC	Ownership	70.000	UnitedHealth Group Incorporated	NO	ıl
		00000	35-2607738				5995 Minnetonka, LLC	DE	NI A	UnitedHealthcare Insurance Company	Ownership	100.000	UnitedHealth Group Incorporated	NO	
		00000	41-2174802				A Better Way Therapy, L.L.C.	NE	NI A	Refresh Mental Health, Inc.	Ownership	100.000	UnitedHealth Group Incorporated	NO	ı
		00000	22-3149900				A.G. Dikengil, Inc.	NJ	NI A	Optum Medical Care of New Jersey, P.C.	Ownership	100.000	UnitedHealth Group Incorporated	NO	1
		00000					A+ Learning and Development Centers LLC	OH	NIA	OhioSolutions.org LLC	Ownership	100.000	UnitedHealth Group Incorporated	NO	, , ,
						***************************************	AbleTo Behavioral Health Services of				· · · · · · · · · · · · · · · · · · ·		, ,,,,,,,,,,,,,,,,,,,,,,,,,,,,,,,,,,,,,		,
		00000	85-4328419				Michigan, P.C.	MI	NIA	Physician(s) Owned	Influence	0.000	UnitedHealth Group Incorporated	NO.	1
			1				AbleTo Behavioral Health Services of New			,					
		00000	85-4306375				Jersey, P.C.	NJ	NI A	Physician(s) Owned	Influence	0.000	UnitedHealth Group Incorporated	NO	1
		00000	47-5519672				AbleTo Behavioral Health Services, P.C.	CT	NI A	Physician(s) Owned	Influence	0.000	UnitedHealth Group Incorporated	NO	1
		90000	.47-3313072				AbleTo Licensed Clinical Social Worker		NI /	Thysician(s) owned	IIII I ucilice		Jointeulearth Group Incorporated		
		00000	85-0739865				Services, P.C.	CA	NIA	Physician(s) Owned	Influence	0.000	UnitedHealth Group Incorporated	NO	1
		00000	88-2290313				AbleTo Psychiatry Health Services, P.C.	MA	NIA	Physician(s) Owned	Influence	0.000	UnitedHealth Group Incorporated	NO	1
		00000	46-2468224				AbleTo. Inc.	DE	NIA	Avery Parent Holdings, Inc.	Ownership.	100.000	UnitedHealth Group Incorporated	NO	
								MO							
		00000 00000	. 26-3329157 41-1913523				Accurate Rx Pharmacy Consulting, LLC	NY	NIA NIA	Diplomat Pharmacy, Inc.	Ownership	100.000	UnitedHealth Group Incorporated	NO NO	
							ACN Group IPA of New York, Inc.			OptumHealth Care Solutions, LLC	Ownership		UnitedHealth Group Incorporated		
		00000	27-0015861				ACN Group of California, Inc.	CA	IA	OptumHealth Care Solutions, LLC	Ownership	100.000	UnitedHealth Group Incorporated	NO	
		00000	98-1446128				Administradora Clínica La Colina S.A.S.	COL	NI A	CDC Holdings Colombia S.A.S.	Ownership	50.000	UnitedHealth Group Incorporated	NO	
		00000	98-1446128				Administradora Clínica La Colina S.A.S.	COL	NI A	Banmédica Internacional SpA	Ownership	50.000	UnitedHealth Group Incorporated	NO	ı
		00000	98-1446125				Administradora Country S.A.S.	COL	NI A	CDC Holdings Colombia S.A.S.	Ownership	50.000	UnitedHealth Group Incorporated	NO	
		00000	. 98-1446125				Administradora Country S.A.S.	COL	NI A	Banmédica Internacional SpA	Ownership	50.000	UnitedHealth Group Incorporated	NO	
		00000	98-1451601				Administradora Médica Centromed S.A.	CHL	NI A	Vida Integra S.p.A.	Ownership	76.750	UnitedHealth Group Incorporated	NO	
		00000	20-1310827				Advanced Surgery Center of Clifton, LLC	NJ	NI A	SCA Clifton, LLC	Ownership	74.100	UnitedHealth Group Incorporated	NO	
		00000	47-5144859				Advanced Surgical Center, LLC	TX	NIA	SCA Duncanville Holdings, LLC	Ownership	51.000	UnitedHealth Group Incorporated	NO	
		00000	26-4093335				Advanced Surgical Hospital, LLC	PA	NI A	SCA Southwestern PA, LLC	Ownership	50.452	UnitedHealth Group Incorporated	NO	ıl
		00000	26-3209183				Advanced Therapy Associates, LLC	OK	NI A	Refresh Mental Health, Inc.	Ownership	100.000	UnitedHealth Group Incorporated	NO	ıl
							Advocate Condell Ambulatory Surgery Center,								, !
		00000	47-5337115				LLC	IL	NI A	Advocate-SCA Partners, LLC	Ownership	51.000	UnitedHealth Group Incorporated	NO	ıl
							Advocate Southwest Ambulatory Surgery Center	,							, !
		00000	36-4437931				LLC	IL	NI A	Advocate-SCA Partners, LLC	Ownership	74.500	UnitedHealth Group Incorporated	NO	ا۔۔۔۔۔ا
		00000	47-4012497				Advocate-SCA Partners, LLC	DE	NI A	SCA-IIIinois, LLC	Ownership	51.000	UnitedHealth Group Incorporated	NO	
		00000	46-1494814				Affirmations Psychological Services, LLC	OH	NI A	Refresh Mental Health, Inc.	Ownership	100.000	UnitedHealth Group Incorporated	NO	
		00000	45-4171713				AHN Accountable Care Organization, LLC	IN	NI A	American Health Network of Indiana, LLC	Ownership	100.000	UnitedHealth Group Incorporated	NO	1
		00000	35-2109566				AHN Central Services, LLC	IN	NI A	AHN Target Holdings, LLC	Ownership	_100.000	UnitedHealth Group Incorporated	NO	
		00000	35-2582899				AHN Target Holdings, LLC	DE	NI A	Collaborative Care Holdings, LLC	Ownership	80.100	UnitedHealth Group Incorporated	NO	
		00000	30-1301656				Aircraft Flight Specialists LLC	DE	NI A	United HealthCare Services, Inc.	Ownership	_100.000	UnitedHealth Group Incorporated	NO	
		00000	46-3477124				Aleph Psychological Services Inc.	CA	NIA	Physician(s) Owned	Influence	0.000	UnitedHealth Group Incorporated	NO	1
		00000	98-1447435				Aliansalud Entidad Promotora de Salud S.A	COL	NIA	Constructora Inmobiliaria Magapog S.A	Ownership	0.000	UnitedHealth Group Incorporated	NO	
		00000	98-1447435				Aliansalud Entidad Promotora de Salud S.A	COL	NIA	Banmédica S.A.	Owner ship.	76.290	UnitedHealth Group Incorporated	NO	
Ω707 UnitedHeal	th Group Incorporated	82406	35-1665915				All Savers Insurance Company	IN	IA.	Golden Rule Financial Corporation	Ownership	100.000	UnitedHealth Group Incorporated	NO	
OIII Leuriea i	til droup meorporated	02400	. 33-1003313				All Savers Life Insurance Company of	1110	I/\	dorden nure i manciai corporation	Owner strip	100.000	on tealearth aroup moorporated	١٧٥	
	th Group Incorporated	73130	35-1744596				California	CA	IA	Golden Rule Financial Corporation	Ownership	100.000	UnitedHealth Group Incorporated	NO	, !
וווט וטוע.	th Group Incorporated	00000	27-1367127				Alliance Surgical Center, LLC	FL	NIA	Endoscopy Center Affiliates, Inc.	Ownership	12.500	UnitedHealth Group Incorporated	NO	
		00000	27-1367127				Alliance Surgical Center, LLC	FL	NIA	SCA-Alliance. LLC	Ownership	51.000	UnitedHealth Group Incorporated	NO	
		00000	21-130/12/					FL	NI A	OUNTAITIANCE, LLC	Owner Strip	000.16	on teunearth droup incorporated	INU	,
		00000	07 0450407				Allina Health Heart and Vascular Surgery	MN	NIA	Washing lab Willeldians III O	0	100,000	Heider Heider Connections and the	NO	, ,
		00000	87-2158427				Center, LLC	MN	NI A	WestHealth JV Holdings, LLC	Ownership	100.000	UnitedHealth Group Incorporated	NO	2
		00000	07 4740050				Allina Health Surgery Center-Brooklyn Park,			W 41 14 W 11 12 110	l	54 000			, , !
		00000	87-1746250				LLC	MN	NI A	WestHealth JV Holdings, LLC	Ownership	51.000	UnitedHealth Group Incorporated	NO	2
		00000	63-1231942				Aloha Surgical Center, LLC	TN	NI A	Surgery Center of Maui, LLC	Ownership	67.000	UnitedHealth Group Incorporated	NO	ı
1		00000	65-1095227		ı	I	Ambient Healthcare, Inc.	FL	NI A	Ambient Holdings, Inc.	Ownership	100.000	UnitedHealth Group Incorporated	NO	, ,

				PA	KI 1	A - DE I AI	L OF INSURANC	,C I	JOLL	ING COMPANT	3131EW				
1	2	3	4	5	6	7	8	9	10	11	12	13	14	15	16
	-	_	-				_	-			Type	If			
											of Control	Control			
											(Ownership,	is		ls an	
						Name of Securities			Relation-		Board,	Owner-		SCA	
						Exchange		Domi-	ship		Management,	ship		Filina	
		NAIC				if Publicly Traded	Names of		to		Attorney-in-Fact,	Provide		Re-	
Craum			ID	Federal			Parent. Subsidiaries	ciliary		Directly Controlled by		Provide Percen-	Lillian ata Cantrallina		
Group	O N	Company		RSSD	OUZ	(U.S. or International)	Or Affiliates	Loca-	Reporting	Directly Controlled by	Influence, Other)		Ultimate Controlling	quired?	
Code	Group Name	Code	Number	RSSD	CIK	international)	-	tion	Entity	(Name of Entity/Person)	- ,	tage	Entity(ies)/Person(s)	(Yes/No)	4
		00000	45-2161438 88-2464526				Ambient Holdings, Inc.	DE	NIA	Optum Infusion Services 500, Inc.	Ownership	100.000	UnitedHealth Group Incorporated	NO	
		00000	88-2464526				Ambulatory Partner Holdings, LLC American Health Network of Indiana Care	NY	NI A	SC Affiliates, LLC	Ownership	100.000	UnitedHealth Group Incorporated	NO	
		00000	45-4770582				Organization, LLC	IN	NIA	AHN Target Holdings, LLC	Ownership	100.000	UnitedHealth Group Incorporated	NO	
		00000	35-1930805				American Health Network of Indiana II, LLC	IN	NI A	AHN Target Holdings, LLC	Ownership	100.000	UnitedHealth Group Incorporated	NO NO	
		00000	35-2108729				American Health Network of Indiana, LLC	IN	NIA	Physician(s) Owned	Influence.	0.000	UnitedHealth Group Incorporated	NO	1
		00000	85-2849994				American Health Network of Kentucky, LLC	KY	NIA	AHN Target Holdings, LLC	Ownership	100.000	UnitedHealth Group Incorporated	NO	
			2010001				American Health Network of Ohio Care			Tally ranger horanigo, LEO	owner on p		on tourcartin droup moorporated		1
		00000	45-4132160				Organization, LLC	H	NIA	AHN Target Holdings, LLC	Ownership	100.000	UnitedHealth Group Incorporated	NO	
		00000	31-1424956				American Health Network of Ohio II, LLC	OH	NI A	AHN Target Holdings, LLC	Ownership	100.000	UnitedHealth Group Incorporated	NO]
		00000	31-1424957				American Health Network of Ohio, LLC	OH	NIA	AHN Target Holdings, LLC	Ownership	100.000	UnitedHealth Group Incorporated	NO]
		00000	54-1743136				AmeriChoice Corporation	DE	NIA	UnitedHealth Group Incorporated	Ownership	100.000	UnitedHealth Group Incorporated	NO	
0707	UnitedHealth Group Incorporated	95497	22-3368602				AmeriChoice of New Jersey, Inc.	NJ	IA	AmeriChoice Corporation	Ownership	100.000	UnitedHealth Group Incorporated	NO	
		00000	98-1108620				Amico Saúde Ltda.	BRA	NI A	Santa Helena Assistência Médica S.A	Ownership	99.277	UnitedHealth Group Incorporated	NO	
										Cemed Care — Empresa de Atendimento Clínico					
		00000	98-1108620				Amico Saúde Ltda.	BRA	NI A	Geral Ltda.	Ownership	0.723	UnitedHealth Group Incorporated	NO	
		00000	20-4446058				Amigo Family Counseling, LLC	H0	NI A	Refresh Mental Health, Inc.	Ownership	100.000	UnitedHealth Group Incorporated	NO	
										Polar II Fundo de Investimento em				1	
		00000					Amil Assistência Médica Internacional S.A	BRA	NI A	Participações Multiestratégia	Ownership	100.000	UnitedHealth Group Incorporated	NO	
										Amil Assistência Médica Internacional S.A.				j J	
		00000	98-1138212				AMIL International S.á.r.I.	LUX	NI A		Ownership	100.000	UnitedHealth Group Incorporated	NO	
		00000	98-1454564				Análisis Clínicos ML S.A.C.	PER	NIA	Pacífico S.A. Entidad Prestadora de Salud	Ownership	100.000	UnitedHealth Group Incorporated	NO	
		00000					Angiografia e Hemodinâmica Madre Theodora Ltda.	BRA	NIA	Esho — Empresa de Serviços Hospitalares	Ownership.	51.000	Haidadha lab Oanna Iarra an dad	NO.	
		00000	82-5124069				Anne Arundel-SCA Holdings, LLC	MD	NIA	SCA-Anne Arundel, LLC	Ownership	33.340	UnitedHealth Group Incorporated UnitedHealth Group Incorporated	NO	
		00000	82-3124069				Anne Arundel-SCA Burgicenter, LLC	MD	NIA	Anne Arundel-SCA Holdings, LLC	Ownership	62.260	UnitedHealth Group Incorporated	NO	2
		00000	36-4210293				Antelope Valley Surgery Center, L.P.	CA	NIA	NSC Lancaster, LLC	Ownership.	90.744	UnitedHealth Group Incorporated	NO	
		00000	26-3913051				Apothecary Holdings, Inc.	DE	NIA	OptumRx Holdings, LLC	Ownership	100.000	UnitedHealth Group Incorporated	NO	
		00000	14-1890491				AppleCare Hospitalists Medical Group, Inc.	CA	NI A	Physician(s) Owned	Influence	0.000	UnitedHealth Group Incorporated	NO	1
		00000	45-2852872				AppleCare Medical ACO, LLC	CA	NIA	AppleCare Medical Group, Inc.	Ownership	100.000	UnitedHealth Group Incorporated	NO	1
		00000	33-0845269				AppleCare Medical Group St. Francis, Inc	CA	NI A	Physician(s) Owned	Influence	0.000	UnitedHealth Group Incorporated	NO	1
		00000	33-0898174				AppleCare Medical Group, Inc.	CA	NI A	Physician(s) Owned	Influence	0.000	UnitedHealth Group Incorporated	NO	1
		00000	27-2068687				AppleCare Medical Management, LLC	DE	NI A	Collaborative Care Holdings, LLC	Ownership	100.000	UnitedHealth Group Incorporated	NO	.]
				1			APS — Assistência Personalizada à Saúde Ltda.		1	Amil Assistência Médica Internacional S.A.			1	1 7	
		00000						BRA	NI A		Ownership	100.000	UnitedHealth Group Incorporated	NO	
		00000	98-1399975	.			Aquitania Chilean Holding SpA	CHL	NI A	Bordeaux UK Holdings II Limited	Ownership	100.000	UnitedHealth Group Incorporated	NO	
		00000	87-2065975				Arcadia JV Holdings, LLC	DE	NI A	Surgicenters of Southern California, Inc	Ownership	51.000	UnitedHealth Group Incorporated	NO	
		00000	75-2285078	-			Arcadia Outpatient Surgery Center, L.P	CA	NI A	Surgicenters of Southern California, Inc	Ownership	24.500	UnitedHealth Group Incorporated	NO	2
		00000	. 75-2285078				Arcadia Outpatient Surgery Center, L.P.	CA	NI A	Arcadia JV Holdings, LLC	Ownership	51.000	UnitedHealth Group Incorporated	NO	2
		00000	86-3124559	-			ArchWell Health MSO, LLC	DE	NI A	ArchWell Health, LLC	Ownership	100.000	UnitedHealth Group Incorporated	NO	
		00000	00 0070000	1			ArchWell Health Professional Services Holding	סר	NI A	Dhuaisian (a) O mad	lathers.	0.000	Heiden Heelde Onesse I	NO	,
		00000	86-3278602	-			ArchWell Health Professional Services of	DE	NI A	Physician(s) OwnedArchWell Health Professional Services	Influence	0.000	UnitedHealth Group Incorporated	NO	l
		00000	86-3152173	1			Alabama, LLC	AL	NIA	Holding Co.	Ownership	100 000	United Health Group Incorporated	NO	,
		00000	00-31321/3	1			Archwell Health Professional Services of	AL	NI A	ArchWell Health Professional Services	Ownership	100.000	UnitedHealth Group Incorporated	INU	
		00000	87-2986923				Arizona, LLC	AZ	NIA	Holding Co.	Ownership	100.000	UnitedHealth Group Incorporated	NO	1 1
		00000	01-2300323				ArchWell Health Professional Services of	MZ	NI #	librarily ov.	Owner of the		. on teu earth droup meorporated	INU	
		00000	86-3241870				Kansas. P.A.	KS	NIA	Physician(s) Owned	Influence	0.000	UnitedHealth Group Incorporated	NO	1
		0000					Archwell Health Professional Services of			ArchWell Health Professional Services	THE GOLDON		Jointourourth droup Hoorporated		1
		00000	87-3065955				Nebraska. LLC	NE	NI A	Holding Co.	Ownership	100.000	UnitedHealth Group Incorporated	NO	1
							Archwell Health Professional Services of								
		00000	88-1285211	.			Nevada. P.C.	NV	NI A	Physician(s) Owned	Influence	0.000	UnitedHealth Group Incorporated	NO	1
							ArchWell Health Professional Services of			, ,					
		00000	86-3222071				North Carolina, P.C.	NC	NI A	Physician(s) Owned	Influence	0.000	UnitedHealth Group Incorporated	NO	<u> </u>

16.2

SCHEDULE Y

				PA		A - DE I AI	L OF INSURANC	, – [JOLL	HING COMPANT	3131EW				
1	2	3	4	5	6	7	8	9	10	11	12	13	14	15	16
											Type	If		,	
											of Control	Control			
											(Ownership,	is		ls an	
									D 1 11						
						Name of Securities			Relation-		Board,	Owner-		SCA	
						Exchange		Domi-	ship		Management,	ship		Filing	
		NAIC				if Publicly Traded	Names of	ciliary	to		Attorney-in-Fact,	Provide		Re-	
Group		Company	ID	Federal		(U.S. or	Parent, Subsidiaries	Loca-	Reporting	Directly Controlled by	Influence,	Percen-	Ultimate Controlling	quired?	
Code	Group Name	Code	Number	RSSD	CIK	International)	Or Affiliates	tion	Entity	(Name of Entity/Person)	Other)	tage	Entity(ies)/Person(s)	(Yes/No)	*
	5.1.ap						ArchWell Health Professional Services of		,	ArchWell Health Professional Services		9-		(,,	
		00000	86-3190019				Oklahoma. LLC	OK	NIA	Holding Co.	Ownership	100.000	UnitedHealth Group Incorporated	NO	1
		00000	85-0496329				ArchWell Health, LLC	DE	NIA	Optum Growth Partners, LLC	Ownership	99.600	UnitedHealth Group Incorporated	NO	
		00000	46-4843100				Arise Physician Group	TX	NIA	SCA Austin Holdings. LLC	Ownership.	100.000	UnitedHealth Group Incorporated	NO	
		00000	86-0813232				Arizona Physicians IPA, Inc.	AZ	IA	UnitedHealthcare, Inc.	Ownership	100.000	UnitedHealth Group Incorporated	NO	
		00000	75-2055800				Arlington Surgery Center, LLC	TX	NIA	Surgical Care Affiliates, LLC	Influence	0.000	.UnitedHealth Group Incorporated	NO	
		00000	33-0658815				ARTA Western California, Inc.	CA	NIA	Physician(s) Owned	Influence	0.000	UnitedHealth Group Incorporated	NO	1
		00000	46-3907136				ASC Holdings of New Jersey, LLC	NJ	NIA	SC Affiliates, LLC	Ownership	80.410	UnitedHealth Group Incorporated	NO	
			95-4348431				ASC Network, LLC	DE	NIA			100.000		NO	
		00000								Surgical Care Affiliates, LLC	Ownership		UnitedHealth Group Incorporated		
		00000	. 04–3403101				Aspectus, Inc.	MA	NIA	Reliant Medical Group, Inc.	Ownership	100.000	UnitedHealth Group Incorporated	NO	1
							Associação Lusíadas Knowledge Center — Health			Clínica Médico Cirúrgica de Santa Tecla,		05.000			
		00000					Education and Research	PRT	NI A	S.A	Ownership	25.000	UnitedHealth Group Incorporated	NO	
							Associação Lusíadas Knowledge Center — Health								
		00000					Education and Research	PRT	NI A	Lusíadas, SGPS, S.A.	Ownership	25.000	.UnitedHealth Group Incorporated	NO	
							Associação Lusíadas Knowledge Center — Health								
		00000					Education and Research	PRT	NI A	CLISA — Clínica de Santo António, S.A	Ownership	25.000	.UnitedHealth Group Incorporated	NO	
							Associação Lusíadas Knowledge Center — Health								
		00000					Education and Research	PRT	NI A	Lusíadas, S.A.	Ownership	25.000	UnitedHealth Group Incorporated	NO	
		00000	87-1477698				ASV-HOPCo-SCA Cornerstone, LLC	FL	NI A	PPH Holdings, LLC	Ownership	100.000	UnitedHealth Group Incorporated	NO	
		00000	87-3912899				ASV-HOPCo-SCA Florida, LLC	FL	NI A	SCA-First Coast, LLC	Ownership	39.220	UnitedHealth Group Incorporated	NO	2
		0000Q					Atrius Health, Inc.	MA	NI A	Physician(s) Owned	Influence	0.000	UnitedHealth Group Incorporated	NO	1
		00000	87-1803974				Atrius MSO, LLC	DE	NI A	Collaborative Care Holdings, LLC	Ownership	100.000	UnitedHealth Group Incorporated	NO	
		00000	47-0990056				Audax Health Solutions, LLC	DE	NI A	Rally Health, Inc.	Ownership	100.000	UnitedHealth Group Incorporated	NO	
		00000	87-1746405				Aventura Medical Tower Surgery Center, LLC	FL	NI A	SCA Aventura Holdings, LLC	Ownership.	51,000	UnitedHealth Group Incorporated	NO	
		00000	84-5191428				Avery Parent Holdings, Inc.	DE	NI A	OptumHealth Holdings, LLC	Ownership	91.265	UnitedHealth Group Incorporated	NO	
		00000	20-4057813				Aveta Inc.	DE	NI A	Collaborative Care Holdings, LLC	Ownership	100.000	UnitedHealth Group Incorporated	NO	
		00000	30-0842394				AxelaCare Intermediate Holdings, LLC	DE	NIA	OptumRx. Inc.	Ownership	100.000	UnitedHealth Group Incorporated	NO	
		00000	61-1708598				AxelaCare, LLC	DE	NIA	AxelaCare Intermediate Holdings, LLC	Ownership	100.000	UnitedHealth Group Incorporated	NO	
		00000	72-1097827				B.R.A.S.S. Partnership in Commendam	LA	NI A	Surgery Center Holding, LLC	Ownership	61.190	UnitedHealth Group Incorporated	NO	
		00000	98-1462787				Banmédica Colombia S.A.S.	COL	NIA	Banmédica Internacional SpA	Ownership	100.000	UnitedHealth Group Incorporated	NO	
		00000	98-1444151				Banmédica Internacional SpA	CHL	NI A	Banmédica S.A.	Ownership	99.000	UnitedHealth Group Incorporated	NO	
		00000	98-1444151				Banmédica Internacional SpA	CHL	NIA	Saden S.A.	Ownership	1.000	UnitedHealth Group Incorporated	NO	
		00000	98-1444127				Banmédica S.A.	CHL	NIA	Bordeaux Holding SpA	Ownership	99.390	UnitedHealth Group Incorporated	NO	
		00000	47-2083076				Beach Surgical Holdings II, LLC	CA	NIA	SCA Surgicare of Laguna Hills, LLC	Ownership	49.000	UnitedHealth Group Incorporated UnitedHealth Group Incorporated	NO	2
		00000	47-4504390					CA	NIA	Curginary of La Vota 175	Ownership	61.730		NO	
		00000	37-1708521				Beach Surgical Holdings III, LLC Beach Surgical Holdings LLC		NIA	Surgicare of La Veta, Inc.	Ownership		UnitedHealth Group Incorporated	NO NO	·····
		00000	3/-1/08321	-			beach Surgical norungs LLC	CA	NI A	SCA Surgicare of Laguna Hills, LLC	owner strip	49.000	UnitedHealth Group Incorporated	INO	2
		00000	00 0045005				D W II 1 0 2 2	0.1		MH Physician Three Holdco, a Medical		400 000	lu :	1 ,,,	
		00000	33-0645967				Beaver Medical Group, P.C.	CA	NI A	Corporation	Ownership	100.000	UnitedHealth Group Incorporated	NO	1
		00000	. 88-0267857				Behavioral Healthcare Options, Inc.	NV	NIA	Sierra Health Services, Inc.	Ownership	100.000	UnitedHealth Group Incorporated	NO	
		00000	04-3316367				Behavioral Solutions, P.C.	MA	NI A	Physician(s) Owned	Influence	0.000	.UnitedHealth Group Incorporated	NO	1
			1				Benefit Administration for the Self Employed,							1 '	
		00000	42-1485537	-			L.L.C	IA	NI A	HealthMarkets, LLC	Ownership	100.000	UnitedHealth Group Incorporated	NO	
		00000	46-1134506				Benefitter Insurance Solutions, Inc	DE	NI A	HealthMarkets Insurance Agency, Inc	Ownership	100.000	UnitedHealth Group Incorporated	NO	
							Bergen-Passaic Cataract Laser and Surgery							,	
		00000	22-2848531				Center, LLC	DE	NI A	Virtua-SCA Holdings, LLC	Ownership	53.631	UnitedHealth Group Incorporated	NO	2
		00000	47-4349079	.			Better Health Value Network, LLC	WA	NI A	Physician(s) Owned	Influence	0.000	UnitedHealth Group Incorporated	NO	1
		00000	22-3858211				Bexar Imaging Center, LLC	TX	NI A	WellMed Networks, Inc.	Ownership	100.000	UnitedHealth Group Incorporated	NO	1
		00000	l				Bind Re, Inc.	AZ	NI A		Ownership	100.000	UnitedHealth Group Incorporated	NO	l
										Bind Benefits, Inc				1	
		00000	63-0984076	.1	l		Birmingham Outpatient Surgery Center, Ltd	AL	NI A	,	Ownership	32.352	UnitedHealth Group Incorporated	NO	2
		00000	63-0847380	1			Birmingham Outpatient Surgical Center, LLC	DE	NI A	Surgery Center Holding, LLC	Ownership	100.000	UnitedHealth Group Incorporated	NO] <u>-</u>
		00000	47-4758895				Bloomfield ASC, LLC	CT	NIA	SCA Bloomfield Holdings, LLC	Ownership	49.000	UnitedHealth Group Incorporated	NO	2
		00000	62-1530122				Blue Ridge Day Surgery Center, L.P.	TN	NIA	Blue Ridge GP, LLC	Ownership	34.635	UnitedHealth Group Incorporated	NO	2
			27-2241593				Blue Ridge GP, LLC	NC	NIA	SCA-Blue Ridge, LLC	Ownership		UnitedHealth Group Incorporated	NO	·····
		00000	1 21-224 1093				Dide niuge UF, LLC	INU	NI A	JOUNTDING HINGE, LLU	Owner and b		.jointeunearth broup incorporated	INU	

16.3

SCHEDULE Y

				FAN	. 1 1/	4 - DE I AI	L OF INSURANC	, –	JOLL	HING COMPAIN I	SISIEIVI				
1	2	3	4	5	6	7	8	9	10	11	12	13	14	15	16
											Type	If			
											of Control	Control			
											(Ownership,	is		ls an	
									D 1 "						
						Name of Securities			Relation-		Board,	Owner-		SCA	
						Exchange		Domi-	ship		Management,	ship		Filing	
		NAIC				if Publicly Traded	Names of	ciliary	to		Attorney-in-Fact,	Provide		Re-	
Group		Company	ID	Federal		(U.S. or	Parent, Subsidiaries	Loca-	Reporting	Directly Controlled by	Influence,	Percen-	Ultimate Controlling	quired?	
Code	Group Name	Code	Number	RSSD	CIK	International)	Or Affiliates	tion	Entity	(Name of Entity/Person)	Other)	tage	Entity(ies)/Person(s)	(Yes/No	*
	•					•	Boca Raton Outpatient Surgery & Laser Center,			, , ,	,	Ť	, , , , , , , , , , , , , , , , , , , ,	i	
		00000	65-0241934	l			LTD.	FL	NI A	Surgery Center of Boca Raton, Inc	Ownership	24.000	UnitedHealth Group Incorporated	NO	2
		00000	46-4213826	l			Body Image Therapy Center Intensive LLC	MD	NI A	Refresh Mental Health, Inc.	Ownership	100.000	UnitedHealth Group Incorporated	NO	.]'
		00000	98-1396690				Bordeaux (Barbados) Holdings I, SRL	BRB	NI A	FrontierMEDEX US, Inc.	Ownership	100.000	UnitedHealth Group Incorporated	NO	.]
		00000	98-1396559				Bordeaux (Barbados) Holdings II, SRL	BRB	NI A	Bordeaux (Barbados) Holdings I, SRL	Ownership	100.000	UnitedHealth Group Incorporated	NO	
		00000	98-1403634	l			Bordeaux (Barbados) Holdings III, S.r.I	BRB	NI A	UHG Holdings UK IV Limited	Ownership	100.000	UnitedHealth Group Incorporated	NO	
		00000	98-1398490				Bordeaux Holding SpA	CHL	NI A	Aquitania Chilean Holding SpA	Ownership	100.000	UnitedHealth Group Incorporated	NO	
		00000	82-3147824				Bordeaux International Holdings, Inc.	DE	NI A	UnitedHealth Group Incorporated	Ownership	100.000	UnitedHealth Group Incorporated	NO	
		00000	98-1390574				Bordeaux UK Holdings I Limited	GBR	NI A	FrontierMEDEX US, Inc.	Ownership	96.705	UnitedHealth Group Incorporated	NO	
		00000	98-1390574				Bordeaux UK Holdings I Limited	GBR	NI A	Bordeaux International Holdings, Inc	Ownership	3.295	UnitedHealth Group Incorporated	NO	
		00000	98-1391914				Bordeaux UK Holdings II Limited	GBR	NI A	Bordeaux UK Holdings Limited	Ownership	100.000	UnitedHealth Group Incorporated	NO	
		00000	98-1389224				Bordeaux UK Holdings III Limited	GBR	NI A	Bordeaux UK Holdings II Limited	Ownership	100.000	UnitedHealth Group Incorporated	NO	
										Amil Assistência Médica Internacional S.A.	·				
		00000	98-1112673				Bosque Medical Center Ltda.	BRA	NI A		Ownership	83.089	UnitedHealth Group Incorporated	NO	
										Esho — Empresa de Serviços Hospitalares					
		00000	98-1112673				Bosque Medical Center Ltda.	BRA	NI A	S.A	Ownership	16.911	UnitedHealth Group Incorporated	NO	
		00000	20-2387834				Brandon Ambulatory Surgery Center, LC	FL	NI A	Endoscopy Center Affiliates, Inc.	Ownership	1.000	UnitedHealth Group Incorporated	NO	
		00000	20-2387834				Brandon Ambulatory Surgery Center, LC	FL	NI A	SCA-Brandon, LLC	Ownership	95.880	UnitedHealth Group Incorporated	NO	
		00000	20-2387834				Brandon Ambulatory Surgery Center, LC	FL	NI A	SC Affiliates, LLC	Ownership	3.120	UnitedHealth Group Incorporated	NO	
		00000	90-0884047				BriovaRx Infusion Services 102, LLC	DE	NI A	Optum Infusion Services 500, Inc	Ownership	100.000	UnitedHealth Group Incorporated	NO	
		00000	11-3647935				BriovaRx of Florida, Inc.	DE	NI A	OptumRx PBM of Illinois, Inc	Ownership	100.000	UnitedHealth Group Incorporated	NO	
		00000	01-0516051				BriovaRx of Maine, Inc.	ME	NI A	OptumRx PBM of Illinois, Inc.	Ownership	100.000	UnitedHealth Group Incorporated	NO	
		00000	27-3331130				BriovaRx of Massachusetts, LLC	MA	NI A	OptumRx PBM of Illinois, Inc	Ownership	100.000	UnitedHealth Group Incorporated	NO	
		00000	47-4278378				Cabin Enterprises, LLC	DE	NI A	Cabin Holdings, LLC	Ownership	100.000	UnitedHealth Group Incorporated	NO	
		00000	47-4264867				Cabin Holdings, LLC	DE	NI A	United HealthCare Services, Inc	Ownership	100.000	UnitedHealth Group Incorporated	NO	
							California Medical Group Insurance Company,								
		00000	20-1711131				Risk Retention Group	AZ	NI A	OptumCare Management, LLC	Ownership	67.010	UnitedHealth Group Incorporated	NO	
		00000	81-0881243				California Spring Holdings, PC	CA	NI A	Physician(s) Owned	Influence	0.000	UnitedHealth Group Incorporated	NO	1
		00000	52-1597478				Camp Hill Ambulatory Centers	PA	NI A	Endoscopy Center Affiliates, Inc	Ownership	1.000	.UnitedHealth Group Incorporated	NO	2
		00000	52-1597478				Camp Hill Ambulatory Centers	PA	NI A	Camp Hill-SCA Centers, LLC	Ownership	99.000	UnitedHealth Group Incorporated	NO	2
		00000	52-1597484				Camp Hill-SCA Centers, LLC	DE	NI A	SC Affiliates, LLC	Ownership	100.000	. UnitedHealth Group Incorporated	NO	
		00000	27-3955254				Capital City Medical Group, L.L.C.	LA	NI A	UnitedHealthcare, Inc.	Ownership	100.000	UnitedHealth Group Incorporated	NO	'
		00000	14-1940881				Capstone Behavioral Health, Inc.	NE	NI A	Refresh Mental Health, Inc.	Ownership	100.000	. UnitedHealth Group Incorporated	NO	'
		00000	47-1130641				Carbondale Counseling Associates LLC	IL	NI A	Physician(s) Owned	Influence	0.000	.UnitedHealth Group Incorporated	NO	1
		00000					Cardinal Holding Company, LLC	DE	NI A	Collaborative Care Holdings, LLC	Ownership	100.000	UnitedHealth Group Incorporated	NO	
							Care Improvement Plus of Texas Insurance								
0707 U	InitedHealth Group Incorporated	12558	45-4976934				Company	TX	IA	XLHealth Corporation	Ownership	100.000	UnitedHealth Group Incorporated	NO	
							Care Improvement Plus South Central Insurance								
0707 L	InitedHealth Group Incorporated	12567	20-3888112				Company	AR	IA	XLHealth Corporation	Ownership	100.000	UnitedHealth Group Incorporated	NO	
							Care Improvement Plus Wisconsin Insurance								
0707 L	InitedHealth Group Incorporated	14041	27-5038136				Company	WI	IA	XLHealth Corporation	Ownership	100.000	UnitedHealth Group Incorporated	NO	
		00000	83-0585009				Care Logistics, LLC	DE	NI A	Penzo Enterprises, LLC	Ownership	100.000	UnitedHealth Group Incorporated	NO	
		00000					CareMount Dental Member, LLC	DE	NI A	CareMount Health Solutions, LLC	Ownership	100.000	UnitedHealth Group Incorporated	NO	
		00000					CareMount Health Solutions ACO, LLC	NY	NI A	CareMount Medical, P.C.	Ownership	100.000	UnitedHealth Group Incorporated	NO	1
		00000	83-3555743				CareMount Health Solutions Employer, LLC	DE	NIA	CareMount Holding, LLC	Ownership	1.000	UnitedHealth Group Incorporated	NO	
		00000	83-3555743				CareMount Health Solutions Employer, LLC	DE	NI A	CareMount Health Solutions, LLC	Ownership	99.000	UnitedHealth Group Incorporated	NO	
		00000	38-4103290				CareMount Health Solutions, LLC	DE	NIA	Collaborative Care Holdings, LLC	Ownership	16.320	UnitedHealth Group Incorporated	NO	
		00000	38-4103290				CareMount Health Solutions, LLC	DE	NI A	Cardinal Holding Company, LLC	Ownership	63.680	UnitedHealth Group Incorporated	NO	
		00000	82-1419537				CareMount Holding, LLC	NY	NIA	CareMount Health Solutions, LLC	Ownership	100.000	UnitedHealth Group Incorporated	NO	
		00000	13-3544120				CareMount Medical, P.C.	NY	NI A	Physician(s) Owned	Influence	0.000	UnitedHealth Group Incorporated	NO	1
		00000	84-3984124				CareMount Value Partners IPA, LLC	NY	NIA	CareMount Health Solutions, LLC	Ownership	100.000	UnitedHealth Group Incorporated	NO	
		00000	56-1780933				Carolina Behavioral Care, P.A.	NC	NI A	Physician(s) Owned	Influence	0.000	UnitedHealth Group Incorporated	NO	
		00000	52-2072546				Carroll Counseling Center LLC	MD	NIA	Physician(s) Owned	Influence	0.000	UnitedHealth Group Incorporated	NO	
1		00000	98-1328471	l			Casa de Saúde Santa Therezinha Ltda	BRA	NI A	Hospital Alvorada Taguatinga Ltda.	Ownership	100.000	UnitedHealth Group Incorporated	NO	1

				LWVII	A-DLIA	IL OF INSURANC	'L I	IOLL	THE COMIT AIR I	O I O I LIVI				
1	2	3	4	5 6	7	8	9	10	11	12	13	14	15	16
	_					, and the second	·			Type	If			
										of Control	Control			
													la an	
								.		(Ownership,	is		ls an	
					Name of Securities			Relation-		Board,	Owner-		SCA	
					Exchange		Domi-	ship		Management,	ship		Filing	
		NAIC			if Publicly Traded	Names of	ciliary	to		Attorney-in-Fact,	Provide		Re-	
Group		Company	ID	Federal	(U.S. or	Parent, Subsidiaries	Loca-	Reporting	Directly Controlled by	Influence,	Percen-	Ultimate Controlling	quired?	
Code	Group Name	Code	Number	RSSD CIK	International)	Or Affiliates	tion	Entity	(Name of Entity/Person)	Other)	tage	Entity(ies)/Person(s)	(Yes/No	*
	•				<i>'</i>				Esho — Empresa de Serviços Hospitalares	'		, , , , , ,		
		00000	98-1328471			Casa de Saúde Santa Therezinha Ltda.	BRA	NI A	S.A	Ownership	0.000	UnitedHealth Group Incorporated	NO	
		00000	82-5207935			Castle Rock SurgiCenter, LLC	CO	NI A	SCA-Castle Rock, LLC	Ownership	51.000	UnitedHealth Group Incorporated	NO	
		00000	20-5807941			Catalyst360, LLC	DE	NI A	Optum Services, Inc.	Ownership	100.000	UnitedHealth Group Incorporated	NO	
						, , , , , , , , , , , , , , , , , , , ,			UnitedHealthcare International VIII S.à					
		00000	98-1325466			Catamaran 2 Unlimited Company	IRL	NI A	r.l	Ownership	100.000	UnitedHealth Group Incorporated	NO	
						Catamaran Finance (Ireland) Unlimited Company								
		00000					IRL	NI A	Catamaran S.á.r.I.	Ownership	100.000	UnitedHealth Group Incorporated	NO	
									UnitedHealthcare International II S.á r.I.					
		00000	98-1069737			Catamaran S.á.r.I.	LUX	NI A		Ownership	100.000	UnitedHealth Group Incorporated	NO	
		00000	82-1715584			CCEC Anesthesia Management, LLC	TX	NI A	Corpus Christi Endoscopy Center, L.L.P.	Ownership	_100.000	UnitedHealth Group Incorporated	NO	2
		00000	I			CDC Holdings Colombia S.A.S.	COL	NI A	Bordeaux UK Holdings II Limited	Ownership.	100.000	UnitedHealth Group Incorporated	NO	
		00000	85-3868373			Cedar Park JV Partners, LLC	TX	NI A	SCA Cedar Park Holdings, LLC	Ownership	43.700	UnitedHealth Group Incorporated	NO	2
		00000	27-2533497			Cedar Park Surgery Center, LLC	TX	NI A	Cedar Park JV Partners, LLC	Ownership	35.500	UnitedHealth Group Incorporated	NO	2
		00000	27-2533497			Cedar Park Surgery Center, LLC	TX	NI A	SCA Cedar Park Holdings, LLC	Ownership	19.660	UnitedHealth Group Incorporated	NO	2
						Cemed Care — Empresa de Atendimento Clínico			Esho — Empresa de Serviços Hospitalares					
		00000	98-1111491		_	Geral Ltda.	BRA	NI A	S.A	Ownership	0.000	UnitedHealth Group Incorporated	NO	J
						Cemed Care — Empresa de Atendimento Clínico			Amil Assistência Médica Internacional S.A.					
		00000	98-1111491		_	Geral Ltda.	BRA	NI A		Ownership	100.000	UnitedHealth Group Incorporated	NO	J
		00000				Center for Quality Improvement, LLC	DE	NI A.	OptumRx Holdings, LLC	Ownership	100.000	UnitedHealth Group Incorporated	NO	
						Center for Restorative Surgery at Maple								
		00000	85-3324771			Grove. LLC	MN	NI A	SCA Maple Grove Holdings, LLC	Ownership	52.023	UnitedHealth Group Incorporated	NO	2
									MH Physician Three Holdco, a Medical			1		
		00000	33-0483510			Centers for Family Medicine, GP	CA	NI A	Corporation	Ownership.	99.000	UnitedHealth Group Incorporated	NO	1
		00000	I			CentrifyHealth, LLC	DE	NI A	UnitedHealth Group Incorporated	Ownership	100.000	UnitedHealth Group Incorporated	NO	
						Centro de Entrenamiento Capacitación en								
		00000				Reanimación SpA	CHL	NI A	Clínica Dávila y Servicios Médicos S.p.A.	Ownership	99.000	UnitedHealth Group Incorporated	NO	
						Centro de Entrenamiento Capacitación en								
		00000				Reanimación SpA	CHL	NI A	Servicios Integrados de Salud Ltda.	Ownership	1.000	UnitedHealth Group Incorporated	NO	
						Centro de Servicios Compartidos Banmédica SpA								
		00000	98-1450490				CHL	NI A	Banmédica S.A.	Ownership	99.900	UnitedHealth Group Incorporated	NO	
						Centro de Servicios Compartidos Banmédica SpA								
		00000	98-1450490			· · ·	CHL	NI A	Constructora Inmobiliaria Magapog S.A	Ownership	0.100	UnitedHealth Group Incorporated	NO	
		00000				Centro Médico Hospitalar Pitangueiras Ltda.	BRA	NI A	Hospital Alvorada Taguatinga Ltda.	Ownership	0.000	UnitedHealth Group Incorporated	NO	
7		1	1		1			1	Esho — Empresa de Serviços Hospitalares			1	1	
<u> </u>		00000	1		.	Centro Médico Hospitalar Pitangueiras Ltda.	BRA	NI A	S.A	Ownership	100.000	UnitedHealth Group Incorporated	NO	ļ
		00000	98-1457197			Centro Odontológico Americano S.A.C.	PER	NI A	Pacífico S.A. Entidad Prestadora de Salud.	Ownership	80.000	UnitedHealth Group Incorporated	NO	
[00000	98-1451635		.	Centromed Quilpué S.A.	CHL	NI A	Administradora Médica Centromed S.A	Ownership	93.450	UnitedHealth Group Incorporated	NO	ļ
		00000				Centros Médicos y Dentales Multimed Ltda	CHL	NI A	Omesa SpA	Ownership	99.990	UnitedHealth Group Incorporated	NO	
[00000	1		.	Centros Médicos y Dentales Multimed Ltda	CH L	NI A	Clínica Dávila y Servicios Médicos S.p.A.	Ownership	0.010	UnitedHealth Group Incorporated	NO	ļl
0707	UnitedHealth Group Incorporated	42765	42-1194107			Centurion Casualty Company	NE	IA	Specialty Benefits, LLC	Ownership	100.000	UnitedHealth Group Incorporated	NO	
		00000	46-1454664	.		Channel Islands Surgicenter Properties, LLC	DE	NI A	SCA Holding Company, Inc.	Ownership	62.743	UnitedHealth Group Incorporated	NO	
						Charleston Surgery Center Limited Partnership		1	1					
		00000	58-1709761				SC	NI A	SCA-Charleston, LLC	Ownership	25.056	UnitedHealth Group Incorporated	NO	2
		00000	56-1449531			Charlotte Surgery Center, LLC	NC	NI A	Charlotte-SC, LLC	Ownership	16.279	UnitedHealth Group Incorporated	NO	2
 		00000	62-1262567	.	.	Charlotte-SC, LLC	DE	NI A	SC Affiliates, LLC	Ownership	100.000	UnitedHealth Group Incorporated	NO	
		00000	82-4075002			Chatham Orthopaedic ASC, LLC	GA	NI A	SCA-Chatham, LLC	Ownership	15.000	UnitedHealth Group Incorporated	NO	2
		00000	26-2389638	.	.	Childrens Surgery Center LLC	FL	NI A	SCA-Central Florida, LLC	Ownership	51.000	UnitedHealth Group Incorporated	NO	
		00000	87-2440218			Cielo House, Înc.	CA	NI A	Physician(s) Owned	Influence	0.000	UnitedHealth Group Incorporated	NO	1
		00000	62-1510209	.	.	Citrus Regional Surgery Center, L.P.	TN	NI A	SCA-Citrus, Inc.	Ownership	57.000	UnitedHealth Group Incorporated	NO	
		00000	27-0204579	.		Claims Management Systems, Inc.	FL	NI A	Solstice Benefits, Inc.	Ownership	100.000	UnitedHealth Group Incorporated	NO	
		00000	20-3742012	.		Cleburne Surgical Center, LLC	TX	NI A	Surgical Care Affiliates, LLC	Influence	0.000	UnitedHealth Group Incorporated	NO	
 		00000	98-1459640		.	Clínica Alameda SpA	CHL	NI A	Saden S.A.	Ownership	0.200	UnitedHealth Group Incorporated	NO	
		00000	98-1459640			Clínica Alameda SpA	CHL	NI A	Vida Integra S.p.A.	Ownership	99.800	UnitedHealth Group Incorporated	NO	J

				PA	KI 17	4 - DE I AI	L OF INSURANCE	·⊏ ſ	JOLL	ING COMPANT	3131EIVI				
1	2	3	4	5	6	7	8	9	10	11	12	13	14	15	16
	-				-			-			Type	If		'- '	
											of Control	Control		'	
											(Ownership,	is		ls an	
						Name of Securities			Relation-		Board,	Owner-		SCA	
						Exchange		Domi-	ship		Management,	ship		Filina	
		NAIC					Names of							5	
		NAIC	ın			if Publicly Traded	Names of	ciliary	to	D: # 0 / # 11	Attorney-in-Fact,	Provide	1.11.1 1 0 1 11.1	Re-	
Group		Company	, ID	Federal	0114	(U.S. or	Parent, Subsidiaries	Loca-	Reporting	Directly Controlled by	Influence,	Percen-	Ultimate Controlling	quired?	
Code	Group Name	Code	Number	RSSD	CIK	International)	Or Affiliates	tion	Entity	(Name of Entity/Person)	Other)	tage	Entity(ies)/Person(s)	(Yes/No)	4
		00000	98-1443171				Clínica Bío Bío SpA	CHL	NI A	Banmédica S.A.	Ownership	0.000	UnitedHealth Group Incorporated	NO	
		00000	98-1443171				Clínica Bío Bío SpA	CHL	NI A	Inversiones Clínicas Santa María SpA	Ownership	100.000	UnitedHealth Group Incorporated	NO	
		00000	98-1442191				Clínica Ciudad del Mar S.A.	CHL	NI A	Inversiones Clínicas Santa María SpA	Ownership	100.000	UnitedHealth Group Incorporated	NO	
		00000	. 98-1442191				Clínica Ciudad del Mar S.A.	CHL	NIA	Banmédica S.A. Banmédica S.A.	Ownership	0.000	UnitedHealth Group Incorporated	NO	
		00000	98-1446132 98-1446132				Clínica Dávila y Servicios Médicos S.p.A	CHL	NIA	Clínica Santa María S.p.A.	Ownership	99.998	UnitedHealth Group Incorporated	NO	
		00000	90-1440132				Clínica Dávila y Servicios Médicos S.p.A Clínica del Country S.A.S	COL	NIA	Banmédica Internacional SpA	Ownership	0.002 50.000	UnitedHealth Group Incorporated UnitedHealth Group Incorporated	NO	
		00000					Clinica del Country S.A.S.	COL	NIA	CDC Holdings Colombia S.A.S.	Ownership	50.000	UnitedHealth Group Incorporated	NO	
		00000					Clínica Médico Cirúrgica de Santa Tecla, S.A.	UL	NI A	CDC Hordings Colombia 5.A.S.	Owner Strip		onitednearth Group Incorporated	INU	
		00000	98-1350667				orimioa meurou orrurgida de banta redia, 5.A.	PRT	NIA	Lusíadas, SGPS, S.A.	Ownership	96.330	UnitedHealth Group Incorporated	NO	
		00000	98-1462343				Clínica San Felipe S.A.	PER	NIA	Pacífico S.A. Entidad Prestadora de Salud	Owner Strip	93.740	UnitedHealth Group Incorporated	NO	
		00000	98-1455936				Clínica Sánchez Ferrer S.A.	PER	NIA	Pacífico S.A. Entidad Prestadora de Salud .	Ownership	100.000	UnitedHealth Group Incorporated	NO	
		00000	98-1442754				Clínica Santa María S.p.A.	CHL	NIA	Banmédica S.A.	Ownership	99.510	UnitedHealth Group Incorporated	NO	
		00000	98-1442745				Clínica Vespucio S.A.	CHL	NIA	Inversiones Clínicas Santa María SpA	Ownership	100.000	UnitedHealth Group Incorporated	NO	
		00000	98-1442745				Clínica Vespucio S.A.	CHL	NIA	Banmédica S.A.	Ownership	0.000	UnitedHealth Group Incorporated	NO	
		00000	46-2879718				Clinical Partners of Colorado Springs, LLC	CO	NI A	OptumCare Colorado, LLC	Ownership.	50.000	UnitedHealth Group Incorporated	NO	
		00000	20-2236024				Clinton Partners. LLC	MI	NIA	HFHS-SCA Holdings, LLC	Ownership	52.800	UnitedHealth Group Incorporated	NO	2
		00000	98-1350671				CLISA — Clínica de Santo António, S.A.	PRT	NI A.	Lusíadas, SGPS, S.A.	Ownership	90.000	UnitedHealth Group Incorporated	NO	
							CMO — Centro Médico de Oftalmologia S/S Ltda.							1	
		00000	98-1337968					BRA	NI A	Hospital Alvorada Taguatinga Ltda	Ownership	99.000	UnitedHealth Group Incorporated	NO	J
							CMO — Centro Médico de Oftalmologia S/S Ltda.			Lotten-Eyes Oftalmologia Clinica e				1	
		00000	98-1337968					BRA	NI A	Cirurgica Ltda.	Ownership	1.000	UnitedHealth Group Incorporated	NO	
							CMS — Central de Manipulação e Serviços			Esho — Empresa de Serviços Hospitalares				'	
		00000	98-1277015				Farmacêuticos Ltda.	BRA	NI A	S.A	Ownership	0.010	UnitedHealth Group Incorporated	NO	
							CMS — Central de Manipulação e Serviços			COI — Clínicas Oncológicas Integradas S.A.				'	
		00000	98-1277015				Farmacêuticos Ltda.	BRA	NI A		Ownership	99.990	UnitedHealth Group Incorporated	NO	
							Coalition for Advanced Pharmacy Services,								
		00000	27-1193028				Inc	DE	NI A	OptumRx Health Solutions, LLC	Ownership	93.266	UnitedHealth Group Incorporated	NO	
							Coalition for Advanced Pharmacy Services,								
		00000	27-1193028				Inc	DE	NI A	Optum Hospice Pharmacy Services, LLC	Ownership	1.277	UnitedHealth Group Incorporated	NO	
							Coalition for Advanced Pharmacy Services,							ļ !	
		00000	27-1193028				Inc	DE	NI A	OptumRx Home Delivery of Ohio, LLC	Ownership	0.116	UnitedHealth Group Incorporated	NO	
							Coalition for Advanced Pharmacy Services,							ļ !	
		00000	27-1193028				Inc.	DE	NIA	OptumRx PBM of Maryland, LLC	Ownership	5.341	UnitedHealth Group Incorporated	NO	
		00000	. 54-1565791				Coastal Counseling Center, Inc.	VA	NIA	Refresh Mental Health, Inc.	Ownership	100.000	UnitedHealth Group Incorporated	NO	
		00000	98-1444067				Cobranzas Banmédica SpA	CHL	NIA	Saden S.A	Ownership	0.000	UnitedHealth Group Incorporated	NO	·····
		00000	. 98–1444067				Cobranzas Banmédica SpA	<u>C</u> HL	NIA	Dariiileu1ca S.A.	Ownership	100.000	UnitedHealth Group Incorporated	NO	
		00000	20-3056794				Cognitive-Behavioral Therapy Center of Western North Carolina, P.A.	NC	NIA	Physician(s) Owned	Influence	0.000	UnitedHealth Group Incorporated	NO	4
		00000	20-3030794				mestern north carolina, r.a.	INU	NI A	Esho — Empresa de Serviços Hospitalares	initiuence	v.vvv	on teunearth Group incorporated	INU	
		00000	98-1276040				COI — Clínicas Oncológicas Integradas S.A	BRA	NIA	c v	Ownership	100.000	UnitedHealth Group Incorporated	NO	
		00000	27-2337616				Collaborative Care Holdings, LLC	DE	NIA	OptumHealth Holdings, LLC	Ownership	100.000	UnitedHealth Group Incorporated	NO	
		00000	27-2337487				Collaborative Care Services, Inc.	DE	NIA	Collaborative Care Holdings, LLC	Ownership	100.000	UnitedHealth Group Incorporated	NO	
		00000	45-2614005				Collaborative Gale Services, Inc.	NY	NIA	Collaborative Care Holdings, LLC	Ownership	100.000	UnitedHealth Group Incorporated	NO	
		00000	. 10 2014000				Colmedica Medicina Prepagada S.A.	COL	NIA	Constructora Inmobiliaria Magapog S.A.	Ownership.	0.000	UnitedHealth Group Incorporated	NO	
		00000	1				Colmedica Medicina Prepagada S.A.	COL	NIA	Banmédica S.A.	Ownership	76.270	UnitedHealth Group Incorporated	NO	
		00000	83-1529015				Colonial Outpatient Surgery Center, LLC	FL	NIA	SC Affiliates, LLC	Ownership.	14.000	UnitedHealth Group Incorporated	NO	
		00000	83-1529015				Colonial Outpatient Surgery Center, LLC	FL	NIA	SCA-Colonial Partners, LLC	Ownership	51.000	UnitedHealth Group Incorporated	NO	
							Colorado Innovative Physician Solutions, Inc.								
		00000	37-1636677	l			,,	CO	NI A	OptumCare Colorado, LLC	Ownership	100.000	UnitedHealth Group Incorporated	NO	J
		00000	84-1160450				Colorado Springs Surgery Center, Ltd.	CO	NI A	SCA-Colorado Springs, LLC	Ownership	95.000	UnitedHealth Group Incorporated	NO	
		00000	52-2052733				Columbia Counseling Center P.A.	MD	NI A	Physician(s) Owned	Influence	0.000	UnitedHealth Group Incorporated	NO	11
		00000	11-3647007				Comfort Care Transportation, LLC	TX	NIA	WellMed Medical Management, Inc.	Ownership	100.000	UnitedHealth Group Incorporated	NO	
		00000	32-0551188				Connect Medical, P.C.	NY	NI A	Physician(s) Owned	Influence	0.000	UnitedHealth Group Incorporated	NO	1

16.6

SCHEDULE Y

				PA		A - DE I AI	L OF INSURANC	J⊑ [JOLL	ING COMPANT	SISIEW				
1	2	3	4	5	6	7	8	9	10	11	12	13	14	15	16
	_							_			Type	If			
											of Control	Control			
											(Ownership,	is		ls an	
						Name of Securities			Relation-		Board,	Owner-		SCA	1
						Exchange		Domi-	ship		Management,	ship		Filina	1
		NAIC					Names of							5	1
		NAIC	ID.			if Publicly Traded	Names of	ciliary	to	D: " O . " !!	Attorney-in-Fact,	Provide	1.111: 1. 0. 1. 11:	Re-	
Group		Company	ID.	Federal	0114	(U.S. or	Parent, Subsidiaries	Loca-	Reporting	Directly Controlled by	Influence,	Percen-	Ultimate Controlling	quired?	_
Code	Group Name	Code	Number	RSSD	CIK	International)	Or Affiliates	tion	Entity	(Name of Entity/Person)	Other)	tage	Entity(ies)/Person(s)	(Yes/No)	
							Connecticut Surgery Center, Limited								1
		00000	. 06-1592173				Partnership	CT	NI A	Connecticut Surgical Center, LLC	Ownership	51.000	UnitedHealth Group Incorporated	NO	
							Connecticut Surgery Center, Limited					4 007			1
		00000	. 06-1592173				Partnership	CT	NI A	Surgical Care Affiliates, LLC	Ownership	1.637	UnitedHealth Group Incorporated	NO	
		00000	26-1313646				Connecticut Surgery Properties, LLC	DE	NIA	SC Affiliates, LLC	Ownership	100.000	UnitedHealth Group Incorporated	NO	
		00000	. 06-1156342				Connecticut Surgical Center, LLC	DE	NI A	Surgical Care Affiliates, LLC	Ownership	56.862	UnitedHealth Group Incorporated	NO	
		00000	46-0891463 26-1274092				ConnectYourCare, Inc.	DE	NIA	Optum Financial, Inc ConnectYourCare. Inc.	Ownership	100.000	UnitedHealth Group Incorporated	NO	
									NIA	Inmobiliaria Apoquindo 3600 Ltda.			UnitedHealth Group Incorporated		
		00000	98-1448720 98-1448720	1			Constructora Inmobiliaria Magapoq S.A Constructora Inmobiliaria Magapoq S.A	CHL	NIA	Banmédica S.A.	Ownership	0.100 99.900	UnitedHealth Group Incorporated UnitedHealth Group Incorporated	NO	
		00000	87-1134519				Cornerstone Surgery Center, LLC		NIA	SC Affiliates, LLC	Ownership	100.000	UnitedHealth Group Incorporated	NO	
		00000	20-2595593				Corpus Christi Endoscopy Center, L.L.P.	TX	NIA	SCA Pacific Holdings, Inc.	Ownership	18.500	UnitedHealth Group Incorporated	NO	2
		00000	20-2090090				Country Scan Ltda.		NIA	Patrimonio Autónomo Nueva Clínica	Ownership	51.800	UnitedHealth Group Incorporated	NO	4
		00000	75–2862780				Cross Timbers Surgery Center, LLC		NIA	Surgical Care Affiliates, LLC	Influence.	0.000	UnitedHealth Group Incorporated	NO	
		0000	52-2176762				Curaspan Health Group, Inc.	DE	NIA	naviHealth, Inc.	Ownership	100.000	UnitedHealth Group Incorporated	NO	
		00000	26-0080565				Cypress Care, Inc.	DE	NIA	Healthcare Solutions, Inc.	Ownership.	100.000	UnitedHealth Group Incorporated	NO	
		00000	63-1263704				Danbury Surgical Center, L.P.	GA	NIA	SunSurgery, LLC	Ownership.	2.189	UnitedHealth Group Incorporated	NO	2
		00000	63-1263704				Danbury Surgical Center, L.P.	GA	NI A	SCA Danbury Surgical Center, LLC	Ownership	32.647	UnitedHealth Group Incorporated	NO	2
		00000	41-1879063				David C. Anderholm, M.D., P.A.	MN	NIA	Physician(s) Owned	Influence	0.000	UnitedHealth Group Incorporated	NO	11
		00000	81-5101448				David Moen, M.D. P.C.	NY	NI A	Physician(s) Owned	Influence	0.000	UnitedHealth Group Incorporated	NO	1
		00000	85-3287029				David Moen, M.D., P.C.	CA	NIA	Physician(s) Owned	Influence	0.000	UnitedHealth Group Incorporated	NO	1
		00000	45-2380022				David R. Ferrell, M.D., P.C.	NV	NI A	Physician(s) Owned	Influence	0.000	UnitedHealth Group Incorporated	NO	1
		00000	11-2811353				Day-OP Center Of Long Island Inc.	NY	NIA	Physician(s) Owned	Influence	0.000	UnitedHealth Group Incorporated	NO	11
		00000	75-2790863				Day-Op Surgery Consulting Company, LLC	DE	NI A	ProHEALTH Medical Management, LLC	Ownership	100.000	UnitedHealth Group Incorporated	NO	
		00000	83-1396214				Daybreak Real Estate, LLC	TN	NI A	Refresh Mental Health, Inc.	Ownership	100.000	UnitedHealth Group Incorporated	NO	1
		00000	52-1811176				DBP Services of New York IPA, Inc.	NY	NI A	Dental Benefit Providers, Inc.	Ownership	100.000	UnitedHealth Group Incorporated	NO	
		00000	47-3322541				DBT and EMDR Specialists, P.A.	MN	NI A	Physician(s) Owned	Influence	0.000	UnitedHealth Group Incorporated	NO	1
							Dental Benefit Providers of California, Inc.								1
		00000	52-1452809					CA	IA	Dental Benefit Providers, Inc	Ownership	100.000	UnitedHealth Group Incorporated	NO	
0707	UnitedHealth Group Incorporated	52053	36-4008355				Dental Benefit Providers of Illinois, Inc	IL	IA	Dental Benefit Providers, Inc.	Ownership	100.000	UnitedHealth Group Incorporated	NO	
		00000	. 41-2014834				Dental Benefit Providers, Inc.	DE	NI A	United HealthCare Services, Inc	Ownership	100.000	UnitedHealth Group Incorporated	NO	
		00000					Denton Endoscopy Surgery Center, LLC	TX	NI A	Surgical Care Affiliates, LLC	Influence	0.000	UnitedHealth Group Incorporated	NO	
		00000	. 47-0926556				Denton Surgery Center, LLC	TX	NI A	Surgical Care Affiliates, LLC	Influence	0.000	.UnitedHealth Group Incorporated	NO	
		00000	82-1436601	-			Derry Surgical Center, LLC	NH	NI A	SCA-Derry, LLC	Ownership	72.000	UnitedHealth Group Incorporated	NO	
		00000	98-1460401				Diagnóstico Ecotomográfico Centromed Ltda	CHL	NI A	Administradora Médica Centromed S.A	Ownership	50.000	UnitedHealth Group Incorporated	NO	·
		00000	98-1460347	-			Diasnóstico por Imágenes Centromed Ltda	CHL	NI A	Administradora Médica Centromed S.A.	Ownership	93.340	UnitedHealth Group Incorporated	NO	
		00000	. 98-1460347				Diasnóstico por Imágenes Centromed Ltda	CHL	NI A	Centromed Quilpué S.A.	Ownership	6.660	UnitedHealth Group Incorporated	NO	·····
		00000	33-0292435	-			Digestive Disease Center, L.P	CA	NI A	Beach Surgical Holdings LLC	Ownership	51.000	UnitedHealth Group Incorporated	NO	2
		00000	00 4005700	1			D. I. I. II. I. I. I. I. I. I. I. I. I. I	DDA		Esho — Empresa de Serviços Hospitalares		400.000			
		00000	98-1285762	-			Dilab Medicina Nuclear Ltda.	BRA	NIA	S.A	Ownership	100.000	UnitedHealth Group Incorporated	NO	
		00000	27-4022876				Diplomat Blocker, LLC	DE	NIA	Diplomat Pharmacy, Inc.	Ownership	100.000	UnitedHealth Group Incorporated	NO	
		00000 00000	38-3453193 38-2063100	-			Diplomat Corporate Properties, LLC Diplomat Pharmacy, Inc.	. MI	NIA NIA	Diplomat Pharmacy, Inc.	Ownership	100.000	UnitedHealth Group Incorporated	NO NO	
		00000	30-2003 100				Diplomat Pharmacy, Inc.	- MI	NIA	Optumix notatings, LLC	owner strip	100.000	UnitedHealth Group Incorporated	[NU	
		00000	20-8576702	1			Distribution Center, LLC	MI	NI A	Diplomat Pharmacy, Inc.	Ownership	100.000	UnitedHealth Group Incorporated	NO	1
		00000	20-8576702					MI	NIA	Diplomat Pharmacy, Inc.	Ownership	100.000	UnitedHealth Group Incorporated	NO	
			20-3000000	1			Diplomat Specialty Pharmacy of Chicago, LLC Diplomat Specialty Pharmacy of Ft.	- M1	NI A	Dipional Marmacy, Inc.	- Owner SITP	100.000	. Uniteumeatin Group incorporated	INU	
		00000	26-0146551	1			Lauderdale, LLC	MI	NIA	Diplomat Pharmacy, Inc.	Ownership	100.000	UnitedHealth Group Incorporated	NO	1
		00000	45-3329728	1			Discovery Counseling & Consulting, LLC	VA	NIA	Refresh Mental Health, Inc.	Ownership	100.000	UnitedHealth Group Incorporated	NO	
		00000	30-0238641				Distance Learning Network, Inc.	VA DE	NIA	OptumHealth Holdings, LLC	Ownership	100.000	UnitedHealth Group Incorporated	NO	
		00000	47-2415159	1			divvyMED, LLC	DE	NIA	Penzo Enterprises, LLC	Ownership	100.000	UnitedHealth Group Incorporated	NO	
		00000	71-2410108				DocASAP India Technologies Private Limited	IND	NIA	UnitedHealth International, Inc.	Ownership	0.092	UnitedHealth Group Incorporated	NO	
							Dochoni mula reciliologies il ivate Limiteu	IND		Optum Global Solutions (India) Private	- Tomici Sittp	260. ע	Jointourearth droup moorporated		
		00000		1			DocASAP India Technologies Private Limited	IND	NIA	Limited	Ownership	99.908	UnitedHealth Group Incorporated	NO.	
		00000	+				poonon maia recimerogres i i vate Limiteu	- IIIV	+ INI //	E11111 (VV	. I omnor on p.		John touriout the droup thousput ateu	110	4

16.7

SCHEDULE Y

				PA		A - DE I AI	L OF INSURANC	, C [TOLL	HING COMPAINT	SISIEIVI				
1	2	3	4	5	6	7	8	9	10	11	12	13	14	15	16
-	_					-	_	-			Type	If		1 1	
											of Control	Control		1 1	
											(Ownership,	is		ls an	
						Name of Securities			Relation-		Board,	Owner-		SCA	
						Exchange		Domi-	ship		Management,	ship		Filina	
		NIAIO					N							5	
		NAIC	ID.			if Publicly Traded	Names of	ciliary	to	D: # 0 + # 11	Attorney-in-Fact,	Provide	1.1111	Re-	
Group		Company	, ID	Federal	0114	(U.S. or	Parent, Subsidiaries	Loca-	Reporting	Directly Controlled by	Influence,	Percen-	Ultimate Controlling	quired?	_
Code	Group Name	Code	Number	RSSD	CIK	International)	Or Affiliates	tion	Entity	(Name of Entity/Person)	Other)	tage	Entity(ies)/Person(s)	(Yes/No)	
		00000	84-4477557				DocASAP US, LLC	DE	NI A	DocASAP, Inc.	Ownership	100.000	UnitedHealth Group Incorporated	NO	
		00000	. 26-4753954				DocASAP, Inc.	DE	NI A	OptumInsight, Inc.	Ownership	100.000	UnitedHealth Group Incorporated	NO	
		00000					Doctor + S.A.C.	PER	NI A	Pacífico S.A. Entidad Prestadora de Salud	Ownership	100.000	UnitedHealth Group Incorporated	NO	
		00000	82-5264853				Dry Creek Surgery Center, LLC	CO	NI A NI A	SCA-Dry Creek, LLC	Ownership	59.273	UnitedHealth Group Incorporated	NO	
		00000	27-2176462 27-2499399				DSP Flint Real Estate, LLC	MI	NIA	Diplomat Pharmacy, Inc	Ownership	100.000	UnitedHealth Group Incorporated	NO	
		00000	82-5181311				DTC Surgery Center, LLC		NIA	SCA-Denver Physicians Holdings, LLC	Ownership	100.000	UnitedHealth Group Incorporated UnitedHealth Group Incorporated	NO	
		00000	27-2103713				Dublin Surgery Center, LLC	OH	NIA	SCA-Dublin, LLC	Ownership.	10.000	UnitedHealth Group Incorporated	NO	·····
		00000	82-0668583				Duluth Surgical Suites, LLC	MN	NIA	SCA Duluth Holdings, LLC	Ownership	42.697	UnitedHealth Group Incorporated	NO	2
		00000	04-3106404				Durable Medical Equipment, Inc.	MA	NIA	Reliant Medical Group, Inc.	Ownership.	100.000	UnitedHealth Group Incorporated	NO	1
		00000	59-3625966				DWIC of Tampa Bay, Inc.	FL	NIA	MedExpress Development, LLC	Ownership	100.000	UnitedHealth Group Incorporated	NO	
		00000	59-3705426	1			E Street Endoscopy, LLC	FL	NIA	West Coast Endoscopy Holdings, LLC	Ownership.	51.000	UnitedHealth Group Incorporated	NO	
		00000	95-4660712				Ear Professionals International Corporation	FL	NIA	Specialty Benefits, LLC	Ownership	100.000	UnitedHealth Group Incorporated	NO	
		00000	02-0593133				East Brunswick Surgery Center, LLC	NJ	NIA	ASC Holdings of New Jersey, LLC	Ownership.	51.000	UnitedHealth Group Incorporated	NO	
		00000	02-0593133				East Brunswick Surgery Center, LLC	NJ	NIA	Endoscopy Center Affiliates, Inc.	Ownership	27.000	UnitedHealth Group Incorporated	NO	
		00000	71-0923682				eCode Solutions, LLC	DE	NI A.	Surgical Care Affiliates, LLC	Ownership.	100.000	UnitedHealth Group Incorporated	NO	
		00000	61-0981240				Edelson & Associates, PSC	KY	NIA	Refresh Kentucky, PLLC	Ownership		UnitedHealth Group Incorporated	NO	
		00000	84-1162764				Electronic Network Systems, Inc.	DE	NI A	Optum360 Solutions, LLC	Ownership.	_100.000	UnitedHealth Group Incorporated	NO	
							Elite Focus Clinic, Inc., a Professional				,			1	
		00000	47-3861802				Corporation	CA	NI A	Physician(s) Owned	Influence_	0.000	UnitedHealth Group Incorporated	NO	1
										Esho — Empresa de Serviços Hospitalares				1	
		00000	98-1339173				Elual Participações S.A.	BRA	NIA	S.A	Ownership	39.990	UnitedHealth Group Incorporated	NO	
							. ,			Amil Assistência Médica Internacional S.A.				1 1	
		00000	98-1339173				Elual Participações S.A.	BRA	NI A		Ownership	60.010	UnitedHealth Group Incorporated	NO	
		00000					EM Orange Tree LLC	CA	NI A	EPIC Management Services, LLC	Ownership	100.000	UnitedHealth Group Incorporated	NO	
		00000	87-1240516				Emisar Pharma Services LLC	DE	NI A	Optum Pharma Services Holdings, Inc	Ownership	100.000	UnitedHealth Group Incorporated	NO	
										North American Medical Management				1 1	
		00000	26-2195068				Empire Physician Management Company, LLC	CA	NI A	California, Inc.	Ownership	100.000	UnitedHealth Group Incorporated	NO	
		00000	33-0181426				Empire Physicians' Medical Group, Inc	CA	NI A	NAMM Medical Group Holdings, Inc	Ownership	100.000	UnitedHealth Group Incorporated	NO	1
		00000					Empremédica S. A.	PER	NI A	Banmédica S.A.	Ownership	100.000	UnitedHealth Group Incorporated	NO	
		00000	77-0317478				Endoscopy Center Affiliates, Inc.	DE	NI A	National Surgery Centers, LLC	Ownership	100.000	UnitedHealth Group Incorporated	NO	
0707	UnitedHealth Group Incorporated	89087	75-1617708				Enterprise Life Insurance Company	TX	IA	Freedom Life Insurance Company of America	Ownership	100.000	UnitedHealth Group Incorporated	NO	
		00000					EP Campus I, LLC	DE	NI A	UnitedHealthcare Insurance Company	Ownership	100.000	UnitedHealth Group Incorporated	NO	
		00000	27-2767291				EPIC Health Plan	CA	NIA	EPIC Management Services, LLC	Ownership	100.000	UnitedHealth Group Incorporated	NO	
		00000	33-0654147				EPIC Management Services, LLC	DE	NI A	Collaborative Care Holdings, LLC	Ownership	100.000	UnitedHealth Group Incorporated	NO	
		00000	81-0732646				Equian Parent Corp.	DE	NI A	OptumInsight, Inc.	Ownership	100.000	UnitedHealth Group Incorporated	NO	
		00000	27-0083277				Equian, LLC	IN	NI A	Equian Parent Corp.	Ownership	100.000	UnitedHealth Group Incorporated	NO	
		00000		1		1	Esho — Empresa de Serviços Hospitalares S.A.	DD A	NIA	Amil Assistência Médica Internacional S.A.	O	00.740	Illa i tadila a l the Cuarra I accommendad	NO.	
		00000	00.0740000				F Ot	BRA	NIA	Discrete in the control of the contr	Ownership	99.749 0.000	UnitedHealth Group Incorporated	NO	
l		00000	83-2740282	-			Eugene Center of Anxiety and Stress, LLC	OR		Physician(s) Owned	Influence	0.000	UnitedHealth Group Incorporated	NO	1
		00000	90-0624377 81-1070402				Eugene Therapy, LLC	UK	NI A	Physician(s) Owned	Ownership	100.000	UnitedHealth Group Incorporated UnitedHealth Group Incorporated	NO	1
l	+	0000	81-1625636	1			Everett MSO, IncEverett Physicians, Inc. P.S	WA	NIA	Physician(s) Owned	Influence	0.000	UnitedHealth Group Incorporated	NO	1
		00000	61-1752488				Evolve, LLC	WI	NIA	Refresh Evolve, LLC	Ownership	100.000	UnitedHealth Group Incorporated	NO	
		00000	01-1/32400	1			LVOIVE, LLO	п1	INI A	Physicians Medical Group of San Jose, Inc.	Owner Strip	100.000	om teunearth droup incorporated	INU	1
		00000	77-0560460	1		1	Excel MSO. LLC	CA	NIA	injuriaria meurear aroup or oan oose, Ilic.	Ownership	100.000	UnitedHealth Group Incorporated	NO	1
		00000	20-0087132				Excelsior Insurance Brokerage, Inc.	DE	NIA	HealthMarkets Insurance Agency, Inc	Ownership.	100.000	UnitedHealth Group Incorporated	NO	
		00000	11-3669765				Executive Health Resources, Inc.	PA	NIA	Optum360 Solutions. LLC	Ownership	100.000	UnitedHealth Group Incorporated	NO	
		00000	30-0701899				Executive Surgery Center, L.L.C.	TX	NIA	SCA-Houston Executive, LLC	Ownership	54.466	UnitedHealth Group Incorporated	NO	
								'/\		UnitedHealthcare Global Medical (UK)			o		
		00000	98-1259260	.1			Exploration for Mine Clearance LLC	IRQ	NI A	Limited	Ownership	100.000	UnitedHealth Group Incorporated	NO	
				1			Eye Clinic Oftalmologia Clínico Cirúrgica e				71 =111 F		The state of the s		
		00000					Diagnóstico Ltda.	BRA	NI A	Hospital Alvorada Taguatinga Ltda.	Ownership	100.000	UnitedHealth Group Incorporated	NO	
			27-0927202				Eye Specialists Surgery Centers LLC	IN	NI A	SCA AHN JV Holdings, LLC	Ownership		UnitedHealth Group Incorporated	NO	

				FA		A - DE I AI	L OF INSURANCE		IOLL	TING COMPAINT	SISIEIVI				
1	2	3	4	5	6	7	8	9	10	11	12	13	14	15	16
		-						_			Type	If		1	
											of Control	Control		1	
											(Ownership,	is		ls an	
						Name of Constition			Deletion						
						Name of Securities			Relation-		Board,	Owner-		SCA	
						Exchange		Domi-	ship		Management,	ship		Filing	
		NAIC				if Publicly Traded	Names of	ciliary	to		Attorney-in-Fact,	Provide		Re-	
Group		Company	ID	Federal		(U.S. or	Parent, Subsidiaries	Loca-	Reporting	Directly Controlled by	Influence,	Percen-	Ultimate Controlling	quired?	
Code	Group Name	Code	Number	RSSD	CIK	International)	Or Affiliates	tion	Entity	(Name of Entity/Person)	Other)	tage	Entity(ies)/Person(s)	(Yes/No)) *
		00000	46-3765364				Fairhaven Holdings, LLC	TN	NI A	Refresh Mental Health, Inc.	Ownership	100.000	UnitedHealth Group Incorporated	NO	
		00000	83-0693501				Fairhaven Real Estate, LLC	TN	NI A	Refresh Mental Health, Inc.	Ownership	100.000	UnitedHealth Group Incorporated	NO	
							Family Counseling Associates of Salem Andover							1	
		00000	27-0820363				LLC	NH	NI A	Physician(s) Owned	Influence	0.000	UnitedHealth Group Incorporated	NO	1
		00000	88-0223385				Family Health Care Services	NV	NI A	Sierra Health Services, Inc.	Ownership	100.000	UnitedHealth Group Incorporated	NO	
		00000	88-0257036				Family Home Hospice, Inc.	NV	NI A	Sierra Health Services, Inc.	Ownership	100.000	UnitedHealth Group Incorporated	NO	
		00000	87-4007730				Ferrell Physician Services, P.C.	NY	NI A	Physician(s) Owned	Influence	0.000	UnitedHealth Group Incorporated	NO	1
		00000	82-2929226				First Coast Orthopedic Center, LLC	FL	NI A	ASV-HOPCo-SCA Florida, LLC	Ownership	51.000	UnitedHealth Group Incorporated	NO	2
		00000	85-2966587				First Family Insurance, LLC	DE	NI A	Golden Rule Financial Corporation	Ownership	100.000	UnitedHealth Group Incorporated	NO	
		00000	47-2066485				First Hill Surgery Center, LLC	WA	NI A	Physician(s) Owned	Influence	0.000	UnitedHealth Group Incorporated	NO	1
		00000	23-2849332				First Risk Advisors, Inc.	PA	NIA	UHIC Holdings, Inc.	Ownership	100.000	UnitedHealth Group Incorporated	NO	
		00000	51-0484581				First Step Services, LLC	NC	NI A	Physician(s) Owned	Influence	0.000	UnitedHealth Group Incorporated	NO	1
		00000	35-2753845				Flight Advisors LLC	DE	NI A	United HealthCare Services, Inc.	Ownership	100.000	UnitedHealth Group Incorporated	NO	
		00000					Flight Basic Services LLC	DE	NI A	United HealthCare Services, Inc	Ownership	100.000	UnitedHealth Group Incorporated	NO	
		00000					Flight Management Specialists LLC	DE	NI A	United HealthCare Services, Inc	Ownership	100.000	UnitedHealth Group Incorporated	NO	
		00000	62-1551098				Florence Surgery Center, L.P.	TN	NI A	SCA-Florence, LLC	Ownership	20.000	UnitedHealth Group Incorporated	NO	2
		00000	35-2456267				FMG Holdings, LLC	DE	NI A	UnitedHealth Group Incorporated	Ownership	98.704	UnitedHealth Group Incorporated	NO	
		00000	35-2456267				FMG Holdings, LLC	DE	NI A	Hygeia Corporation	Ownership	1.296	UnitedHealth Group Incorporated	NO	
		00000	86-0908902				For Health of Arizona, Inc	AZ	NI A	For Health, Inc.	Ownership	100.000	UnitedHealth Group Incorporated	NO	
		00000	33-0766617				For Health, Inc.	DE	NI A	Inspiris, Inc.	Ownership	100.000	UnitedHealth Group Incorporated	NO	
		00000	77-0368346				Fort Worth Endoscopy Centers, LLC	TX	NI A	Surgical Care Affiliates, LLC	Influence	0.000	UnitedHealth Group Incorporated	NO	
		00000	86-0901608				Fortified Provider Network, Inc.	AZ	NI A	Equian Parent Corp	Ownership	100.000	UnitedHealth Group Incorporated	NO	
							Foundation Surgery Affiliate General of							1	
		00000	20-4647560				Huntingdon Valley, LLC	0K	NI A	Virtua-SCA Holdings II, LLC	Ownership	55.510	UnitedHealth Group Incorporated	NO	2
							Foundation Surgery Affiliate of Huntingdon			Foundation Surgery Affiliate General of				1	
		00000	68-0499459				Valley, L.P	0K	NI A	Huntingdon Valley, LLC	Ownership	1.021	UnitedHealth Group Incorporated	NO	2
							Foundation Surgery Affiliate of Huntingdon							1	
		00000	68-0499459				Valley, L.P.	0K	NI A	Virtua-SCA Holdings II, LLC	Ownership	54.944	UnitedHealth Group Incorporated	NO	2
		00000	20-3412606				Franklin Surgical Center LLC	NJ	NI A	SCA-Franklin, LLC	Ownership	51.332	UnitedHealth Group Incorporated	NO	
0707	UnitedHealth Group Incorporated	62324	61-1096685				Freedom Life Insurance Company of America	TX	IA	USHEALTH Group, Inc.	Ownership	100.000	UnitedHealth Group Incorporated	NO	
		00000	82-3453993				Freeway Surgicenter of Houston, LLC	TX	NI A	SCA-Freeway Holdings, LLC	Ownership	59.322	UnitedHealth Group Incorporated	NO	
										UnitedHealthcare Global Medical (UK)				1	
		00000	98-1101521				Frontier MEDEX Limited	IRQ	NI A	Limited	Ownership	100.000	UnitedHealth Group Incorporated	NO	
										UnitedHealthcare Global Medical (UK)				1	
		00000	98-1172769				Frontier Medex Tanzania Limited	TZA	NI A	Limited	Ownership	99.000	UnitedHealth Group Incorporated	NO	
		00000	98-1147103	-			FrontierMEDEX Kenya Limited	KEN	NI A	UnitedHealthcare International I B.V.	Ownership	0.100	UnitedHealth Group Incorporated	NO	
										UnitedHealthcare Global Medical (UK)				1	
		00000	98-1147103	-			FrontierMEDEX Kenya Limited	KEN	NI A	Limited	Ownership	99.900	UnitedHealth Group Incorporated	NO	
		00000	33-1219808				FrontierMEDEX US, Inc.	DE	NI A	UnitedHealth Group Incorporated	Ownership	75.387	UnitedHealth Group Incorporated	NO	
		00000	33-1219808				FrontierMEDEX US, Inc.	DE	NI A	FMG Holdings, LLC	Ownership	24.613	UnitedHealth Group Incorporated	NO	·
		00000	52-2230470				FrontierMEDEX, Inc.	MN	NI A	FrontierMEDEX US, Inc.	Ownership	100.000	UnitedHealth Group Incorporated	NO	
		00000					Fundación Banmédica	CHL	NI A	Banmédica S.A.	Ownership	100.000	UnitedHealth Group Incorporated	NO	
		00000	63-0833765				Gadsden Surgery Center, LLC	DE	NI A	SC Affiliates, LLC	Ownership	100.000	UnitedHealth Group Incorporated	NO	
		00000	27-0556097				Genoa Healthcare LLC	PA	NI A	Specialized Pharmaceuticals, Inc.	Ownership	100.000	UnitedHealth Group Incorporated	NO	
		00000	47-3851949				Genoa Healthcare, Inc.	DE	NI A	OptumRx Holdings, LLC	Ownership	100.000	UnitedHealth Group Incorporated	NO	
		00000	20-5009764	-			Genoa of Arkansas, LLC	AR	NI A	Genoa Healthcare LLC	Ownership	100.000	UnitedHealth Group Incorporated	NO	·
		00000					Genoa Technology (Canada) Inc.	CAN	NI A	Genoa Technology, Inc.	Ownership	100.000	UnitedHealth Group Incorporated	NO	
		00000	38-4034308	-			Genoa Technology, Inc.	DE	NI A	Genoa Healthcare LLC	Ownership	100.000	UnitedHealth Group Incorporated	NO	
		00000	45-3010132				Genoa Telepsychiatry, Inc.	DE	NIA	Genoa Healthcare LLC	Ownership	100.000	UnitedHealth Group Incorporated	NO	
		00000	81-4703295				Genoa, QoL Wholesale, LLC	DE	NI A	Genoa Healthcare LLC	Ownership	100.000	UnitedHealth Group Incorporated	NO	
		00000	37-0920164				gethealthinsurance.com Agency Inc.	IN	NI A	Golden Rule Financial Corporation	Ownership	100.000	UnitedHealth Group Incorporated	NO	
		00000	65-1025514				Gladiolus Surgery Center, L.L.C.	FL	NI A	SCA-Gladiolus, LLC	Ownership	50.789	UnitedHealth Group Incorporated	NO	
		00000	47-3495605				GLBESC, LLC	DE	NI A	Beach Surgical Holdings LLC	Ownership	52.270	UnitedHealth Group Incorporated	NO	2
		00000	33-0595220				Glenwood Surgical Center, L.P.	CA	NI A	Glenwood-SC, Inc.	Ownership	1.080	UnitedHealth Group Incorporated	NO	I

	PARI 1A - DETAIL OF INSURANCE HOLDING COMPANY SYSTEM 1														
1	2	3	4	5	6	7	8	9	10	11	12	13	14	15	16
1	_		-	_	-		_	_			Type	If			
											of Control	Control			
											(Ownership,	is		ls an	
						Name of Securities			Relation-		Board,	Owner-		SCA	
						Exchange		Domi-	ship		Management,	ship		Filina	
		NAIC					Names of								
		NAIC	ID.			if Publicly Traded	Names of	ciliary	to	D: # 0 / # 11	Attorney-in-Fact,	Provide	1.111: 1. 0. 1. 11:	Re-	
Group		Company	ID.	Federal	0114	(U.S. or	Parent, Subsidiaries	Loca-	Reporting	Directly Controlled by	Influence,	Percen-	Ultimate Controlling	quired?	
Code	Group Name	Code	Number	RSSD	CIK	International)	Or Affiliates	tion	Entity	(Name of Entity/Person)	Other)	tage	Entity(ies)/Person(s)	(Yes/No)	4
		00000	33-0595220				Glenwood Surgical Center, L.P.	CA	NI A	SCA-Glenwood Holdings, LLC	Ownership	56.730	UnitedHealth Group Incorporated	NO	
		00000	62-1601450				Glenwood-SC, Inc.	TN	NI A	SC Affiliates, LLC	Ownership	100.000	UnitedHealth Group Incorporated	NO	
		00000	27-3337336				Global One Ventures, LLC	CA	NI A	SCA Global One Holdings, LLC	Ownership	100.000	UnitedHealth Group Incorporated	NO	
		00000					Global Traveler Organization (Cayman) SPC	0)/11		B011 01 1 1 (0) 1 1 1 1	0 1:	400.000		1 10	
		00000	00.0400000				Limited	CYM	NIA	PGH Global (Cayman) Limited	Ownership	100.000	UnitedHealth Group Incorporated	NO NO	
		00000	20-3420886				Golden Outlook, Inc.	CA	NIA	Golden Rule Financial Corporation	Ownership	100.000	UnitedHealth Group Incorporated		
0707	Ib it all to take Annual to an analysis	00000	37-0855360	0057000			Golden Rule Financial Corporation	DE	NIA	UnitedHealth Group Incorporated	Ownership	100.000	UnitedHealth Group Incorporated	NO	
0707	UnitedHealth Group Incorporated	62286	37-6028756	. 3057283			Golden Rule Insurance Company	IN	IA NIA	Golden Rule Financial Corporation	Ownership	100.000	UnitedHealth Group Incorporated	NO	
		00000	33-0529450				Golden Triangle Surgicenter, L.P.		NIA	Surgery Centers-West Holdings, LLC	Ownership		UnitedHealth Group Incorporated	NO	
		00000	52-1597483 93-1237063				Grandview Surgery Center, LTD Grants Pass Surgery Center, LLC	PA	NIA	Camp Hill Ambulatory Centers	Ownership	41.993 51.000	UnitedHealth Group Incorporated UnitedHealth Group Incorporated	NO NO	2
		00000						AZ	NIA	Physician(s) Owned	Influence			NO	4
		00000	27-2337725 36-4053840				Greater Phoenix Collaborative Care, P.C Greensboro Specialty Surgery Center, LLC	NC	NIA	NSC Greensboro West, LLC	Ownership.	0.000	UnitedHealth Group Incorporated UnitedHealth Group Incorporated	NO	1
		00000	74-2411643				Greenville Surgery Center, LLC	TX	NIA	Surgical Care Affiliates, LLC	Influence	0.000	UnitedHealth Group Incorporated	NO	2
		00000	85-3346468				Greenway Surgical Suites, LLC	MN	NIA	SCA Greenway Holdings, LLC	Ownership	52.766	UnitedHealth Group Incorporated	NO	2
		00000	33-0749339				Grossmont Surgery Center, L.P.	CA	NIA	Medical Surgical Centers of America, Inc	Ownership.	31.645	UnitedHealth Group Incorporated	NO	2
		00000	33-0749339				Grossmont Surgery Center, L.P.	CA	NIA	SunSurgery, LLC	Ownership	1.000	UnitedHealth Group Incorporated	NO	2
		00000	01-0619096				Grove Place Surgery Center, L.L.C.	FL	NIA	SCA-Grove Place. LLC	Ownership.	51.000	UnitedHealth Group Incorporated	NO	2
		00000	01-0619096				Grove Place Surgery Center, L.L.C.	FL	NIA	SC Affiliates. LLC	Ownership	3.060	UnitedHealth Group Incorporated	NO	
		00000	26-1227494				H.I. Investments Holding Company, LLC	DE	NIA	Health Inventures, LLC	Ownership.	100.000	UnitedHealth Group Incorporated	NO	1
		00000	98-0213198				H&W Indemnity (SPC), Ltd.	CYM	NIA	UnitedHealth Group Incorporated	Ownership	100.000	UnitedHealth Group Incorporated	NO	
0707	UnitedHealth Group Incorporated	79480	35-1279304				Harken Health Insurance Company	WI	IA	UnitedHealthcare, Inc.	Ownership.	100.000	UnitedHealth Group Incorporated	NO	
0101	Officultaria droup moorporated	00000	26-3234725				Harrison Endo Surgical Center, LLC	NJ	NIA	Virtua-SCA Holdings. LLC	Ownership	55.000	UnitedHealth Group Incorporated	NO	2
		00000	20-0204720				Hawthorn Place Outpatient Surgery Center,	١٧٥		VIII tua-30A Horumgs, EEC	owner strip		Jointeulearth Group Incorporated		
		00000	58-2065044				L.P.	GA	NI A	SHC Hawthorn, Inc.	Ownership	20.000	UnitedHealth Group Incorporated	NO	2
		00000	85-2037257				Havs JV Partners. LLC	TX	NIA	SCA Havs Holdings, LLC	Ownership	31.373	UnitedHealth Group Incorporated	NO	2
		00000	27-4579547				Hays Surgery Center, LLC	TX	NIA	Hays JV Partners, LLC	Ownership	51.000	UnitedHealth Group Incorporated	NO	1
		00000	27-4579547				Hays Surgery Center, LLC	TX	NIA	SCA Hays Holdings, LLC	Ownership	9.000	UnitedHealth Group Incorporated	NO	
		00000	81-2378903				HCAT Acquisition Inc.	DE	NI A	WellMed Medical Management, Inc.	Ownership.	100.000	UnitedHealth Group Incorporated	NO	1
		00000	20.0000				HCentive Technology India Private Limited	IND	NIA	UnitedHealth International, Inc.	Ownership	0.010	UnitedHealth Group Incorporated	NO	1
										Optum Global Solutions (India) Private	Т		1		1
		00000					HCentive Technology India Private Limited	IND	NIA	Limited	Ownership	99.990	UnitedHealth Group Incorporated	NO	
		00000	27-0549481				hCentive. Inc.	DE	NI A	Optum Government Solutions, Inc.	Ownership	100.000	UnitedHealth Group Incorporated	NO	
		00000	45-3007213				HCP ACO California, LLC	CA	NI A	OptumCare Management, LLC	Ownership	100.000	UnitedHealth Group Incorporated	NO	
		00000	33-0673883				Health Care-ONE Insurance Agency, Inc.	CA	NIA	USHEALTH Advisors, LLC	Ownership.	50.000	UnitedHealth Group Incorporated	NO	
		00000	20-5944768	.			Health Inventures Employment Solutions, LLC	DE	NI A	Health Inventures, LLC	Ownership	100.000	UnitedHealth Group Incorporated	NO	
		00000	04-3723090				Health Inventures, LLC	DE	NI A	SC Affiliates, LLC	Ownership	100.000	UnitedHealth Group Incorporated	NO	
0707	UnitedHealth Group Incorporated	96342	88-0201035				Health Plan of Nevada, Inc.	NV	IA	Sierra Health Services, Inc.	Ownership	100.000	UnitedHealth Group Incorporated	NO	ļ
		00000	75-2674367				Healthcare Associates of Irving PLLC	TX	NI A	USMD Affiliated Services	Ownership	100.000	UnitedHealth Group Incorporated	NO	
		00000	81-0760425				Healthcare Associates of Texas LLC	DE	NI A	HCAT Acquisition Inc.	Ownership	100.000	UnitedHealth Group Incorporated	NO	
							HealthCare Partners Affiliates Medical Group		1	HealthCare Partners Associates Medical				1	
ļ		00000	95-4526112					CA	NI A	Group, P.C	Ownership	95.000	UnitedHealth Group Incorporated	NO	1
		00000	26-4247365				HealthCare Partners ASC-HB, LLC	CA	NI A	Talbert Medical Group, P.C.	Ownership	100.000	UnitedHealth Group Incorporated	NO	1
		00000	95-4628842	-			HealthCare Partners ASC-LB, LLC	CA	NI A	OptumCare Management, LLC	Ownership	99.000	UnitedHealth Group Incorporated	NO	
									1	HealthCare Partners Associates Medical				1	
		00000	95-4628842	-			HealthCare Partners ASC-LB, LLC	CA	NI A	Group, P.C.	Ownership	1.000	.UnitedHealth Group Incorporated	NO	
							HealthCare Partners Associates Medical Group	,	1					1	
		00000	45-5273760	-			P.C	CA	NI A	Physician(s) Owned	Influence	0.000	.UnitedHealth Group Incorporated	NO	1
							HealthCare Partners Management Services		1					1	
		00000	47-5274363				California, LLC	DE	NI A	OptumCare Management, LLC	Ownership	100.000	UnitedHealth Group Incorporated	NO	
		00000	95-4340584				HealthCare Partners Medical Group, P.C.	CA	NI A	Physician(s) Owned	Influence	0.000	.UnitedHealth Group Incorporated	NO	1
		00000	81-1080535				HealthCare Partners RE, LLC	DE	NI A	OptumCare Holdings, LLC	Ownership	100.000	UnitedHealth Group Incorporated	NO	
		00000	77-0693060				Healthcare Solutions, Inc.	DE	NI A	OptumRx Administrative Services, LLC	Ownership	100.000	UnitedHealth Group Incorporated	NO	·····
		00000	20-3349887				HealthEast Surgery Center-Maplewood, LLC	MN	NI A	H.I. Investments Holding Company, LLC	Ownership	25.936	UnitedHealth Group Incorporated	NO	2

PARI 1A - DEIAIL OF INSURANCE HOLDING COMPANY SYSIEM 1 2 3 4 5 6 7 8 9 10 11 12 13 14 15 15															
1	2	3	4	5	6	7	8	9	10	11	12	13	14	15	16
											Type	If		'	
											of Control	Control		'	
											(Ownership,	is		ls an	
						Name of Securities			Relation-		Board,	Owner-		SCA	
						Exchange		Domi-	ship		Management,	ship		Filina	
		NAIC				if Publicly Traded	Names of	ciliary	to		Attorney-in-Fact,	Provide		Re-	
Group		Company	ID	Federal		(U.S. or	Parent, Subsidiaries	Loca-	Reporting	Directly Controlled by	Influence,	Percen-	Ultimate Controlling	quired?	
Code	Group Name	Code	Number	RSSD	CIK	International)	Or Affiliates	tion	Entity	(Name of Entity/Person)	Other)	tage	Entity(ies)/Person(s)	(Yes/No)	*
0000	O. Gup . tumo	00000		11002	0		HealthFirst IPA. Inc.	CO	NIA	New West Physicians. Inc.	Ownership	100.000	UnitedHealth Group Incorporated	NO	
		00000	47-2570595				HealthMarkets Group, Inc.	DE	NI A	HealthMarkets. LLC	Ownership.	100.000	UnitedHealth Group Incorporated	NO	
		00000	27-0277771				HealthMarkets Insurance Agency, Inc.	DE	NI A	HealthMarkets Group, Inc.	Ownership	100.000	UnitedHealth Group Incorporated	NO	
		00000	46-1131431				HealthMarkets Services, Inc.	DE	NI A	HealthMarkets Group, Inc	Ownership	100.000	UnitedHealth Group Incorporated	NO	
		00000	75-2044750	4346649			HealthMarkets, Inc.	DE	NI A	Golden Rule Financial Corporation	Ownership	100.000	UnitedHealth Group Incorporated	NO	
		00000					HealthMarkets, LLC	. DE	NI A	HealthMarkets, Inc.	Ownership	100.000	. UnitedHealth Group Incorporated	NO	
		00000	83-2329503				Healthplex America, LLC	FL	NI A	Marlin Holding Company LLC	Ownership	100.000	UnitedHealth Group Incorporated	NO	
0707	UnitedHealth Group Incorporated	00000	45-2548158				Healthplex Dental Services, Inc.	FL	IA	Healthplex, Inc.	Ownership	100.000	UnitedHealth Group Incorporated	NO	
0707	Illa i A a III a I A b O a a a a a a a a a a a a a a a a a a	00000	11-3554436	-			Healthplex I.P.A., Inc.	NY	NIA	Healthplex, Inc.	Ownership	100.000	UnitedHealth Group Incorporated	NO	
0707	UnitedHealth Group Incorporated	11172	. 11-3469326 20-8999255				Healthplex Insurance Company Healthplex of CT, Inc.	NY	NIA	Healthplex, Inc.	Ownership	100.000	UnitedHealth Group Incorporated UnitedHealth Group Incorporated	NO NO	
		00000	20-8999255				Healthplex of DC, Inc.	DC	NIA NIA	Healthplex, Inc.	Ownership	100.000	UnitedHealth Group Incorporated UnitedHealth Group Incorporated	NO	t
		00000	20-5644765				Healthplex of MD, Inc.	DC	NIA	Healtholex. Inc.	Ownership	100.000	UnitedHealth Group Incorporated - UnitedHealth Group Incorporated	NO	
		00000	32-0572262				Healthplex of ME, Inc.	ME	NIA	Healthplex. Inc.	Ownership	100.000	UnitedHealth Group Incorporated	NO	
		00000	35-2633905				Healthplex of NC, Inc.	NC	NIA	Healthplex. Inc.	Ownership	100.000	UnitedHealth Group Incorporated	NO	
0707	UnitedHealth Group Incorporated	12830	20-5343824				Healthplex of NJ, Inc.	NJ	IA	Healthplex, Inc.	Ownership.	100.000	UnitedHealth Group Incorporated	NO	
		00000	45-0705334				Healthplex of TX, Inc.	TX	NI A	Healthplex, Inc.	Ownership	100.000	UnitedHealth Group Incorporated	NO	
		00000	11-2714365				Healthplex, Inc.	NY	NI A	Healthplex America, LLC	Ownership.	100.000	UnitedHealth Group Incorporated	NO	
		00000	71-0847266				HealthScope Benefits, Inc.	DE	NI A	HealthSCOPE Holdings, Inc	Ownership	100.000	UnitedHealth Group Incorporated	NO	
		00000	47-1409110				HealthSCOPE Holdings, Inc.	DE	NI A	UMR, Inc	Ownership	100.000	UnitedHealth Group Incorporated	NO	
		00000	83-272254				Heartland Heart and Vascular, LLC	DE	NI A	SCA Heartland Holdings, LLC	Ownership	99.000	.UnitedHealth Group Incorporated	NO	
		00000	83-2722254				Heartland Heart and Vascular, LLC	DE	NI A	Endoscopy Center Affiliates, Inc	Ownership	1.000	UnitedHealth Group Incorporated	NO	
		00000					Help Seguros de Vida S.A.	CHL	NI A	Banmédica S.A.	Ownership	100.000	UnitedHealth Group Incorporated	NO	
		00000					Help Seguros de Vida S.A.	CHL	NI A	Banmédica Internacional SpA	Ownership	0.000	UnitedHealth Group Incorporated	NO	
		00000					Help Service S.A. Help Service S.A.		NI A	Saden S.A. Banmédica S.A.	Ownership	0.000	UnitedHealth Group Incorporated	NO NO	
		00000	98-1443161				Help SpA		NIA	Saden S.A.	Ownership	0.000	UnitedHealth Group Incorporated UnitedHealth Group Incorporated	NO	
		00000	98-1443161				Help SpA	CHL	NI A	Banmédica S.A.	Ownership	100.000	UnitedHealth Group Incorporated	NO	
		00000	80-0020865				Heron Ridge Assoc., P.L.C.	MI	NIA	Physician(s) Owned	Influence	0.000	.UnitedHealth Group Incorporated	NO	1
		00000	46-5291602				HFHS-SCA Holdings, LLC	MI	NIA	SC Affiliates. LLC	Ownership	49.000	UnitedHealth Group Incorporated	NO	2
		00000	84-1472832				Highlands Ranch Healthcare, LLC	CO	NI A	Urgent Care MSO. LLC	Ownership.	100,000	UnitedHealth Group Incorporated	NO	
		00000	98-1452260				Home Medical S.A.	CHL	NIA	Help SpA	Ownership	99.998	UnitedHealth Group Incorporated	NO	
		00000	98-1452260				Home Medical S.A.	CHL	NI A	Saden S.A.	Ownership	0.002	UnitedHealth Group Incorporated	NO	
		00000	81-0884465				Homecare Dimensions of Florida, Inc.	TX	NI A	WellMed Networks, Inc.	Ownership	100.000	UnitedHealth Group Incorporated	NO	1
		00000	74-2758644				Homecare Dimensions, Inc.	TX	NI A	WellMed Networks, Inc.	Ownership	100.000	. UnitedHealth Group Incorporated	NO	1
		00000	ļ				Honodav SpA	CHL	NI A	Clínica Dávila y Servicios Médicos S.p.A.	Ownership	99.000	UnitedHealth Group Incorporated	NO	
		00000					Honodav SpA	CHL	NI A	Servicios Integrados de Salud Ltda	Ownership	1.000	UnitedHealth Group Incorporated	NO	
		00000	98-1286038	-			Hospitais Associados de Pernambuco Ltda	BRA	NI A	Hospital Alvorada Taguatinga Ltda.	Ownership	0.000	UnitedHealth Group Incorporated	NO	·····
		00000	98-1286038	1			Hospitais Associados de Pernambuco Ltda	BRA	NIA	Esho — Empresa de Serviços Hospitalares	Ownership	100.000	United Health Group Incorporated	NO	
		00000	30-1200038				nospitais Associados de reinambuco Elda	DNA	INI A	Amil Assistência Médica Internacional S.A.	wirei strip		UnitedHealth Group Incorporated	INU	
		00000					Hospital Alvorada Taguatinga Ltda	BRA	NIA	Amili Assistencia medica internacional S.A.	Ownership	86.360	UnitedHealth Group Incorporated	NO	
		00000					Hospital Alvorada Taguatinga Etda.	BRA	NIA	Bosque Medical Center Ltda.	Ownership	6.532	UnitedHealth Group Incorporated	NO	
										Esho — Empresa de Serviços Hospitalares					
		00000					Hospital Alvorada Taguatinga Ltda	BRA	NI A	S.A.	Ownership	7.109	UnitedHealth Group Incorporated	NO	
		00000	98-1389272	.			Hospital Ana Costa S.A.	BRA	NI A	Plano de Saúde Ana Costa Ltda	Ownership		UnitedHealth Group Incorporated	NO	
		00000	98-1389272				Hospital Ana Costa S.A.	BRA	NIA	Hospital Alvorada Taguatinga Ltda	Ownership	23.824	UnitedHealth Group Incorporated	NO	
				1						Esho — Empresa de Serviços Hospitalares				1 '	
		00000	98-1310065				Hospital de Clínicas de Jacarepaguá Ltda	BRA	NI A	S.A	Ownership	100.000	UnitedHealth Group Incorporated	NO	
								n		Cemed Care — Empresa de Atendimento Clínic			l	'	
		00000	98-1310065				Hospital de Clínicas de Jacarepaguá Ltda	BRA	NI A	Geral Ltda.	Ownership	0.000	UnitedHealth Group Incorporated	NO	
		00000	98-1332673				Hospital Santa Helena S.A.	BRA	NI A	Elual Participações S.A Esho — Empresa de Serviços Hospitalares	Ownership	10.947	UnitedHealth Group Incorporated	NO	
		00000	98-1332673				Hospital Santa Helena S.A.	BRA	NI A	e A	Ownership	89.053	UnitedHealth Group Incorporated	NO	
		טטטטע	30-1332013				Inospitai santa netena s.a	DNA	NIA	J.M	_ Lowner 2016	೬೮೮.೬೦	_UnitedHealth Group Incorporated	INU	

16.11

SCHEDULE Y

				FA		A - DE I AI	L OF INSURANC	, – [JOLL	ING COMPANT	SISIEIVI				
1	2	3	4	5	6	7	8	9	10	11	12	13	14	15	16
											Type	If			
											of Control	Control			
											(Ownership,	is		ls an	
						Name of Securities			Relation-		Board,	Owner-		SCA	
						Exchange		Domi-	ship		Management,	ship		Filing	
		NAIC					Names of								
O		NAIC	ID	F11		if Publicly Traded	Names of	ciliary	to	Di	Attorney-in-Fact,	Provide	Lilting at a Compton library	Re-	
Group	Ones Manage	Company		Federal RSSD	Oll	(U.S. or	Parent, Subsidiaries Or Affiliates	Loca-	Reporting	Directly Controlled by	Influence,	Percen-	Ultimate Controlling	quired?	
Code	Group Name	Code	Number	RSSD	CIK	International)	-	tion	Entity	(Name of Entity/Person)	Other)	tage	Entity(ies)/Person(s)	(Yes/No)	4
		00000	26-2912304				Humedica, Inc.	DE	NI A	United HealthCare Services, Inc.	Ownership	100.000	UnitedHealth Group Incorporated	NO	
		00000	36-4331825				Hygeia Corporation	DE	NIA	UnitedHealth International, Inc.	Ownership	100.000	UnitedHealth Group Incorporated	NO	
		00000	98-1106075 84-4865867				Hygeia Corporation (Ontario)	CAN DE	NIA	FrontierMEDEX US, Inc.	Ownership	100.000	UnitedHealth Group Incorporated	NO	
		00000	82-1341098				IHD Holdings, LLC	DE	NIA	Surgical Care Affiliates, LLC	Ownership	100.000	UnitedHealth Group Incorporated UnitedHealth Group Incorporated	NO	
		00000	20-4351923				Impel Consulting Experts, L.L.C.	TX	NIA	Impel Management Services, L.L.C.	Ownership	100.000	UnitedHealth Group Incorporated	NO	
		00000	75-2574317				Impel Management Services, L.L.C.	TX	NIA	USMD Holdings, Inc.	Ownership	100.000	UnitedHealth Group Incorporated	NO	
		00000	27-3296953				IN Style OPTICAL, LLC	MA	NIA	Reliant Medical Group, Inc.	Ownership	100.000	UnitedHealth Group Incorporated	NO	1
		00000	45-4132005				Indiana Care Organization, LLC	IN	NIA	AHN Target Holdings, LLC	Ownership	100.000	UnitedHealth Group Incorporated	NO	
		00000	33-0618077	1			Inland Faculty Medical Group, Inc.	CA	NIA	NAMM Medical Group Holdings, Inc.	Ownership	100.000	UnitedHealth Group Incorporated	NO	1
		00000	33-0018673				Inland Surgery Center, L.P.	CA	NIA	SC Affiliates, LLC	Ownership	8.801	UnitedHealth Group Incorporated	NO	1
		00000	33-0018673]			Inland Surgery Center, L.P.	CA	NI A	Redlands Ambulatory Surgery Center	Ownership	51.000	UnitedHealth Group Incorporated	NO]
		00000					Inmobiliaria Apoquindo 3001 S.A.	CHL	NI A	Inmobiliaria Apoquindo S.A.	Ownership	99.999	UnitedHealth Group Incorporated	NO	1
		00000					Inmobiliaria Apoquindo 3001 S.A.	CHL	NI A	Cobranzas Banmédica SpA	Ownership.	0.001	UnitedHealth Group Incorporated	NO]
		00000	98-1458683				Inmobiliaria Apoquindo 3600 Ltda.	CHL	NI A	Inmobiliaria Apoquindo 3001 S.A.	Ownership	0.300	UnitedHealth Group Incorporated	NO]
		00000	98-1458683				Inmobiliaria Apoquindo 3600 Ltda.	CHL	NI A	Banmédica S.A.	Ownership	99.700	UnitedHealth Group Incorporated	NO	.]
		00000	98-1443174				Inmobiliaria Apoquindo S.A.	CHL	NI A	Saden S.A.	Ownership	0.000	UnitedHealth Group Incorporated	NO	.]
		00000	98-1443174				Inmobiliaria Apoquindo S.A.	CHL	NI A	Banmédica S.A.	Ownership	100.000	UnitedHealth Group Incorporated	NO	
		00000	98-1458682				Inmobiliaria Clínica Santa María S.A	CHL	NI A	Banmédica S.A.	Ownership	99.510	UnitedHealth Group Incorporated	NO	
		00000	98-1454653				Inmobiliaria e Inversiones Alameda S.A	CHL	NI A	Banmédica S.A.	Ownership	99.980	UnitedHealth Group Incorporated	NO	
		00000	98-1454653				Inmobiliaria e Inversiones Alameda S.A	CHL	NI A	Saden S.A	Ownership	0.020	UnitedHealth Group Incorporated	NO	
		00000	98-1460922				Inmobiliaria Viñamed Ltda.	CHL	NI A	Administradora Médica Centromed S.A	Ownership	99.900	UnitedHealth Group Incorporated	NO	
		00000	47-5640889				INOV8 Surgical at Memorial City, LLC	TX	NI A	Memorial City Partners, LLC	Ownership	100.000	UnitedHealth Group Incorporated	NO	
		00000	88-0482274				inPharmative, Inc.	NV	NI A	OptumRx Health Solutions, LLC	Ownership	100.000	UnitedHealth Group Incorporated	NO	
							Inspiris Medical Services of New Jersey, P.C.							1	
		00000	45-2563134					NJ	NI A	Physician(s) Owned	Influence	0.000	UnitedHealth Group Incorporated	NO	1
		00000	27-1561674				INSPIRIS of Michigan Medical Services, P.C.	MI	NI A	Physician(s) Owned	Influence	0.000	UnitedHealth Group Incorporated	NO	
		00000	13-4168739				INSPIRIS of New York Medical Services, P.C.	NY	NI A	Physician(s) Owned	Influence	0.000	UnitedHealth Group Incorporated	NO	1
		00000	00 0005070				INSPIRIS of Pennsylvania Medical Services,	D4				0.000		110	_ '
		00000	26-2895670				P.C.	PA	NI A	Physician(s) Owned	Influence	0.000	UnitedHealth Group Incorporated	NO	1
		00000	26-2885572				INSPIRIS of Texas Physician Group	TX	NI A	Optum Care Services Company	Ownership	100.000	UnitedHealth Group Incorporated	NO	
		00000	33-0766366				Inspiris, Inc.	DE	NIA	Collaborative Care Holdings, LLC	Ownership	100.000	UnitedHealth Group Incorporated	NO	
		00000					Institute Dedium de Commaines Itale	BRA	NIA	Esho — Empresa de Serviços Hospitalares	Ownership	0.000	United Health Cray - Incorporated	NO	
		00000					Instituto Radium de Cammpinas Ltda	pna	NI A	S.A COI — Clínicas Oncológicas Integradas S.A.	Ownership	0.000	UnitedHealth Group Incorporated	[NO	
		00000					Instituto Radium de Cammpinas Ltda	BRA	NIA	out — crimicas uncorogicas integradas S.A.	Ownership	100.000	UnitedHealth Group Incorporated	NO	
		00000	27-2557480				Integrated Behavioral Health, LLC	LA	NIA	Refresh Mental Health, Inc.	Owner Ship	100.000	UnitedHealth Group Incorporated	NO	1
		00000	95-0856292				Inter-Hospital Physicians Association, Inc	OR	NIA	Optum Oregon MSO, LLC	Ownership	100.000	UnitedHealth Group Incorporated	NO	
0707	UnitedHealth Group Incorporated	11173	22-2321226	1			International Healthcare Services, Inc.	NJ	IA	Healthplex. Inc.	Ownership	100.000	UnitedHealth Group Incorporated	NO	1
10.01	a to a loar till or oup Tillour por a tou	00000	46-2215497				InTouch Pharmacy LLC	GA	NIA	Diplomat Pharmacy, Inc.	Ownership	100.000	UnitedHealth Group Incorporated	NO	1
		00000	98-1452273	1			Inversiones Clínicas Santa María SpA	CHL	NI A	Banmédica S.A.	Ownership	100.000	UnitedHealth Group Incorporated	NO	1
		00000	98-1448096				Isapre Banmédica S.A.	CHL	NI A	Clínica Dávila v Servicios Médicos S.p.A.	Ownership	0.000	UnitedHealth Group Incorporated	NO	
		00000	98-1448096]			Isapre Banmédica S.A.	CHL	NIA	Banmédica S.A.	Ownership	100.000	UnitedHealth Group Incorporated	NO]
		00000					Jet Coordination LLC	DE	NI A	United HealthCare Services, Inc.	Ownership	100.000	UnitedHealth Group Incorporated	NO]
		00000	35-2748546				Jet Plane Management LLC	DE	NIA	United HealthCare Services, Inc.	Ownership	100.000	UnitedHealth Group Incorporated	NO	
		00000	20-5337793				Johnston Surgicare, L.P.	RI	NIA	Surgery Center Holding, LLC	Ownership	1.000	UnitedHealth Group Incorporated	NO	
		00000	74-2544709				Joliet Surgery Center Limited Partnership	IL	NIA	Surgicare of Joliet, Inc.	Ownership	56.063	UnitedHealth Group Incorporated	NO	
		00000	26-3013277				Jonathan E. Goldberg, Ph.D., Inc.	MA	NI A	Physician(s) Owned	Influence	0.000	UnitedHealth Group Incorporated	NO	1
		00000	68-0624157				Jordan Ridge Family Medicine, LLC	DE	NIA	Collaborative Care Services, Inc.	Ownership	100.000	UnitedHealth Group Incorporated	NO	
		00000	46-4755857				Joyable, Inc.	DE	NI A	AbleTo, Inc	Ownership	100.000	UnitedHealth Group Incorporated	NO	
		00000	26-3478896				Joyce Marter & Associates, P.C.	IL	NI A	Physician(s) Owned	Influence	0.000	UnitedHealth Group Incorporated	NO	
		00000	83-2306992				JPM Healthcare LLC	DE	NI A	SCA-JPM Holdings, LLC	Ownership	51.000	UnitedHealth Group Incorporated	NO	
		00000	30-0089259				K.P. Counseling, Ltd.	IL	NIA	Physician(s) Owned	Influence	0.000	UnitedHealth Group Incorporated	NO	1
0707	UnitedHealth Group Incorporated	16541	83-2701907				Kelsey Care Administrators LLC	TX	IA	KS Management Services, L.L.C.	Ownership	100.000	UnitedHealth Group Incorporated	NO	

				PA		A - DE I AI	L OF INSURANC	∕⊏ ſ	HOLL	ING COMPANT	3131EIVI				
1	2	3	4	5	6	7	8	9	10	11	12	13	14	15	16
		-						_			Type	If		1	-
											of Control	Control		ı	
											(Ownership,	is		ls an	
						Name of Securities			Relation-		Board,	Owner-		SCA	
						Exchange		Domi-	ship		Management,	ship		Filing	
		NAIG					Name of								
		NAIC	I.D.			if Publicly Traded	Names of	ciliary	to	D: # 0 / # 11	Attorney-in-Fact,	Provide	1.110	Re-	
Group		Company	, ID	Federal	0114	(U.S. or	Parent, Subsidiaries	Loca-	Reporting	Directly Controlled by	Influence,	Percen-	Ultimate Controlling	quired?	_
Code	Group Name	Code	Number	RSSD	CIK	International)	Or Affiliates	tion	Entity	(Name of Entity/Person)	Other)	tage	Entity(ies)/Person(s)	(Yes/No)	
		00000	76-0386391				Kelsey-Seybold Medical Group, PLLC	TX	NI A	Physician(s) Owned	Influence	0.000	UnitedHealth Group Incorporated	NO	1
		00000	86-2407758				Kokomo Outpatient Surgery Center, LLC	IN	NI A	SC Affiliates, LLC	Ownership	100.000	UnitedHealth Group Incorporated	NO	
		00000	76-0602862				KS Management Services, L.L.C.	TX	NI A	KSMS Intermediate Holdings II, LLC	Ownership	100.000	UnitedHealth Group Incorporated	NO	
0707		00000 12827	84-2355006 20-5602615				KS Pharm, LLC	TX	NI A	Kelsey-Seybold Medical Group, PLLC	Ownership	100.000	UnitedHealth Group Incorporated	NO NO	1
10707	UnitedHealth Group Incorporated	00000					KS SC, LLC	TX	NIA	KS Management Services, L.L.C		100.000	UnitedHealth Group Incorporated	NO	
		00000	84-2241460 84-2590138				KSMS Holdings, LLC	TX	NIA	Transformer TX Holdings, LLC	Ownership	100.000	UnitedHealth Group Incorporated UnitedHealth Group Incorporated	NO	
		00000	84-2598581				KSMS Intermediate Holdings I, LLC	TX	NIA	KSMS Holdings, LLC	Ownership	100.000	UnitedHealth Group Incorporated	NO	
		00000	84-2646230				KSMS Intermediate Holdings II, LLC	TX	NIA	KSMS Intermediate Holdings I, LLC	Ownership	100.000	UnitedHealth Group Incorporated	NO	
		00000					La Esperanza del Perú S.A.	PER	NIA	Pacífico S.A. Entidad Prestadora de Salud	Ownership	100.000	UnitedHealth Group Incorporated	NO	
		00000	98-1456202				Laboratorio ROE S.A.	PER	NIA	Pacífico S.A. Entidad Prestadora de Salud .	Ownership	100.000	UnitedHealth Group Incorporated	NO	
		00000					Laboratorios Médicos Amed Quilpué S.A.	CHL	NIA	Centromed Quilpué S.A.	Ownership.	99.900	UnitedHealth Group Incorporated	NO	
		00000	1				Laboratorios Médicos Amed Quilpué S.A.	CHL	NIA	Servicios Médicos Amed Quilpué S.A.	Ownership	0.100	UnitedHealth Group Incorporated	NO	
		00000	82-4513634				Landmark Connect of Pennsylvania, PC	PA	NI A.	Physician(s) Owned	Influence	0.000	UnitedHealth Group Incorporated	NO.	1
		00000	82-5437916				Landmark Group Holdings, LLC	DE	NIA	Laser Acquisition Holdings III, LLC	Ownership	100.000	UnitedHealth Group Incorporated	NO	
		00000	36-4785073				Landmark Health NY IPA, LLC	NY	NI A	Landmark Health, LLC	Ownership.	100.000	UnitedHealth Group Incorporated	NO.	
		00000	37-1774991				Landmark Health NY PO, LLC	DE	NI A	Landmark Health, LLC	Ownership	100.000	UnitedHealth Group Incorporated	NO	
		00000	35-2547489				Landmark Health of California, LLC	DE	NI A	Landmark Health, LLC	Ownership	100.000	UnitedHealth Group Incorporated	NO	
		00000	35-2616929				Landmark Health of Massachusetts, LLC	DE	NI A	Landmark Health, LLC	Ownership	100.000	UnitedHealth Group Incorporated	NO	
		00000	37-1880434				Landmark Health of North Carolina, LLC	NC	NI A	Landmark MSO, LLC	Ownership	100.000	UnitedHealth Group Incorporated	NO	
		00000	38-3952354				Landmark Health of Oregon, LLC	DE	NI A	Landmark Health, LLC	Ownership	100.000	UnitedHealth Group Incorporated	NO	
		00000	61-1781940				Landmark Health of Pennsylvania, LLC	DE	NI A	Landmark Health, LLC	Ownership	100.000	UnitedHealth Group Incorporated	NO	
		00000	61-1752988				Landmark Health of Washington, LLC	DE	NI A	Landmark Health, LLC	Ownership	100.000	UnitedHealth Group Incorporated	NO	
							Landmark Health Technologies Private Limited							ı	
		00000						IND	NI A	Landmark India, LLC	Ownership	0.010	UnitedHealth Group Incorporated	NO	
							Landmark Health Technologies Private Limited							ı	
		00000						IND	NI A	Landmark Health, LLC	Ownership	99.990	UnitedHealth Group Incorporated	NO	
		00000	46-3015502				Landmark Health, LLC	DE	NI A	Landmark Group Holdings, LLC	Ownership	100.000	UnitedHealth Group Incorporated	NO	
		00000	37–1776229				Landmark India, LLC	DE	NI A	Landmark Health, LLC	Ownership	100.000	UnitedHealth Group Incorporated	NO	
		00000	85-0997438				Landmark Medical of Arkansas, P.A.	AR	NI A	Physician(s) Owned	Influence	0.000	UnitedHealth Group Incorporated	NO	1
		00000	47-4553619				Landmark Medical of California, PC	CA	NI A	Physician(s) Owned	Influence	0.000	UnitedHealth Group Incorporated	NO	1
		00000	83-2295301				Landmark Medical of Connecticut, PC	CT	NI A	Physician(s) Owned	Influence	0.000	UnitedHealth Group Incorporated	NO	1
		00000	85-0838149				Landmark Medical of Florida, P.A.	FL	NI A	Physician(s) Owned	Influence	0.000	UnitedHealth Group Incorporated	NO]
		00000	00 4000545				Landmark Medical of Idaho, PC	ID	NI A	Physician(s) Owned	Influence	0.000	UnitedHealth Group Incorporated	NO	1
		00000	82-4633545 82-4881602				Landmark Medical of Kansas, P.A.	KS KY.	NI A NI A	Physician(s) Owned	Influence	0.000	UnitedHealth Group Incorporated	NO	1
		00000	02-400 1002				Landmark Medical of Kentucky, PSC Landmark Medical of Louisiana, a Professional	NI	NI A	rnysician(s) owned	initiuence	0.000	UnitedHealth Group Incorporated	[NU	1
		00000	82-4881732				Corporation	LA	NI A	Physician(s) Owned	Influence	0.000	UnitedHealth Group Incorporated	NO	4
		00000	81-5364097				Landmark Medical of Massachusetts, PLLC	LA	NIA	Physician(s) Owned	Influence	0.000	UnitedHealth Group Incorporated	NO	1
		00000	86-3599871				Landmark Medical of Michigan, P.C.	MI	NIA	Physician(s) Owned	Influence	0.000	UnitedHealth Group Incorporated	NO	1
		00000	82-5084178				Landmark Medical of Mississippi, P.C.	MS	NIA	Physician(s) Owned	Influence	0.000	UnitedHealth Group Incorporated	NO	1
		00000	82-4857713				Landmark Medical of Missouri, P.C.	MO	NI A	Physician(s) Owned	Influence	0.000	UnitedHealth Group Incorporated	NO	1
		00000	85-1174070				Landmark Medical of New Hampshire, P.C.	NH	NIA	Physician(s) Owned	Influence	0.000	UnitedHealth Group Incorporated	NO	1
		00000	82-4256752				Landmark Medical of North Carolina, P.C.	NC	NI A	Physician(s) Owned	Influence	0.000	UnitedHealth Group Incorporated	NO	1
			1200102				Landmark Medical of Ohio, Professional			, 0.0.0			om townsaith droup moorporated		
		00000	82-4864947				Corporation	OH	NIA	Physician(s) Owned	Influence	0.000	UnitedHealth Group Incorporated	NO	1
		00000	47-2926188				Landmark Medical of Oregon, PC	OR	NI A	Physician(s) Owned	Influence	0.000	UnitedHealth Group Incorporated	NO	1
		00000	81-1605378				Landmark Medical of Pennsylvania, PC	PA	NI A	Physician(s) Owned	Influence	0.000	UnitedHealth Group Incorporated	NO	1
		00000	84-2830065				Landmark Medical of Rhode Island, PC	RI	NIA	Physician(s) Owned	Influence	0.000	UnitedHealth Group Incorporated	NO	1
		00000	30-1288593				Landmark Medical of Tennessee, PC	TN	NI A	Physician(s) Owned	Influence	0.000	UnitedHealth Group Incorporated	NO	1
		00000	83-2296389				Landmark Medical of Texas, PA	TX	NIA	Physician(s) Owned	Influence	0.000	UnitedHealth Group Incorporated	NO	1
		00000	84-2660339	.			Landmark Medical of Utah, PC	UT	NI A	Physician(s) Owned	Influence	0.000	UnitedHealth Group Incorporated	NO	1
		00000	85-0839774				Landmark Medical of Virginia, P.C.	VA	NIA	Physician(s) Owned	Influence	0.000	UnitedHealth Group Incorporated	NO	1
		00000	47-3028655				Landmark Medical of Washington, PC	WA	NI A	Physician(s) Owned	Influence	0.000	UnitedHealth Group Incorporated	NO	1

16.13

SCHEDULE Y

					11 1 1 1 1 1	~ - DE I AI	L OF INSURANC	<i>'</i> ∟ '	IOLD	INC COMI AN	SISILIVI				
1	2	3	4	5	6	7	8	9	10	11	12	13	14	15	16
											Type	If		'	
											of Control	Control		'	
											(Ownership,	is		ls an	
						Name of Securities			Relation-		Board.	Owner-		SCA	
						Exchange		Domi-	ship		Management,	ship		Filing	
		NAIC				if Publicly Traded	Names of	ciliary	to		Attorney-in-Fact,	Provide		Re-	
Group		Company	ID	Federal		(U.S. or	Parent, Subsidiaries	Loca-	Reporting	Directly Controlled by	Influence,	Percen-	Ultimate Controlling	quired?	
Code	Group Name	Code	Number	RSSD	CIK	International)	Or Affiliates	tion	Entity	(Name of Entity/Person)	Other)	tage	Entity(ies)/Person(s)	(Yes/No)) * '
		00000	47-1588943				Landmark Medical, P.C.	NY	NIA	Physician(s) Owned	Influence	0.000	UnitedHealth Group Incorporated	NO	1'
		00000	32-0446592				Landmark MSO, LLC	DE	NI A	Landmark Health, LLC	Ownership	100.000	UnitedHealth Group Incorporated	NO	
		00000	85-3189716				Landmark Primary Care, LLC	DE	NI A	Landmark Health, LLC	Ownership	100.000	UnitedHealth Group Incorporated	NO	
		00000					Laser Acquisition Holdings III, LLC	DE	NI A	OptumHealth Holdings, LLC	Ownership	100.000	UnitedHealth Group Incorporated	NO	
		00000	81-3732334				LDI Holding Company, LLC	DE	NI A	Diplomat Pharmacy, Inc.	Ownership	100.000	UnitedHealth Group Incorporated	NO	.]'
		00000	38-4062192				LDI Management Services, LLC	DE	NI A	LDI Holding Company, LLC	Ownership	100.000	UnitedHealth Group Incorporated	NO	
		00000	81-3741657				Leehar Distributors, LLC	DE	NI A	LDI Holding Company, LLC	Ownership	100.000	UnitedHealth Group Incorporated	NO	.]'
		00000	32-0543788				Level2 Health Holdings, Inc.	DE	NI A	UnitedHealth Group Ventures, LLC	Ownership	100.000	UnitedHealth Group Incorporated	NO	.]'
		00000	82-3161933				Level2 Health IPA, LLC	DE	NI A	Level2 Health Holdings, Inc.	Ownership	100.000	UnitedHealth Group Incorporated	NO	.]'
		00000	82-3130872				Level2 Health Management, LLC	DE	NI A	Level2 Health Holdings, Inc.	Ownership.	100.000	UnitedHealth Group Incorporated	NO	.]'
		00000	84-5003916				Level2 Medical Services, P.A.	DE	NIA	Physician(s) Owned	Influence	0.000	UnitedHealth Group Incorporated	NO	1
		00000	87-2684015				Level2 Medical Services, P.A. New Jersey	NJ	NI A	Physician(s) Owned	Influence	0.000	UnitedHealth Group Incorporated	NO	1
		00000	87-2600511				Level2 Medical Services, P.C. Alaska	AK	NI A	Physician(s) Owned	Influence	0.000	UnitedHealth Group Incorporated	NO	1
		00000					Level2 Medical Services, P.C. California	CA	NI A	Physician(s) Owned	Influence	0.000	UnitedHealth Group Incorporated	NO	1
		00000	87-0989804				Level2 Medical Services, P.C. Utah	UT	NIA	Physician(s) Owned	Influence	Ω.000	UnitedHealth Group Incorporated	NO	1
		00000	61-1028180				Lexington Surgery Center, Ltd.	KY	NIA	Surgery Center of Lexington, LLC	Ownership	78.500	UnitedHealth Group Incorporated	NO	2
		00000	36-3468942				LGH-A/Golf ASTC, L.L.C.	IL	NIA	Advocate-SCA Partners, LLC	Ownership	49.000	UnitedHealth Group Incorporated	NO	2
		00000	20-0468524				Life Strategies Counseling, Inc.	AR	NIA	Physician(s) Owned	Influence	0.000	UnitedHealth Group Incorporated	NO	1
			. 20 0 10002 1				Lifeprint Accountable Care Organization, LLC			,			om tou our til di oup most por utou		1
		00000	32-0409538				2110pt me noodantable date organization, 220	DE	NIA	Collaborative Care Holdings, LLC	Ownership.	100.000	UnitedHealth Group Incorporated	NO	'
		00000	26-3236909				LifeSolutions Administrative Services, LLC	IN	NIA	Refresh Mental Health, Inc.	Ownership	100.000	UnitedHealth Group Incorporated	NO NO	1
		00000	26-3292877				LifeSolutions Counseling Associates, P.C.	IN	NIA	Physician(s) Owned	Influence	0.000	UnitedHealth Group Incorporated	NO	1
		00000	58-2305878				LifeWell. Ltd. Co.	GA	NIA	HealthScope Benefits, Inc.	Ownership	100.000	UnitedHealth Group Incorporated	NO	1
		00000	2000070				Lightning Merger Sub Inc.	DE	NIA	UnitedHealth Group Incorporated	Ownership	100.000	UnitedHealth Group Incorporated	NO	1
		00000	51-0277181				Limestone Medical Center, LLC	DE	NIA	Virtua-SCA Holdings II. LLC	Ownership	60.000	UnitedHealth Group Incorporated	NO	2
		00000	88-0586923				Lindenhurst Holding, LLC	DE	NIA	SC Affiliates, LLC	Ownership	100.000	UnitedHealth Group Incorporated	NO	1
		00000	82-2435405				Logan Surgical Suites, LLC	UT	NIA	SCA Northern Utah Holdings, LLC	Ownership	55.000	UnitedHealth Group Incorporated	NO	
			102 2100100				Lotten-Eyes Oftalmologia Clinica e Cirurgica			Esho — Empresa de Serviços Hospitalares	omior on p.		om tourburth droup moorporatou		1
		00000	98-1337963				Ltda.	BRA	NIA	S A	Ownership	0.000	UnitedHealth Group Incorporated	NO	
			100 1001000				Lotten-Eyes Oftalmologia Clinica e Cirurgica			0.71.	omior on p.		om tourburth droup moorporatou		1
		00000	98-1337963				Ltda.	BRA	NIA	Hospital Alvorada Taguatinga Ltda	Ownership	100.000	UnitedHealth Group Incorporated	NO	'
		00000	62-1179566				Louisville S.C., Ltd.	KY	NIA	Surgery Center of Louisville, LLC	Ownership	60.200	UnitedHealth Group Incorporated	NO	
		00000	62-1179538				Louisville-SC Properties. Inc.	KY	NIA	SC Affiliates. LLC	Ownership.	100.000	UnitedHealth Group Incorporated	NO	1
			102 1110000				Loyola Ambulatory Surgery Center at Oakbrook,			OO MITTIACOO, ELO	omior on p		om tourburth droup moorporatou		1
		00000	36-4119519				Inc.	IL	NI A	ASC Network, LLC	Ownership	100.000	UnitedHealth Group Incorporated	NO	'
		50000					Loyola Ambulatory Surgery Center at Oakbrook,			Loyola Ambulatory Surgery Center at	оот оттр				1
		00000	36-4119522				P	IL	NIA	Oakbrook, Inc.	Ownership	45.000	UnitedHealth Group Incorporated	NO	2
		00000	98-1137620				Lusíadas - Parcerias Cascais, S.A.	PRT	NIA	Lusíadas, SGPS, S.A.	Ownership	100.000	UnitedHealth Group Incorporated	NO NO	1
		00000					Lastadas Tarocitas sassars, c.n.			Clínica Médico Cirúrgica de Santa Tecla,	omior on p		om tourout in droup moorporated		1
		00000	98-1139095				Lusíadas A.C.E.	PRT	NIA	S.A.	Ownership	5.000	UnitedHealth Group Incorporated	NO	
			. 50 1105055				Lastadas A.V.L.			Associação Lusíadas Knowledge Center —	owner arr p.		on tearearth aroup meorporatea		1
		00000	98-1139095				Lusíadas A.C.E.	PRT	NIA	Health Education and Research	Ownership	1.000	UnitedHealth Group Incorporated	NO	'
		00000	98-1139095				Lusíadas A.C.E.	PRT	NIA	Lusíadas - Parcerias Cascais, S.A.	Ownership	10.000	UnitedHealth Group Incorporated	NO	1
		00000	98-1139095				Lusíadas A.C.E.	PRT	NIA	CLISA — Clínica de Santo António, S.A	Ownership	10.000	UnitedHealth Group Incorporated	NO	
		00000	98-1139095				Lusíadas A.C.E.	PRT	NIA	Lusíadas, S.A.	Owner ship	20.000	UnitedHealth Group Incorporated	NO	1
		00000	98-1139095				Lusíadas A.C.E.	PRT	NIA	Lusíadas, SGPS, S.A.	Ownership	49.000	UnitedHealth Group Incorporated	NO	
		00000	98-1139095				Lusíadas A.C.E.	PRT	NIA	Lusíadas Algarve, S.A.	Owner ship	5.000	UnitedHealth Group Incorporated	NO	1
		00000	00-1103030				Lusíadas Algarve, S.A.	PRT	NIA	Lusíadas Argarve, S.A.	Ownership	100.000	UnitedHealth Group Incorporated	NO	1
		00000	98-1139089				Lusíadas S.A.	PRT	NIA	Lusíadas, SGPS, S.A.	Owner ship	100.000	UnitedHealth Group Incorporated	NO	1
		00000	98-1138570				Lusíadas, SGPS, S.A.	PRT	NIA	AMIL International S.a.r.I.	Ownership	100.000	UnitedHealth Group Incorporated	NO	1
		00000	02-0749532				Lutheran Campus ASC, LLC	CO	NIA	SCLHS-SCA Holdings, LLC	Owner ship	64.878	UnitedHealth Group Incorporated	NO	1
		00000	20-2547795				Main Line Spine Surgery Center, LLC	PA	NIA	Virtua-SCA Holdings II, LLC	Ownership	55.000	UnitedHealth Group Incorporated	NO	2
0707	UnitedHealth Group Incorporated	60321	52-1803283				MAMSI Life and Health Insurance Company	PA	NIA IA	United HealthCare Services, Inc.	Ownership	100.000	UnitedHealth Group Incorporated	NO	¢
	UnitedHealth Group Incorporated	52014	65-0303864				Managed Care of North America, Inc.	FL	IA	MCNA Health Care Holdings, LLC	Ownership		UnitedHealth Group Incorporated	NO NO	1
וטוע	uniteurearth droup incorporated	۱۹ ۵۷ ند	100-000004	.1	1	I	Imanageu care ur murtir America, inc.	FL	L I A	INVINA HEALTH VALE HUIGHTUS. LLU	I OMING 2111 h		FOR LEGITER FOR DIVIN THEOLOGICALED	INU	

				FA		A - DE I AI	L OF INSURAN		JOLL	TING CONFAIN	SISIEIVI				
1	2	3	4	5	6	7	8	9	10	11	12	13	14	15	16
											Type	If			
											of Control	Control			
											(Ownership,	is		ls an	
						Name of Constition			Deletion						
						Name of Securities			Relation-		Board,	Owner-		SCA	
						Exchange		Domi-	ship		Management,	ship		Filing	
		NAIC				if Publicly Traded	Names of	ciliary	to		Attorney-in-Fact,	Provide		Re-	
Group		Company	ID	Federal		(U.S. or	Parent, Subsidiaries	Loca-	Reporting	Directly Controlled by	Influence,	Percen-	Ultimate Controlling	quired?	
Code	Group Name	Code	Number	RSSD	CIK	International)	Or Affiliates	tion	Entity	(Name of Entity/Person)	Other)	tage	Entity(ies)/Person(s)	(Yes/No	* (د
		00000	14-1782475				Managed Physical Network, Inc.	NY	NI A	OptumHealth Care Solutions, LLC	Ownership	100.000	UnitedHealth Group Incorporated	NO	
		00000	86-1354607				Mansfield Endoscopy Center, LLC	TX	NI A	Surgical Care Affiliates, LLC	Influence	0.000	UnitedHealth Group Incorporated	NO	
		00000	20-2880404				March Holdings, Inc.	CA	NI A	Specialty Benefits, LLC	Ownership	100.000	UnitedHealth Group Incorporated	NO	
		00000	95-4874334				March Vision Care Group, Incorporated	CA	NI A	California Spring Holdings, PC	Ownership	100.000	UnitedHealth Group Incorporated	NO	1
		00000	27-3115058				March Vision Care IPA, Inc.	NY	NI A	March Vision Care Group, Incorporated	Ownership	100.000	UnitedHealth Group Incorporated	NO	1
		00000	45-4227915				March Vision Care of Texas, Inc	TX	NI A	March Vision Care Group, Incorporated	Ownership	100.000	UnitedHealth Group Incorporated	NO	1
		00000	20-3042852				March Vision Care, Inc.	CA	NI A	March Holdings, Inc.	Ownership	100.000	UnitedHealth Group Incorporated	NO	
		00000	94-3377073				Marin Health Ventures, LLC	CA	NI A	Marin Specialty Surgery Center, LLC	Ownership	100.000	UnitedHealth Group Incorporated	NO	
		00000	26-2637247				Marin Specialty Surgery Center, LLC	CA	NI A	MGH/SCA, LLC	Ownership	51.000	UnitedHealth Group Incorporated	NO	
		00000	26-2601943				Marin Surgery Holdings, Inc	DE	NI A	SC Affiliates, LLC	Ownership	100.000	UnitedHealth Group Incorporated	NO	
		00000	85-2924503				Marlin Holding Company LLC	DE	NIA	Specialty Benefits, LLC	Ownership	100.000	UnitedHealth Group Incorporated	NO	
		00000	52-1456812				Maryland Ambulatory Centers, LLC	MD	NI A	Surgery Center of Ellicott City, Inc	Ownership	50.000	.UnitedHealth Group Incorporated	NO	
		00000	52-1456812				Maryland Ambulatory Centers, LLC	MD	NI A	Maryland-SCA Centers, LLC	Ownership	44 . 118	UnitedHealth Group Incorporated	NO	
		00000	. 52-1401791				Maryland-SCA Centers, LLC	DE	NI A	SC Affiliates, LLC	Ownership	100.000	UnitedHealth Group Incorporated	NO	
		00000					Massachusetts Assurance Company, Ltd. PIC .	CYM	NI A	Collaborative Care Holdings, LLC	Ownership	800.Q	UnitedHealth Group Incorporated	NO	
		00000					Massachusetts Assurance Company, Ltd. PIC .	CYM	NI A	H&W Indemnity (SPC), Ltd.	Ownership	99.992	.UnitedHealth Group Incorporated	NO	
		00000	20-0815305				Massachusetts Avenue Surgery Center, LLC	MD	NI A	SC Affiliates, LLC	Ownership	1.540	UnitedHealth Group Incorporated	NO	
		00000	20-0815305				Massachusetts Avenue Surgery Center, LLC	MD	NI A	SCA-Bethesda, LLC	Ownership	60.441	_UnitedHealth Group Incorporated	NO	
		00000	43-1967820				MAT-RX DEVELOPMENT, L.L.C.	TX	NI A	WellMed Networks, Inc.	Ownership	100.000	UnitedHealth Group Incorporated	NO	1
		00000	35-2262695				Mat-Rx Fort Worth GP, L.L.C.	TX	NI A	MAT-RX DEVELOPMENT, L.L.C.	Ownership	100.000	UnitedHealth Group Incorporated	NO	1
		00000	62-1600267				McKenzie Surgery Center, L.P.	TN	NI A	SCA-Eugene, Inc.	Ownership	30.000	UnitedHealth Group Incorporated	NO	2
		00000	45-2542951				MCNA Health Care Holdings, LLC	FL	NI A	Marlin Holding Company LLC	Ownership	100.000	UnitedHealth Group Incorporated	NO	
0707	UnitedHealth Group Incorporated	14063	52-2459969				MCNA Insurance Company	TX	IA	MCNA Health Care Holdings, LLC	Ownership	100.000	UnitedHealth Group Incorporated	NO	
		00000	45-3641822				MCNA Systems Corp.	FL	NIA	MCNA Health Care Holdings, LLC	Ownership	100.000	UnitedHealth Group Incorporated	NO	
							LID 0			North American Medical Management		400.000			
		00000	42-1741594				MD Ops, Inc.	CA	NIA	California, Inc.	Ownership	100.000	UnitedHealth Group Incorporated	NO	
7070	UnitedHealth Group Incorporated	96310	52-1169135				MD-Individual Practice Association, Inc.	MD DE	IA	United HealthCare Services, Inc.	Ownership	100.000	UnitedHealth Group Incorporated	NO	
		00000	83-1183650				ME AHS UC LLC		NIA	Riverside Medical Management, LLC	Ownership	70.000	UnitedHealth Group Incorporated	NO	
		00000	81-0936574				ME Urgent Care Nebraska, Inc.	NE	NI A NI A	Physician(s) Owned	Ownership	100.000	. UnitedHealth Group Incorporated	NO	1
			20-3824377 81-1265129				MedExpress Development, LLC	FL	NIA	Urgent Care MSO, LLC	Influence		UnitedHealth Group Incorporated	NO	
		00000	81-4550969				MedExpress Employed Services, Inc.	DE AZ	NIA	Physician(s) Owned Physician(s) Owned	Influence	0.000	UnitedHealth Group Incorporated	NO	1
		00000	84-4234388	-			MedExpress Primary Care Arizona, P.C	AZ AR	NIA	Physician(s) Owned	Influence	0.000	UnitedHealth Group Incorporated UnitedHealth Group Incorporated	NO	1
		00000	81-4605885				MedExpress Primary Care Kansas, P.A	KS	NIA	Physician(s) Owned	Influence	0.000	UnitedHealth Group Incorporated	NO	1
		00000	82-3384324	-			MedExpress Primary Care Maryland, P.C	MD	NIA	Physician(s) Owned	Influence.	0.000	UnitedHealth Group Incorporated	NO	1
		00000	82-1096099	-			MedExpress Primary Care Massachusetts, P.C.		NIA	Physician(s) Owned	Influence	0.000	UnitedHealth Group Incorporated	NO	1
		00000	81-4396738	-			MedExpress Primary Care Minnesota P.C	MN	NIA	Physician(s) Owned	Influence	0.000	UnitedHealth Group Incorporated	NO	
		00000	83-1077265	-			MedExpress Primary Care Oklahoma, P.C.	OK	NIA	Physician(s) Owned	Influence	0.000	UnitedHealth Group Incorporated	NO	1
		טטטטע	10//200	-			MedExpress Primary Care Oktanoma, P.C			I inyo i o i a ii (o) O milicu	I III I I I I I I I I I I I I I I I I	טטט.ע	John touriearth Group Hicorporated	- IINO	1
		00000	83-0764858				mount for the state of the stat	,. SC	NIA	Physician(s) Owned	Influence	0.000	UnitedHealth Group Incorporated	NO	1
		00000	84-2500750	-			MedExpress Primary Care Texas, P.A.	TX	NIA	Physician(s) Owned	Influence	0.000	UnitedHealth Group Incorporated	NO	1
		00000	82-3395792				MedExpress Primary Care Virginia, P.C.	VA	NIA	Physician(s) Owned	Influence	0.000	UnitedHealth Group Incorporated	NO	1
		00000	82-4401181	-			MedExpress Primary Care West Virginia, Inc.		NIA	Physician(s) Owned	Influence	0.000	UnitedHealth Group Incorporated	NO	1
			81-4563448				MedExpress Primary Care Wisconsin, S.C	WI	NIA	Physician(s) Owned	Influence.	0.000	UnitedHealth Group Incorporated	NO	
			01 4000440				MedExpress Urgent Care - Northern New Jerse			Thysician(s) owned	TITI TUCITOC.	J	John teancartin aroup meorporatea		
		00000	83-2089623				PC	, NJ	NIA	Physician(s) Owned	Influence	0.000	UnitedHealth Group Incorporated	NO	1
		00000	45-5388778				MedExpress Urgent Care — New Jersey, P.C	NJ	NIA	Physician(s) Owned	Influence	0.000	UnitedHealth Group Incorporated	NO	
		00000	32-0533926				MedExpress Urgent Care Alabama, LLC	AL	NIA	Urgent Care Holdings, LLC	Ownership	100.000	UnitedHealth Group Incorporated	NO	
		00000	81-4030280				MedExpress Urgent Care Arizona, P.C.	AZ	NIA	Physician(s) Owned	Influence	0.000	UnitedHealth Group Incorporated	NO	1
		00000	46-4348120				MedExpress Urgent Care Arkansas, P.A.	AR	NIA	Physician(s) Owned	Influence.	0.000	UnitedHealth Group Incorporated	NO	1
		00000	82-0930142				MedExpress Urgent Care California, P.C.	CA	NIA	Physician(s) Owned	Influence	0.000	UnitedHealth Group Incorporated	NO	1
		00000	81-1956812				MedExpress Urgent Care Connecticut, P.C	CT	NIA	Physician(s) Owned	Influence	0.000	UnitedHealth Group Incorporated	NO	
		00000	82-1135336				MedExpress Urgent Care Idaho, P.C.	ID	NI A	Physician(s) Owned	Influence	0.000	UnitedHealth Group Incorporated	NO]1
			47-4308614				MedExpress Urgent Care Illinois, P.C.	IL	NI A	Physician(s) Owned	Influence	0.000	UnitedHealth Group Incorporated	NO	1

1	2	3	4	5	6	7	8	9	10	11	12	13	14	15	10
				_											16
											Type	If			
											of Control	Control			
											(Ownership,	is		Is an	
									D 1 "						
						Name of Securities			Relation-		Board,	Owner-		SCA	
1 1						Exchange		Domi-	ship		Management,	ship		Filing	
1		NAIC				if Publicly Traded	Names of	ciliary	to		Attorney-in-Fact,	Provide		Re-	
Group		Company	ID	Federal		(U.S. or	Parent, Subsidiaries	Loca-	Reporting	Directly Controlled by	Influence,	Percen-	Ultimate Controlling	quired?	1
Code	Group Name	Code	Number	RSSD	CIK	International)	Or Affiliates	tion	Entity	(Name of Entity/Person)	Other)	tage	Entity(ies)/Person(s)	(Yes/No	* ((
	'	00000	81-5353472			,	MedExpress Urgent Care Iowa, P.C.	IA	NIA.	Physician(s) Owned	Influence	0.000	UnitedHealth Group Incorporated	NO	11
		00000	47-1919283				MedExpress Urgent Care Kansas, P.A.	KS	NI A	Physician(s) Owned	Influence	0.000	UnitedHealth Group Incorporated	NO	1
		00000	82-1719888				MedExpress Urgent Care Maine, Inc.	ME	NIA	Urgent Care Holdings, LLC	Ownership	100.000	UnitedHealth Group Incorporated	NO	
			81-1125396				MedExpress Urgent Care Minnesota P.C.	MN	NIA	Physician(s) Owned	Influence	0.000	UnitedHealth Group Incorporated	NO.	1
		00000	47-3132625				MedExpress Urgent Care Missouri P.C.	MO	NIA	Physician(s) Owned	Influence	0.000	UnitedHealth Group Incorporated	NO	1
		00000	82-0631738				MedExpress Urgent Care New Hampshire, Inc	NH	NI A	Urgent Care Holdings, LLC	Ownership	100.000	UnitedHealth Group Incorporated	NO	
			81-5138747				MedExpress Urgent Care North Carolina, P.C.	NC	NI A	Physician(s) Owned	Influence	0.000	UnitedHealth Group Incorporated	NO	11
							MedExpress Urgent Care of Boynton Beach, LLC			,			1		
		00000	20-2545363				mode.Apr 000 or gont our o'r boynton bodon, 220	FL	NIA	MedExpress Development, LLC	Ownership	100.000	UnitedHealth Group Incorporated	NO	
			82-1919436				MedExpress Urgent Care Oregon, P.C.	OR	NI A	Physician(s) Owned	Influence	0.000	UnitedHealth Group Incorporated	NO	11
			81-5362765				MedExpress Urgent Care Rhode Island, P.C.	RI	NIA	Physician(s) Owned	Influence	0.000	UnitedHealth Group Incorporated	NO	11
			81-5380706				MedExpress Urgent Care South Carolina, P.C.	SC	NIA	Physician(s) Owned	Influence	0.000	UnitedHealth Group Incorporated	NO	1
			47-5147441				MedExpress Urgent Care Texas, P.A	TX	NIA	Physician(s) Owned	Influence	0.000	UnitedHealth Group Incorporated	NO	1
			82-2443118				MedExpress Urgent Care Washington, P.C	WA	NI A	Physician(s) Owned	Influence	0.000	UnitedHealth Group Incorporated	NO	1
			81-4281678				MedExpress Urgent Care Wisconsin, S.C.	WI	NIA	Physician(s) Owned	Influence	0.000	UnitedHealth Group Incorporated	NO	11
			85-1474287				MedExpress Urgent Care, Inc Ohio	OH	NIA	Urgent Care Holdings, LLC	Ownership.	100.000	UnitedHealth Group Incorporated	NO	
		90000	05-1474207				MedExpress Urgent Care, Inc West Virginia		NI //	orgent care norunigs, LLC	Owner Sirrp	100.000	Tom teamearth aroup moorporated		
		00000	26-4546400				wedexpress orgent date, inc west virginia	WV	NIA	Physician(s) Owned	Influence	0.000	UnitedHealth Group Incorporated	NO	1
		00000	47-1804667				MedExpress Urgent Care, P.C. — Georgia	GA	NIA	Physician(s) Owned	Influence	0.000	UnitedHealth Group Incorporated	NO	1
		00000	90-0929572				MedExpress Orgent Care, P.C. — Georgia	IN	NIA	Physician(s) Owned	Influence	0.000	UnitedHealth Group Incorporated	NO	1
		00000	45-3461101					MD	NIA	Physician(s) Owned	Influence	0.000	UnitedHealth Group Incorporated	NO	
		00000	40-3401101				MedExpress Urgent Care, P.C. — Maryland		NI A	Physician(s) Owned	Tri Tuerice	D.000	. Unitednearth Group Incorporated	INU	1
		00000	47-1857908				MedExpress Urgent Care, P.C. — Massachusetts	MA	NIA	Physician(s) Owned	Influence	0.000	UnitedHealth Group Incorporated	NO	1
		00000	46-4793937				MedExpress Urgent Care, P.C. — Michigan	MI	NIA	Physician(s) Owned	Influence	0.000	UnitedHealth Group Incorporated	NO	
			47-1824365					OK	NIA		Influence	0.000			!
		00000	26-3750502				MedExpress Urgent Care, P.C. — Oklahoma	UK PA	NIA	Physician(s) Owned Physician(s) Owned	Influence	0.000	. UnitedHealth Group Incorporated	NO	1
			45-4973138				MedExpress Urgent Care, P.C. — Pennsylvania				Influence		UnitedHealth Group Incorporated	NO	1
		00000	45-49/3138				MedExpress Urgent Care, P.C Tennessee	TN	NI A NI A	Physician(s) Owned Physician(s) Owned	Influence	0.000	.UnitedHealth Group Incorporated UnitedHealth Group Incorporated	. NO	1
							MedExpress Urgent Care, P.C Virginia	KY							1
			83-1565124 45-5436856				MedExpress Urgent Care, P.S.C Kentucky	NY DE	NI A	Physician(s) Owned Physician(s) Owned	Influence	0.000	. UnitedHealth Group Incorporated	NO NO	
		00000					MedExpress, Inc. — Delaware Medical Clinic of North Texas PLLC		NIA NIA	USMD Affiliated Services	Influence	0.000	UnitedHealth Group Incorporated	NO	1
			75-2566987					TX	NIA	Home Medical S.A.	Ownership		UnitedHealth Group Incorporated	NO	
		00000					Medical Hilfe S.A.		NIA	Saden S.A.	Ownership	100.000	UnitedHealth Group Incorporated	NO	
		00000	05 4700407				Medical Hilfe S.A.	CHL			Ownership	0.000	. UnitedHealth Group Incorporated		
		00000	95-4708497				Medical Support Los Angeles, Inc.	CA	NIA	MSLA Management LLC	Ownership	100.000	UnitedHealth Group Incorporated	NO	
		00000	26-0636717 32-0037402				Medical Surgical Centers of America, Inc	DE	NIA NIA	ASC Network, LLC	Ownership	100.000	UnitedHealth Group Incorporated	NO	
		00000					Medical Transportation Services, LLC			United HealthCare Services, Inc.	**************************************		UnitedHealth Group Incorporated		
			75-2515691				MedSynergies, LLC	DE	NI A	Mustang Razorback Holdings, Inc.	Ownership	100.000	UnitedHealth Group Incorporated	NO	
			58-2101921				Melbourne Surgery Center, LLC	GA	NI A	Surgical Care Partners of Melbourne, LLC	Ownership	100.000	UnitedHealth Group Incorporated	NO	
		00000	82-4964787				Memorial City Holdings, LLC	DE	NIA	SCA-Memorial City, LLC	Ownership	51.000	UnitedHealth Group Incorporated	NO	
		00000	82-3689933				Memorial City Partners, LLC	DE	NI A	Memorial City Holdings, LLC	Ownership	51.000	UnitedHealth Group Incorporated	NO	
			05 4000405							MH Physician Three Holdco, a Medical	l		I		1 .
		00000	95-4688463				Memorial Healthcare IPA, GP	CA	NI A	Corporation	Ownership	99.000	UnitedHealth Group Incorporated	NO	1
		00000	37-1782795				Memorial Houston Surgery Center, LLC	TX	NI A	SCA-Memorial, LLC	Ownership	54.227	UnitedHealth Group Incorporated	NO	
							MemorialCare Surgical Center at Orange Coast								_
		00000	26-1394069				LLC	CA	NI A	Beach Surgical Holdings LLC	Ownership	52.825	UnitedHealth Group Incorporated	NO	2
							MemorialCare Surgical Center at Saddleback,			L	L		I		
			20-3678259				LLC	CA	NI A	Beach Surgical Holdings LLC	Ownership	55.337	UnitedHealth Group Incorporated	NO	2
			62-1396317				Mental Health Resources, PLLC	TN	NI A	Physician(s) Owned	Influence	0.000	.UnitedHealth Group Incorporated	NO	1
			27-0203906				Mesquite Liberty, LLC	NV	NI A	Sierra Health Services, Inc.	Ownership	80.357	UnitedHealth Group Incorporated	NO	
		00000	38-3861395				MGH/SCA, LLC	CA	NI A	SC Affiliates, LLC	Ownership	1.000	.UnitedHealth Group Incorporated	NO	
		00000	38-3861395				MGH/SCA, LLC	CA	NIA	Marin Surgery Holdings, Inc.	Ownership	99.000	_UnitedHealth Group Incorporated	NO	
							MH Physician Three Holdco, a Medical								
			27-4691544				Corporation	CA	NIA	Physician(s) Owned	Influence	0.000	UnitedHealth Group Incorporated	NO	1
		00000	27-2252446				MHC Real Estate Holdings, LLC	CA	NI A	Monarch Management Services, Inc.	Ownership	100.000	UnitedHealth Group Incorporated	NO	

				PAI	KI 1 4	A - DE I AI	L OF INSURANC	J⊑ [JULL	HING COMPAINT	SISIEIVI				
1	2	3	4	5	6	7	8	9	10	11	12	13	14	15	16
											Type	If			
											of Control	Control			
											(Ownership,	is		Is an	
						Name of Securities			Relation-		Board,	Owner-		SCA	
						Exchange		Domi-	ship		Management,	ship		Filing	
		NAIC				if Publicly Traded	Names of	ciliary	to		Attorney-in-Fact,	Provide		Re-	
Group		Company	ID	Federal		(U.S. or	Parent, Subsidiaries	Loca-	Reporting	Directly Controlled by	Influence,	Percen-	Ultimate Controlling	auired?	,
Code	Group Name	Code	Number	RSSD	CIK	International)	Or Affiliates	tion	Entity	(Name of Entity/Person)	Other)	tage	Entity(ies)/Person(s)	(Yes/No	
Code	Gloup Name	00000	80-0507474	NOOD	CIR	international)	MHCH. Inc.	CA	NIA	Monarch HealthCare, A Medical Group, Inc.	Ownership	100.000	UnitedHealth Group Incorporated	N0	4
		90000	60-0307474				MHIPA Physician Two Holdco, a Medical	UA	NI A	monarch hearthcare, A medical Group, Inc.	Owner Strip	100.000	Onitednearth Group incorporated	[NU	
		00000	27-4691508				Corporation	CA	NIA	Physician(s) Owned	Influence	0.000	UnitedHealth Group Incorporated	NO	1
		00000	36-4600281				Miami Surgery Center, LLC	DE	NIA	SCA-Doral, LLC	Ownership	50.185	UnitedHealth Group Incorporated	NO	
			10001000201				Mid-West National Life Insurance Company of			John Borur, EEO	omioi om p		Som tourburth droup moorporated		
0707	UnitedHealth Group Incorporated	66087	62-0724538				Tennessee	TX	IA	HealthMarkets, LLC	Ownership	100.000	UnitedHealth Group Incorporated	NO	
		00000	20-3345412				Midlands Orthopaedics Surgery Center, LLC	SC	NIA	SCA-Midlands, LLC	Ownership	39.561	UnitedHealth Group Incorporated	NO	2
		00000	20-8103522				Midwest Center for Day Surgery, LLC	IL	NI A	Advocate-SCA Partners, LLC	Ownership	65.457	UnitedHealth Group Incorporated	NO	
		00000	83-0543458				Mile High SurgiCenter, LLC	CO	NI A	SCA-Denver Physicians Holdings, LLC	Ownership	100.000	UnitedHealth Group Incorporated	NO	
		00000	47-2117693				Mindscapes Counseling, LLC	CT	NI A	Refresh Connecticut LLC	Ownership	100.000	UnitedHealth Group Incorporated	NO	1
		00000	81-2977678				Mobile Medical Services of New Jersey, PC	NJ	NI A	Physician(s) Owned	Influence	0.000	UnitedHealth Group Incorporated	NO	1
		00000	30-0445773				Mobile Medical Services, P.C.	NY	NI A	Physician(s) Owned	Influence	0.000	.UnitedHealth Group Incorporated	NO	1
		00000	63-0883553				Mobile-SC, LTD.	AL	NI A	SCA-Mobile, LLC	Ownership	20.000	UnitedHealth Group Incorporated	NO	2
		00000	22-3935634				Monarch Health Plan, Inc.	CA	NI A	Monarch HealthCare, A Medical Group, Inc	Ownership	100.000	UnitedHealth Group Incorporated	NO	1
										MH Physician Three Holdco, a Medical					
		00000	33-0587660				Monarch HealthCare, A Medical Group, Inc	CA	NIA	Corporation	Ownership	100.000	UnitedHealth Group Incorporated	NO	1
		00000	45-3142852				Monarch Management Services, Inc.	DE	NI A NI A	Collaborative Care Holdings, LLC Physician(s) Owned	OwnershipInfluence	100.000	UnitedHealth Group Incorporated	NO	
		00000	84–4887072				Monika Roots, M.D., P.C.		NI A	Physician(s) Owned	Influence	0.000	UnitedHealth Group Incorporated	INU	1
		00000	52-1401868				Montgomery Surgery Center Limited Partnershi	p MD	NIA	Maryland Ambulatory Centers, LLC	Ownership.	51.000	UnitedHealth Group Incorporated	NO	
		00000	26-3513595				Morris County Surgical Center, LLC	NJ	NIA	SCA-Morris County, LLC	Owner Ship	52.662	UnitedHealth Group Incorporated	NO	
		00000	20-5892451				Mosaic Management Services, Inc.	CA	NIA	Talbert Medical Group, P.C.	Ownership.	100.000	UnitedHealth Group Incorporated	NO	1
		00000	81-1633765				MSLA Management LLC	DE	NIA	OptumServe Health Services, Inc.	Ownership	100.000	UnitedHealth Group Incorporated	NO	
		00000	62-1506649				Mt. Pleasant Surgery Center, L.P.	TN	NIA	Endoscopy Center Affiliates, Inc.	Ownership	1.000	UnitedHealth Group Incorporated	NO	
		00000	62-1506649				Mt. Pleasant Surgery Center, L.P.	TN	NIA	SCA-Mt. Pleasant, LLC	Ownership	99.000	UnitedHealth Group Incorporated	NO	1
										Esho — Empresa de Serviços Hospitalares			1		1
		00000	98-1285432				Multiangio Ltda.	BRA	NI A	S.A	Ownership	100.000	UnitedHealth Group Incorporated	NO	
		00000	45-4450466				Murrells Inlet ASC, LLC	SC	NI A	SCA Murrells Inlet, LLC	Ownership	65.000	UnitedHealth Group Incorporated	NO	
		00000	20-4209261				Muskogee Surgical Investors, LLC	OK	NI A	Surgery Center of Muskogee, LLC	Ownership	100.000	UnitedHealth Group Incorporated	NO	
		00000	47-1935798				Mustang Razorback Holdings, Inc.	DE	NI A	Optum360 Solutions, LLC	Ownership	100.000	UnitedHealth Group Incorporated	NO	
		00000	26-2564744				My Wellness Solutions, LLC	DE	NI A	OptumHealth Care Solutions, LLC	Ownership	100.000	. UnitedHealth Group Incorporated	NO	
		00000	20-3236839				NAMM Holdings, Inc.	DE	NIA	Aveta Inc.	Ownership	100.000	UnitedHealth Group Incorporated	NO	
		00000	56-2627070				NAMM Medical Group Holdings, Inc.	CA	NI A	Physician(s) Owned	Influence	0.000	.UnitedHealth Group Incorporated	NO	
0707		00000	61-1627269				NAMM MGH, Inc.	CA	NIA	Physician(s) Owned	Influence	0.000	UnitedHealth Group Incorporated	NO	1
	UnitedHealth Group Incorporated UnitedHealth Group Incorporated	98205 95251	73–1187572 76–0196559				National Foundation Life Insurance Company National Pacific Dental, Inc.	TX	IA	Enterprise Life Insurance Company Dental Benefit Providers, Inc.	Ownership	100.000	UnitedHealth Group Incorporated	NO NO	
1010	oniteumearth Group incorporated	93231	36-3549627				National Surgery Centers, LLC	. DE	NIA	Surgical Care Affiliates, LLC	Ownership.	100.000	UnitedHealth Group Incorporated UnitedHealth Group Incorporated	NO	
		00000	45-3735192				Navigator Health, Inc.	DE	NIA	naviHealth Holdings, LLC	Ownership	100.000	UnitedHealth Group Incorporated	NO	
		00000	84-2283691				Naviguard, Inc.	DE	NIA	United HealthCare Services, Inc.	Ownership.	100.000	UnitedHealth Group Incorporated	NO	
		00000	84-3482655				naviHealth Care at Home, LLC	DE	NIA	naviHealth. Inc.	Ownership	100.000	UnitedHealth Group Incorporated	NO	
		00000	85-0975337				naviHealth Coordinated Care SC. P.C.	. MI	NIA	Physician(s) Owned	Influence.	0.000	.UnitedHealth Group Incorporated	NO	1
		00000	84-5020906				naviHealth Coordinated Care, LLC	DE	NIA	naviHealth. Inc.	Ownership	100.000	UnitedHealth Group Incorporated	NO	1
		00000	35-2431677	1			naviHealth Holdings, LLC	. DE	NI A	Nomad Buyer. Inc.	Ownership.	100.000	UnitedHealth Group Incorporated	NO	1
		00000	84-3469040				naviHealth Michigan HBPC, P.C.	MI	NI A	Physician(s) Owned	Influence	0.000	UnitedHealth Group Incorporated	NO	.]1
		00000	61-1669841				naviHealth SM Holdings, Inc.	DE	NIA	naviHealth Holdings, LLC	Ownership	100.000	UnitedHealth Group Incorporated	NO	
		00000	36-4719151				naviHealth, Inc.	DE	NI A	naviHealth Holdings, LLC	Ownership	100.000	UnitedHealth Group Incorporated	NO	
		00000	47-2693055				NC Center For Resiliency, PLLC	NC	NI A	Physician(s) Owned	Influence	0.000	UnitedHealth Group Incorporated	NO	1
.0707	UnitedHealth Group Incorporated	95123	65-0996107				Neighborhood Health Partnership, Inc	FL	IA	UnitedHealthcare, Inc.	Ownership	100.000	UnitedHealth Group Incorporated	NO	
		00000	20-4755277				Netwerkes, LLC	TN	NIA	Optum360 Solutions, LLC	Ownership	100.000	UnitedHealth Group Incorporated	NO	
7070	UnitedHealth Group Incorporated	95758	88-0228572				Nevada Pacific Dental	NV	IA	Dental Benefit Providers, Inc.	Ownership	100.000	UnitedHealth Group Incorporated	NO	
		1					New Orleans Regional Physician Hospital					1			
		00000	72-1267232				Organization, L.L.C.	LA	NI A	UnitedHealthcare, Inc.	Ownership	100.000	UnitedHealth Group Incorporated	NO	
							New Perspectives Center for Counseling &				L		l	1	
		00000	93-1173779			l	Therapy, L.L.C.	OR	NI A	Physician(s) Owned	Influence	0.000	UnitedHealth Group Incorporated	NO	1

				FA		A - DE I AI	L OF INSURANC		HOLL	HING COMPAIN I	SISIEW				
1	2	3	4	5	6	7	8	9	10	11	12	13	14	15	16
				-							Type	If			
											of Control	Control			
											(Ownership,	is		ls an	
						Name of Constition			Relation-		Board.	Owner-		SCA	
						Name of Securities		D:							
						Exchange		Domi-	ship		Management,	ship		Filing	
		NAIC				if Publicly Traded	Names of	ciliary	to		Attorney-in-Fact,	Provide		Re-	
Group		Company	ID	Federal		(U.S. or	Parent, Subsidiaries	Loca-	Reporting	Directly Controlled by	Influence,	Percen-	Ultimate Controlling	quired?	
Code	Group Name	Code	Number	RSSD	CIK	International)	Or Affiliates	tion	Entity	(Name of Entity/Person)	Other)	tage	Entity(ies)/Person(s)	(Yes/No)) *
		00000	84-1250135				New West Physicians, Inc.	CO	NI A	Newton Holdings, LLC	Ownership	100.000	UnitedHealth Group Incorporated	NO	
							New York Licensed Clinical Social Work, P.C.								
		00000	86-3891057					NY	NI A	Physician(s) Owned	Influence	0.000	UnitedHealth Group Incorporated	NO	1
		00000	30-1080342				Newton_Holdings, LLC	DE	NI A	Collaborative Care Holdings, LLC	Ownership	80 . 100	UnitedHealth Group Incorporated	NO	
		00000	83-1111251				Nomad Buyer, Inc.	DE	NI A	UnitedHealth Group Incorporated	Ownership	100.000	UnitedHealth Group Incorporated	NO	
							North American Medical Management California,					400.000			
		00000	33-0673955				Inc.	TN	NI A	NAMM Holdings, Inc.	Ownership	100.000	UnitedHealth Group Incorporated	NO	
		00000	27-2248103				North Dallas Surgical Center, LLC	DE	NI A	Surgical Care Affiliates, LLC	Influence	0.000	UnitedHealth Group Incorporated	NO	
		00000	91-1276412				North Kitsap Ambulatory Surgery Center, LLC	WA	NI A	SCA Pacific Surgery Holdings, LLC	Ownership	9.990	UnitedHealth Group Incorporated	NO	2
		00000	00 0504407				North Puget Sound Oncology Equipment Leasing	WA	NII 4	F 11 100 1		74 050			
		00000	20-2564137 88-0245121				Company, LLC	WA NV	NI A	Everett MSO, Inc	Ownership	71.250	UnitedHealth Group Incorporated	NO	
		00000							NI A		Ownership		UnitedHealth Group Incorporated		
		00000	63-1240726				Northern Rockies Surgery Center, L.P.	TN	NI A	Northern Rockies Surgicenter, Inc.	Ownership	35.000	UnitedHealth Group Incorporated	NO	2
		00000	81-0399251				Northern Rockies Surgicenter, Inc.	AZ	NI A	National Surgery Centers, LLC	Ownership	100.000	UnitedHealth Group Incorporated	NO	
		00000					Northlight Counseling Associates, Inc		NI A NI A	Physician(s) Owned	Ownership	0.000	UnitedHealth Group Incorporated UnitedHealth Group Incorporated	NO	
		00000	9 1- 1099944					WA	NIA	The Polyclinic, PLLC	Owner Strip	21.480	Unitednearth Group Incorporated	INO	1
		00000	45-5055997				Northwest Spine and Laser Surgery Center LLC	OR	NI A	Providence & SCA Off-Campus Holdings, LLC _	Ownership	51.000	UnitedHealth Group Incorporated	NO	
		00000	37-1007387				Northwest Surgicare, LLC	DE	NIA	Surgery Center Holding, LLC	Ownership	100.000	UnitedHealth Group Incorporated	NO	
		00000					Northwest Surgicare, Ltd., an Illinois	VE	NI A	Surgery Center Hording, LLC	Owner Strip	100.000	Unitednearth Group Incorporated	INO	
		00000	75-2494046				Limited Partnership	IL	NI A	Northwest Surgicare, LLC	Ownership	68.000	UnitedHealth Group Incorporated	NO	
		00000					Northwest Surgicare, Ltd., an Illinois	الــــــــــــــــــــــــــــــــــ	NI A	Not thivest outgreate, LLC	Owner Sirrp		oniteunearth droup incorporated	INU	1
		00000	75-2494046				Limited Partnership	IL	NIA	Endoscopy Center Affiliates, Inc	Ownership	1.000	UnitedHealth Group Incorporated	NO	
		00000	61-1855159				NPN IPA Washington, PLLC	WA	NI A	Everett Physicians, Inc. P.S.	Ownership	100.000	UnitedHealth Group Incorporated	NO	11
		00000	56-1963226				NSC Greensboro West, LLC	DE	NI A	National Surgery Centers, LLC	Ownership	49.000	UnitedHealth Group Incorporated	NO	2
		00000	56-1775016				NSC Greensboro, LLC	DE	NIA	National Surgery Centers, LLC	Ownership	100.000	UnitedHealth Group Incorporated	NO	1
		00000	36-4210296				NSC Lancaster, LLC	DE	NI A	National Surgery Centers, LLC	Ownership	100.000	UnitedHealth Group Incorporated	NO	1
		00000	91-1553479				NSC Seattle, Inc.	WA	NIA	National Surgery Centers, LLC	Ownership	100,000	UnitedHealth Group Incorporated	NO	
		00000	33-0812824				NSC Upland, LLC	DE	NI A	National Surgery Centers, LLC	Ownership	100.000	UnitedHealth Group Incorporated	NO	
		00000	38-2481929				Oakland Psychological Clinic, P.C.	MI	NI A	Perspectives of Troy, P.C.	Ownership	100.000	UnitedHealth Group Incorporated	NO	1
		00000	83-4364718				OC Cardiology Practice Partners, LLC	DE	NI A	SC Affiliates, LLC	Ownership	100.000	UnitedHealth Group Incorporated	NO	
		00000	84-3189778				OCC MSO, LLC	DE	NI A	OptumCare Specialty Practices, LLC	Ownership	50.000	UnitedHealth Group Incorporated	NO	
		00000	45-2662292				OhioSolutions.org LLC	OH	NI A	Refresh Mental Health, Inc.	Ownership	100.000	UnitedHealth Group Incorporated	NO	
		00000	93-0979031	.			OHR Physician Group, P.C.	0R	NIA	Physician(s) Owned	Influence	0.000	UnitedHealth Group Incorporated	NO	1
		00000	98-1454609				Omesa SpA	CHL	NI A	Saden S.A.	Ownership	0.004	UnitedHealth Group Incorporated	NO	
		00000	98-1454609	.			Omesa SpA	CHL	NI A	Vida Integra S.p.A.	Ownership	99.996	UnitedHealth Group Incorporated	NO	4
		00000	27-0062838				OmniClaim, LLC	DE	NI A	Equian, LLC	Ownership	100.000	UnitedHealth Group Incorporated	NO	
		00000	98-1456252	-			Oncocare S.A.C.	PER	NI A	Pacífico S.A. Entidad Prestadora de Salud	Ownership	80.000	UnitedHealth Group Incorporated	NO	
		00000	26-1914835				Ophthalmology Surgery Center of Dallas, LLC .	TX	NI A	Surgical Care Affiliates, LLC	Influence	0.000	UnitedHealth Group Incorporated	NO	
9707	_UnitedHealth Group Incorporated	96940	52-1518174				Optimum Choice, Inc.	MD	IA	United HealthCare Services, Inc.	Ownership	100.000	UnitedHealth Group Incorporated	NO	
		00000	47-0858534	3202702			Optum Bank, Inc.	UT	NI A	Optum Financial, Inc.	Ownership	100.000	UnitedHealth Group Incorporated	NO	
		00000	36-3437660	-			Optum Biometrics, Inc.	IL	NI A	OptumHealth Care Solutions, LLC	Ownership	100.000	UnitedHealth Group Incorporated	NO	
		00000	45-3143218				Optum Care Networks, Inc.	DE	NI A	Collaborative Care Holdings, LLC	Ownership	100.000	UnitedHealth Group Incorporated	NO	
		00000	13-4138665	-			Optum Care of New York Management, Inc.	NY	NI A	Inspiris, Inc.	Ownership	100.000	UnitedHealth Group Incorporated	NO	{
		00000	26-0683057				Optum Care Services Company	TN	NI A	Inspiris, Inc.	Ownership	100.000	UnitedHealth Group Incorporated	NO	
		00000	83-1959511	-			Optum Care, Inc.	DE	NI A	Collaborative Care Services, Inc.	Ownership	100.000	UnitedHealth Group Incorporated	NO	t
		00000	75-2778455				Optum Clinic, P.A.	TX	NI A	Physician(s) Owned		0.000	UnitedHealth Group Incorporated	NO	
		00000	88-1704725 37-1782217	-			Optum Clinics Holding Company, Inc.	DE	NI A NI A	Collaborative Care Holdings, LLC	Ownership	100.000	UnitedHealth Group Incorporated	NO NO	1
	·	00000	37-1/8221/	-			Optum Clinics Holdings, Inc.	DE	NIA NIA	Collaborative Care Holdings, LLC	Ownership	100.000	UnitedHealth Group Incorporated	NO	1
		00000	20-3253658				Optum Clinics Intermediate Holdings, Inc Optum Compounding Services, LLC	AZ	NIA	Optum Pharmacy 801, Inc.	Ownership	100.000	UnitedHealth Group Incorporated UnitedHealth Group Incorporated	NO	1
		00000	47-0858530				Optum Financial. Inc.	DE	NIA	OptumHealth Holdings, LLC	Owner Ship	100.000	UnitedHealth Group Incorporated	NO	1
		00000	85-2786455	-			Optum Frontier Therapies Holdings, LLC	DE	NIA	Optum, Inc.	Owner Ship	100.000	UnitedHealth Group Incorporated	NO	1
		00000	45-2532834				Optum Frontier Therapies Holdings, LLC	NV NV	NIA	Optum Frontier Therapies Holdings, LLC	Owner Ship		UnitedHealth Group Incorporated	NO NO	1
			1 TO COULOUT		1	I	TOP LUM I TOTAL TO	I INV	-tINI /	TOPIUM I TOTILIET THETAPIES HUTUINGS, LLU	Unition Still P		.ioiii touroa itii uiuupi iilou bula teu	. IVU	4

16.18

SCHEDULE Y

				PA		A - DE I AI	L OF INSURANCE	/C	HOLL	HING COMPANT	SISIEIVI				
1	2	3	4	5	6	7	8	9	10	11	12	13	14	15	16
			-	_		1	_	-			Type	lf		' '	
											of Control	Control		'	
											(Ownership,	is		ls an	
						Name of Securities			Relation-		Board,	Owner-		SCA	
						Exchange		Domi-	ship		Management,	ship		Filing	
		NAIC					Names of								
0		NAIC	ID	F11		if Publicly Traded	Names of	ciliary	to	Dina atta Camballa di ba	Attorney-in-Fact,	Provide	I IIIi	Re-	
Group	Outside Name	Company		Federal RSSD	Olla	(U.S. or	Parent, Subsidiaries Or Affiliates	Loca-	Reporting	Directly Controlled by	Influence,	Percen-	Ultimate Controlling	quired?	
Code	Group Name	Code	Number	RSSD	CIK	International)		tion	Entity	(Name of Entity/Person)	Other)	tage	Entity(ies)/Person(s)	(Yes/No)	4——
		00000	45-2301399				Optum Frontier Therapies, LLC	MI	NI A	Optum Frontier Therapies Holdings, LLC	Ownership	100.000	UnitedHealth Group Incorporated	NO	
		00000	87-1335182				Optum Genomics, Inc	DE	NI A	United HealthCare Services, Inc.	Ownership	100.000	UnitedHealth Group Incorporated	NO	
		00000	98-1103015				Limited	IND	NIA	UnitedHealth International, Inc.	Ownership	0.001	UnitedHealth Group Incorporated	NO	
		00000	. 30-1103013	-			Optum Global Solutions (India) Private	IND	NIA	offiteunearth international, inc.	Owner Strip	100.001	officerearth Group Theorporated	INO	
		00000	98-1103015				Limited	IND	NI A	Optum Global Solutions International B.V	Ownership.	99.999	UnitedHealth Group Incorporated	NO	
		00000	98-1097776				Optum Global Solutions (Philippines), Inc	PHL	NIA	Optum Global Solutions International B.V.	Ownership	99.993	UnitedHealth Group Incorporated	NO	
		00000	100 100///0				Optum Global Solutions Colombia S.A.S.	COL	NIA	Bordeaux UK Holdings II Limited	Ownership	100.000	UnitedHealth Group Incorporated	NO	1
		00000	98-1201187				Optum Global Solutions International B.V.	NLD	NI A	OptumHealth International B.V.	Ownership	2.520	UnitedHealth Group Incorporated	NO]
		00000	98-1201187				Optum Global Solutions International B.V	NLD	NI A	Optum Technology, LLC	Ownership	97.480	UnitedHealth Group Incorporated	NO	
		00000	04-3574101	.			Optum Government Solutions, Inc.	DE	NIA	OptumInsight, Inc.	Ownership	100.000	UnitedHealth Group Incorporated	NO	
		00000	30-0226127				Optum Growth Partners Holdings, Inc	DE	NI A	Optum, Inc.	Ownership	100.000	UnitedHealth Group Incorporated	NO	I
		00000	84-3719654				Optum Growth Partners, LLC	DE	NI A	Optum Growth Partners Holdings, Inc	Ownership	100.000	UnitedHealth Group Incorporated	NO	
							Optum Health & Technology (Hong Kong) Limited							'	
		00000						HKG	NI A	OptumHealth International B.V	Ownership	100.000	UnitedHealth Group Incorporated	NO	
							Optum Health & Technology (India) Private								
		00000	98-1095799	-			Limited	IND	NI A	OptumHealth International B.V	Ownership	99.999	UnitedHealth Group Incorporated	NO	
			00 1005700				Optum Health & Technology (India) Private								
		00000	. 98–1095799				Limited Optum Health & Technology (Singapore) Pte.	IND	NI A	United Behavioral Health	Ownership	0.001	UnitedHealth Group Incorporated	NO	
		00000	98-1097886				Ltd.	SGP	NIA	OptumHealth International B.V	Ownership	100.000	UnitedHealth Group Incorporated	NO	
		00000	20-2149493				Optum Health & Technology (US), LLC	MO	NIA	OptumHealth Holdings, LLC	Ownership	100.000	UnitedHealth Group Incorporated	NO	
		90000	. 20-2 143430				Optum Health & Technology Holdings (US), Inc.	INO	NI 7	optumiearth norumgs, LLC	Owner strip		on tealeatti aroup moorporatea		
		00000	43-1747235				optum hearth a recombinegy horarings (66), me.	MO	NIA	Optum. Inc.	Ownership	100.000	UnitedHealth Group Incorporated	NO	
							Optum Health & Technology Serviços do Brasil			op to, 1110.	отпологир		om tourist aroup mon por atou		1
		00000	98-1184561				Ltda.	BRA	NIA	OptumInsight, Inc.	Ownership.	0.002	UnitedHealth Group Incorporated	NO	
							Optum Health & Technology Serviços do Brasil				·				
		00000	98-1184561				Ltda.	BRA	NI A	Optum Global Solutions International B.V.	Ownership	99.998	UnitedHealth Group Incorporated	NO	
		00000	27-2309024				Optum Health Networks, Inc.	DE	NI A	Collaborative Care Holdings, LLC	Ownership	100.000	UnitedHealth Group Incorporated	NO	
		00000	46-2385459				Optum Health Plan of California	DE	NI A	OptumCare Holdings, LLC	Ownership	100.000	UnitedHealth Group Incorporated	NO	
			00 4007004							Optum Health & Technology Holdings (US),		400.000		1	
		00000	98-1097921				Optum Health Services (Canada) Ltd.	CAN	NIA	Inc.	Ownership	100.000	UnitedHealth Group Incorporated	NO	
		00000	98-1406274				Optum Health Solutions (Australia) Pty Ltd	AUS	NI A	Optum UK Solutions Group Limited	Ownership	100.000	UnitedHealth Group Incorporated	NO	
		00000	98-1147355 58-2068880	-			Optum Health Solutions (UK) Limited	GBR	NIA	Optum UK Solutions Group Limited Optum Women's and Children's Health, LLC	Ownership	100.000	UnitedHealth Group Incorporated UnitedHealth Group Incorporated	NO	·
		00000	20-0212381	-			Optum Hospice Pharmacy Services, LLC	DE	NIA	OptumRx Health Solutions, LLC	Ownership	100.000	UnitedHealth Group Incorporated	NO	
		00000	11-2997132				Optum Infusion Services 100, Inc.	NY	NIA	Optum Infusion Services 500, Inc.	Ownership	100.000	UnitedHealth Group Incorporated	NO	
		00000	11-3485985	1			Optum Infusion Services 100, Inc.	NY	NIA	Optum Infusion Services 100, Inc.	Ownership	100.000	UnitedHealth Group Incorporated	NO	
		00000	27-1533840]			Optum Infusion Services 103, LLC	DE	NIA	Serguinox Holdings LLC	Ownership.	100.000	UnitedHealth Group Incorporated	NO	
		00000	57-0861358				Optum Infusion Services 200, Inc.	SC	NI A	Ambient Healthcare, Inc.	Ownership		UnitedHealth Group Incorporated	NO]
		00000	55-0802777				Optum Infusion Services 201, Inc.	FL	NI A	Ambient Healthcare, Inc.	Ownership.	100.000	UnitedHealth Group Incorporated	NO	
		00000	20-4881413				Optum Infusion Services 202, Inc.	FL	NI A	Ambient Healthcare, Inc.	Ownership	100.000	UnitedHealth Group Incorporated	NO	
		00000	33-1012700				Optum Infusion Services 203, Inc.	FL	NI A	Ambient Healthcare, Inc.	Ownership	100.000	UnitedHealth Group Incorporated	NO	
		00000	55-0802774				Optum Infusion Services 204, Inc.	FL	NI A	Ambient Healthcare, Inc.	Ownership	100.000	UnitedHealth Group Incorporated	NO	
		00000	26-3738273				Optum Infusion Services 205, Inc.	FL	NI A	Ambient Healthcare, Inc.	Ownership	100.000	UnitedHealth Group Incorporated	NO	
		00000	63-1284325				Optum Infusion Services 206, Inc.	AL	NI A	Ambient Healthcare, Inc.	Ownership	100.000	UnitedHealth Group Incorporated	NO	
		00000	63-0964525				Optum Infusion Services 207, Inc.	AL	NI A	Optum Infusion Services 206, Inc.	Ownership	100.000	UnitedHealth Group Incorporated	NO	
		00000	20-4963945	-			Optum Infusion Services 208, Inc.	NC	NI A	Ambient Healthcare, Inc.	Ownership	100.000	UnitedHealth Group Incorporated	NO	
		00000	55-0802779				Optum Infusion Services 209, Inc.	GA	NI A	Ambient Healthcare, Inc.	Ownership	100.000	UnitedHealth Group Incorporated	NO	
		00000 00000	75-2196224	-			Optum Infusion Services 301, LP	0K	NI A	Optum Infusion Services 500, Inc.	Ownership	99.950 0.050	UnitedHealth Group Incorporated	NO NO	
		00000	75-2196224 27-0668812				Optum Infusion Services 301, LP Optum Infusion Services 302, LLC	NE	NI A NI A	Optum Infusion Services 305, LLC	Ownership	100.000	UnitedHealth Group Incorporated UnitedHealth Group Incorporated	NO	
		00000	26-2565032	-			Optum Infusion Services 302, LLC	NE	NIA	Optum Infusion Services 500, Inc.	Ownership	100.000	UnitedHealth Group Incorporated	NO	
			20-2303032				Optum Infusion Services 305, LLC	AZ	NIA	SCP Specialty Infusion, LLC	Ownership.	100.000	UnitedHealth Group Incorporated	NO	
		0000 دا	+=0 01+1004				Topiam minusion out viocs duo, LLU	nL		Tool opoularly illiusion, LLV	1 omiol 3111 p	100.000	on tourour in aroup Thourpurated	tvU	4

1					PA	KI 1	A - DE I AI	L OF INSURAN	CEI	JOLL	JING COMPAN I	SYSIEM				
Name of Securities Name of	1	2	3	4	5	6	7	8	9	10	11	12	13	14	15	16
Name of Securities Name of									-			Type	If			
Name													Control			
Company Comp															ls an	
Mode Code Context							Name of Securities			Relation-		\ \ \ \ \ \ \ \ \ \ \ \ \ \ \ \ \ \ \ \				
Process Proc									Domi-							
Comparison			NAIC					Names of								
Code Crops Name	Group			ID	Endoral						Directly Controlled by			Liltimate Controlling		,
Description Color Proceeding Color Processing Color Colo		Group Namo				CIK										
Color	Code	Group Name			NOOD	CIR	international)									9
Company Comp																
March Marc																
1970 1970		-														
Column C																
March Marc									DE	NI A		Ownership			NO	
Description Composition			00000	01-0808529				Optum Infusion Services 550, LLC	DE	NI A	Diplomat Blocker, LLC	Ownership	100.000	_UnitedHealth Group Incorporated	NO	
Description			00000					Optum Infusion Services 551, LLC		NI A	Diplomat Pharmacy, Inc.	Ownership	100.000	_UnitedHealth Group Incorporated		
District District																
Company Comp																
March Marc	0707	UnitedHealth Group Incorporated														
Company Processor Company Co				46-1615964												
Description				44 4004000												
South Memorphism Control Ling (Renghal) C. C. M. M.												*				
Color Colo			00000	. 98-1209/30					CAN	NI A		_ Uwnership	100.000	UnitedHealth Group Incorporated	NO	
Dots Workel's Press College Co			00000	00 1000100					, CLIN	NIA		Ownership	100 000	United Health Group Incorporated	NO	1
Description Common Commo																1
District District																
Commonwealth Comm		-														
United by Unit																
Description	0707	UnitedHealth Group Incorporated								IA		Ownership.				
Miles Mile										NI A		Ownership				
Description								Optum Operations (Ireland) Unlimited Compar	ny		UnitedHealthcare International VII S.à r.I			·		1
December December												Ownership				
Description																
Description																3
Description																
Description					-											
0,0000 46-2731176 0,000 47-2731776 0,000 47-2731776 0,0000 47-2731776 0,0000 47-2731776 0,0000 47-2731776 0,0000 47-2731776 0,0000 47-2731776 0,0000 47-2730538 0,0000 47-2730538 0,0000 47-2730538 0,0000 47-2730538 0,0000 47-2730538 0,0000 47-2730538 0,0000 47-2730538 0,0000 47-2730538 0,0000 47-2730538 0,0000 47-2730538 0,0000 47-2730538 0,0000 47-2730538 0,00000 47-2730538 0,0000 47-2730538 0,0000 47-2730538 0,00000 47-2730538 0,00000 47-2730538 0,00000 47-2730538 0,00000 47-2730538 0,00000 47-2730538 0,00000 47-2730538 0,00000 47-2730538 0,00000 47-2730538 0,00000 47-2730538 0,00000 47-2730538 0,00000 47-2730538 0,000000 47-2730538 0,00000 47-2730538 0,00000 47-2730538 0,00000 47-2730538 0,000000 47-2730538 0,000000 47-2730538 0,000000 47-2730538 0,000000 47-2730538 0,000000 47-2730538 0,000000 47-2730538 0,000000 47-2730538 0,000000 47-2730538 0,000000 47-2730538 0,0000000 47-2730538 0,0000000 47-2730538 0,0000000 47-2730538 0,0000000 47-2730538 0,0000000 47-2730538 0,0000000 47-2730538 0,0000000 47-2730538 0,0000000 47-2730538 0,000000000 47-2730538 0,000000000 47-2730538 0,0000000000000000000000000000000000																
Description																
Description																
Description																1
Dotum Pharmacy 800, Inc. AZ NIA Apothecary Holdings, Inc. Ownership. 100,000 UnitedHeal th Group Incorporated NO NO								Optum Pharmacy 707, Inc.	CA]
									AZ	NI A		Ownership.				
Description				13-4318552					AZ	NI A		Ownership			NO	
Description									AZ							
Description																
Description																
Optum Services, LLC				20-4581265			-	Optum Public Sector Solutions, Inc.	DE		OptumInsight, Inc.					
Description												* p				
Description			00000	26-0543382	-		-	Optum Senior Services, LLC	AL	NI A		Uwnership	100.000	UnitedHealth Group Incorporated	- NO	
Description			00000	00 4007004		I		O. A O (Inclosed) Limited	IDI	NI A		0	100 000	Heidelle Ide Constitution	NO.	1
Description																
Dotum Health & Technology Holdings (US), Dotum Health & Technolo																
0ptum Solutions UK Holdings Limited GBR NIA Inc. 0wnership 100.000 UnitedHealth Group Incorporated NO NIA 0ptum NIA 0p			00000	40-4063434				optum Services, Inc.	JUE	NI A		Owner Strip	100.000	Join Leanearth Group Incorporated	NU	1
90000 88-0722620 Optum Specialty Distribution Holdings, LLC NV NIA. Optum, Inc. Ownership 100.000 UnitedHealth Group Incorporated NO. Optum Technology, LLC DE NIA. OptumInsight, Inc. Ownership 100.000 UnitedHealth Group Incorporated NO. Optum W. Solutions Group Limited Optum Solutions UK Holdings Limited Ownership 100.000 UnitedHealth Group Incorporated NO. Optum W. Solutions Group Limited Optum Solutions UK Holdings Limited Ownership 100.000 UnitedHealth Group Incorporated NO. Optum Solutions UK Holdings Limited Ownership 100.000 UnitedHealth Group Incorporated NO. Optum Solutions UK Holdings Limited Ownership 100.000 UnitedHealth Group Incorporated NO. Optum Solutions UK Holdings Limited Ownership 100.000 UnitedHealth Group Incorporated NO. Optum Solutions UK Holdings Limited Ownership 100.000 UnitedHealth Group Incorporated NO. Optum Solutions UK Holdings Limited Ownership 100.000 UnitedHealth Group Incorporated NO. Optum Solutions UK Holdings Limited Ownership 100.000 UnitedHealth Group Incorporated NO. Optum Solutions UK Holdings Limited Ownership 100.000 UnitedHealth Group Incorporated NO			00000	98_0644599		I		Ontum Solutions IK Holdings Limited	GRR	NΙΔ		Ownership	100 000	UnitedHealth Group Incorporated	NO	
				88-0722620												1
																1
										NI A						

				PA	KI 17	4 - DE I AI	L OF INSURANC	JC [JULL	ING COMPANT	I SISIEIVI				
1	2	3	4	5	6	7	8	9	10	11	12	13	14	15	16
-	_				-		_	-			Type	If		' '	
											of Control	Control		,	
											(Ownership,	is		ls an	
						Name of Securities			Relation-		Board,	Owner-		SCA	
						Exchange		Domi-	ship		Management,	ship		Filina	
		NAIC				if Publicly Traded	Names of		to		Attorney-in-Fact,	Provide		Re-	
Craun			ID	Coderal				ciliary		Directly Controlled by		Percen-	Liltimata Controllina		
Group	O NI	Company		Federal RSSD	Olle	(U.S. or International)	Parent, Subsidiaries Or Affiliates	Loca-	Reporting	Directly Controlled by	Influence, Other)		Ultimate Controlling	quired?	
Code	Group Name	Code	Number	KSSD	CIK	international)		tion	Entity	(Name of Entity/Person)	- ,	tage	Entity(ies)/Person(s)	(Yes/No)	4
		00000	83-2512708				Optum Venture Global Partners, LP Optum Venture Partners II. LP	DE	NIA NIA	Optum, Inc.	Ownership	99.000	UnitedHealth Group Incorporated UnitedHealth Group Incorporated	NO	
		00000	83-2512708						NIA	Optum, Inc.	Ownership	99.000		NO	
		00000					Optum Venture Partners III, LP	DE	NIA	Optum, Inc.	Ownership	99.000	UnitedHealth Group Incorporated UnitedHealth Group Incorporated	NO	
		00000	85-0735012				Optum Washington Network, LLC	WA	NIA	Collaborative Care Holdings, LLC	Ownership	93.000	UnitedHealth Group Incorporated	NO	
		00000	58-2205984				Optum Women's and Children's Health, LLC	DE	NIA	My Wellness Solutions, LLC	Ownership	100.000	UnitedHealth Group Incorporated	NO	
		00000	30-0580620				Optum. Inc.	DE	NIA	United HealthCare Services, Inc.	Ownership	100.000	UnitedHealth Group Incorporated	NO	1
		00000	46-3983926				Optum360 Services. Inc.	DE	NIA	Optum Rocket LLC	Ownership	100.000	UnitedHealth Group Incorporated	NO	1
		00000	82-3446942				Optum360 Solutions, LLC	DE	NIA	OptumInsight, Inc.	Ownership	100.000	UnitedHealth Group Incorporated	NO	
		00000	46-3328307				Optum360, LLC	DE	NI A	Optum Rocket, LLC	Ownership.	95.850	UnitedHealth Group Incorporated	NO	
		00000	30-0940296				OptumCare ACO New Mexico, LLC	DE	NIA	OptumCare New Mexico, LLC	Ownership	100.000	UnitedHealth Group Incorporated	NO	
		00000	83-3608739				OptumCare ACO West, LLC	DE	NI A	Collaborative Care Holdings, LLC	Ownership	100.000	UnitedHealth Group Incorporated	NO	
		00000	47-1422097				OptumCare Clinical Trials, LLC	DE	NI A	OptumCare Holdings, LLC	Ownership	100.000	UnitedHealth Group Incorporated	NO	
		00000	35-2597463				OptumCare Colorado ASC, LLC	CO	NI A	OptumCare Colorado, LLC	Ownership	100.000	UnitedHealth Group Incorporated	NO	
		00000	47-2218380				OptumCare Colorado Springs, LLC	CO	NI A	OptumCare Holdings Colorado, LLC	Ownership	100.000	UnitedHealth Group Incorporated	NO	
		00000	47-2196783				OptumCare Colorado, LLC	CO	NI A	OptumCare Management, LLC	Ownership	100.000	UnitedHealth Group Incorporated	NO	
		00000	26-1508741				OptumCare Endoscopy Center New Mexico, LLC	NM	NI A	OptumCare New Mexico, LLC	Ownership	100.000	UnitedHealth Group Incorporated	NO	
		00000	82-2227280				OptumCare Florida CI, LLC	DE	NIA	OptumCare Florida, LLC	Ownership	100.000	UnitedHealth Group Incorporated	NO	
		00000	87-0408859				OptumCare Florida, LLC	DE	NI A	OptumCare Holdings, LLC	Ownership	100.000	UnitedHealth Group Incorporated	NO	
		00000	30-0999065				OptumCare Holdings Colorado, LLC	CO	NI A	OptumCare Colorado, LLC	Ownership	85.000	UnitedHealth Group Incorporated	NO	
		00000	. 56-2592163				OptumCare Holdings, LLC	CA	NI A	Collaborative Care Holdings, LLC	Ownership	100.000	UnitedHealth Group Incorporated	NO	
		00000	95-4509662				OptumCare Management, LLC	CA DE	NIA NIA	OptumCare Holdings, LLC	Ownership	100.000	UnitedHealth Group Incorporated	NO	
		00000	13-4138668				OptumCare New York IPA, Inc.	DE	NIA	Inspiris. Inc.	Ownership	100.000	UnitedHealth Group Incorporated UnitedHealth Group Incorporated	NO	
		00000	93-1306308				OptumCare Portland, LLC	OR	NIA	Optum Oregon MSO, LLC	Ownership	100.000	UnitedHealth Group Incorporated	NO	
		00000	45-3462809				OptumCare South Florida, LLC	FL	NIA	OptumCare Management, LLC	Ownership	100.000	UnitedHealth Group Incorporated	NO	
		00000	84-3504842				OptumCare Specialty Practices, LLC	DE	NIA	SC Affiliates, LLC	Ownership.	100.000	UnitedHealth Group Incorporated	NO	
		00000	41-1591944				OptumHealth Care Solutions, LLC	DE	NIA	OptumInsight, Inc.	Ownership	100.000	UnitedHealth Group Incorporated	NO	
		00000	47-1192395				OptumHealth Holdings, LLC	DE	NIA	Optum. Inc.	Ownership	100.000	UnitedHealth Group Incorporated	NO	1
		00000	98-1106868				OptumHealth International B.V.	NLD	NI A	Catamaran S.á.r.I.	Ownership	100.000	UnitedHealth Group Incorporated	NO	
		00000					OptumInsight Holdings, LLC	DE	NI A	Optum, Inc.	Ownership	100.000	UnitedHealth Group Incorporated	NO	
		00000	98-1401978				OptumInsight India Private Limited	IND	NI A	UnitedHealth International, Inc.	Ownership	0.093	UnitedHealth Group Incorporated	NO	
										Optum Global Solutions (India) Private					
		00000	98-1401978				OptumInsight India Private Limited	IND	NI A	Limited	Ownership	99.907	UnitedHealth Group Incorporated	NO	
		00000	04–3383745				OptumInsight Life Sciences, Inc.	DE	NI A	OptumInsight, Inc.	Ownership	100.000	UnitedHealth Group Incorporated	NO	
		00000	41-1858498	-			OptumInsight, Inc.	DE	NI A	OptumInsight Holdings, LLC	Ownership	100.000	UnitedHealth Group Incorporated	NO	
		00000	75–2578509				OptumRx Administrative Services, LLC	TX	NI A	OptumRx Holdings I, LLC	Ownership	100.000	UnitedHealth Group Incorporated	NO	·····
		00000	31-1728846				OptumRx Discount Card Services, LLC	DE	NI A	OptumRx PBM of Illinois, Inc.	Ownership	100.000	UnitedHealth Group Incorporated	NO	3
		00000	47-4734235				OptumRx Group Holdings, Inc.	DE	NI A	Optum, Inc.	Ownership	100.000	UnitedHealth Group Incorporated	NO	
		00000	46-0666840 80-0870454				OptumRx Health Solutions, LLC OptumRx Holdings I, LLC	DE	NIA	OptumRx Administrative Services, LLC OptumRx Group Holdings, Inc.	Ownership	100.000	UnitedHealth Group Incorporated	NO NO.	
		00000	00-00/0454				OptumRx Holdings I, LLC	DE	NIA NIA	Optum. Inc.	Ownership	100.000	UnitedHealth Group Incorporated UnitedHealth Group Incorporated	NO	
		00000	34-1472211				OptumRx Home Delivery of Ohio, LLC	OH	NIA	OptumRx Health Solutions, LLC	Ownership	100.000	UnitedHealth Group Incorporated	NO	1
		00000	20-0218027				OptumRx IPA III. Inc.	NY	NIA	OptumRx PBM of Marvland, LLC	Ownership	100.000	UnitedHealth Group Incorporated	NO	1
		00000	20-0216027				OptumRx NY IPA, Inc.	NY	NIA	OptumRx. Inc.	Ownership	100.000	UnitedHealth Group Incorporated	NO	1
		00000	27-3419292				OptumRx of Pennsylvania. LLC	DE	NIA	OptumRx Health Solutions, LLC	Ownership	100.000	UnitedHealth Group Incorporated	NO	1
		00000	11-2581812				OptumRx PBM of Illinois, Inc.	DE	NIA	OptumRx Administrative Services, LLC	Ownership	100.000	UnitedHealth Group Incorporated	NO	1
		00000	88-0361447				OptumRx PBM of Maryland, LLC	NV	NI A	OptumRx Health Solutions, LLC	Ownership.	100.000	UnitedHealth Group Incorporated	NO	
		00000	03-0592263				OptumRx PBM of Pennsylvania, LLC	PA	NIA	OptumRx of Pennsylvania, LLC	Ownership	100.000	UnitedHealth Group Incorporated	NO	
		00000	38-3693753				OptumRx PBM of Wisconsin, LLC	WI	NI A	OptumRx PBM of Illinois, Inc.	Ownership	100.000	UnitedHealth Group Incorporated	NO	
		00000	16-1767416				OptumRx PD of Pennsylvania, LLC	PA	NIA	OptumRx of Pennsylvania, LLC	Ownership	100.000	UnitedHealth Group Incorporated	NO	
		00000	88-0373347				OptumRx Pharmacy of Nevada, Inc.	NV	NI A	OptumRx Health Solutions, LLC	Ownership	100.000	UnitedHealth Group Incorporated	NO	
		00000	47-3146510				OptumRx Pharmacy, Inc.	DE	NIA	OptumRx, Inc.	Ownership	100.000	UnitedHealth Group Incorporated	NO	
		00000	33-0441200				OptumRx, Inc.	CA	NI A	OptumRx Holdings, LLC	Ownership	100.000	UnitedHealth Group Incorporated	NO	

16.21

SCHEDULE Y

					17 1 17	7 - DE I AI	L OF INSURANC	<i>,</i>	IOLD	IIIO COMI ANT	SISILIVI				
1	2	3	4	5	6	7	8	9	10	11	12	13	14	15	16
-		_	-			-		_			Type	If			
											of Control	Control			
											(Ownership,	-		la an	
									D 1 "			is		ls an	
						Name of Securities			Relation-		Board,	Owner-		SCA	
						Exchange		Domi-	ship		Management,	ship		Filing	
		NAIC				if Publicly Traded	Names of	ciliary	to		Attorney-in-Fact,	Provide		Re-	
Group		Company	ID	Federal		(U.S. or	Parent, Subsidiaries	Loca-	Reporting	Directly Controlled by	Influence,	Percen-	Ultimate Controlling	quired?	
Code	Group Name	Code	Number	RSSD	CIK	International)	Or Affiliates	tion	Entity	(Name of Entity/Person)	Other)	tage	Entity(ies)/Person(s)	(Yes/No	*
	•	00000	39-1974851			,	OptumServe Health Services, Inc.	WI	NIA	OptumHealth Holdings, LLC	Ownership	100.000	UnitedHealth Group Incorporated	NO	
		00000	52-2016292				OptumServe Technology Services, Inc.	MD	NIA	OptumInsight, Inc.	Ownership.	100.000	UnitedHealth Group Incorporated	NO	
		00000	27-3674492				Oregon Healthcare Resources, LLC	OR	NIA	OHR Physician Group, P.C.	Ownership	100.000	UnitedHealth Group Incorporated	NO	1
		00000	22-3883387				Oregon Outpatient Surgery Center, LLC	OR	NIA	Providence & SCA Off-Campus Holdings, LLC .	Ownership.	51.180	UnitedHealth Group Incorporated	NO	2
		00000	20-2404191				Oren Meyers, Ph.D., LLC	OH	NIA	OhioSolutions.org LLC	Ownership	100.000	UnitedHealth Group Incorporated	NO	
		00000	59-3125869				Orlando Center for Outpatient Surgery, L.P.	GA	NIA	Surgical Health, LLC	Ownership.	7.864	UnitedHealth Group Incorporated	NO	
		00000	59-3125869				Orlando Center for Outpatient Surgery, L.P.	GA	NIA	Surgical Health Of Orlando, LLC	Ownership	51.000	UnitedHealth Group Incorporated	NO	
		00000	46-2742615				Orthology Inc.	DE	NIA	ProHEALTH Medical Management, LLC	Ownership.	100.000	UnitedHealth Group Incorporated	NO	
		00000	13-3960641				OrthoNet Holdings, Inc.	DE	NIA	OptumHealth Care Solutions, LLC	Ownership	100.000	UnitedHealth Group Incorporated	NO	
		00000	13-3818652				OrthoNet LLC	NY	NIA	OrthoNet Holdings, Inc.	Ownership.	100.000	UnitedHealth Group Incorporated	NO	
		00000	13-4025898				OrthoNet New York IPA, Inc.	NY	NIA	OrthoNet Holdings, Inc.	Ownership	100.000	UnitedHealth Group Incorporated	NO	
		00000	26-2884306				OrthoNet of the South, Inc.	DE	NIA	OrthoNet Holdings, Inc.	Ownership	100.000	UnitedHealth Group Incorporated	NO	
									NI A						
		00000	20-0221966	-			OrthoNet West, Inc.	DE	NI A	OrthoNet Holdings, Inc.	Ownership	100.000	UnitedHealth Group Incorporated	NO	
			0.4.0504447				Orthopedic Surgery Center of Palm Beach						l		_
		00000	81-2594417				County, LLC	FL	NI A	SCA-Palm Beach, LLC	Ownership	26.500	UnitedHealth Group Incorporated	NO	2
		00000	85-2357227				OrthoWest MSO, LLC	DE	NI A	OptumCare Specialty Practices, LLC	Ownership	50.000	UnitedHealth Group Incorporated	NO	
										Cemed Care — Empresa de Atendimento Clínico					
		00000	98-1284698				OSB — Tecnologia e Serviços de Suporte Lda	BRA	NI A	Geral Ltda.	Ownership	0.000	UnitedHealth Group Incorporated	NO	
										Amil Assistência Médica Internacional S.A.					
		00000	98-1284698				OSB — Tecnologia e Serviços de Suporte Lda	BRA	NI A		Ownership	100.000	UnitedHealth Group Incorporated	NO	
		00000	41-1921007				Ovations, Inc.	DE	NI A	United HealthCare Services, Inc.	Ownership	100.000	UnitedHealth Group Incorporated	NO	
		00000	06-1587795				Oxford Benefit Management, Inc.	CT	NI A	Oxford Health Plans LLC	Ownership	100.000	UnitedHealth Group Incorporated	NO	
9707	UnitedHealth Group Incorporated	78026	22-2797560				Oxford Health Insurance, Inc.	NY	IA	UnitedHealthcare Insurance Company	Ownership	100.000	UnitedHealth Group Incorporated	NO	
0707	UnitedHealth Group Incorporated	96798	06-1181201				Oxford Health Plans (CT), Inc.	CT	IA	Oxford Health Plans LLC	Ownership	100.000	UnitedHealth Group Incorporated	NO	
9707	UnitedHealth Group Incorporated	95506	22-2745725				Oxford Health Plans (NJ), Inc	NJ	I A	Oxford Health Plans LLC	Ownership	100.000	UnitedHealth Group Incorporated	NO	
0707	UnitedHealth Group Incorporated	95479	06-1181200				Oxford Health Plans (NY), Inc.	NY	IA	Oxford Health Plans LLC	Ownership	100.000	UnitedHealth Group Incorporated	NO	
		00000	52-2443751				Oxford Health Plans LLC	DE	NI A	UnitedHealth Group Incorporated	Ownership	100.000	UnitedHealth Group Incorporated	NO	
		00000	27-0008097				P2P Link, LLC	DE	NI A	SRPS, LLC	Ownership	100.000	UnitedHealth Group Incorporated	NO	
							Pacific Cardiovascular Associates Medical								
		00000	33-0704734				Group, Inc.	CA	NI A	Surgical Care Affiliates, LLC	Influence	0.000	UnitedHealth Group Incorporated	NO	
		00000	75-2857077				Pacific Casualty Company, Inc.	HI	NI A	USHEALTH Group, Inc.	Ownership	100.000	UnitedHealth Group Incorporated	NO	
							PacifiCare Life and Health Insurance Company			• •	•				
0707	UnitedHealth Group Incorporated	70785	35-1137395				. ,	IN	IA	United HealthCare Services, Inc.	Ownership	100.000	UnitedHealth Group Incorporated	NO	
0707	UnitedHealth Group Incorporated	84506	95-2829463				PacifiCare Life Assurance Company	CO	IA	United HealthCare Services, Inc.	Ownership	100.000	UnitedHealth Group Incorporated	NO	
0707	UnitedHealth Group Incorporated	95617	94-3267522				PacifiCare of Arizona, Inc.	AZ	IA	United HealthCare Services, Inc.	Ownership.	100.000	UnitedHealth Group Incorporated	NO	
	UnitedHealth Group Incorporated	95434	84-1011378				PacifiCare of Colorado, Inc.	CO	IA	United HealthCare Services, Inc.	Ownership	100.000	UnitedHealth Group Incorporated	NO	
		00000	98-1444613				Pacífico S.A. Entidad Prestadora de Salud	PER	NI A	Empremédica S. A.	Ownership.	50.000	UnitedHealth Group Incorporated	NO	
		00000	48-1255983]			Panama City Surgery Center, LLC	FL	NIA	SCA-Panama City Holdings, LLC	Ownership	53.708	UnitedHealth Group Incorporated	NO	
		00000	45-1484375				Park Hill Surgery Center, LLC	TX	NIA	Surgical Care Affiliates, LLC	Influence	0.000	UnitedHealth Group Incorporated	NO	
		00000	20-4127100				Parkway Surgery Center, LLC	DE	NIA	SCA-Hagerstown, LLC	Ownership	78.400	UnitedHealth Group Incorporated	NO	
[00000	62-1500185				Partial Hospital Systems, Inc.	TN	NIA	Refresh Mental Health, Inc.	Ownership.	100.000	UnitedHealth Group Incorporated	NO	1
		00000	20-1311030				Patient Care Associates, L.L.C.	NJ	NIA	SCA Englewood Holdings, LLC	Ownership.	60.404	UnitedHealth Group Incorporated	NO	
		00000	1011000				Patrimonio Autónomo Nueva Clínica	COL	NIA	Clínica del Country S.A.S.	Ownership.	65.180	UnitedHealth Group Incorporated	NO	1
		00000	1				Patrimonio Autónomo Nueva Clínica	COL	NIA	Promotora Country S.A.	Ownership.	0.230	UnitedHealth Group Incorporated	NO	
		00000					Patrimonio Autónomo Nueva Clínica	COL	NIA	Banmédica Internacional SpA	Ownership	9.670	UnitedHealth Group Incorporated	NO	
		00000	62-1451147				Payment Resolution Services, LLC	TN	NIA	OptumInsight. Inc.	Ownership	100.000	UnitedHealth Group Incorporated	NO	
		00000	75-3265056				PCCCV, Inc.	CA	NI A	PrimeCare Medical Network, Inc.	Ownership	100.000	UnitedHealth Group Incorporated	NO	1
		00000	91-1885912				Peninsula Psychological Center, Inc., P.S	WA	NIA	Physician(s) Owned	Influence.	0.000	UnitedHealth Group Incorporated	NO	
		00000	47-2429625	-			Penzo Enterprises. LLC	WA DE	NIA	OptumRx Holdings, LLC	Ownership	100.000	UnitedHealth Group Incorporated	NO	
		00000	41-2429020				i dizo citterpi ises, LLo	∪⊏	INTA	New Orleans Regional Physician Hospital	Owner Strip	100.000	on teunearth group incorporated	INO	
0707	Illaitedlies ith Cusus Images and :-	13607	20 5662140				Peoples Health, Inc.	LA	1.4		Ownership	100.000	United to Cross Incorporated	NO	
0707	UnitedHealth Group Incorporated		20-5662149	-					NIA	Organization, L.L.C.				NO	
l		00000	20-5608977				Perham Physical Therapy, LTD	MN	NI A	Orthology Inc.	Ownership	100.000	UnitedHealth Group Incorporated	NO	
		00000	FO 407040F	1			Perimeter Center for Outpatient Surgery, L.P.	GA	NI A	010 4414- 110	0h:	00 757	Ille de all les les Connections de la connection de la co	NO.	_
1		00000	58-1978405	1				I (iA	NIA	SHC Atlanta, LLC	Ownership	1 38 /5/	UnitedHealth Group Incorporated	NO	1 2

				PA		A - DE I AI	L OF INSURANC	J⊏ I	TOLL	ING COMPANT	3131EW				
1	2	3	4	5	6	7	8	9	10	11	12	13	14	15	16
-	_		-		-						Type	If		1	
											of Control	Control		1	
											(Ownership,	is		ls an	
						Name of Constition			Deletion						
						Name of Securities			Relation-		Board,	Owner-		SCA	
						Exchange		Domi-	ship		Management,	ship		Filing	
		NAIC				if Publicly Traded	Names of	ciliary	to		Attorney-in-Fact,	Provide		Re-	
Group		Company	ID	Federal		(U.S. or	Parent, Subsidiaries	Loca-	Reporting	Directly Controlled by	Influence,	Percen-	Ultimate Controlling	quired?	
Code	Group Name	Code	Number	RSSD	CIK	International)	Or Affiliates	tion	Entity	(Name of Entity/Person)	Other)	tage	Entity(ies)/Person(s)	(Yes/No)	*
		00000	38-2592367				Perspectives of Troy, P.C.	MI	NI A	Physician(s) Owned	Influence	0.000	UnitedHealth Group Incorporated	NO	1
		00000					PGH Global (Cayman) Limited	CYM	NI A	PGH Global, LLC	Ownership	100.000	UnitedHealth Group Incorporated	NO	
		00000	46-1722316				PGH Global, LLC	DE	NI A	UHIC Holdings, Inc.	Ownership	100.000	UnitedHealth Group Incorporated	NO	
		00000					PGT Medical Group, Inc.	TX	NI A	KS Management Services, L.L.C.	Ownership	100.000	UnitedHealth Group Incorporated	NO	
		00000	47-0764793				Pharmaceutical Technologies, LLC	NE	NI A	Diplomat Pharmacy, Inc.	Ownership	100.000	UnitedHealth Group Incorporated	NO	
		00000	81-2902954				Physician Alliance of the Rockies, LLC	CO	NI A	New West Physicians, Inc.	Ownership	100.000	UnitedHealth Group Incorporated	NO	
		00000	30-0516435				Physician Partners Medical Group, Inc.	CA	NI A	Physician(s) Owned	Influence	0.000	UnitedHealth Group Incorporated	NO	1
		00000	91-1822767				Physicians Care Network, L.L.C.	WA	NI A	Physician(s) Owned	Influence	0.000	UnitedHealth Group Incorporated	NO	1
		00000	59-3438026	-			Physicians Day Surgery Center, LLC	FL	NI A	SCA-Naples, LLC	Ownership	51.000	UnitedHealth Group Incorporated	NO	
0707		00000	04 0077055				Physicians Group of Texas, LLC	TX	NI A	KS Management Services, L.L.C.	Ownership	100.000	UnitedHealth Group Incorporated	NO	
0707	UnitedHealth Group Incorporated	11494	04-3677255	-			Physicians Health Choice of Texas, LLC	TX	IA	United HealthCare Services, Inc.	Ownership	100.000	UnitedHealth Group Incorporated	NO	
		00000	52-1162824				Physicians Health Plan of Maryland, Inc.	MD	NI A	United HealthCare Services, Inc.	Ownership	100.000	UnitedHealth Group Incorporated	NO	
		00000	94-2722082	-			Physicians Medical Group of San Jose, Inc	CA	NI A	Shark Holdings, P.C.	Ownership	100.000	UnitedHealth Group Incorporated	NO	1
		00000	84-3715606				D	0.1	N11 A	Physicians Medical Group of San Jose, Inc.		400.000			4
		00000					Physicians Medical Health Plan	CA	NI A	Observation III I I I I I I I I I I I I I I I I I	Ownership	100.000	UnitedHealth Group Incorporated	NO	
		00000	86-2631012 20-5170962				Physicians Medical Holdings	CA	NI A NI A	Shark Holdings, P.C	Ownership	100.000 59.998	UnitedHealth Group Incorporated	NO	1
		0000	87-3931756				Physicians' Surgery Center of Downey, LLC Pilot Holdings, P.C	CA	NIA	Physician(s) Owned	Ownership	0.000	UnitedHealth Group Incorporated UnitedHealth Group Incorporated	NO	
		00000	84-1498816				Pinnacle III. LLC	CO	NI A	SCA Pinnacle Holdings, LLC	Ownership.	100.000		NO	1
		00000	33-0795271				Pinnacle Medical Group, Inc.	CA	NIA	Pilot Holdings, P.C.	Ownership	100.000	UnitedHealth Group Incorporated UnitedHealth Group Incorporated	NO	1
		00000	98-1388873				Plano de Saúde Ana Costa Ltda.	BRA	NIA	Santos Administração e Participações S.A.	Ownership	25.140	UnitedHealth Group Incorporated	NO	
		00000	30-1300013				Fidilo de Saude Alia Costa Etda.	DNA	NI A	Amil Assistência Médica Internacional S.A.	Owner Sirrp	25. 140	on teunearth droup incorporated	INO	
		00000	98-1388873				Plano de Saúde Ana Costa Ltda.	BRA	NIA	Amili Assistencia medica internacional S.A.	Ownership	74.860	UnitedHealth Group Incorporated	NO	
							Plus One Health Management Puerto Rico. Inc.				Office Strip.		on tearearth aroup meorporated	1	
		00000	66-0742844				Trab one hearth management radice moo, me.	PRI	NI A	Plus One Holdings, Inc.	Ownership	100.000	UnitedHealth Group Incorporated	NO	
		00000	13-3613705				Plus One Holdings, Inc.	DE	NIA	OptumHealth Care Solutions, LLC	Ownership	100.000	UnitedHealth Group Incorporated	NO	
		00000	80-0670247				PMI Acquisition, LLC	DE	NIA	Progressive Enterprises Holdings, Inc.	Ownership	100.000	UnitedHealth Group Incorporated	NO	
		00000	26-3148744				PMSI Holdings, LLC	DE	NIA	Progressive Enterprises Holdings, Inc.	Ownership	100.000	UnitedHealth Group Incorporated	NO	
		00000	59-3166848				PMSI Settlement Solutions, LLC	FL	NI A	PMSI Holdings, LLC	Ownership.	100.000	UnitedHealth Group Incorporated	NO	
		00000	56-2422696				PMSI, LLC	FL	NI A.	PMSI Holdings, LLC	Ownership	100.000	UnitedHealth Group Incorporated	NO	
							Polar II Fundo de Investimento em			UnitedHealthcare International IV S.á r.l.				1	
		00000	98-1083164				Participações Multiestratégia	BRA	NI A		Ownership	100.000	UnitedHealth Group Incorporated	NO	
		00000	47-5563848				Polo Holdco, LLC	DE	NI A	Collaborative Care Holdings, LLC	Ownership	80 . 100	UnitedHealth Group Incorporated	NO	
		00000	83-3042027	.			Polyclinic Holdings, P.C.	WA	NI A	Physician(s) Owned	Influence	0.000	UnitedHealth Group Incorporated	NO	1
		00000	46-0508606	.			POLYCLINIC MANAGEMENT SERVICES COMPANY, LLC.	WA	NI A	The Polyclinic, PLLC	Ownership	100.000	UnitedHealth Group Incorporated	NO	1
		00000	46-5415205	.			POMCO Network, Inc.	NY	NI A	POMCO, Inc.	Ownership	100.000	UnitedHealth Group Incorporated	NO	
		00000	15-0581348				POMCO, Inc.	NY	NI A	UMR, Inc	Ownership	100.000	UnitedHealth Group Incorporated	NO	
		00000	33-0261822	.			Pomerado Outpatient Surgical Center, Inc	CA	NI A	ASC Network, LLC	Ownership	100.000	UnitedHealth Group Incorporated	NO	
		00000	33-0752699				Pomerado Outpatient Surgical Center, L.P	CA	NI A	Pomerado Outpatient Surgical Center, Inc	Ownership	66.500	UnitedHealth Group Incorporated	NO	
		00000	30-0844501	.			Post-Acute Care Center for Research, LLC	DE	NI A	naviHealth, Inc.	Ownership	100.000	UnitedHealth Group Incorporated	NO	
		00000	27-1454121				PPH Holdings, LLC	DE	NI A	Practice Partners in Healthcare, LLC	Ownership	100.000	UnitedHealth Group Incorporated	NO	
		00000	24-1453981	-			PPH Management Company, L.L.C.	DE	NI A	Practice Partners in Healthcare, LLC	Ownership	100.000	UnitedHealth Group Incorporated	NO	
		00000	26-4490039				PPH-Columbia, Inc.	DE	NI A	Practice Partners in Healthcare, LLC	Ownership	100.000	UnitedHealth Group Incorporated	NO	
		00000	26-4489980	-			PPH-Gardendale, Inc.	DE	NI A	Practice Partners in Healthcare, LLC	Ownership	100.000	UnitedHealth Group Incorporated	NO	
		00000	. 76-0770414				Practice Partners in Healthcare, LLC	DE	NI A	SCA-Practice Partners Holdings, LLC	Ownership	100.000	UnitedHealth Group Incorporated	NO	
0707	UnitedHealth Group Incorporated	12756	20-3391186	-			Preferred Care Network of Florida, Inc.	FL		United HealthCare Services, Inc.	Ownership	100.000	UnitedHealth Group Incorporated	NO	
0707	UnitedHealth Group Incorporated	12155	01-0788576				Preferred Care Network, Inc.	FL	IA	United HealthCare Services, Inc.	Ownership	100.000	UnitedHealth Group Incorporated	NO	
0707	Ibilandla Ida Onno Income	00000	65-0683927	-			Preferred Care Partners Holding, Corp.	FL	NI A	United HealthCare Services, Inc.	Ownership	100.000	UnitedHealth Group Incorporated	NO	
0707	UnitedHealth Group Incorporated	11176	65-0885893				Preferred Care Partners, Inc.	FL	IA	Preferred Care Partners Holding, Corp.	Ownership	100.000	UnitedHealth Group Incorporated	NO	
		00000	41-1846481	-			PreferredOne Administrative Services, Inc	MN	NI A	United HealthCare Services, Inc PreferredOne Administrative Services, Inc.	Ownership	100.000	UnitedHealth Group Incorporated	NO	
0707	United Health Cross Incorporated	11817	81-0625135				Drafavadora Ingurana Camanu	MAI	1.4	rreferredune Administrative Services, Inc.	Ownership	100.000	United to the Cray Incorporated	NO.	
0707	UnitedHealth Group Incorporated	00000	75-3265059				PreferredOne Insurance Company Premier Choice ACO, Inc.	MN CA	NIA	PrimeCare Medical Network, Inc.	Ownership	100.000	UnitedHealth Group Incorporated UnitedHealth Group Incorporated	NO	
			20-1499748				Premier Medical Resources, LLC	DE	NIA	Unity Health Network, LLC	Ownership		UnitedHealth Group Incorporated	NO	
			40-1433140				TITCHICI MCUICAI NESCUICES, LLC	. UE		OILLY HEALTH NELWOLK, LLO	Owner 91116		Join tealeattii di dup Tilcoi poi a ted	INU	

				PA	K I 1.	A - DE I AI	L OF INSURANC	ᅜᆮᆙ	HOLL	ING COMPANT	SYSIEW				
1	2	3	4	5	6	7	8	9	10	11	12	13	14	15	16
	_		-		-	-		_			Type	If			'-
											of Control	Control			
											(Ownership,	is		ls an	
						Name of Securities			Relation-		Board,	Owner-		SCA	
						Exchange		Domi-	ship		Management,	ship		Filing	
		NAIC				if Publicly Traded	Names of					Provide		Re-	
0			ıD	E-d			Names of	ciliary	to	Dina atta O anatus II ad bar	Attorney-in-Fact,		Lilting at a Country library		,
Group	0 1	Company	ID	Federal	Oll	(U.S. or	Parent, Subsidiaries	Loca-	Reporting	Directly Controlled by	Influence,	Percen-	Ultimate Controlling	quired?	
Code	Group Name	Code	Number	RSSD	CIK	International)	Or Affiliates	tion	Entity	(Name of Entity/Person)	Other)	tage	Entity(ies)/Person(s)	(Yes/No	,) "
		00000	70 1070016				Dramias Cursasu Cantas of Laviavilla D	TN	NI A	SCA Premier Surgery Center of Louisville, LLC	Ownership	51.000	United Health Crays Incorporated	NO	
		00000	. 72-1378216 88-2935371			-	Premier Surgery Center of Louisville, L.P Prevention Healthcare Holdings, LLC	DE	NIA	OptumHealth Care Solutions, LLC	Ownership	100.000	UnitedHealth Group Incorporated UnitedHealth Group Incorporated	NO	3
		00000	33-0527335				Primary Care Associated Medical Group, Inc.	CA	NIA	NAMM Medical Group Holdings, Inc.	Ownership	100.000	UnitedHealth Group Incorporated	NO NO	1
		00000	30-0516440				Prime Community Care, Inc.	CA	NIA	Physician(s) Owned	Influence	0.000	UnitedHealth Group Incorporated	NO	1
		00000	88-0253112				Prime Health, Inc.	NV	NIA	Sierra Health Services, Inc.	Ownership	100.000	UnitedHealth Group Incorporated	NO	
		00000	33-0607478				PrimeCare Medical Network, Inc.	CA	NIA	NAMM Holdings, Inc.	Ownership	100.000	UnitedHealth Group Incorporated	NO	
		00000	87-0757397				PrimeCare of Citrus Valley, Inc.	CA	NI A	PrimeCare Medical Network, Inc.	Ownership	80.000	UnitedHealth Group Incorporated	NO	
		00000	33-0674407				PrimeCare of Corona, Inc.	CA	NI A	PrimeCare Medical Network, Inc.	Ownership	100.000	UnitedHealth Group Incorporated	NO	
		00000	33-0674401				PrimeCare of Hemet Valley, Inc.	CA	NI A	PrimeCare Medical Network, Inc.	Ownership	100.000	UnitedHealth Group Incorporated	NO	
		00000	33-0674408				PrimeCare of Inland Valley, Inc.	CA	NI A	PrimeCare Medical Network, Inc.	Ownership	100.000	UnitedHealth Group Incorporated	NO	
		00000	33-0674402				PrimeCare of Moreno Valley, Inc.	CA	NI A	PrimeCare Medical Network, Inc.	Ownership	100.000	UnitedHealth Group Incorporated	NO	
		00000	33-0674400				PrimeCare of Redlands, Inc.	CA	NI A	PrimeCare Medical Network, Inc.	Ownership	100.000	UnitedHealth Group Incorporated	NO	
		00000	33-0674404				PrimeCare of Riverside, Inc.	CA	NI A	PrimeCare Medical Network, Inc.	Ownership	100.000	UnitedHealth Group Incorporated	NO	
		00000	14-1915328				PrimeCare of San Bernardino, Inc.	CA	NI A	PrimeCare Medical Network, Inc.	Ownership	100.000	UnitedHealth Group Incorporated	NO	
		00000	. 33-0698439			-	PrimeCare of Sun City, Inc.	CA	NI A	PrimeCare Medical Network, Inc.	Ownership	100.000	UnitedHealth Group Incorporated	NO	
		00000	33-0674409				PrimeCare of Temecula, Inc.	CA	NI A	PrimeCare Medical Network, Inc.	Ownership	100.000	UnitedHealth Group Incorporated	NO	
		00000	14-1873402				Procura Management, Inc.	DE	NI A	Healthcare Solutions, Inc.	Ownership	100.000	UnitedHealth Group Incorporated	NO	
		00000	27-4371197			-	Progressive Enterprises Holdings, Inc.	DE	NI A	OptumRx, Inc.	Ownership	100.000	UnitedHealth Group Incorporated	NO	
		00000	31-1192384				Progressive Medical, LLC	HO	NI A	PMI Acquisition, LLC	Ownership	100.000	UnitedHealth Group Incorporated	NO	
		00000	45 4400447				ProHEALTH Accountable Care Medical Group,	10/	NII 4	D IENTIO A		400.000		No	
		00000	45-4469117				PLLC	NY	NIA	ProHEALTH Care Associates, L.L.P.	Ownership	100.000	UnitedHealth Group Incorporated	NO	
		00000	. 11-3447394 . 47-5656253				ProHEALTH Ambulatory Surgery Center, Inc ProHEALTH Care Associates of New Jersey LLP	NY	NI A NI A	Physician(s) OwnedPhysician(s) Owned	Influence	0.000 0.000	UnitedHealth Group Incorporated	NO	1
		00000	11-3355604				ProHEALTH Care Associates of New Jersey LLP	NY	NIA	ProHEALTH Medical NY, P.C.	Ownership	51.000	UnitedHealth Group Incorporated UnitedHealth Group Incorporated	NO	1
		00000	47-1049961			-	ProHEALTH Medical Management, LLC	DE	NIA	Collaborative Care Holdings, LLC	Ownership	100.000	UnitedHealth Group Incorporated	NO	
		00000	47-1049901				ProHEALTH Medical NY, P.C.	NY	NIA	Physician(s) Owned	Influence	0.000	UnitedHealth Group Incorporated	NO	1
		00000	45-5470737				ProHealth Physicians ACO, LLC	CT	NIA	ProHealth Physicians, Inc.	Ownership	100.000	UnitedHealth Group Incorporated	NO	
		00000	06-1446075				ProHealth Physicians, Inc.	CT	NIA	Polo Holdco, LLC	Ownership.	100.000	UnitedHealth Group Incorporated	NO	
		00000	06-1469068				ProHealth Physicians, P.C.	CT	NIA	Physician(s) Owned	Influence	0.000	UnitedHealth Group Incorporated	NO	1
		00000	32-0455430				ProHealth Proton Center Management, LLC	DE	NI A	ProHEALTH Medical Management, LLC	Ownership	100.000	UnitedHealth Group Incorporated	NO	
							ProHEALTH Urgent Care Medicine of New Jersey								
		00000	47-5661535				LLP	NJ	NI A	Physician(s) Owned	Influence	0.000	UnitedHealth Group Incorporated	NO	1
		00000	46-1883579				ProHEALTH Urgent Care Medicine, PLLC	NY	NI A	ProHEALTH Care Associates, L.L.P.	Ownership	100.000	UnitedHealth Group Incorporated	NO	1
		00000					ProHealth/CareMount Dental Management, LLC _	NY	NI A	CareMount Dental Member, LLC	Ownership	46.000	UnitedHealth Group Incorporated	NO	2
		00000					Promotora Country S.A.	COL	NI A	Banmédica S.A.	Ownership	50.000	UnitedHealth Group Incorporated	NO	
		00000	22-3493126				Pronounced Health Solutions, Inc.	DE	NI A	My Wellness Solutions, LLC	Ownership	100.000	UnitedHealth Group Incorporated	NO	
		00000	98-1444638			-	Prosemedic S.A.C.	PER	NI A	Pacífico S.A. Entidad Prestadora de Salud .	Owner ship	80.000	UnitedHealth Group Incorporated	NO	
		00000	87-3489454				Prospero Benefits Management, LLC	DE	NI A	Prospero Management Services, LLC	Ownership	100.000	UnitedHealth Group Incorporated	NO	
ļ		00000	87-3494611			-	Prospero Care Management, LLC	DE	NI A	Prospero Management Services, LLC	Ownership	100.000	UnitedHealth Group Incorporated	NO	
		00000	85-0775386				Prospero Health Partners Florida, Inc.	FL	NI A	Physician(s) Owned	Influence	0.000	.UnitedHealth Group Incorporated	NO	1
		00000	82-2400620				Prospero Health Partners New York, P.C.	NY	NI A	Physician(s) Owned	Influence	0.000	UnitedHealth Group Incorporated	NO	1
		00000	04 4500044				Prospero Health Partners North Carolina, P.O		ALL A	Dhysisian(s) Owned	Influence	0.000	United the Court to the death	NO	
		00000	84-4569314 84-3234753			-	Dana and Harlith Dankaran D.O.	NC	NI A	Physician(s) Owned		0.000	UnitedHealth Group Incorporated	NO	
		00000	83-4217561				Prospero Health Partners, P.C.	MN DE	NI A NI A	Physician(s) Owned	Influence	0.000	UnitedHealth Group Incorporated UnitedHealth Group Incorporated	NO	
		00000	83-421/561			-	Prospero Management Services, LLC Prospero Medical Services New Jersey, P.C.	NJ	NIA NIA	Physician(s) Owned	Influence	0.000	UnitedHealth Group Incorporated	NO	1
		00000	87-2406404			-	Prospero Medical Services New Jersey, P.C Prospero Medical Services, P.A	FL	NIA	Physician(s) Owned	Influence	0.000	UnitedHealth Group Incorporated	NO	
		00000	82-3765555				Providence & SCA Off-Campus Holdings, LLC	DE	NIA	SCA-Portland, LLC	Ownership	40.000	UnitedHealth Group Incorporated	NO	2
		00000	82-3270499				Providence & SCA On-Campus Holdings, LLC	DE	NIA	SCA-Portland, LLC	Ownership	20.000	UnitedHealth Group Incorporated	NO	22
		00000	90-0876656				PS Center, LLC	CA	NIA	Beach Surgical Holdings II. LLC	Ownership	100.000	UnitedHealth Group Incorporated	NO	2
		00000	85-0921665				Psychiatry Services of New York, P.C.	NY	NIA	Physician(s) Owned	Influence.	0.000	UnitedHealth Group Incorporated	NO	1
		00000	27-3409538				Psychiatry Specialists Inc.	IL	NIA	Physician(s) Owned	Influence	0.000	UnitedHealth Group Incorporated	NO	1
		00000	16-1484552				Psychological Healthcare, PLLC	NY	NIA	Physician(s) Owned	Influence.	0.000	UnitedHealth Group Incorporated	NO	1
							1/		p	1,					

							L OF INSURANCE		·		0.0.				
1	2	3	4	5	6	7	8	9	10	11	12	13	14	15	16
											Type	lf			
											of Control	Control			
											(Ownership,	is		ls an	
						Name of Securities			Relation-		Board,	Owner-		SCA	
						Exchange		Domi-	ship		Management,	ship		Filing	
		NAIC				if Publicly Traded	Names of	ciliary	to		Attorney-in-Fact,	Provide		Re-	
Group		Company	ID	Federal		(U.S. or	Parent, Subsidiaries	Loca-	Reporting	Directly Controlled by	Influence.	Percen-	Ultimate Controlling	auired?	
Code	Croup Nama	Conipany	Number	RSSD	CIK	International)	Or Affiliates	tion	Entity	(Name of Entity/Person)	Other)		Entity(ies)/Person(s)	(Yes/No)	*
Code	Group Name	00000		KSSD	CIK	international)	Pulse Platform, LLC		NIA	Rally Health. Inc.	Ownership.	tage 100,000			
		00000	81-4500429 46-3901920					DE	NIA		Ownership	100.000	UnitedHealth Group Incorporated	NO	
		00000	62-1804707				QoL Acquisition Holdings Corp	DE	NIA	Genoa Healthcare, Inc.	Ownership	100.000	UnitedHealth Group Incorporated UnitedHealth Group Incorporated	NO	'
		00000	35-2493256				Rally Health, Inc.	DE	NIA	Optum Digital Health Holdings, LLC	Ownership	100.000	UnitedHealth Group Incorporated	NO	
		00000	80-0947972				Real Appeal, LLC	DE	NIA	Rally Health, Inc.	Ownership	100.000	UnitedHealth Group Incorporated	NO	
		00000	20-0347372				Red Oak Counseling, Ltd.	WI	NIA	Physician(s) Owned	Influence	0.000	UnitedHealth Group Incorporated	NO	1
		00000	94-3115625				Redlands Ambulatory Surgery Center	CA	NIA	Redlands-SCA Surgery Centers, Inc.	Ownership	54.000	UnitedHealth Group Incorporated	NO	
		00000	34-3113023				Redlands Family Practice Medical Group, Inc.	Un		lieuranus-son surgery centers, mc.	- Owner strip	94.000	on teu learth or out moor por a teu	IVO	
		00000	56-2627067				medianus raminy rractice medicar droup, mc.	CA	NIA	Physician(s) Owned	Influence	0.000	UnitedHealth Group Incorporated	NO	1 1
		00000	94-3115627				Redlands-SCA Surgery Centers, Inc.	CA	NIA	SC Affiliates, LLC	Ownership	100.000	UnitedHealth Group Incorporated	NO	1
		00000	82-3603285				Refresh Canopy Cove, Inc.	FL	NIA	Physician(s) Owned	Influence	0.000	UnitedHealth Group Incorporated	NO NO	1
		00000	30-0358493				Refresh Centers, Inc.	IN	NI A	Physician(s) Owned	Influence.	0.000	UnitedHealth Group Incorporated	NO	1
		00000	84-2663780				Refresh Connecticut LLC	CT	NI A.	Physician(s) Owned	Influence	0.000	UnitedHealth Group Incorporated	NO	1
		00000	83-4507157				Refresh Evolve, LLC	WI	NI A	Physician(s) Owned	Influence	0.000	UnitedHealth Group Incorporated	NO	1
		00000	82-5351068				Refresh In-Home Counseling LLC	IL	NIA	Physician(s) Owned	Influence	0.000	UnitedHealth Group Incorporated	NO	1
		00000	82-1945667				Refresh Intermediate Holdings, Inc.	DE	NI A	Refresh Parent Holdings, Inc.	Ownership.	100.000	UnitedHealth Group Incorporated	NO	
		00000	83-3883510				Refresh Kentucky, PLLC	KY	NI A	Refresh Mental Health, Inc.	Ownership	100.000	UnitedHealth Group Incorporated	NO]
		00000	47-4241017				Refresh Management, LLC	DE	NI A	Refresh Mental Health, Inc.	Ownership	100.000	UnitedHealth Group Incorporated	NO	
		00000	82-1945238				Refresh Mental Health, Inc.	DE	NI A	Refresh Intermediate Holdings, Inc	Ownership	100.000	UnitedHealth Group Incorporated	NO	<u> </u>
		00000	82-2491689				Refresh Midwest Operations, S.C.	WI	NI A	Physician(s) Owned	Influence	0.000	UnitedHealth Group Incorporated	NO	1
		00000	83-0697837				Refresh New Jersey Psych Health LLC	NJ	NI A	Refresh Mental Health, Inc.	. Ownership	100.000	UnitedHealth Group Incorporated	NO	1
		00000	82-1945585				Refresh Parent Holdings, Inc.	DE	NI A	Restore OMH Holdings, Inc.	Ownership	100.000	UnitedHealth Group Incorporated	NO	
		00000	84-1756547				Refresh Pennsylvania, LLC	PA	NI A	Physician(s) Owned	. Influence	0.000	UnitedHealth Group Incorporated	NO	1
							Reliant Medical Group The Endoscopy Center,								
		00000	20-5251393				LLC	MA	NI A	Reliant Medical Group, Inc.	Ownership	100.000	UnitedHealth Group Incorporated	NO	1
		00000	04-2472266				Reliant Medical Group, Inc.	MA	NI A	Physician(s) Owned	Influence	0.000	UnitedHealth Group Incorporated	NO	1
		00000	82-3745100				Reliant MSO, LLC	DE	NI A	Collaborative Care Holdings, LLC	Ownership	100.000	UnitedHealth Group Incorporated	NO	
		00000	46-0558032				Research Surgical Center LLC	CO	NI A	PPH Holdings, LLC	Ownership	51.000	UnitedHealth Group Incorporated	NO	
		00000	86-2957267				Restore OMH Holdings, Inc.	DE	NI A	Restore OMH Intermediate Holdings, Inc	Ownership	100.000	UnitedHealth Group Incorporated	NO	
		00000	86-2955057				Restore OMH Intermediate Holdings, Inc.	DE	NI A	OptumHealth Holdings, LLC	Ownership	100.000	UnitedHealth Group Incorporated	NO	
		00000	45-2515438				RightCare Solutions, Inc.	DE	NI A	Curaspan Health Group, Inc.	Ownership	100.000	UnitedHealth Group Incorporated	NO	
		00000	46-0758315				River Valley ASC, LLC	CT	NI A	SCA-River Valley, LLC	Ownership	58.610	UnitedHealth Group Incorporated	NO	2
		00000	00 0055007				Riverside Community Healthplan Medical Group	,				400 000		NO	
		00000	33-0055097				Inc.	CA	NIA	NAMM Medical Group Holdings, Inc.	Ownership	100.000	UnitedHealth Group Incorporated	NO	
		00000					Riverside Corporate Wellness, LLC	WI	NI A	United HealthCare Services, Inc.	Ownership	50.000	UnitedHealth Group Incorporated	NO	'
		00000	20-3420379				Inc.	CA	NI A	Riverside Community Healthplan Medical Group, Inc.	Ownership	100.000	UnitedHealth Group Incorporated	NO	l , '
		00000	32-0500242				Riverside Medical Management, LLC	CA DE	NIA	ProHEALTH Medical Management, LLC	Ownership	100.000	UnitedHealth Group Incorporated UnitedHealth Group Incorporated	NO	
		00000	32-0300242				Riverside Surgical Center of Meadowlands, LLC	DE	NI A	FIONEALIN Medical management, LLC	Owner Strp	100.000	on teunearth droup incorporated	INU	1
		00000	83-2735771				iniversite outgreat center of meadowrands, LLC	NJ	NI A	SCA-Riverside Partners, LLC	Ownership	72.000	UnitedHealth Group Incorporated	NO	'
		00000	83-2722082				Riverside Surgical Center of Newark, LLC	NJ	NIA	SCA-Riverside Partners, LLC	Ownership	99.000	UnitedHealth Group Incorporated	NO	
		00000	83-2722082				Riverside Surgical Center of Newark, LLC	NJ	NIA	Endoscopy Center Affiliates, Inc.	Ownership	1.000	UnitedHealth Group Incorporated	NO	
		00000	86-0857176				Robert B. McBeath, M.D. II, P.C.	NV	NIA	Physician(s) Owned	Influence	0.000	UnitedHealth Group Incorporated	NO	1
		00000	46-2662506				Robert B. McBeath, M.D. III, P.C.	NV	NI A	Robert B. McBeath, M.D. II, P.C.	Ownership	100.000	UnitedHealth Group Incorporated	NO	11
			2002000				Robert B. McBeath, M.D., Professional				- Carrier Strip		an tou out in droup mon portitou		
		00000	88-0310956				Corporation	NV	NIA	Physician(s) Owned	Influence	0.000	UnitedHealth Group Incorporated	NO	1
		00000	04-3713185				Rockville Eye Surgery Center, LLC	MD	NI A	SCA Palisades Holdings, LLC	Ownership	69.715	UnitedHealth Group Incorporated	NO	
							Rocky Mountain Health Maintenance			g-,					
0707	UnitedHealth Group Incorporated	95482	84-0614905				Organization, Incorporated	CO	IA	United HealthCare Services, Inc.	Ownership	100.000	UnitedHealth Group Incorporated	NO	
		00000	37-1832312				Rush Oak Brook Surgery Center, LLC	IL	NI A	SCA Rush Oak Brook Holdings, LLC	Ownership	10.000	UnitedHealth Group Incorporated	NO	2
							,			Esho — Empresa de Serviços Hospitalares					
		00000					RX Ricardo Campos Ltda.	BRA	NI A	S.A	Ownership	100.000	UnitedHealth Group Incorporated	NO	
		00000	77-0398259				Saad A. Shakir, M.D., Inc.	CA	NI A	Physician(s) Owned	Influence	0.000	UnitedHealth Group Incorporated	NO	1
1		00000	83-0521940				Sacred Heart ASC, LLC	FL	NI A	SVHS-SCA Florida JV, LLC	Ownership	61.125	UnitedHealth Group Incorporated	NO	2

				PA		A - DE I AI	L OF INSURANCE	, – [JOLL	HING COMPANT	SISIEIVI				
1	2	3	4	5	6	7	8	9	10	11	12	13	14	15	16
											Type	lf			
											of Control	Control			
											(Ownership,	is		ls an	
						Name of Securities			Relation-		Board,	Owner-		SCA	
						Exchange		Domi-	ship		Management,	ship		Filing	
		NAIC				if Publicly Traded	Names of	ciliary	to		Attorney-in-Fact,	Provide		Re-	
Group		Company	ID	Federal		(U.S. or	Parent. Subsidiaries	Loca-	Reporting	Directly Controlled by	Influence.	Percen-	Ultimate Controlling	auired?	
Code	Group Name	Code	Number	RSSD	CIK	International)	Or Affiliates	tion	Entity	(Name of Entity/Person)	Other)	tage	Entity(ies)/Person(s)	(Yes/No)	*
		00000					Saden S.A.	CHL	NIA	Clínica Dávila y Servicios Médicos S.p.A.	Ownership	0.077	UnitedHealth Group Incorporated	NO	
		00000					Saden S.A.	CHL	NI A	Banmédica S.A.	Ownership	99.923	UnitedHealth Group Incorporated	NO	
		00000	85-2734753				Salem JV Holdings, LLC	DE	NI A	Surgicare of Salem, LLC	Ownership	51.000	UnitedHealth Group Incorporated	NO	
		00000	74-2462470				Salem Surgery Center, LLC	OR	NI A	Salem JV Holdings, LLC	Ownership	51.000	UnitedHealth Group Incorporated	NO	
		00000	45-2219585				Salveo Specialty Pharmacy, Inc.	DE	NI A	OptumRx Administrative Services, LLC	Ownership	100.000	UnitedHealth Group Incorporated	NO	
		00000	77-0322251				San Bernardino Medical Group, Inc.	CA	NIA	NAMM Medical Group Holdings, Inc.	Ownership	100.000	UnitedHealth Group Incorporated	NO	1
		00000	27-3787593				San Diego Endoscopy Center	FL	NIA NIA	Endoscopy Center Affiliates, Inc SCA-Sand Lake. LLC	Ownership	35.000	UnitedHealth Group Incorporated UnitedHealth Group Incorporated	NO	
		00000	27-3787593				Sand Lake Surgicenter, LLC	FL	NI A	SC Affiliates. LLC	Ownership	5.363	UnitedHealth Group Incorporated	NO	
		00000	91-2127820				Santa Cruz Endoscopy Center, LLC	CA	NIA	SCA Pacific Holdings, Inc.	Ownership.	50.000	UnitedHealth Group Incorporated	NO	
		00000					Santa Helena Assistência Médica S.A.	BRA	NI A	Elual Participações S.A.	Ownership.	15.522	UnitedHealth Group Incorporated	NO	
										Amil Assistência Médica Internacional S.A.	,				
		00000					Santa Helena Assistência Médica S.A	BRA	NI A		Ownership	84.478	UnitedHealth Group Incorporated	NO	ļl
										Amil Assistência Médica Internacional S.A.			i i		
		00000					Santos Administração e Participações S.A	BRA	NI A		Ownership	100.000	UnitedHealth Group Incorporated	NO	
							Sanvello Behavioral Health Services of								
		00000	85-1941832				Michigan, P.C.	DE	NI A	Physician(s) Owned	Influence	0.000	UnitedHealth Group Incorporated	NO	1
		00000	05 0000000				Sanvello Behavioral Health Services of New	NJ	NI A	Discription (a) O mod	Influence	0.000	Ille: A call to take Construction	NO	
		00000	85-0666386				Jersey, P.C	NJ	NI A	Physician(s) Owned	Intruence	0.000	UnitedHealth Group Incorporated	NO	
		00000	85-1959641				Carolina, P.C.	NC	NIA	Physician(s) Owned	Influence	0.000	UnitedHealth Group Incorporated	NO	1
			100 1000041				Sanvello Behavioral Health Services of Texas,	110		Thysician(s) owned	THI TUCHOC.		on tearenti di dap medi por ated		1
		00000	84-3152209				P.A.	TX	NI A	Physician(s) Owned	Influence	0.000	UnitedHealth Group Incorporated	NO	J1
		00000	84-1754732				Sanvello Behavioral Health Services, P.A	DE	NI A	Physician(s) Owned	Influence	0.000	UnitedHealth Group Incorporated	NO	1
		00000	83-3057919				Sanvello Health Holdings, LLC	DE	NI A	OptumHealth Holdings, LLC	Ownership	100.000	UnitedHealth Group Incorporated	NO	
		00000	47-1920345				Sanvello Health Inc.	DE	NI A	OptumHealth Holdings, LLC	Ownership	14.750	UnitedHealth Group Incorporated	NO	
		00000					Sanvello Health Limited	GBR	NI A	Sanvello Health Inc.	Ownership	100.000	UnitedHealth Group Incorporated	NO	
		00000	00 4440000				Saris Counseling, LLC	WI	NIA	Refresh Evolve, LLC	Ownership	100.000	UnitedHealth Group Incorporated	NO	1
		00000	62-1149229 86-1452226				SC Affiliates, LLCSCA AHN JV Holdings, LLC	DE	NI A NI A	Surgical Care Affiliates, LLCSCA ESSC Holdings, LLC	Ownership	100.000 51.000	UnitedHealth Group Incorporated UnitedHealth Group Incorporated	NO	
		00000	92-0080881				SCA Alaska Surgery Center, Inc.	AK	NIA	SC Affiliates, LLC	Ownership.	100.000	UnitedHealth Group Incorporated	NO	
		00000	47-5537316				SCA Athens, LLC	DE	NIA	SC Affiliates, LLC	Ownership	100.000	UnitedHealth Group Incorporated	NO	
		00000	47-5014406				SCA Austin Holdings, LLC	DE	NIA	SC Affiliates, LLC	Ownership.	100.000	UnitedHealth Group Incorporated	NO	1
		00000	47-5051685				SCA Austin Medical Center Holdings, LLC	DE	NI A	SCA Austin Holdings, LLC	Ownership	100.000	UnitedHealth Group Incorporated	NO	
		00000	87–2651443				SCA Aventura Holdings, LLC	DE	NI A	SC Affiliates, LLC	Ownership	96.078	UnitedHealth Group Incorporated	NO	
		00000	85-2723465	.			SCA Bloomfield Holdings, LLC	DE	NI A	SC Affiliates, LLC	Ownership	100.000	UnitedHealth Group Incorporated	NO	
		00000	45-4230864				SCA BOSC Holdings, LLC	DE	NI A	SC Affiliates, LLC	Ownership	25.000	UnitedHealth Group Incorporated	NO	
		00000	45-4230864				SCA BOSC Holdings, LLC	DE	NI A	SunSurgery, LLC	Ownership	25.000	UnitedHealth Group Incorporated	NO	
		00000	45-4230864				SCA BOSC Holdings, LLC	DE	NI A	Surgery Center Holding, LLC	Ownership	25.000	UnitedHealth Group Incorporated	NO	
		00000	45-4230864 47-5030792				SCA BOSC Holdings, LLCSCA Cedar Park Holdings, LLC	DE	NI A NI A	National Surgery Centers, LLCSCA Austin Holdings. LLC	Ownership	25.000	UnitedHealth Group Incorporated UnitedHealth Group Incorporated	NO	
		00000	84-4338108				SCA Clifton, LLC	DE	NIA	SC Affiliates, LLC	Ownership	100.000	UnitedHealth Group Incorporated	NO	
		00000	87-2738960				SCA Colorado Springs Holdings, LLC	DE	NIA	SC Affiliates, LLC	Ownership.	100.000	UnitedHealth Group Incorporated	NO	1
		00000	85-4043847				SCA Cottonwood Holdings, LLC	DE	NI A	SC Affiliates, LLC	Ownership	100.000	UnitedHealth Group Incorporated	NO	
		00000	04-3170801				SCA Danbury Surgical Center, LLC	DE	NI A	SunSurgery, LLC	Ownership	52.068	UnitedHealth Group Incorporated	NO	
		00000	85-2019401				SCA Denver Holdings, LLC	DE	NI A	SC Affiliates, LLC	Ownership	100.000	UnitedHealth Group Incorporated	NO	ļl
		00000	62-1535981				SCA Development, LLC	DE	NI A	SC Affiliates, LLC	Ownership	100.000	UnitedHealth Group Incorporated	NO	
		00000	85–3450755				SCA Duluth Holdings, LLC	DE	NI A	SC Affiliates, LLC	Ownership	100.000	UnitedHealth Group Incorporated	NO	ļ
		00000	86-1889923				SCA Duncanville Holdings, LLC	DE	NI A	SC Affiliates, LLC	Ownership	100.000	UnitedHealth Group Incorporated	NO	
		00000	86-1855507 88-3055298				SCA Duncanville MSO, LLC	TX DE	NI A NI A	SCA Duncanville Holdings, LLCSC Affiliates, LLC	Ownership	51.000	UnitedHealth Group Incorporated	NO NO	
		00000	68-3035298				SCA East Bay Holdings, LLCSCA eCode Solutions Private Limited	DE	NIA NIA	eCode Solutions, LLC	Ownership	100.000	UnitedHealth Group Incorporated UnitedHealth Group Incorporated	NO	
		00000	86-3781364				SCA Englewood Holdings, LLC	DE	NIA	SC Affiliates, LLC	Ownership	100.000	UnitedHealth Group Incorporated	NO	
		00000	86-1452517				SCA ESSC Holdings, LLC	DE	NIA	SC Affiliates, LLC	Ownership.	100.000	UnitedHealth Group Incorporated	NO	1
			-+ 00 1104011				1000		,	100 III utoo, LEO	vvi viii p		John Comitour till Group Hilbertporatou	t+V	4

				FA		A - DE I AI	L OF INSURAN		JOLL	HING COMPAIN	SISIEW				
1	2	3	4	5	6	7	8	9	10	11	12	13	14	15	16
											Type	If			
											of Control	Control		'	
											(Ownership,	is		ls an	
						Name of Securities			Relation-		Board,	Owner-		SCA	
						Exchange		Domi-	ship		Management,	ship		Filina	
		NAIC				if Publicly Traded	Names of	ciliary	to		Attorney-in-Fact,	Provide		Re-	
Croup			ID	Federal		(U.S. or	Parent, Subsidiaries	Loca-	Reporting	Directly Controlled by	Influence,	Percen-	Ultimate Controlling	quired?	
Group Code	Craun Nama	Company	Number	RSSD	CIK	International)	Or Affiliates	tion	Entity	Directly Controlled by (Name of Entity/Person)	Other)		Entity(ies)/Person(s)	(Yes/No)	*
Code	Group Name	Code 00000	85-2064446	KSSD	CIK	international)	SCA Global One Holdings, LLC	DE	NIA	SC Affiliates, LLC	Ownership.	tage 100,000	UnitedHealth Group Incorporated		4
		00000	85-3472510				SCA Greenway Holdings, LLC	DE	NIA	SC Affiliates, LLC	Ownership	49.000	UnitedHealth Group Incorporated	NO	2
		00000	85-4003008				SCA Grove Creek Holdings, LLC	DE	NIA	SC Affiliates, LLC	Ownership.	100.000	UnitedHealth Group Incorporated	NO	2
		00000	85-2734387				SCA Guilford Holdings, LLC	DE	NIA	SC Affiliates, LLC	Ownership	100.000	UnitedHealth Group Incorporated	NO	1
		00000	47-5064834				SCA Hays Holdings, LLC	DE	NIA	SCA Austin Holdings, LLC	Ownership	100.000	UnitedHealth Group Incorporated	NO	
		00000	87-2408829				SCA Health Value Enterprise, LLC	DE	NIA	SC Affiliates, LLC	Ownership.	100.000	UnitedHealth Group Incorporated	NO	
		00000	2 100020				SCA Health, LLC	DE	NIA	SC Affiliates, LLC	Ownership	100.000	UnitedHealth Group Incorporated	NO	
		00000	83-2735871				SCA Heartland Holdings, LLC	DE	NIA	SC Affiliates, LLC	Ownership	100.000	UnitedHealth Group Incorporated	NO	1
		00000	86-1735298				SCA High Point Holdings, LLC	DE	NI A	SC Affiliates, LLC	Ownership	100.000	UnitedHealth Group Incorporated	NO	
		00000	36-4869243				SCA HoldCo, Inc.	DE	NI A	Collaborative Care Holdings, LLC	Ownership	100.000	UnitedHealth Group Incorporated	NO	
		00000	27-1664837				SCA Holding Company, Inc.	DE	NI A	SCA Surgery Holdings, LLC	Ownership	100.000	UnitedHealth Group Incorporated	NO	l
		00000	47-1256943				SCA Holdings, Inc.	CA	NI A	National Surgery Centers, LLC	Ownership	100.000	UnitedHealth Group Incorporated	NO	
		00000	45-4240475				SCA IEC Holdings, LLC	DE	NI A	SC Affiliates, LLC	Ownership	25.000	UnitedHealth Group Incorporated	NO	
		00000	45-4240475				SCA IEC Holdings, LLC	DE	NI A	SunSurgery, LLC	Ownership	25.000	UnitedHealth Group Incorporated	NO	
		00000	45-4240475				SCA IEC Holdings, LLC	DE	NI A	Surgery Center Holding, LLC	Ownership	25.000	UnitedHealth Group Incorporated	NO	
		00000	45-4240475				SCA IEC Holdings, LLC	DE	NI A	National Surgery Centers, LLC	Ownership	25.000	UnitedHealth Group Incorporated	NO	
		00000	45-2684108				SCA Indiana Holdings, LLC	DE	NI A	SC Affiliates, LLC	Ownership	25.000	UnitedHealth Group Incorporated	NO	
		00000	45-2684108				SCA Indiana Holdings, LLC	DE	NIA	SunSurgery, LLC	Ownership	25.000	UnitedHealth Group Incorporated	NO	
		00000	45-2684108				SCA Indiana Holdings, LLC	DE DE	NIA	Surgery Center Holding, LLC	Ownership	25.000	UnitedHealth Group Incorporated	NO	
		00000	45-2684108 85-2044403				SCA Indiana Holdings, LLCSCA Lutheran Holdings, LLC	DE	NIA	National Surgery Centers, LLC SC Affiliates, LLC	Ownership	25.000	UnitedHealth Group Incorporated UnitedHealth Group Incorporated	NO	
		00000	85-3425387				SCA Maple Grove Holdings, LLC	DE	NIA	SC Affiliates, LLC	Ownership	49.000	UnitedHealth Group Incorporated	NO	2
		00000	85-2302375				SCA Mohawk Holdings, LLC	DE	NIA	SC Affiliates, LLC	Ownership	100.000	UnitedHealth Group Incorporated	NO	2
		00000	87-3300578				SCA Murrells Inlet, LLC	DE	NIA	SC Affiliates, LLC	Ownership	100.000	UnitedHealth Group Incorporated	NO	1
		00000	85-4043674				SCA Northern Utah Holdings, LLC	DE	NIA	SC Affiliates, LLC	Ownership.	100.000	UnitedHealth Group Incorporated	NO	
		00000	85-2527319				SCA Northwest Holdings, LLC	DE	NIA	SC Affiliates, LLC	Ownership	100.000	UnitedHealth Group Incorporated	NO.	
		00000	85-2065454				SCA Outside New Jersey, LLC	DE	NIA	SC Affiliates, LLC	Ownership	100.000	UnitedHealth Group Incorporated	NO	1
			27-1707364				SCA Pacific Holdings, Inc.	CA	NI A	SC Affiliates, LLC	Ownership.	100.000	UnitedHealth Group Incorporated	NO]
		00000	87-2926385				SCA Pacific Surgery Holdings, LLC	DE	NI A	SC Affiliates, LLC	Ownership	100.000	UnitedHealth Group Incorporated	NO	
		00000	85-1370857				SCA Palisades Holdings, LLC	DE	NI A	SC Affiliates, LLC	Ownership	100.000	UnitedHealth Group Incorporated	NO	
		00000	46-1686425				SCA Pennsylvania Holdings, LLC	DE	NI A	Surgery Center Holding, LLC	Ownership	100.000	UnitedHealth Group Incorporated	NO	
		00000	85-0817999				SCA Pinnacle Holdings, LLC	DE	NI A	SC Affiliates, LLC	Ownership	100.000	UnitedHealth Group Incorporated	NO	
							SCA Premier Surgery Center of Louisville, L								
		00000	72-1386840					DE	NI A	SC Affiliates, LLC	Ownership	100.000	UnitedHealth Group Incorporated	NO	
		00000	04 504 1005				SCA Providence Holdings, LLC	DE	NIA	SC Affiliates, LLC	Ownership	100.000	UnitedHealth Group Incorporated	NO	
		00000	81-5211225				SCA Rockledge JV, LLC	DE	NIA	SCA-Merritt, LLC	Ownership	94.874	UnitedHealth Group Incorporated	NO	ł
		00000	81-5211225				SCA Rockledge JV, LLC	DE	NIA	Endoscopy Center Affiliates, Inc.	Ownership	1.000	UnitedHealth Group Incorporated	NO	
		00000 00000	45-4252645 45-4252645				SCA ROCS Holdings, LLCSCA ROCS Holdings, LLC	DE	NIA	Surgery Center Holding, LLC	Ownership	25.000 25.000	UnitedHealth Group Incorporated	NO NO	t
		00000	45-4252645				SCA ROCS Holdings, LLC	DE	NIA	SunSurgery, LLC National Surgery Centers, LLC	Ownership	25.000	UnitedHealth Group Incorporated UnitedHealth Group Incorporated	NO	
		00000	45-4252645	-			SCA ROCS Holdings, LLC	DE	NIA	SC Affiliates, LLC	Ownership	25.000	UnitedHealth Group Incorporated	NO	
		00000	87-4302841				SCA Rush Oak Brook Holdings, LLC	DE	NIA	SC Affiliates, LLC	Ownership		UnitedHealth Group Incorporated	NO	1
		00000	84-3689385				SCA Rush Cak Brook Holdings, ELC	DE	NIA	SCA Sage Medical. LLC	Ownership	26.000	UnitedHealth Group Incorporated	NO	2
		00000	84-3673924				SCA Sage Medical, LLC	DE	NIA	SC Affiliates. LLC	Ownership	100.000	UnitedHealth Group Incorporated	NO	1
		00000	85-2811475				SCA San Diego Holdings, LLC	DE	NI A	SCA-San Diego, Inc.	Ownership	100.000	UnitedHealth Group Incorporated	NO]
		00000	85-2235871				SCA Skyway Holdings, LLC	DE	NI A	SC Affiliates, LLC	Ownership	100.000	UnitedHealth Group Incorporated	NO]
		00000	85-4002809				SCA South Ogden Holdings, LLC	DE	NIA	SC Affiliates, LLC	Ownership.	100.000	UnitedHealth Group Incorporated	NO	
		00000	47-4928368				SCA Southwestern PA, LLC	DE	NI A	SC Affiliates, LLC	Ownership	100.000	UnitedHealth Group Incorporated	NO	
		00000	47-3165040				SCA Specialists of Florida, LLC	DE	NI A	SCA Surgery Holdings, LLC	Ownership	100.000	UnitedHealth Group Incorporated	NO	
		00000	85-2786147				SCA Specialty Holdings of Connecticut, LLC		NI A	SC Affiliates, LLC	Ownership	100.000	UnitedHealth Group Incorporated	NO	ļ
		00000	45-4266502	-			SCA SSSC Holdings, LLC	DE	NIA	SC Affiliates, LLC	Ownership	25.000	UnitedHealth Group Incorporated	NO	l
		00000	45-4266502				SCA SSSC Holdings, LLC	DE	NI A	Surgery Center Holding, LLC	Ownership	25.000	UnitedHealth Group Incorporated	NO	
		00000	45-4266502				SCA SSSC Holdings, LLC	DE	NI A	National Surgery Centers, LLC	Ownership	25.000	UnitedHealth Group Incorporated	NO	
		00000	45-4266502				SCA SSSC Holdings, LLC	DE	NI A	SunSurgery, LLC	Ownership	25.000	UnitedHealth Group Incorporated	NO	J

				PA	KI L	A - DE I AI	L OF INSURAN	CE I	JULL	HING COMPAIN	SISIEIVI				
1	2	3	4	5	6	7	8	9	10	11	12	13	14	15	16
•	_		•			·					Type	If			1
											of Control	Control			
											(Ownership,	is		ls an	
						Name of Consulting			D-1-4:						
						Name of Securities			Relation-		Board,	Owner-		SCA	
						Exchange		Domi-	ship		Management,	ship		Filing	
		NAIC				if Publicly Traded	Names of	ciliary	to		Attorney-in-Fact,	Provide		Re-	
Group		Company	ID	Federal		(U.S. or	Parent, Subsidiaries	Loca-	Reporting	Directly Controlled by	Influence,	Percen-	Ultimate Controlling	quired?	
Code	Group Name	Code	Number	RSSD	CIK	International)	Or Affiliates	tion	Entity	(Name of Entity/Person)	Other)	tage	Entity(ies)/Person(s)	(Yes/No	* (ر
	,	00000	47-5038680				SCA Stonegate Holdings, LLC	DE	NIA	SCA Austin Holdings, LLC	Ownership	100.000	UnitedHealth Group Incorporated	NO	
		00000	26-2602268				SCA Surgery Holdings, LLC	DE	NI A	Surgical Care Affiliates, LLC	Ownership	100.000	UnitedHealth Group Incorporated	NO	
		00000	75-2501088				SCA Surgicare of Laguna Hills, LLC	DE	NI A	Surgery Center Holding, LLC	Ownership	100.000	_UnitedHealth Group Incorporated	NO	
		00000	85-3263993				SCA West Health Holdings, LLC	DE	NI A	SC Affiliates, LLC	Ownership	100.000	UnitedHealth Group Incorporated	NO	
		00000	85-4150186				SCA Westgreen Holdings, LLC	DE	NI A	SC Affiliates, LLC	Ownership	68.628	UnitedHealth Group Incorporated	NO	
		00000	85-3491574				SCA Woodbury Holdings, LLC	DE	NI A	SC Affiliates, LLC	Ownership	49.000	UnitedHealth Group Incorporated	NO	2
		00000	74-2555097				SCA-Albuquerque Surgery Properties, Inc	NM	NI A	SC Affiliates, LLC	Ownership	100.000	_UnitedHealth Group Incorporated	NO	
		00000	47-1807383				SCA-Alliance, LLC	DE	NI A	SCA Surgery Holdings, LLC	Ownership	51.000	UnitedHealth Group Incorporated	NO	
		00000	82-4763869				SCA-Anne Arundel, LLC	DE	NI A	SC Affiliates, LLC	Ownership	100.000	_UnitedHealth Group Incorporated	NO	
		00000	83-2703057				SCA-AppleCare Partners, LLC	DE	NI A	SCA-Downey, LLC	Ownership	69.999	UnitedHealth Group Incorporated	NO	
		00000	82-3857984	.			SCA-Bethesda, LLC	DE	NI A	SC Affiliates, LLC	Ownership	52.254	_UnitedHealth Group Incorporated	NO	
		00000	62-1530120				SCA-Blue Ridge, LLC	DE	NI A	SC Affiliates, LLC	Ownership	100.000	UnitedHealth Group Incorporated	NO	
		00000	83-1529292	.			SCA-Bonita Springs, LLC	DE	NI A	SC Affiliates, LLC	Ownership	63.725	UnitedHealth Group Incorporated	NO	
		0000Q	82-1980137				SCA-Brandon, LLC	DE	NI A	SC Affiliates, LLC	Ownership.	100.000	_UnitedHealth Group Incorporated	NO	
		00000	83-1094012				SCA-Castle Rock, LLC	DE	NI A	SC Affiliates, LLC	Ownership	68.736	UnitedHealth Group Incorporated	NO	
		00000	47-1535510				SCA-Central Florida, LLC	DE	NI A	SC Affiliates, LLC	Ownership	51.000	UnitedHealth Group Incorporated	NO	
		00000	58-1709758				SCA-Charleston, LLC	DE	NI A	SCA Surgery Holdings, LLC	Ownership	100.000	_UnitedHealth Group Incorporated	NO	
		00000	82-4511713				SCA-Chatham, LLC	DE	NI A	SC Affiliates, LLC	Ownership	100.000	_UnitedHealth Group Incorporated	NO	
		00000	81-3301058				SCA-Chevy Chase, LLC	DE	NI A	SC Affiliates, LLC	Ownership	100.000	UnitedHealth Group Incorporated	NO	
		00000	62-1516306				SCA-Citrus, Inc.	TN	NI A	SC Affiliates, LLC	Ownership	100.000	_UnitedHealth Group Incorporated	NO	
		00000	83-1541326				SCA-Colonial Partners, LLC	DE	NI A	SCA-Ft. Myers, LLC	Ownership	69.698	UnitedHealth Group Incorporated	NO	
		00000	93-1047471				SCA-Colorado Springs, LLC	DE	NI A	SC Affiliates, LLC	Ownership	100.000	_UnitedHealth Group Incorporated	NO	
		00000	83-1585952				SCA-Connecticut Partners, LLC	DE	NI A	SunSurgery, LLC	Ownership	29.410	UnitedHealth Group Incorporated	NO	2
		00000	47-4028383				SCA-Davenport, LLC	DE	NI A	SC Affiliates, LLC	Ownership	100.000	_UnitedHealth Group Incorporated	NO	
		00000	84-2003112				SCA-Denver Physicians Holdings, LLC	DE	NI A	SCA-Denver, LLC	Ownership	51.000	UnitedHealth Group Incorporated	NO	
		00000	84-2997638				SCA-Denver, LLC	DE	NI A	SC Affiliates, LLC	Ownership	100.000	_ UnitedHealth Group Incorporated	NO	
		00000	82-1470227				SCA-Derry, LLC	DE	NI A	SC Affiliates, LLC	Ownership	78.873	UnitedHealth Group Incorporated	NO	
			81-3734814				SCA-Doral, LLC	DE	NI A	SC Affiliates, LLC	Ownership	100.000	_ UnitedHealth Group Incorporated	NO	
		00000	. 83-3055579				SCA-Downey, LLC	DE	NI A	SC Affiliates, LLC	Ownership	100.000	. UnitedHealth Group Incorporated	NO	
		00000	83-1093886				SCA-Dry Creek, LLC	DE	NI A	SC Affiliates, LLC	Ownership	100.000	UnitedHealth Group Incorporated	NO	
		00000	81-1594261				SCA-Dublin, LLC	DE	NI A	SC Affiliates, LLC	Ownership	100.000	UnitedHealth Group Incorporated	NO	
		00000	81-3301305				SCA-Encinitas, Inc.	DE	NI A	Surgical Health, LLC	Ownership	100.000	UnitedHealth Group Incorporated	NO	
		00000	62-1541235				SCA-Eugene, Inc.	TN	NI A	SC Affiliates, LLC	Ownership	100.000	. UnitedHealth Group Incorporated	NO	
		00000	83-2805878	-			SCA-First Coast, LLC	DE	NI A	SC Affiliates, LLC	Ownership	100.000	UnitedHealth Group Incorporated	NO	
		00000	62-1551099				SCA-Florence, LLC	DE	NI A	SC Affiliates, LLC	Ownership	100.000	UnitedHealth Group Incorporated	NO	
ļ			93-1067967	-			SCA-Fort Collins, Inc.	CO	NI A	SC Affiliates, LLC	Ownership	100.000	UnitedHealth Group Incorporated	NO	
		00000	62-1502719				SCA-Fort Walton, Inc.	TN	NI A	SC Affiliates, LLC	Ownership	100.000	UnitedHealth Group Incorporated	NO	
		00000	47-3641516	-			SCA-Franklin, LLC	DE	NI A	SC Affiliates, LLC	Ownership	100.000	UnitedHealth Group Incorporated	NO	
		00000	81-2727879				SCA-Frederick, LLC	DE	NI A	SC Affiliates, LLC	Ownership	100.000	UnitedHealth Group Incorporated	NO	
		00000	82-3535257				SCA-Freeway Holdings, LLC	DE	NI A	SC Affiliates, LLC	Ownership	100.000	UnitedHealth Group Incorporated	NO	
		00000	36-4907566				SCA-Ft. Myers, LLC	DE	NI A	SC Affiliates, LLC	Ownership	100.000	UnitedHealth Group Incorporated	NO	
		00000	62-1547690				SCA-Gainesville, LLC	DE	NI A	SC Affiliates, LLC	Ownership	100.000	UnitedHealth Group Incorporated	NO	
			81-1956407				SCA-Gladiolus, LLC	DE	NI A	SC Affiliates, LLC	Ownership	95.371	UnitedHealth Group Incorporated	NO	
		00000	83-4156034	-			SCA-Glenwood Holdings, LLC	DE	NI A	Glenwood-SC, Inc.	Ownership	72.396	UnitedHealth Group Incorporated	NO	
		00000	82-1438326				SCA-Grants Pass, LLC	DE	NI A	SC Affiliates, LLC	Ownership	100.000	UnitedHealth Group Incorporated	NO	
		00000	81-2376695				SCA-Grove Place, LLC	DE	NI A	SC Affiliates, LLC	Ownership	69.833	UnitedHealth Group Incorporated	NO	
		00000	47-3466283				SCA-Hagerstown, LLC	DE	NI A	SC Affiliates, LLC	Ownership	100.000	UnitedHealth Group Incorporated	NO	
		00000	47-5229514				SCA-Hilton Head, LLC	DE	NI A	SC Affiliates, LLC	Ownership	100.000	UnitedHealth Group Incorporated	NO	
		00000	62-1506650				SCA-Honolulu, LLC	DE	NI A	SC Affiliates, LLC	Ownership	100.000	UnitedHealth Group Incorporated	NO	
			81-3445356				SCA-Houston Executive, LLC	DE	NI A	SC Affiliates, LLC	Ownership	100.000	UnitedHealth Group Incorporated	NO	
		00000	81-1666861				SCA-IIIinois, LLC	DE	NI A	SCA Surgery Holdings, LLC	Ownership	100.000	UnitedHealth Group Incorporated	NO	
		00000	47-3930052				SCA-IT Holdings, LLC	DE	NI A	SC Affiliates, LLC	Ownership	100.000	UnitedHealth Group Incorporated	NO	
		00000	83-3090526				SCA-JPM Holdings, LLC	DE	NI A	SC Affiliates, LLC	Ownership	100.000	UnitedHealth Group Incorporated	NO	
		00000	83-1102109				SCA-Kissing Camels Holdings, LLC	DE	NI A	SCA Surgery Holdings, LLC	Ownership	100.000	_ UnitedHealth Group Incorporated	NO	

				PA		A - DE I AI	L OF INSURAIN		JULL	ING COMPANY	SISIEM				
1	2	3	4	5	6	7	8	9	10	11	12	13	14	15	16
											Type	If			
											of Control	Control		'	
											(Ownership,	is		ls an	
						Name of Securities			Relation-		Board,	Owner-		SCA	
						Exchange		Domi-	ship		Management,	ship		Filina	
		NAIC					Names of							5	
Craun		NAIC	ID	Fadaral		if Publicly Traded	Names of Parent, Subsidiaries	ciliary	to	Directly Controlled by	Attorney-in-Fact,	Provide Percen-	Liltimata Controllina	Re-	
Group	Outside Name	Company		Federal RSSD	Olle	(U.S. or	Or Affiliates	Loca-	Reporting	Directly Controlled by	Influence,		Ultimate Controlling	quired?	
Code	Group Name	Code	Number	RSSD	CIK	International)		tion	Entity	(Name of Entity/Person)	Other)	tage	Entity(ies)/Person(s)	(Yes/No)	4
		00000	81-4292506				SCA-Main Street, LLC	DE	NI A	SC Affiliates, LLC	Ownership	29.575	UnitedHealth Group Incorporated	NO	2
		00000	47-1751165				SCA-Marina del Rey, LLC	CA	NI A	SC Affiliates, LLC	Ownership	100.000	UnitedHealth Group Incorporated	NO	
		00000	81-1367813				SCA-MC VBP, Inc.	DE	NIA	SC Affiliates, LLC	Ownership	100.000	UnitedHealth Group Incorporated	NO	
		00000	62-1184188 81-4616104				SCA-Mecklenburg Development Corp SCA-Memorial City, LLC	DE	NI A NI A	SC Affiliates, LLCSC Affiliates, LLC	Ownership	100.000	UnitedHealth Group Incorporated	NO	
		00000	83-3709010				SCA-Memorial, LLC	DE	NIA	SC Affiliates, LLC	Ownership	100.000	UnitedHealth Group Incorporated UnitedHealth Group Incorporated	NO	1
		00000	81-1771410				SCA-Merritt, LLC	DE	NIA	SC Affiliates, LLC	Ownership	100.000	UnitedHealth Group Incorporated	NO	
		00000	82-2455773				SCA-Midlands. LLC	DE	NIA	SC Affiliates, LLC	Ownership	100.000	UnitedHealth Group Incorporated	NO	1
		00000	81-2976543				SCA-Midway Management, LLC	IL	NIA	SC Affiliates, LLC	Ownership	100.000	UnitedHealth Group Incorporated	NO	
		00000	80-0070617				SCA-Mobile, LLC	DE	NIA	SC Affiliates, LLC	Ownership.	100.000	UnitedHealth Group Incorporated	NO	1
		00000	81-1065674				SCA-Mokena, LLC	DE	NIA	SC Affiliates, LLC	Ownership	100.000	UnitedHealth Group Incorporated	NO.	
		00000	1				SCA-Morris Avenue, LLC	DE	NIA	SC Affiliates, LLC	Ownership.	100.000	UnitedHealth Group Incorporated	NO]
		00000	84-4936803				SCA-Morris County, LLC	DE	NIA	SC Affiliates, LLC	Ownership	100.000	UnitedHealth Group Incorporated	NO	1
		00000	62-1506655				SCA-Mt. Pleasant, LLC	DE	NI A	SC Affiliates, LLC	Ownership	_100.000	UnitedHealth Group Incorporated	NO	
		00000	81-2850365				SCA-Naperville, LLC	DE	NI A	SC Affiliates, LLC	Ownership	100.000	UnitedHealth Group Incorporated	NO	
		00000	82-3002171				SCA-Naples, LLC	DE	NI A	SC Affiliates, LLC	Ownership.	100.000	UnitedHealth Group Incorporated	NO	
		00000	47-4418919	_			SCA-New Jersey, LLC	DE	NI A	SC Affiliates, LLC	Ownership	100.000	UnitedHealth Group Incorporated	NO	.]
		00000	47-1760663				SCA-Newport Beach, LLC	CA	NI A	SC Affiliates, LLC	Ownership	100.000	UnitedHealth Group Incorporated	NO	
		00000	81-3445510				SCA-Palm Beach MSO Holdings, LLC	DE	NI A	SunSurgery, LLC	Ownership	100.000	UnitedHealth Group Incorporated	NO	
		00000	82-3050836				SCA-Palm Beach, LLC	DE	NI A	SC Affiliates, LLC	Ownership	100.000	UnitedHealth Group Incorporated	NO	
		00000	84-3367495				SCA-Panama City Holdings, LLC	DE	NI A	SC Affiliates, LLC	Ownership	100.000	UnitedHealth Group Incorporated	NO	I
		00000	62-1538850				SCA-Paoli, LLC	DE	NIA	SC Affiliates, LLC	Ownership	100.000	UnitedHealth Group Incorporated	NO	
		00000	47-2785908				SCA-Phoenix, LLC	DE	NI A	SC Affiliates, LLC	Ownership	100.000	UnitedHealth Group Incorporated	NO	
		00000	47-1620189				SCA-Pocono, LLC	DE	NI A	SC Affiliates, LLC	Ownership	100.000	UnitedHealth Group Incorporated	NO	
		00000	81-4139195	-			SCA-Portland, LLC	DE	NI A	SC Affiliates, LLC	Ownership	100.000	UnitedHealth Group Incorporated	NO	
		00000	83-4121074				SCA-Practice Partners Holdings, LLC	DE	NIA	SC Affiliates, LLC	Ownership	100.000	UnitedHealth Group Incorporated	NO	
		00000	81-4304317				SCA-River Valley, LLC	DE	NI A	SC Affiliates, LLC	Ownership	29.410	UnitedHealth Group Incorporated	NO	2
		00000	83-2111732				SCA-Riverside Partners, LLC	DE	NI A	SCA-Riverside, LLC	Ownership	51.000	UnitedHealth Group Incorporated	NO	
		00000	83-2721919				SCA-Riverside, LLC	DE	NI A	SC Affiliates, LLC	Ownership	100.000	UnitedHealth Group Incorporated	NO	
		00000	47-1647512				SCA-Rockville, LLC	DE	NI A	SC Affiliates, LLC	Ownership	100.000	UnitedHealth Group Incorporated	NO	
		00000	85-0563422				SCA-Sacred Heart Holdings, LLC	DE	NI A	SC Affiliates, LLC	Ownership	100.000	UnitedHealth Group Incorporated	NO	
		00000	81-2963561 94-3138088				SCA-San Diego, Inc.	DE	NIA NIA	Surgical Health, LLCSC Affiliates. LLC	Ownership	100.000	UnitedHealth Group Incorporated	NO	
		00000	47-1685878				SCA-Sand Lake, LLC	DE	NIA NIA		Ownership	83.481	UnitedHealth Group Incorporated		
		00000	88-0185362				SCA-Santa Rosa, Inc.	DE	NIA	SC Affiliates, LLCSC Affiliates, LLC	Ownership	03.461	UnitedHealth Group Incorporated UnitedHealth Group Incorporated	NO	
		00000	81-3300613				SCA-Somerset, LLC	DE	NIA	SCA Surgery Holdings, LLC	Ownership	100.000	UnitedHealth Group Incorporated	NO	
		00000	22-3117714				SCA-South Jersey, LLC	DE	NIA	Virtua-SCA Holdings, LLC	Ownership	100.000	UnitedHealth Group Incorporated	NO	2
		00000	47-2676325				SCA-Sparta, LLC	DE	NIA	SC Affiliates, LLC	Ownership	100.000	UnitedHealth Group Incorporated	NO	2
		00000	82-4499088				SCA-Spartanburg Holdings, LLC	DE	NIA	SC Affiliates, LLC	Ownership	100.000	UnitedHealth Group Incorporated	NO	1
		00000	88-1844951				SCA-St. Cloud Holdings, LLC	DE	NIA	SC Affiliates, LLC	Ownership	100.000	UnitedHealth Group Incorporated	NO	1
		00000	84-4677051				SCA-St. Louis Holdings, LLC	DE	NIA	SC Affiliates, LLC	Ownership.	100.000	UnitedHealth Group Incorporated	NO	1
		00000	47-4106989				SCA-St. Louis, LLC	DE	NIA	Surgical Health, LLC	Ownership	100.000	UnitedHealth Group Incorporated	NO	1
		00000	82-3270591				SCA-St. Lucie, LLC	DE	NI A	SC Affiliates. LLC	Ownership	100.000	UnitedHealth Group Incorporated	NO]
		00000	81-4371453				SCA-Surgicare, LLC	DE	NI A	SC Affiliates, LLC	Ownership.	100.000	UnitedHealth Group Incorporated	NO	
		00000	81-2455241				SCA-SwiftPath, LLC	DE	NI A	SC Affiliates, LLC	Ownership.	100.000	UnitedHealth Group Incorporated	NO	
		00000	82-1987225				SCA-Verta, LLC	DE	NI A	SC Affiliates, LLC	Ownership	100.000	UnitedHealth Group Incorporated	NO	.]
		00000	85-1998338				SCA-VLR Holdings Company, LLC	DE	NIA	SCA Denver Holdings, LLC	Ownership	51.000	UnitedHealth Group Incorporated	NO	
		00000	82-2294882				SCA-Wake Forest, LLC	DE	NI A	SC Affiliates, LLC	Ownership	100.000	UnitedHealth Group Incorporated	NO	1
		00000	82-1449412				SCA-Western Connecticut, LLC	DE	NIA	SC Affiliates, LLC	Ownership	67.000	UnitedHealth Group Incorporated	NO	
		00000	82-3689825				SCA-Westover Hills, LLC	DE	NI A	SC Affiliates, LLC	Ownership	100.000	UnitedHealth Group Incorporated	NO	
		00000	81-1159878				SCA-Winchester, LLC	DE	NIA	SC Affiliates, LLC	Ownership	100.000	UnitedHealth Group Incorporated	NO	
		00000	62-1525777				SCA-Winter Park, Inc.	TN	NI A	SC Affiliates, LLC	Ownership	100.000	UnitedHealth Group Incorporated	NO	
		00000	82-3528300				SCA-Woodlands Holdings, LLC	DE	NIA	SC Affiliates, LLC	Ownership	100.000	UnitedHealth Group Incorporated	NO	
		00000	81-4905342	.			SCAI Holdings, LLC	DE	NI A	SCA HoldCo, Inc.	Ownership	100.000	UnitedHealth Group Incorporated	NO	1

				PA		A - DE I AI	L OF INSURANC		TULL	HING COMPAINT	SISIEIVI				
1	2	3	4	5	6	7	8	9	10	11	12	13	14	15	16
	-			ŭ	Ů						Type	If		' '	
											of Control	Control		,	
											(Ownership,	is		ls an	
									D 1 11						
						Name of Securities		l	Relation-		Board,	Owner-		SCA	
						Exchange		Domi-	ship		Management,	ship		Filing	
		NAIC				if Publicly Traded	Names of	ciliary	to		Attorney-in-Fact,	Provide		Re-	
Group		Company	ID	Federal		(U.S. or	Parent, Subsidiaries	Loca-	Reporting	Directly Controlled by	Influence,	Percen-	Ultimate Controlling	quired?	
Code	Group Name	Code	Number	RSSD	CIK	International)	Or Affiliates	tion	Entity	(Name of Entity/Person)	Other)	tage	Entity(ies)/Person(s)	(Yes/No)	*
		00000					Scanner Centromed S.A.	CHL	NI A	Administradora Médica Centromed S.A.	Ownership	85.000	UnitedHealth Group Incorporated	NO	
		00000	85-2316290				SCLHS-SCA Holdings, LLC	DE	NI A	SCA Lutheran Holdings, LLC	Ownership	51.000	UnitedHealth Group Incorporated	NO	
		00000	27-2635371				SCP Specialty Infusion, LLC	DE	NI A	Optum Infusion Services 500, Inc.	Ownership	100.000	UnitedHealth Group Incorporated	NO	
		00000	46-3238571				Seattle Psychology, P.L.L.C.	WA	NI A	Physician(s) Owned	Influence	0.000	UnitedHealth Group Incorporated	NO	1
										Cemed Care — Empresa de Atendimento Clínico	o l			1	
		00000	98-1202716				Seisa Serviços Integrados de Saúde Ltda	BRA	NI A	Geral Ltda.	. Ownership	0.000	UnitedHealth Group Incorporated	NO	
										Amil Assistência Médica Internacional S.A.				,	
			. 98-1202716				Seisa Serviços Integrados de Saúde Ltda	BRA	NI A		Ownership	100.000	UnitedHealth Group Incorporated	NO	
		00000	86-0739432				Senior Benefits, L.L.C.	AZ	NI A	USHEALTH Advisors, LLC	Ownership	100.000	UnitedHealth Group Incorporated	NO	
		00000	. 88-1691956				Senior Care Network of Connecticut, LLC	DE	NI A	Optum Care Networks, Inc.	Ownership	100.000	UnitedHealth Group Incorporated	NO	
		1					Serenity Family and Psychology Counseling							'	
		00000	45-3802527				Center, P.C.	CA	NIA	Physician(s) Owned	Influence	0.000	UnitedHealth Group Incorporated	NO	1
		00000	27-1533951				Serquinox Holdings LLC	DE	NI A	Optum Infusion Services 500, Inc.	Ownership	100.000	UnitedHealth Group Incorporated	NO	
		I				1	Servicios de Entrenamiento en Competencias						1	1	
		00000					Clínicas SpA	CHL	NI A	Sociedad de Inversiones Santa María SpA	Ownership	1.000	UnitedHealth Group Incorporated	NO	
							Servicios de Entrenamiento en Competencias							,	
		00000					Clínicas SpA	CHL	NI A	Clínica Santa María S.p.A	Ownership	99.000	UnitedHealth Group Incorporated	NO	
		00000					Servicios Integrados de Salud Ltda.	<u>C</u> HL	NI A	Clínica Santa María S.p.A.	Ownership	0.100	UnitedHealth Group Incorporated	NO	
		00000					Servicios Integrados de Salud Ltda	CHL	NI A	Clínica Dávila y Servicios Médicos S.p.A	Ownership	99.900	UnitedHealth Group Incorporated	NO	
		00000					Servicios Médicos Amed Quilpué S.A.	CHL	NI A	Laboratorios Médicos Amed Quilpué S.A	Ownership	0.100	UnitedHealth Group Incorporated	NO	
		00000					Servicios Médicos Amed Quilpué S.A	CHL	NI A	Centromed Quilpué S.A	. Ownership	99.900	UnitedHealth Group Incorporated	NO	
		00000					Servicios Médicos Bío Bío Ltda	CHL	NI A	Saden S.A.	Ownership	1.000	.UnitedHealth Group Incorporated	NO	
		00000					Servicios Médicos Bío Bío Ltda	CHL	NI A	Clínica Bío Bío SpA	Ownership	99.000	UnitedHealth Group Incorporated	NO	
		00000					Servicios Médicos Ciudad del Mar Ltda	CHL	NI A	Saden S.A.	Ownership	1.000	UnitedHealth Group Incorporated	NO	
		00000					Servicios Médicos Ciudad del Mar Ltda	CHL	NI A	Clínica Ciudad del Mar S.A	Ownership	99.000	UnitedHealth Group Incorporated	NO	
		00000					Servicios Médicos Santa María Ltda.	CHL	NI A	Sociedad de Inversiones Santa María SpA	Ownership	99.000	UnitedHealth Group Incorporated	NO	
		00000					Servicios Médicos Santa María Ltda	CHL	NI A	Clínica Santa María S.p.A.	Ownership	1.000	.UnitedHealth Group Incorporated	NO	
							Servicios Médicos Vespucio Ltda.	CHL	NI A	Saden S.A.	Ownership	1.000	UnitedHealth Group Incorporated	NO	
		00000					Servicios Médicos Vespucio Ltda.	CHL	NI A	Clínica Vespucio S.A.	Ownership	99.000	UnitedHealth Group Incorporated	NO	
		00000	87-3142148				Shark Holdings, P.C.	CA	NIA	Physician(s) Owned	Influence	0.000	.UnitedHealth Group Incorporated	NO	1
		00000	. 58-1978974				SHC Atlanta, LLC	DE	NI A	Surgical Health, LLC	Ownership	100.000	UnitedHealth Group Incorporated	NO	
		00000	. 58-2013443				SHC Austin, Inc.	GA	NI A	Surgical Health, LLC	Ownership	100.000	UnitedHealth Group Incorporated	NO	
		00000	. 58-2062812				SHC Hawthorn, Inc.	GA	NI A	Surgical Health, LLC	Ownership	100.000	UnitedHealth Group Incorporated	NO	
		00000	58-2101924				SHC Melbourne, Inc.	GA	NI A	Surgical Health, LLC	Ownership	100.000	UnitedHealth Group Incorporated	NO	
		00000	47-5082677 47-1036717				Sherman Counseling Management, LLC	WI	NI A NI A	Physician(s) Owned	Influence	0.000	UnitedHealth Group Incorporated	NO NO	l
							Shurpa, Inc Sierra Dental Plan, Inc.		NIA	United HealthCare Services, Inc	Ownership		UnitedHealth Group Incorporated		·····
		00000	82-3922528					CA	NI A	MUNA HEALTH CARE MOIGINGS, LLC	uwner sn i p	100.000	UnitedHealth Group Incorporated	NO	
0707	UnitedHealth Group Incorporated	71420	94-0734860				Sierra Health and Life Insurance Company,	NV	1.4	Sierra Health Services, Inc.	Ownership.	_100.000	United Health Group Incom-sected	NO	
וטוע	oniteuneattii uroup incorporated	00000	94-0734860 88-0200415				Sierra Health Services, Inc.	NV NV	NIA	UnitedHealthcare Inc.	Ownership	100.000	UnitedHealth Group Incorporated UnitedHealth Group Incorporated	NO	
		00000	88-0200415 88-0254322				Sierra Health-Care Options, Inc.	NV NV	NIA	Sierra Health Services, Inc.	Ownership	100.000	UnitedHealth Group Incorporated UnitedHealth Group Incorporated	NO	†
		00000	88-0254322 88-0385705				Sierra Home Medical Products. Inc.	NV NV	NIA	Sierra Health Services, Inc.	Ownership	100.000	UnitedHealth Group Incorporated	NO	
l		00000	88-0385705				Sierra Nevada Administrators, Inc.	NV	NIA	Sierra Health Services, Inc.	Ownership	100.000	UnitedHealth Group Incorporated	NO	1
		00000	81-3200297				Silicon Valley TMS of Monterey Bay, GP	CA	NIA	Saad A. Shakir. M.D. Inc.	Ownership	100.000	UnitedHealth Group Incorporated	NO	1
			0 1-320029/				Sistema de Administración Hospitalaria S.A.C.	UA	INI A	Jaau M. SHAKIT, M.D., INC.	owner strp	100.000	. Uniteunearth Group incorporated	INU	
		00000				1	oratona de Administración nospitararia 5.A.C.	PER	NIA	Pacífico S.A. Entidad Prestadora de Salud .	Ownership	99.870	UnitedHealth Group Incorporated	NO	1
		00000	82-1485491				SJ East Campus ASC, LLC		NIA	SCLHS-SCA Holdings, LLC	Ownership	51.000	UnitedHealth Group Incorporated	NO	1
		00000	20-1004228				Small Business Insurance Advisors, Inc.	TX	NIA	USHEALTH Group, Inc.	Ownership	100.000	UnitedHealth Group Incorporated	NO	1
		00000	20-1004220				Sobam — Centro Médico Hospitalar S.A.	BRA	NIA	Santa Helena Assistência Médica S.A.	Ownership	98.088	UnitedHealth Group Incorporated	NO	1
							Journal - Celitio medico nospitarai S.A.	nnd	NI A	Centro Médico Hospitalar Pitangueiras Ltda	Owner 2011 h		Jointeurearth Group Theorporated	[WU	
		00000				1	Sobam — Centro Médico Hospitalar S.A.	BRA	NIA	oentro medico nospitatat Pitanguerras Ltoa	Ownership	1.912	UnitedHealth Group Incorporated	NO	1
		00000	98-1453235				Sociedad de Inversiones Santa María SpA		NIA	Clínica Santa María S.p.A.	Ownership	99.743	UnitedHealth Group Incorporated	NO	
		00000	98-1453235				Sociedad de Inversiones Santa María SpA	CHL	NIA	Clínica Dávila y Servicios Médicos S.p.A.	Ownership	0.257	UnitedHealth Group Incorporated	NO	
		00000					Solaris JV Holdings, Inc.	DE	NIA	Optum, Inc.	Ownership		UnitedHealth Group Incorporated	NO	
		١٠٠٠٠٧٠٧ بر	.+				Toolar is of Holullys, IIIC.	VE	. t	optum, 1116	Omition of the		John tourearth uroup mourpurated	IWU	4

				PA	KI 17	4 - DE I AI	L OF INSURANC	JC [JULL	ING COMPANT	SISIEIVI				
1	2	3	4	5	6	7	8	9	10	11	12	13	14	15	16
							-				Type	If		1	
											of Control	Control			
											(Ownership,	is		ls an	
						Name of Securities			Relation-		Board,	Owner-		SCA	
						Exchange		Domi-	ship		Management,	ship		Filina	
		NAIC					Names of								
0		NAIC	ID	F11		if Publicly Traded	Names of	ciliary	to	Di	Attorney-in-Fact,	Provide	Lilting at a Compton library	Re-	
Group	O N	Company		Federal RSSD	Oll	(U.S. or	Parent, Subsidiaries Or Affiliates	Loca-	Reporting	Directly Controlled by	Influence,	Percen-	Ultimate Controlling	quired?	
Code	Group Name	Code	Number	RSSD	CIK	International)	_	tion	Entity	(Name of Entity/Person)	Other)	tage	Entity(ies)/Person(s)	(Yes/No)	4
		00000	46-0729622 30-0760846				Solstice Administration Services, Inc.	FL	NIA NIA	Solstice Benefits, Inc.	Ownership	100.000	UnitedHealth Group Incorporated	NO	
		00000	35-2657270				Solstice Administrators of Alabama, Inc.	AL	NIA	Solstice Administration Services, Inc Solstice Administration Services, Inc	Ownership	100.000	UnitedHealth Group Incorporated	NO	
		00000	32-0392448				Solstice Administrators of Arizona, Inc Solstice Administrators of Missouri, Inc	AZ	NIA	Solstice Administration Services, Inc	Ownership	100.000	UnitedHealth Group Incorporated UnitedHealth Group Incorporated	NO	
		00000	. 32-0392440				Solstice Administrators of North Carolina,	MU	NI A	Solstice Administration Services, Inc	owner strip	100.000	onitednearth Group Incorporated	INU	
		00000	30-0756426				Inc.	NC	NI A	Solstice Administration Services, Inc	Ownership	100.000	UnitedHealth Group Incorporated	NO	
		00000	90-0880348				Solstice Administrators of Texas, Inc.	TX	NIA	Solstice Administration Services, Inc.	Ownership	100.000	UnitedHealth Group Incorporated	NO	
		00000	26-4839323				Solstice Administrators, Inc.	CA	NIA	Solstice Administration Services, Inc.	Ownership.	100.000	UnitedHealth Group Incorporated	NO	1
		00000	20-4815388				Solstice Benefit Services, Inc.	FL	NIA	Specialty Benefits, LLC	Ownership	100.000	UnitedHealth Group Incorporated	NO	1
0707	UnitedHealth Group Incorporated	12341	14-1917982				Solstice Benefits, Inc.	FL	IA	Specialty Benefits, LLC	Ownership	100.000	UnitedHealth Group Incorporated	NO	
0707	UnitedHealth Group Incorporated	13971	27-1395245				Solstice Health Insurance Company	NY	IA	Specialty Benefits, LLC	Ownership	100.000	UnitedHealth Group Incorporated	NO	1
0707	UnitedHealth Group Incorporated	16610	30-1200533				Solstice Healthplans of Arizona, Inc.	AZ	IA	Solstice Administration Services, Inc.	Ownership	100.000	UnitedHealth Group Incorporated	NO	
0707	UnitedHealth Group Incorporated	17141	35-2709791	.			Solstice Healthplans of Colorado, Inc.	CO	IA	Solstice Administration Services, Inc	Ownership	100.000	UnitedHealth Group Incorporated	NO	<u> </u>
		00000	46-1042329				Solstice Healthplans of New Jersey, Inc	NJ	NI A	Solstice Benefits, Inc.	Ownership	100.000	UnitedHealth Group Incorporated	NO	
0707	UnitedHealth Group Incorporated	16878	30-1190514				Solstice Healthplans of Ohio, Inc.	H0	IA	Solstice Administration Services, Inc	Ownership	100.000	UnitedHealth Group Incorporated	NO	
0707	UnitedHealth Group Incorporated	16892	36-4935990				Solstice Healthplans of Texas, Inc.	TX	IA	Solstice Administration Services, Inc	Ownership	100.000	UnitedHealth Group Incorporated	NO	
0707	UnitedHealth Group Incorporated	00000	46-3786700				Solstice Healthplans, Inc.	FL	IA	Solstice Benefits, Inc.	Ownership	100.000	UnitedHealth Group Incorporated	NO	
0707	UnitedHealth Group Incorporated	16790	26-2699505				Solstice of Illinois, Inc.	IL	IA	Solstice Administration Services, Inc	Ownership	100.000	UnitedHealth Group Incorporated	NO	
		00000	32-0545152				Solstice of Minnesota, Inc.	MN	NI A	Solstice Administration Services, Inc	Ownership	100.000	UnitedHealth Group Incorporated	NO	
		00000	26-1891960				Solstice of New York, Inc.	NY	NIA	Solstice Administration Services, Inc	Ownership	100.000	UnitedHealth Group Incorporated	NO	
		00000	41-1593424				Solutran, LLC	DE	NI A	Optum Financial, Inc.	Ownership	100.000	UnitedHealth Group Incorporated	NO	
		00000	20-8433398				Somerset Outpatient Surgery, L.L.C.	NJ	NI A	SCA-Somerset, LLC	Ownership	59.888	UnitedHealth Group Incorporated	NO	
		00000	75-2723958				South Arlington Surgical Providers, LLC Southern California Medical Practice	TX	NI A	Surgical Care Affiliates, LLC	Influence	0.000	UnitedHealth Group Incorporated	NO	
		00000	30-0743767				Concepts, LLC	CA	NI A	Inc.	Ownership	100.000	UnitedHealth Group Incorporated	NO	4
		00000	88-0201420				Southwest Medical Associates. Inc.	NV	NIA	Sierra Health Services, Inc.	Ownership	100.000	UnitedHealth Group Incorporated	NO	
		00000	38-2609888				Southwest Michigan Health Network Inc.	MI	NIA	UnitedHealthcare, Inc.	Ownership	100.000	UnitedHealth Group Incorporated	NO	
		00000	36-4369359				Southwest Surgery Center, LLC	IL	NIA	SCA-Mokena, LLC	Ownership	44.319	UnitedHealth Group Incorporated	NO	2
		00000	41-2013700				Southwest Surgical Center, LLC	MN	NIA	WestHealth JV Holdings, LLC	Ownership.	51.000	UnitedHealth Group Incorporated	NO	1
		00000	75-2516426				Space Coast Surgical Center, Ltd.	FL	NIA	SCA-Merritt. LLC	Ownership	0.047	UnitedHealth Group Incorporated	NO	1
		00000	75-2516426				Space Coast Surgical Center, Ltd.	FL	NI A	SCA Rockledge JV, LLC	Ownership	52.191	UnitedHealth Group Incorporated	NO	
		00000	57-0953005				Spartanburg Surgery Center, LLC	SC	NI A	SCA-Spartanburg Holdings, LLC	Ownership	64.000	UnitedHealth Group Incorporated	NO	
		00000	55-0790742				Specialists in Urology Surgery Center, LLC	FL	NI A	SCA Specialists of Florida, LLC	Ownership	100.000	UnitedHealth Group Incorporated	NO	
		00000	25-1868213				Specialized Pharmaceuticals, Inc.	PA	NI A	QoL Acquisition Holdings Corp.	Ownership	100.000	UnitedHealth Group Incorporated	NO	
		00000	41-1921983				Specialty Benefits, LLC	DE	NI A	United HealthCare Services, Inc	Ownership	100.000	UnitedHealth Group Incorporated	NO	
		00000	20-1494993	-			Specialty Billing Solutions, LLC	CO	NI A	Pinnacle III, LLC	Ownership	100.000	UnitedHealth Group Incorporated	NO	
		00000	20-3412545				Specialty Surgical Center, LLC	NJ	NI A	SCA-Sparta, LLC	Ownership	56.290	UnitedHealth Group Incorporated	NO	
		00000	71-0886811				Spectera of New York, IPA, Inc.	NY	NI A	Spectera, Inc.	Ownership	100.000	UnitedHealth Group Incorporated	NO	{
		00000	52-1260282	-			Spectera, Inc.	MD	NI A	Specialty Benefits, LLC	Ownership	100.000	UnitedHealth Group Incorporated	NO	
		00000	20-4615218	-			Sports and Spinal Physical Therapy, Inc.	DC	NI A	Orthology Inc.	Ownership	100.000	UnitedHealth Group Incorporated	NO	t
		00000	82-3087236 23-2833266				Spring Behavioral Health of New Jersey, LLC _ Springfield Psychological, P.C	NJ PA	NIA NIA	Physician(s) Owned	Influence	0.000	UnitedHealth Group Incorporated	NO	1
		00000	62-1770924	-			SRPS. LLC	PA DE	NIA	Progressive Enterprises Holdings, Inc	Ownership	100.000	UnitedHealth Group Incorporated UnitedHealth Group Incorporated	NO	l
		00000	88-1908543				St. Cloud MSO, LLC	DE	NIA	SCA-St. Cloud Holdings, LLC	Ownership	100.000	UnitedHealth Group Incorporated	NO	
		00000					St. Cloud Outpatient Surgery, Ltd., a		NI A	SOA-St. Croud Hordings, LLC	owner sirrp	100.000	on teunearth Group incorporated	INU	
		00000	75-2201400				Minnesota Limited Partnership	MN	NIA	St. Cloud Surgical Center, LLC	Ownership	17.371	UnitedHealth Group Incorporated	NO	2
		00000	41-1348916				St. Cloud Surgical Center, LLC	DE	NIA	Surgery Center Holding, LLC	Ownership.	100.000	UnitedHealth Group Incorporated	NO	1
		00000	61-1748081				St. Louis Cardiovascular Institute, LLC	MO	NIA	SCA-St. Louis Holdings, LLC	Ownership	51.000	UnitedHealth Group Incorporated	NO	1
		00000	61-1754451				St. Louis Specialty Surgical Center, LLC	MO	NIA	SCA-St. Louis Holdings, LLC	Ownership	52.812	UnitedHealth Group Incorporated	NO	
		00000	85-2023852				Stonegate JV Partners, LLC	TX	NIA	SCA Stonegate Holdings, LLC	Ownership	39.216	UnitedHealth Group Incorporated	NO	2
		00000	20-1211544				Stonegate Surgery Center, L.P.	TX	NIA	Stonegate JV Partners, LLC	Ownership	51.000	UnitedHealth Group Incorporated	NO	
		00000	20-1211544	.			Stonegate Surgery Center, L.P.	TX	NI A	SCA Stonegate Holdings, LLC	Ownership	12.335	UnitedHealth Group Incorporated	NO	1
										SCA Specialty Holdings of Connecticut, LLC	·			1	
		00000	47-4990107				Summer Street ASC, LLC	CT	NI A		Ownership	49.000	UnitedHealth Group Incorporated	NO	2

				PA	KI 17	A - DE I AI	L OF INSURANC	, C [JOLL	ING COMPANT	3131EW				
1	2	3	4	5	6	7	8	9	10	11	12	13	14	15	16
											Type	lf		'	
											of Control	Control		'	
											(Ownership,	is		Is an	
						Name of Securities			Relation-		Board,	Owner-		SCA	
						Exchange		Domi-	ship		Management,	ship		Filing	
		NAIC				if Publicly Traded	Names of	ciliary	to		Attorney-in-Fact,	Provide		Re-	
Group		Company	ID	Federal		(U.S. or	Parent, Subsidiaries	Loca-	Reporting	Directly Controlled by	Influence,	Percen-	Ultimate Controlling	quired?	
Code	Group Name	Code	Number	RSSD	CIK	International)	Or Affiliates	tion	Entity	(Name of Entity/Person)	Other)	tage	Entity(ies)/Person(s)	(Yes/No)	*
Code	Gloup Name	00000	87-0625250	NOOD	Oil	international)	Sundance Behavioral Resources, LLC	UT	NIA	Refresh Mental Health, Inc.	Ownership	100.000	UnitedHealth Group Incorporated	(163/140)	
		00000	06-1082848				SunSurgery, LLC	DE	NIA	Surgical Care Affiliates, LLC	Ownership	100.000	UnitedHealth Group Incorporated	NO	
		00000	82-5164277				Surgery Center at Cherry Creek, LLC	CO	NIA	SCA-Denver Physicians Holdings, LLC	Ownership	100.000	UnitedHealth Group Incorporated	NO	
		00000	85-4085692				Surgery Center at Cottonwood, LLC	UT	NIA	SCA Cottonwood Holdings, LLC	Ownership	55.000	UnitedHealth Group Incorporated	NO	
		00000	85-4085559				Surgery Center at Grove Creek, LLC	UT	NI A	SCA Grove Creek Holdings, LLC	Ownership	51.000	UnitedHealth Group Incorporated	NO	
		00000	82-5207693				Surgery Center at Kissing Camels, LLC	CO	NI A	SCA-Kissing Camels Holdings, LLC	Ownership	72.722	UnitedHealth Group Incorporated	NO	
		00000	85-4070407				Surgery Center at South Ogden, LLC	UT	NI A	SCA South Ogden Holdings, LLC	Ownership	55.000	UnitedHealth Group Incorporated	NO	
		00000	81-3129674				Surgery Center at St. Vincent, LLC	OR	NI A	Providence & SCA On-Campus Holdings, LLC	Ownership	57.700	UnitedHealth Group Incorporated	NO	2
		00000	62-1739361				Surgery Center Holding, LLC	DE	NI A	Surgical Care Affiliates, LLC	Ownership	100.000	UnitedHealth Group Incorporated	NO	
		00000	62-1509341				Surgery Center of Boca Raton, Inc.	FL	NI A	Surgical Health, LLC	Ownership	100.000	UnitedHealth Group Incorporated	NO	
		00000	63-1214140				Surgery Center of Colorado Springs, LLC	DE	NIA	SC Affiliates, LLC	Ownership	100.000	UnitedHealth Group Incorporated	NO	
		00000	42-1166764				Surgery Center of Des Moines, LLC	DE	NIA	Surgery Center Holding, LLC	Ownership	100.000	UnitedHealth Group Incorporated	NO	
		00000	72-1349752 63-1212213				Surgery Center of Easton, LLC	DE	NIA NIA	SC Affiliates, LLCSC Affiliates, LLC	Ownership	100.000	UnitedHealth Group Incorporated UnitedHealth Group Incorporated	NO NO	
		00000	20-1733152					DE	NIA	SunSurgery, LLC	Ownership	6.644	UnitedHealth Group Incorporated	NO	· · · · · · · · · · · · · · · · · · ·
		00000	20-1733152				Surgery Center of Fairfield County, LLC Surgery Center of Fairfield County, LLC	DE	NIA	SCA-Connecticut Partners, LLC	Ownership	51.000	UnitedHealth Group Incorporated	NO	2
		00000	62-1179539				Surgery Center of Lexington, LLC	DE	NIA	SC Affiliates. LLC	Ownership	49.000	UnitedHealth Group Incorporated	NO	2
		00000	62-1179537				Surgery Center of Louisville, LLC	DE	NI A	SC Affiliates, LLC	Ownership	100.000	UnitedHealth Group Incorporated	NO	
		00000	63-1231944				Surgery Center of Maui, LLC	DE	NIA	SC Affiliates, LLC	Ownership	100.000	UnitedHealth Group Incorporated	NO	
		00000	83-2600045				Surgery Center of Mt. Scott, LLC	OR	NI A	Providence & SCA Off-Campus Holdings, LLC	Ownership	51.000	UnitedHealth Group Incorporated	NO	2
		00000	63-1194204				Surgery Center of Muskogee, LLC	DE	NI A	SC Affiliates, LLC	Ownership	100.000	UnitedHealth Group Incorporated	NO	
		00000	63-1212214				Surgery Center of Southern Pines, LLC	DE	NI A	Surgery Center Holding, LLC	Ownership	100.000	UnitedHealth Group Incorporated	NO	
		00000	82-3448050				Surgery Center of The Woodlands, LLC	TX	NI A	SCA-Woodlands Holdings, LLC	Ownership	54.790	UnitedHealth Group Incorporated	NO	
							Surgery Centers of Des Moines, Ltd., an Iowa								
		00000	36-3562598				Limited Partnership	IA	NI A	Surgery Center of Des Moines, LLC	Ownership	57.337	UnitedHealth Group Incorporated	NO	
		00000	68-0282268				Surgery Centers-West Holdings, LLC	DE	NI A	Surgical Care Affiliates, LLC	Ownership	100.000	UnitedHealth Group Incorporated	NO	
		00000	20-8922307				Surgical Care Affiliates, LLC	DE	NI A	SCAI Holdings, LLC	Ownership	100.000	UnitedHealth Group Incorporated	NO	
		00000	46-2971080				Surgical Care Partners of Melbourne, LLC	DE	NI A	SHC Melbourne, Inc.	Ownership	76.164	UnitedHealth Group Incorporated	NO	
		00000	75-1925497				Surgical Caregivers of Fort Worth, LLC	TX	NI A	Surgical Care Affiliates, LLC NSC Greensboro, LLC	Influence	0.000	UnitedHealth Group Incorporated	NO	
		00000	63-1251243				Surgical Center of Greensboro, LLC Surgical Center of South Jersey, Limited	NC	NIA	NSC Greensboro, LLC	Ownersnip	35.716	UnitedHealth Group Incorporated	NO	2
		00000	22-2709324				Partnership	NJ	NIA	SCA-South Jersey, LLC	Ownership	67.078	UnitedHealth Group Incorporated	NO	2
		00000	22-2103024				Surgical Center of South Jersey, Limited	110	NI //	JOA-Journ Jersey, LLO	Owner Sirrp	07.070	on teureatti dioup incorporateu		٠٠٠٠٠٠ ع
		00000	22-2709324				Partnership	NJ	NIA	SC Affiliates, LLC	Ownership	4.502	UnitedHealth Group Incorporated	NO	2
			63-1138507				Surgical Center of Tuscaloosa Holdings, LLC	AL	NI A	Surgical Care Affiliates, LLC	Ownership	100.000	UnitedHealth Group Incorporated	NO	
							5			Treasure Valley Hospital Limited	,				
		00000	88-2585662				Surgical Center of TVH, LLC	ID	NI A	Partnership	Ownership	100.000	UnitedHealth Group Incorporated	NO	
		00000	65-1321064				Surgical Eye Experts, LLC	MA	NI A	Reliant Medical Group, Inc.	Ownership	100.000	UnitedHealth Group Incorporated	NO	1
		00000	83-3113263				Surgical Health Of Orlando, LLC	FL	NIA	Surgical Health, LLC	Ownership	79.802	UnitedHealth Group Incorporated	NO	
		00000	58-1941168				Surgical Health, LLC	DE	NI A	Surgical Care Affiliates, LLC	Ownership	100.000	UnitedHealth Group Incorporated	NO	
		00000	27-0168681				Surgical Hospital Holdings of Oklahoma, LLC .	DE	NI A	SCA Surgery Holdings, LLC	Ownership	100.000	UnitedHealth Group Incorporated	NO	
		00000	84-4983977				Surgical Management Solutions, LLC	DE	NI A	SC Affiliates, LLC	Ownership	100.000	UnitedHealth Group Incorporated	NO	
		00000	22-2529259				Surgicare of Central Jersey, LLC	NJ	NIA	Virtua-SCA Holdings, LLC	Ownership	55.000	UnitedHealth Group Incorporated	NO	2
		00000	64-0629000				Surgicare of Jackson, LLC	DE	NI A	Surgery Center Holding, LLC	Ownership	100.000	UnitedHealth Group Incorporated	NO	
		00000	75-2162993				Surgicare of Jackson, Ltd., a Mississippi	MS	NIA	Curricons of Jackson 11.0	Ownership	40.000	I hai tankka lith Cuarra Januara	NO	
		00000	75-2162993 75-2287141				Limited Partnership Surgicare of Joliet, Inc.	IL	NIA NIA	Surgicare of Jackson, LLC Surgery Center Holding, LLC	Ownership	40.000	UnitedHealth Group Incorporated UnitedHealth Group Incorporated	NO	2
		00000	75-2501191				Surgicare of La Veta, Inc.	CA	NIA	Surgery Center Holding, LLC	Ownership	100.000	UnitedHealth Group Incorporated	NO	
		00000	10-2001181				Surgicare of La Veta, Inc.	UM	NI #	ourgery centers-west norunings, LLC	Owner SITP	100.000	on teurearth droup incorporated	INU	
		00000	75-2507129				Limited Partnership	CA	NIA	Beach Surgical Holdings III, LLC	Ownership	30.666	UnitedHealth Group Incorporated	NO	2
			41-1437636				Surgicare of Minneapolis, LLC	DE	NI A	Surgery Center Holding, LLC	Ownership	100.000	UnitedHealth Group Incorporated	NO	1
							Surgicare of Minneapolis, Ltd., a Minnesota			g,					
		00000	41-1624905				Limited Partnership	MN	NIA	Surgicare of Minneapolis, LLC	Ownership	20.654	UnitedHealth Group Incorporated	NO	2
			75-2459713	<u> </u>			Surgicare of Mobile, LLC	DE	NI A	Surgery Center Holding, LLC	Ownership		UnitedHealth Group Incorporated	NO	

				PA	KI 1	A - DE I AI	L OF INSURANC	ᅡ다	JOLL	ING CUMPAN I	3131EIVI				
1	2	3	4	5	6	7	8	9	10	11	12	13	14	15	16
	_	-				-	_				Type	If		'-	
											of Control	Control			
											(Ownership,	is		ls an	
						Name of Securities			Relation-		Board,	Owner-		SCA	
						Exchange		Domi-	ship		Management,	ship		Filing	
		NAIC					Names of								
		NAIC	I.D.			if Publicly Traded	Names of	ciliary	to	D: " O . " !!	Attorney-in-Fact,	Provide	1.111: 1. 0. 1. 11:	Re-	
Group		Company	, ID	Federal	0114	(U.S. or	Parent, Subsidiaries	Loca-	Reporting	Directly Controlled by	Influence,	Percen-	Ultimate Controlling	quired?	_
Code	Group Name	Code	Number	RSSD	CIK	International)	Or Affiliates	tion	Entity	(Name of Entity/Person)	Other)	tage	Entity(ies)/Person(s)	(Yes/No)	*
		00000	. 75-2459715				Surgicare of Mobile, Ltd.	AL	NI A	Surgicare of Mobile, LLC	Ownership	20.000	UnitedHealth Group Incorporated	NO	2
		00000	. 75-2448926				Surgicare of Oceanside, Inc.	CA	NI A	Surgery Center Holding, LLC	Ownership	100.000	UnitedHealth Group Incorporated	NO	
		00000	. 75-2184730				Surgicare of Owensboro, LLC	DE	NI A	Surgery Center Holding, LLC	Ownership	100.000	UnitedHealth Group Incorporated	NO	
		00000	. 75-2200171				Surgicare of Salem, LLC	DE	NI A	Surgery Center Holding, LLC	Ownership	100.000	UnitedHealth Group Incorporated	NO	
		00000	. 35-1975122				Surgicare, LLC	IN	NI A	SCA-Surgicare, LLC	Ownership	53.684	UnitedHealth Group Incorporated	NO	
		00000	. 95-3329855				Surgicenters of Southern California, Inc	CA	NI A	Surgery Center Holding, LLC	Ownership	100.000	UnitedHealth Group Incorporated	NO	
		00000	. 85-0571986				SVHS-SCA Florida JV, LLC	DE	NI A	SCA-Sacred Heart Holdings, LLC	Ownership	49.000	UnitedHealth Group Incorporated	NO	2
		00000	93-1172065				Talbank Madical Consum D.C.	CA	NIA	HealthCare Partners Affiliates Medical	0	100,000	Illa i A a di la a l'Alta Carana I dans a carana da d	NO.	
		00000					Talbert Medical Group, P.C.			Group	Ownership	100.000	UnitedHealth Group Incorporated	NO	
		00000	47-4751035 47-4850893				TeamMD Holdings, Inc.	DE	NI A NI A	AmeriChoice Corporation TeamMD Holdings, Inc.	Ownership	100.000	UnitedHealth Group Incorporated UnitedHealth Group Incorporated	NO NO	
	†	00000		1			TeamMD lowa, Inc	TX	NIA	TeamMD Holdings, Inc.					····
		00000	35–2584893 42–1446216				TeamMD Physicians of Texas, Inc.	IA	NIA NIA	Physician(s) Owned	OwnershipInfluence	0.000	UnitedHealth Group Incorporated UnitedHealth Group Incorporated	NO	1
	1	0000	42-1446216 82-1019055	1			TeamUP Insurance Services, Inc.	CA	NIA NIA	HealthMarkets Insurance Agency, Inc.	Ownership	100.000	UnitedHealth Group Incorporated UnitedHealth Group Incorporated	NO	
		00000	62-10 19055				Tecnología de Información en Salud S.A.	CHL	NIA	Clínica Santa María S.p.A.	Ownership	50.000		NO	
		00000					Tecnología de Información en Salud S.A	CHL	NIA	Clínica Dávila y Servicios Médicos S.p.A.	Ownership	50.000	UnitedHealth Group Incorporated UnitedHealth Group Incorporated	NO	
		00000					Texas Health Craig Ranch Surgery Center, LLC		NIA	Cilifica Davita y Servicios medicos S.p.A.	Owner Sirrp		oniteunearth Group incorporateu	INO	
		00000	38-3897811				Texas hearth Grang handh Surgery Center, LLC	TX	NI A	Surgical Care Affiliates, LLC	Influence	0.000	UnitedHealth Group Incorporated	NO	
		00000					Texas Health Flower Mound Orthopedic Surgery	۱۸	NI /	Surgical care Attituates, LLC	Titi tuelice		Jointeulearth Group Incorporated		
		00000	80-0866449				Center, LLC	TX	NIA	Surgical Care Affiliates, LLC	Influence	0.000	UnitedHealth Group Incorporated	NO	
		00000	60-0000449				Texas Health Orthopedic Surgery Center	۱۸	NI /	Surgical care Attituates, LLC	Titi tuelice		Jointeulearth Group Incorporated		
		00000	81-4977249				Alliance, LLC	TX	NI A	Surgical Care Affiliates, LLC	Influence	0.000	UnitedHealth Group Incorporated	NO	
		00000	82-2296081				Texas Health Surgery Center Alliance, LLC	TX	NIA	Surgical Care Affiliates, LLC	Influence	0.000	UnitedHealth Group Incorporated	NO	
		00000	82-1307876				Texas Health Surgery Center Bedford, LLC	TX	NIA	Surgical Care Affiliates, LLC	Influence	0.000	UnitedHealth Group Incorporated	NO	
		90000	02 1007070				Texas Health Surgery Center Chisholm Trail,	1/		durgical dare Allitrates, ELO	TITT TUCKEC		on tealearth areap meorporatea	140	
		00000	85-1225852				LLC	TX	NI A	Surgical Care Affiliates, LLC	Influence	0.000	UnitedHealth Group Incorporated	NO	
		00000	83-1085415				Texas Health Surgery Center Irving, LLC	TX	NIA	Surgical Care Affiliates, LLC	Influence.	0.000	UnitedHealth Group Incorporated	NO	
							Texas Health Surgery Center Las Colinas, LLC			54. g. 54. 54. 54. 54. 54. 54. 54. 54. 54. 54			l con tour out out out of the contract of the		
		00000	83-0781259					TX	NI A	Surgical Care Affiliates, LLC	Influence	0.000	UnitedHealth Group Incorporated	NO	
							Texas Health Surgery Center Preston Plaza,							1	
		00000	20-3991622				LLC	TX	NI A	Surgical Care Affiliates, LLC	Influence	0.000	UnitedHealth Group Incorporated	NO	
		00000	47-4425996				Texas Health Surgery Center Rockwall, LLC	TX	NI A	Surgical Care Affiliates, LLC	Influence	0.000	UnitedHealth Group Incorporated	NO	
							Texas Health Surgery Center Southwest Fort			,				1	
		00000	84-3814490				Worth, LLC	TX	NI A	Surgical Care Affiliates, LLC	Influence	0.000	UnitedHealth Group Incorporated	NO	JI
		00000	83-1464243				Texas Health Surgery Center Waxahachie, LLC .	TX	NI A	Surgical Care Affiliates, LLC	Influence	0.000	UnitedHealth Group Incorporated	NO	
				1			Texas Health Surgery Center Willow Park, LLC							'	
		00000	. 84-1953918	.				TX	NI A	Surgical Care Affiliates, LLC	Influence	0.000	UnitedHealth Group Incorporated	NO	
		00000	52-1468699	.			The Advisory Board Company	DE	NI A	OptumInsight, Inc.	Ownership	100.000	UnitedHealth Group Incorporated	NO	
				1			The Center for Cognitive and Behavioral						· ·	1	
		00000	31-1426870	.			Therapy of Greater Columbus, Inc.	0H	NI A	Refresh Mental Health, Inc.	Ownership	100.000	UnitedHealth Group Incorporated	NO	
				1			The Center for Eating Disorders Management,							'	
		00000	. 02-0487579	-			Inc	NH	NI A	Refresh Management, LLC	Ownership	100.000	UnitedHealth Group Incorporated	NO	
0707	_UnitedHealth Group Incorporated	61832	. 52-0676509				The Chesapeake Life Insurance Company	0K	IA	HealthMarkets Group, Inc.	Ownership	100.000	UnitedHealth Group Incorporated	NO	
		00000	91-0214500	-			The Everett Clinic, PLLC	WA	NI A	Everett Physicians, Inc. P.S.	Ownership	100.000	UnitedHealth Group Incorporated	NO	1
		00000	. 91–1882555				The Evergreen Clinic, PLLC	WA	NI A	Physician(s) Owned	Influence	0.000	UnitedHealth Group Incorporated	NO	1
1				I			The Eye Surgery Center of the Carolinas, L.P.				L			l '	
		00000	. 20-5562797					NC	NI A	Surgery Center of Southern Pines, LLC	Ownership	20.000	UnitedHealth Group Incorporated	NO	2
		00000	. 56-1970224	-			The Lewin Group, Inc.	NC	NI A	Optum Public Sector Solutions, Inc	Ownership	100.000	UnitedHealth Group Incorporated	NO	
				1			The Outpatient Surgery Center of Hilton Head,				l	05	l	l '	١.,
		00000	. 61-1409045	-			LLC	SC	NI A	SCA-Hilton Head, LLC	Ownership	20.000	UnitedHealth Group Incorporated	NO	2
		00000	. 83-1192367	-			The Polyclinic MSO, LLC	DE	NI A	Collaborative Care Holdings, LLC	Ownership	80.100	UnitedHealth Group Incorporated	NO	
		00000	. 91-0369070	-			The Polyclinic, PLLC	WA	NI A	Polyclinic Holdings, P.C.	Ownership	100.000	UnitedHealth Group Incorporated	NO	
		00000	00 0057040	1			The Potter's House Family & Children	0.4	ALL A	Discosio i car (a) O mod	lafl	0.000	Ille de all les late Constant	N/O	
		00000	. 20-8357849				Treatment Center, LLC	GA	NI A	Physician(s) Owned	Influence	0.000	UnitedHealth Group Incorporated	NO	1

16.33

SCHEDULE Y

							L OF INSURANC	/L I	IOLD	ING COMI ANT	SISILIVI				
1	2	3	4	5	6	7	8	9	10	11	12	13	14	15	16
											Type	If			
											of Control	Control			
											(Ownership,	is		ls an	
						Name of Committee			D-1-4:						
						Name of Securities			Relation-		Board,	Owner-		SCA	
						Exchange		Domi-	ship		Management,	ship		Filing	
		NAIC				if Publicly Traded	Names of	ciliary	to		Attorney-in-Fact,	Provide		Re-	
Group		Company	ID	Federal		(U.Ś. or	Parent, Subsidiaries	Loca-	Reporting	Directly Controlled by	Influence,	Percen-	Ultimate Controlling	quired?	
Code	Group Name	Code	Number	RSSD	CIK	International)	Or Affiliates	tion	Entity	(Name of Entity/Person)	Other)	tage	Entity(ies)/Person(s)	(Yes/No)	*
	•	00000	72-1349755			,	The Surgery Center of Easton, L.P.	TN	NIA	Surgery Center of Easton, LLC	Ownership	49.000	UnitedHealth Group Incorporated	NO	2
		00000	06-1552689				The Surgical Center of Connecticut, LLC	CT	NIA	SCA-Main Street, LLC	Ownership	74.561	UnitedHealth Group Incorporated	NO	2
							The Surgical Center of the Treasure Coast,								
		00000	37-1446353				L.L.C.	FL	NIA	SCA-St. Lucie, LLC	Ownership	51.000	UnitedHealth Group Incorporated	NO	
		00000	46-5461304				The Tabor Therapy Group, Inc.	IL	NIA	Physician(s) Owned	Influence	0.000	UnitedHealth Group Incorporated	NO	1
		00000	26-1579919				Thomas Johnson Surgery Center, LLC	MD	NI A	SCA-Frederick, LLC	Ownership	60.000	UnitedHealth Group Incorporated	NO	
			25-1825549				Three Rivers Holdings, Inc.	DE	NIA	AmeriChoice Corporation	Ownership	100.000	UnitedHealth Group Incorporated	NO	
			63-1194203				Three Rivers Surgical Care, L.P.		NIA	Surgery Center of Muskogee, LLC	Ownership.	14.904	UnitedHealth Group Incorporated	NO	
			63-1194203				Three Rivers Surgical Care, L.P.	TN	NIA	Muskogee Surgical Investors, LLC	Ownership	85.096	UnitedHealth Group Incorporated	NO	
			59-3143128				Tmesys, LLC	FL	NIA	PMSI Holdings, LLC	Ownership	100.000	UnitedHealth Group Incorporated	NO	1
										Esho — Empresa de Serviços Hospitalares					
		00000	98-1287904				Topimagem Diagnóstico por Imagem Ltda	BRA	NIA	S A	Ownership	100.000	UnitedHealth Group Incorporated	NO	
		00000	83-1528858				Trails Edge Surgery Center, LLC	FL	NIA	SC Affiliates. LLC	Ownership	11.670	UnitedHealth Group Incorporated	NO	
		00000	83-1528858				Trails Edge Surgery Center, LLC	FL	NIA	SCA-Bonita Springs, LLC	Ownership	51.000	UnitedHealth Group Incorporated	NO	
		00000	84-2324145				Transformer DE I, LLC	DE	NIA	Collaborative Care Holdings, LLC	Ownership	100.000	UnitedHealth Group Incorporated	NO	
		00000	84-2323758				Transformer DE 11, LLC	DE	NIA	Collaborative Care Holdings, LLC	Ownership	100.000	UnitedHealth Group Incorporated	NO	
		00000	87-4490776				Transformer TX Holdings, LLC	TX	NIA	Transformer DE I, LLC	Ownership	22.424		NO	
		00000	87-4490776				Transformer TX Holdings, LLC	TX	NIA	Transformer DE II, LLC	Owner Ship	22.424	UnitedHealth Group Incorporated UnitedHealth Group Incorporated	NO	
		00000	87-4490776				Transformer TX Holdings, LLC	TX	NIA	Collaborative Care Holdings, LLC	Owner Ship	55.152	UnitedHealth Group Incorporated	NO	
		00000	46-5482620					TX	NIA		Owner Ship	49.000		NO	·····
							Trauma Surgery Affiliates, LLC	MD		National Surgery Centers, LLC FrontierMEDEX. Inc.			UnitedHealth Group Incorporated	NO	2
		00000	52-1431155				Travel Express Incorporated	MD	NI A		Ownership	100.000	UnitedHealth Group Incorporated	NO	
								DE		Treasure Valley Hospital Limited		400 000			
		00000	46-2613170				Treasure Valley Emerald Properties, LLC	UE	NI A	Partnership	Ownership	100.000	UnitedHealth Group Incorporated	NO	2
			00 0500105				Treasure Valley Hospital Limited Partnership					27.005			
		00000	33-0592165				T: 0 1 0 1 110	ID	NI A	Surgical Health, LLC	Ownership	37.295	UnitedHealth Group Incorporated	NO	2
			20-2386707				Tri-County Surgery Center, LLC	PA	NI A	Virtua-SCA Holdings II, LLC	Ownership	55.000	UnitedHealth Group Incorporated	NO	2
			26-2552129				Triangle Counseling Agency, Inc.	NC	NIA	Physician(s) Owned	Influence	0.000	.UnitedHealth Group Incorporated	NO	1
0707	UnitedHealth Group Incorporated	15737	47-3788473				Tufts Health Freedom Insurance Company	NH	IA	Tufts Health Freedom Plans, Inc.	Ownership	100.000	UnitedHealth Group Incorporated	NO	
		00000	30-0858646				Tufts Health Freedom Plans, Inc	DE	NI A	United HealthCare Services, Inc.	Ownership	100.000	UnitedHealth Group Incorporated	NO	
										Surgical Center of Tuscaloosa Holdings, LLC					_
		00000	63-0974161				Tuscaloosa Surgical Center, L.P.	AL	NIA		Ownership	30.000	UnitedHealth Group Incorporated	NO	2
		00000	94-3077084				U.S. Behavioral Health Plan, California	CA	IA	United Behavioral Health	Ownership	100.000	UnitedHealth Group Incorporated	NO	
										UnitedHealth Group International Finance					
		00000	98-1388279				UHC Finance (Ireland) Limited	IRL	NIA	(Ireland) Unlimited Company	Ownership	100.000	UnitedHealth Group Incorporated	NO	
			41-1913059				UHC International Services, Inc.	DE	NI A	UnitedHealth Group Incorporated	Ownership	100.000	. UnitedHealth Group Incorporated	NO	
		00000	95-2931460				UHC of California	CA	IA	United HealthCare Services, Inc.	Ownership	100.000	UnitedHealth Group Incorporated	NO	
		1								UnitedHealthcare Global Medical (UK)					
		00000	98-1103713				UHCG — FZE	ARE	NI A	Limited	Ownership	100.000	UnitedHealth Group Incorporated	NO	
		00000	98-1372063				UHCG Holdings (Ireland) Limited	IRL	NI A	United HealthCare Services, Inc	Ownership	100.000	UnitedHealth Group Incorporated	NO	
			98-1372064				UHCG Services (Ireland) Limited	IRL	NI A	UHCG Holdings (Ireland) Limited	Ownership	100.000	UnitedHealth Group Incorporated	NO	
			98-0559902				UHG Holdings UK IV Limited	GBR	NI A	Bordeaux UK Holdings Limited	Ownership	100.000	UnitedHealth Group Incorporated	NO	
		00000	98-1249178				UHG Holdings UK V Limited	GBR	NI A	UHG Holdings UK IV Limited	Ownership	100.000	UnitedHealth Group Incorporated	NO	
		I		l	I					UnitedHealthcare International VII S.à r.I.	ĺ				1
		00000	98-1390073				UHG Holdings UK VI Limited	GBR	NI A		Ownership	100.000	UnitedHealth Group Incorporated	NO	
			41-1921008				UHIC Holdings, Inc.	DE	NI A	United HealthCare Services, Inc	Ownership	100.000	UnitedHealth Group Incorporated	NO	
		00000	39-1995276				UMR, Inc	DE	NI A	United HealthCare Services, Inc	Ownership	100.000	UnitedHealth Group Incorporated	NO	
		00000	98-1444648				Unidad Médica Diagnóstico S.A.	COL	NIA	Colmedica Medicina Prepagada S.A	Ownership	92.380	UnitedHealth Group Incorporated	NO	
			98-1444648				Unidad Médica Diagnóstico S.A.	DOL	NI A	Banmédica Internacional SpA	Ownership	7.620	UnitedHealth Group Incorporated	NO	
0707	UnitedHealth Group Incorporated	91529	52-1996029				Unimerica Insurance Company	WI	IA	OptumHealth Holdings, LLC	Ownership	100.000	UnitedHealth Group Incorporated	NO	
		1					Unimerica Life Insurance Company of New York								
_0707	UnitedHealth Group Incorporated	11596	01-0637149					NY	IA	UnitedHealthcare Insurance Company	Ownership	100.000	UnitedHealth Group Incorporated	NO	
		00000	20-5917714				Unison Health Plan of Delaware, Inc	DE	IA	Three Rivers Holdings, Inc.	Ownership	100.000	UnitedHealth Group Incorporated	NO	l
		00000	94-2649097	l	l		United Behavioral Health	CA	NI A	OptumHealth Holdings, LLC	Ownership	100.000	UnitedHealth Group Incorporated	NO	1

				FA		A - DE I AI	L OF INSURANC	/C [JOLL	TING COMPAINT	SISIEIVI				
1	2	3	4	5	6	7	8	9	10	11	12	13	14	15	16
											Type	If			
											of Control	Control			
											(Ownership,	is		Is an	
						Name of Committee			Dalation						
						Name of Securities			Relation-		Board,	Owner-		SCA	
						Exchange		Domi-	ship		Management,	ship		Filing	
		NAIC				if Publicly Traded	Names of	ciliary	to		Attorney-in-Fact,	Provide		Re-	
Group		Company	ID	Federal		(U.S. or	Parent, Subsidiaries	Loca-	Reporting	Directly Controlled by	Influence,	Percen-	Ultimate Controlling	quired?	
Code	Group Name	Code	Number	RSSD	CIK	International)	Or Affiliates	tion	Entity	(Name of Entity/Person)	Other)	tage	Entity(ies)/Person(s)	(Yes/No)	*
	•					,	United Behavioral Health of New York, I.P.A.,			,	<u> </u>	Ŭ			
		00000	41-1868911				Inc	NY	NI A	United Behavioral Health	Ownership	100.000	UnitedHealth Group Incorporated	NO	
		00000	75-2583080				United Group Reinsurance, Inc.	TCA	NI A	HealthMarkets, LLC	Ownership	100.000	UnitedHealth Group Incorporated	NO	
		00000	41-1289245	. 3410132			United HealthCare Services, Inc.	MN	UDP	UnitedHealth Group Incorporated	Ownership	100.000	UnitedHealth Group Incorporated	NO	
							United Resource Networks IPA of New York,								
		00000	30-0318238				Inc	NY	NI A	OptumHealth Care Solutions, LLC	Ownership.	100.000	UnitedHealth Group Incorporated	NO	
		00000	01-0538317				UnitedHealth Advisors, LLC	ME	NIA	United HealthCare Services, Inc.	Ownership	100,000	UnitedHealth Group Incorporated	NO	
		00000	41-1321939	4665014	0000731766	New York Stock Exchange	UnitedHealth Group Incorporated	DE	UIP	Self	Ownership.	100.000	UnitedHealth Group Incorporated	NO	
							UnitedHealth Group International Finance				1				
		00000	98-1422474	.l			(Ireland) Unlimited Company	IRL	NI A	UnitedHealthcare Europe S.á r.l.	Ownership	100.000	UnitedHealth Group Incorporated	NO	J
		00000	46-3311984				UnitedHealth Group Ventures, LLC	DE	NIA	UnitedHealth Group Incorporated	Ownership	100.000	UnitedHealth Group Incorporated	NO	
		00000	41-1917398]			UnitedHealth International, Inc.	DE	NI A	UnitedHealth Group Incorporated	Ownership.	100.000	UnitedHealth Group Incorporated	NO.]
							UnitedHealth Military & Veterans Services,			and the discount of superinterint			on tourself aroup more portation		
		00000	26-2574977				LLC	DE	NIA	United HealthCare Services, Inc	Ownership	100.000	UnitedHealth Group Incorporated	NO	
0707	UnitedHealth Group Incorporated	95174	33-0115163				UnitedHealthcare Benefits of Texas, Inc.	TX	IΔ	United HealthCare Services, Inc.	Ownership	100.000	UnitedHealth Group Incorporated	NO	
	offication the droup moorporated		00 0110100				UnitedHealthcare Benefits Plan of California	17		Sintou hour moure our viole, me.	owner on p	100.000	on tours of the port tour		
		00000	47-3221444				on tourburthour or bonorities i fair or our formu	CA	14	United HealthCare Services, Inc	Ownership	100.000	UnitedHealth Group Incorporated	NO	
			OLL IIII				UnitedHealthcare Community Plan of			Sintou hour moure our viole, me.	owner on p		on tours of the port tour		
		00000	46-4348775				California, Inc.	CA	14	United HealthCare Services, Inc.	Ownership	100.000	UnitedHealth Group Incorporated	NO	
			10 1010110				UnitedHealthcare Community Plan of Georgia,			Sintou hour moure our viole, me.	owner on p		on tours of the port tour		
0707	UnitedHealth Group Incorporated	13168	26-2688274				Inc	GA	14	AmeriChoice Corporation	Ownership	100.000	UnitedHealth Group Incorporated	NO	
	offication the droup moorporated						UnitedHealthcare Community Plan of Ohio, Inc.			Time renered corporation	owner on p		on tours of the or port tou		
0707	UnitedHealth Group Incorporated	12323	56-2451429				on tourout thours community i full of onto, inc.	0H	14	Three Rivers Holdings, Inc.	Ownership	100.000	UnitedHealth Group Incorporated	NO	
1010	on tealearth aroup meorporatea	12020	. 30 243 1423				UnitedHealthcare Community Plan of Texas,	01 L		inite invers heranigs, inc.	owner strip		on tearea the area meet per ateu		
0707	UnitedHealth Group Incorporated	11141	91-2008361				I I C	TX	14	Ovations, Inc	Ownership	100.000	UnitedHealth Group Incorporated	NO	
	UnitedHealth Group Incorporated	95467	38-3204052				UnitedHealthcare Community Plan, Inc.	MI	IA	AmeriChoice Corporation	Ownership.	100.000	UnitedHealth Group Incorporated	NO	
	offication the droup moorporated	90101	00 0201002				UnitedHealthcare Consulting & Assistance			Tamer rener de des per action	owner on p		on tours of the or port tou		
		00000	98-1200034				Service (Beijing) Co., Ltd.	CHN	NIA	UnitedHealthcare International I B.V	Ownership	100.000	UnitedHealth Group Incorporated	NO	
		00000	98-1199879				UnitedHealthcare Europe S.á r.l.	LUX	NI A	Bordeaux UK Holdings II Limited	Ownership	100.000	UnitedHealth Group Incorporated	NO	
			00 1100010				UnitedHealthcare Global Medical (UK) Limited			Dordoudk Gr Hordrigo 11 Elimitod	owner on p		on tours of the or port tou		
		00000	98-1029201				officultural curvatural would will control curvatural	GBR	NI A	UnitedHealthcare International B.V.	Ownership	100.000	UnitedHealth Group Incorporated	NO	
0707	UnitedHealth Group Incorporated		36-2739571				UnitedHealthcare Insurance Company	CT	IΑ	UHIC Holdings, Inc.	Ownership	100.000	UnitedHealth Group Incorporated	NO.	
	on tourour th droup moorporated		00 2700077				UnitedHealthcare Insurance Company of America	01		Giro norumgo, mo.	owner on p		on tours of the or portion		
0707	UnitedHealth Group Incorporated	84549	38-2044243				on tourout thours mountaine company of America	IL	14	United HealthCare Services, Inc.	Ownership	100.000	UnitedHealth Group Incorporated	NO	
			===	1			UnitedHealthcare Insurance Company of						The same of the same state of the same of		1
0707	UnitedHealth Group Incorporated	60318	36-3800349	1			Illinois	IL	IA	UnitedHealthcare Insurance Company	Ownership	_100.000	UnitedHealth Group Incorporated	NO	
				1			UnitedHealthcare Insurance Company of New								1
0707	UnitedHealth Group Incorporated	60093	11-3283886	I			York	NY	IΔ	UnitedHealthcare Insurance Company	Ownership	100.000	UnitedHealth Group Incorporated	NO	
101			0200000 11	1			UnitedHealthcare Insurance Company of the		17			150.000	Jan tourour til droup illourporatou		1
0707	UnitedHealth Group Incorporated	12231	20-1902768	I			River Vallev	IL	IΔ	UnitedHealthcare, Inc.	Ownership	100.000	UnitedHealth Group Incorporated	NO	
101	om toursalth aroup moorporated		. 20 1002700				UnitedHealthcare Insurance Designated		I/	Vill tourious thours, This.	V		on tourcartif droup moorporated		1
		00000	98-1372065	I			Activity Company	IRL	NIA	UHCG Holdings (Ireland) Limited	Ownership	100.000	UnitedHealth Group Incorporated	NO	
		00000	86-0618309				UnitedHealthcare Integrated Services, Inc	AZ	IA	Ovations. Inc.	Ownership	100.000	UnitedHealth Group Incorporated	NO	
		00000	41-1988797			***************************************	UnitedHealthcare Integrated Services, Inc	DE	NIA	UnitedHealth Group Incorporated	Ownership	100.000		NO	
		00000	98-1100512				UnitedHealthcare International I B.V.	NLD	NIA	FrontierMEDEX US, Inc.	Ownership	100.000	UnitedHealth Group Incorporated	NO	1
		00000	98-1079459			***************************************	UnitedHealthcare International II S.á r.l	LUX	NIA	Bordeaux UK Holdings I Limited	Ownership	100.000		NO	
		00000	98-1340853				UnitedHealthcare International III B.V.	NLD	NIA	UnitedHealthcare Europe S.á r.l.	Ownership.	100.000	UnitedHealth Group Incorporated	NO	1
		00000	98-1077436				UnitedHealthcare International III S.á r.l.	LUX	NIA	Optum Services (Ireland) Limited	Ownership	100.000		NO	
			00 1077-00				om tourour thour of mitorinational fill o.a f.f.			UnitedHealthcare International VIII S.à	отпот отгр		on tourcartif droup moorporated		
		00000	98-1080926	1			UnitedHealthcare International IV S.á r.l	LUX	NIA	r l	Ownership	100.000	UnitedHealth Group Incorporated	NO	
		00000	98-1372060				UnitedHealthcare International VII S.à r.I.	LUX	NIA	UHC Finance (Ireland) Limited	Ownership.	100.000	UnitedHealth Group Incorporated	NO	
		00000	00 1012000				UnitedHealthcare International VIII S.à r.l.			Silo i manoo (morana) Liiii tea	- Omior on p		on tourcartin droup intorporated		
		00000	98-1372062	I			om tourisattiivate miterilattivilat viit 3.8 f.l.	LUX	NIA	UnitedHealthcare International X S.à r.l.	Ownership	100.000	UnitedHealth Group Incorporated	NO	
			2007 101 2002					LUA		om tourourthoute miternational A 3.4 L.L.	Omitor offip		om tour bartin urbup moorporateu		

				PA	KI 17	4 - DE I AI	L OF INSURANC	, C T	JOLD	ING COMPANT	3131EW				
1	2	3	4	5	6	7	8	9	10	11	12	13	14	15	16
	_			-		•					Type	lf			
											of Control	Control			
											(Ownership,	is		Is an	
						Name of Securities			Relation-		Board,	Owner-		SCA	
						Exchange		Domi-	ship		Management,	ship		Filing	
		NAIC					Names of								
Craun		NAIC	ID	Fadaral		if Publicly Traded	Names of	ciliary	to	Directly Controlled by	Attorney-in-Fact,	Provide Percen-	Liltimata Cantrallina	Re-	
Group	Ones Maria	Company		Federal RSSD	Olle	(U.S. or International)	Parent, Subsidiaries Or Affiliates	Loca-	Reporting	Directly Controlled by	Influence, Other)		Ultimate Controlling	quired?	
Code	Group Name	Code	Number	RSSD	CIK	international)	Or Amiliates	tion	Entity	(Name of Entity/Person)	Otner)	tage	Entity(ies)/Person(s)	(Yes/No)	4——
		00000	98-1443728				Heidelle Herre Letenedical V O 3 a. I	LUX	NIA	UnitedHealthcare International III S.á r.I.	0	100.000	Haidadha Idh Oann Iarra andad	NO	
0707	Illa i tadilaa I th. Cuarra Inaanaanatad	97179	86-0207231				UnitedHealthcare International X S.à r.l		NI A	Golden Rule Financial Corporation	Ownership	100.000	UnitedHealth Group Incorporated	NO	
0707	UnitedHealth Group Incorporated UnitedHealth Group Incorporated	95784	63-0899562				UnitedHealthcare Life Insurance Company UnitedHealthcare of Alabama. Inc	WI	IA	UnitedHealthcare. Inc.	Ownership	100.000	UnitedHealth Group Incorporated UnitedHealth Group Incorporated	NO	
0707	UnitedHealth Group Incorporated	96016	86-0507074				UnitedHealthcare of Arizona, Inc.	AL	ΙΔ	UnitedHealthcare, Inc.	Owner Strip	100.000	UnitedHealth Group Incorporated	NO	
0707	UnitedHealth Group Incorporated	95446	63-1036819				UnitedHealthcare of Arkansas, Inc.	AR	ΙΔ	UnitedHealthcare, Inc.	Ownership	100.000	UnitedHealth Group Incorporated	NO	
0707	UnitedHealth Group Incorporated	95090	84-1004639				UnitedHealthcare of Colorado, Inc.	CO	IA	UnitedHealthcare, Inc.	Ownership	100.000	UnitedHealth Group Incorporated	NO	
0707	UnitedHealth Group Incorporated	95264	59-1293865				UnitedHealthcare of Florida, Inc.	FL	IA	UnitedHealthcare, Inc.	Ownership.	100.000	UnitedHealth Group Incorporated	NO	1
0707	UnitedHealth Group Incorporated	95850	58-1653544				UnitedHealthcare of Georgia, Inc.	GA	IA	UnitedHealthcare, Inc.	Ownership	100.000	UnitedHealth Group Incorporated	NO	
0707	UnitedHealth Group Incorporated	95776	36-3280214				UnitedHealthcare of Illinois, Inc.	IL	IA	UnitedHealthcare, Inc.	Ownership	100.000	UnitedHealth Group Incorporated	NO	
0707	UnitedHealth Group Incorporated	96644	62-1240316				UnitedHealthcare of Kentucky, Ltd	KY	IA	United HealthCare Services, Inc	Ownership	94.172	UnitedHealth Group Incorporated	NO	
0707	UnitedHealth Group Incorporated	96644	62-1240316				UnitedHealthcare of Kentucky, Ltd	KY	IA	UnitedHealthcare, Inc.	Ownership	5.828	UnitedHealth Group Incorporated	NO	
0707	UnitedHealth Group Incorporated	95833	72-1074008				UnitedHealthcare of Louisiana, Inc	LA	IA	UnitedHealthcare, Inc.	Ownership	100.000	UnitedHealth Group Incorporated	NO	ļ
0707	UnitedHealth Group Incorporated	95716	63-1036817				UnitedHealthcare of Mississippi, Inc	MS	IA	UnitedHealthcare, Inc.	Ownership	100.000	. UnitedHealth Group Incorporated	NO	
0707	UnitedHealth Group Incorporated	95149	05-0413469				UnitedHealthcare of New England, Inc	RI	RE	United HealthCare Services, Inc	Ownership	100.000	UnitedHealth Group Incorporated	NO	
0707	UnitedHealth Group Incorporated	13214	26-2697886				UnitedHealthcare of New Mexico, Inc	NM	IA	UnitedHealthcare Insurance Company	Ownership	100.000	UnitedHealth Group Incorporated	NO	
0707	UnitedHealth Group Incorporated	95085	06-1172891				UnitedHealthcare of New York, Inc.	NY		AmeriChoice Corporation	Ownership	100.000	UnitedHealth Group Incorporated	NO	
0707	UnitedHealth Group Incorporated	95103	56-1461010				UnitedHealthcare of North Carolina, Inc.	NC	IA	UnitedHealthcare, Inc.	Ownership	100.000	UnitedHealth Group Incorporated	NO	
0707	UnitedHealth Group Incorporated	96903	31-1142815				UnitedHealthcare of Ohio, Inc UnitedHealthcare of Oklahoma, Inc	0H	IA IA	United HealthCare Services, Inc.	Ownership	100.000	UnitedHealth Group Incorporated	NO NO	
0707	UnitedHealth Group Incorporated UnitedHealth Group Incorporated	95893	93-0938819				UnitedHealthcare of Oregon, Inc.	0R		United HealthCare Services, Inc United HealthCare Services, Inc	Ownership	100.000	UnitedHealth Group Incorporated UnitedHealth Group Incorporated	NO	
0707	UnitedHealth Group Incorporated	95220	25-1756858				UnitedHealthcare of Pennsylvania, Inc.	PA	IA	Three Rivers Holdings, Inc.	Ownership	100.000	UnitedHealth Group Incorporated	NO	
0707	UnitedHealth Group Incorporated	16740	35-2674992				UnitedHealthcare of South Carolina, Inc.	SC	ΙΔ	UnitedHealthcare, Inc.	Ownership	100.000	UnitedHealth Group Incorporated	NO	
0707	UnitedHealth Group Incorporated	95765	95-3939697				UnitedHealthcare of Texas. Inc.	TX	IA	UnitedHealthcare, Inc.	Ownership	100.000	UnitedHealth Group Incorporated	NO	
0707	UnitedHealth Group Incorporated	95025	52-1130183				UnitedHealthcare of the Mid-Atlantic, Inc	MD	IA	UnitedHealthcare, Inc.	Ownership.	100.000	UnitedHealth Group Incorporated	NO	
0707	UnitedHealth Group Incorporated	95591	47-0676824				UnitedHealthcare of the Midlands, Inc.	NE.	IA	UnitedHealthcare, Inc.	Ownership	100.000	UnitedHealth Group Incorporated	NO.	
0707	UnitedHealth Group Incorporated	96385	43-1361841				UnitedHealthcare of the Midwest, Inc.	MO	IA	UnitedHealthcare, Inc.	Ownership	100.000	UnitedHealth Group Incorporated	NO	
0707	UnitedHealth Group Incorporated	95685	86-0875231				UnitedHealthcare of the Rockies, Inc	UT	IA	United HealthCare Services, Inc	Ownership	100.000	UnitedHealth Group Incorporated	NO	
0707	UnitedHealth Group Incorporated	95501	41-1488563				UnitedHealthcare of Utah, Inc	UT	IA	UnitedHealthcare, Inc.	Ownership	100.000	UnitedHealth Group Incorporated	NO	
9707	UnitedHealth Group Incorporated	48038	91-1312551				UnitedHealthcare of Washington, Inc.	WA	IA	United HealthCare Services, Inc.	Ownership	100.000	UnitedHealth Group Incorporated	NO	
0707	UnitedHealth Group Incorporated	95710	39-1555888				UnitedHealthcare of Wisconsin, Inc	WI	IA	UnitedHealthcare, Inc.	Ownership	100.000	UnitedHealth Group Incorporated	NO	
							UnitedHealthcare Plan of the River Valley,						l		
0707	UnitedHealth Group Incorporated	95378	. 36-3379945				Inc.	IL	IA	UnitedHealthcare, Inc.	Ownership	100.000	UnitedHealth Group Incorporated	NO	
		00000	47-0854646				UnitedHealthcare Service LLC	DE	NIA NIA	UnitedHealthcare Insurance Company	Ownership	100.000	UnitedHealth Group Incorporated	NO	
		00000	01-0518346 41-1922511				UnitedHealthcare Specialty Benefits, LLC UnitedHealthcare, Inc.	DE	NIA	Specialty Benefits, LLC	Ownership	100.000	UnitedHealth Group Incorporated	NO	
		00000	27-0815205				Unity Health Network, LLC	DE	NIA	Collaborative Care Holdings, LLC	Ownership	80.100	UnitedHealth Group Incorporated UnitedHealth Group Incorporated	NO	
		00000	83-4657754				Upland Holdings, LLC	CA	NIA	NSC Upland, LLC	Ownership	58.991	UnitedHealth Group Incorporated	NO	
		00000	33-0812827				Upland Outpatient Surgical Center, L.P.	CA	NIA	Upland Holdings, LLC	Ownership	51.000	UnitedHealth Group Incorporated	NO	
		00000	88-1704103				Urgent Care Holding Company, Inc.	DE	NIA	Optum Clinics Intermediate Holdings, Inc	Ownership	100.000	UnitedHealth Group Incorporated	NO	
		00000	26-0382877				Urgent Care Holdings, LLC	DE	NI A	Urgent Care Holding Company, Inc.	Ownership.	100.000	UnitedHealth Group Incorporated	NO	
		00000	26-3667220				Urgent Care MSO, LLC	DE	NI A	Urgent Care Holdings, LLC	Ownership	100.000	UnitedHealth Group Incorporated	NO	
		00000	75-2613230				Urology Associates of North Texas, P.L.L.C.	TX	NI A	USMD Affiliated Services	Ownership	100.000	UnitedHealth Group Incorporated	NO	
		00000	20-3887008				USHEALTH Academy, Inc.	TX	NI A	USHEALTH Group, Inc.	Ownership	100.000	UnitedHealth Group Incorporated	NO	ļ
		00000	26-4163593				USHEALTH Administrators, LLC	DE	NI A	USHEALTH Group, Inc.	Ownership	100.000	UnitedHealth Group Incorporated	NO	
		00000	26-3887598				USHEALTH Advisors, LLC	TX	NI A	USHEALTH Career Agency, Inc.	Ownership	100.000	UnitedHealth Group Incorporated	NO	ļ
		00000	75–2192748				USHEALTH Career Agency, Inc.	DE	NI A	USHEALTH Group, Inc.	Ownership	100.000	UnitedHealth Group Incorporated	NO	
		00000	. 75-2225185				USHEALTH Funding, Inc.	DE	NI A	USHEALTH Group, Inc.	Ownership	100.000	UnitedHealth Group Incorporated	NO	
		00000	73-1165000				USHEALTH Group, Inc.	DE		Golden Rule Financial Corporation	Ownership	100.000	UnitedHealth Group Incorporated	NO	
		00000	20-8048861				USMD Administrative Services, L.L.C	TX	NI A NI A	USMD Inc.	Ownership	100.000	UnitedHealth Group Incorporated	NO	
			27-2956222				USMD Diagnostic Services, LLC	TX	NIA	WellMed Networks. Inc.	Ownership	100.000	UnitedHealth Group Incorporated UnitedHealth Group Incorporated	NO	1
		00000	27-2866866				USMD Holdings, Inc.	DE	NIA NIA	WellMed Medical Management, Inc.	Ownership	100.000	UnitedHealth Group Incorporated UnitedHealth Group Incorporated	NO	
			73-1662763				USMD Hospital at Arlington, L.P.	TX	NIA	MAT-RX DEVELOPMENT, L.L.C.	Ownership	45.396	UnitedHealth Group Incorporated	NO	1
			110 1002/00				pomo noopitai at niingtun, L.I	I /\		HILL IN DETECT HENT, E.E.V	. viiiivi viiii p	UEU	- on tour location of out thouse hou a reconstruction	110	4

				FA		A - DE I AI	L OF INSURANCE		JOLL	ING COMPANT	SISIEIVI				
1	2	3	4	5	6	7	8	9	10	11	12	13	14	15	16
											Type	If			
											of Control	Control			
											(Ownership,	is		ls an	
						Name of Securities			Relation-		Board,	Owner-		SCA	
						Exchange		Domi-	ship		Management,	ship		Filina	
		NAIC					Names of							5	
O		NAIC	ID	F11		if Publicly Traded	Names of	ciliary	to	Di	Attorney-in-Fact,	Provide	I IIIit- OtIIi	Re-	
Group	Ones Name a	Company		Federal	Olle	(U.S. or	Parent, Subsidiaries	Loca-	Reporting	Directly Controlled by	Influence,	Percen-	Ultimate Controlling	quired?	
Code	Group Name	Code	Number	RSSD	CIK	International)	Or Affiliates	tion	Entity	(Name of Entity/Person)	Other)	tage	Entity(ies)/Person(s)	(Yes/No)	Ŷ
		00000	20-3571243				USMD Hospital at Fort Worth, L.P.	TX	NI A	MAT-RX DEVELOPMENT, L.L.C.	Ownership	20.024	UnitedHealth Group Incorporated	NO	1
		00000	20-8050318				USMD Inc.	TX	NIA	USMD Holdings, Inc.	Ownership	100.000	UnitedHealth Group Incorporated	NO	
		00000	73-1662757 35-2446102				USMD of Arlington GP, L.L.C	TX	NIA	MAT-RX DEVELOPMENT, L.L.C	Ownership	100.000	UnitedHealth Group Incorporated	NO NO	1
		00000	87-0757396				Valley Physicians Network, Inc.	CA	NIA	PrimeCare Medical Network, Inc.	Ownership	100.000	UnitedHealth Group Incorporated	NO	
		00000	85-0780051				Vascular Labs of the Rockies ASC, LLC	DE	NIA	SCA-VLR Holdings Company, LLC	Owner Ship	51.000	UnitedHealth Group Incorporated UnitedHealth Group Incorporated	NO	
		00000	81-2820395				Via Vitae MSO, LLC	DE	NIA	OC Cardiology Practice Partners, LLC	Owner Ship		UnitedHealth Group Incorporated	NO	
		00000	98-1443076				Vida Integra S.p.A.		NIA	Saden S.A.	Ownership	0.000	UnitedHealth Group Incorporated	NO	
		00000	98-1443076				Vida Integra S.p.A.	CHL	NIA	Banmédica S.A.	Ownership	100.000	UnitedHealth Group Incorporated	NO	
		00000	1110010	1			Vida Tres S.A.		NIA	Clínica Dávila y Servicios Médicos S.p.A.	Ownership	0.000	UnitedHealth Group Incorporated	NO	
		00000	1				Vida Tres S.A.	CHL	NIA	Banmédica S.A.	Ownership	100.000	UnitedHealth Group Incorporated	NO	
		00000	85-2278858				Virtua-SCA Holdings II, LLC	DE	NI A	SCA Outside New Jersey, LLC	Ownership	45.000	UnitedHealth Group Incorporated	NO	2
		00000	47-3247166				Virtua-SCA Holdings, LLC	NJ	NI A	SCA-New Jersey, LLC	Ownership	45.000	UnitedHealth Group Incorporated	NO	2
		00000	47-4149749				Virtual Therapeutics Corporation	DE	NI A	Optum Labs, LLC	Ownership	5.613	UnitedHealth Group Incorporated	NO	
		00000	47-4149749				Virtual Therapeutics Corporation	DE	NI A	United HealthCare Services, Inc.	Ownership	36.552	UnitedHealth Group Incorporated	NO	
		00000	47-4149749				Virtual Therapeutics Corporation	DE	NI A	UnitedHealth Group Ventures, LLC	Ownership.	41.670	UnitedHealth Group Incorporated	NO	
		00000	85-1453387				Vitucci, LCSW, P.C.	IL	NI A	Physician(s) Owned	Influence	0.000	UnitedHealth Group Incorporated	NO	1
		00000					Vivify Health Canada, Inc.	CAN	NI A	Vivify Health, Inc.	Ownership	100.000	UnitedHealth Group Incorporated	NO	
		0000Ω	27-1348358				Vivify Health, Inc.	DE	NI A	OptumHealth Care Solutions, LLC	Ownership	100.000	UnitedHealth Group Incorporated	NO	
		00000	46-1558718				VPay Benefits Corporation	TX	NI A	VPay, Inc.	Ownership	100.000	UnitedHealth Group Incorporated	NO	
		00000	85-4390422				VPay Intermediate Holdings, LLC	DE	NI A	Optum Financial, Inc.	Ownership	100.000	UnitedHealth Group Incorporated	NO	
		00000	75-2405220				VPay, Inc.	TX	NI A	VPay Intermediate Holdings, LLC	Ownership	100.000	UnitedHealth Group Incorporated	NO	
		00000	36-4499777				Walnut Hill Surgery Center, LLC	TX	NI A	Surgical Care Affiliates, LLC	Influence	0.000	UnitedHealth Group Incorporated	NO	
		00000	36-3469841				Wauwatosa Outpatient Surgery Center, LLC	DE	NI A	Surgery Centers-West Holdings, LLC	Ownership	100.000	UnitedHealth Group Incorporated	NO	
		00000	36-3469839				Wauwatosa Surgery Center, LLC	DE	NI A	Wauwatosa Outpatient Surgery Center, LLC	Ownership	20.000	UnitedHealth Group Incorporated	NO	2
		00000	20-5429310				Wayland Square Surgicare Acquisition, L.P.	RI	NI A	Surgery Center Holding, LLC	Ownership	1.000	UnitedHealth Group Incorporated	NO	
		00000	20-5429310				Wayland Square Surgicare Acquisition, L.P	RI	NI A	SC Affiliates, LLC	Ownership	99.000	UnitedHealth Group Incorporated	NO	
		00000	75-2500274				Wayland Square Surgicare GP, Inc.	RI	NI A	Surgery Center Holding, LLC	Ownership	100.000	UnitedHealth Group Incorporated	NO	
		00000	46-2854394				Waypoint Minnesota PC	MN	NI A	Physician(s) Owned	Influence	0.000	UnitedHealth Group Incorporated	NO	1
		00000	46-2859426				Waypoint Minnesota Sports PC	MN	NIA	Orthology Inc.	Ownership	100.000	UnitedHealth Group Incorporated	NO	
		00000	84-2233329 45-2158334				WellMed Florida Medicare ACO, LLC WellMed Florida Services, PLLC	TX	NIA NIA	WellMed Network of Florida, Inc WellMed Networks, Inc.	Ownership	100.000	UnitedHealth Group Incorporated	NO NO	4
		00000	84-2178104				WellMed Greater Texas Medicare ACO. LLC	TX	NIA	WellMed Networks, Inc.	Owner Strip	100.000	UnitedHealth Group Incorporated UnitedHealth Group Incorporated	NO	1
		00000	74-2574229				WellMed Medical Group, P.A.	TX	NI A	Physician(s) Owned	Influence	0.000	UnitedHealth Group Incorporated	NO	1
		00000	74-2574229				WellMed Medical Management of Florida, Inc.	FL	NIA	WellMed Medical Management, Inc.	Ownership.	100.000	UnitedHealth Group Incorporated	NO	
		00000	74-2786364				WellMed Medical Management, Inc.	_ TX	NIA	Collaborative Care Holdings, LLC	Ownership	85.000	UnitedHealth Group Incorporated	NO	
		00000	35-2314192	-			WellMed Network of Florida, Inc.	TX	NIA	WellMed Networks, Inc.	Ownership	100.000	UnitedHealth Group Incorporated	NO	1
		00000	41-2250215				WellMed Networks - DFW, Inc.	TX	NIA	WellMed Networks, Inc.	Ownership	100.000	UnitedHealth Group Incorporated	NO	1
		00000	74-2889447	1			WellMed Networks, Inc.	TX	NIA	Physician(s) Owned	Influence	0.000	UnitedHealth Group Incorporated	NO	1
		00000	92-0183013				WellMed of Las Cruces, Inc.	TX	NIA	WellMed Networks, Inc.	Ownership	100.000	UnitedHealth Group Incorporated	NO	1
		00000	84-2193803				WellMed Tampa/Orlando Medicare ACO, LLC	TX	NI A	WellMed Network of Florida, Inc.	Ownership.	100.000	UnitedHealth Group Incorporated	NO	1
		00000	84-2219968				WellMed Texas Medicare ACO, LLC	TX	NI A	WellMed Networks, Inc.	Ownership	100.000	UnitedHealth Group Incorporated	NO	1
		00000	88-2731487				WellSpan-SCA Holdings, LLC	DE	NIA	SCA-Hagerstown, LLC	Ownership.	100.000	UnitedHealth Group Incorporated	NO	
		00000	27-2809113				West Coast Endoscopy Holdings, LLC	DE	NIA	SCA Surgery Holdings, LLC	Ownership	100.000	UnitedHealth Group Incorporated	NO	
							Western Connecticut Orthopedic Surgical		1				, , , , ,		
		00000	06-1521999				Center, LLC	CT	NI A	SCA-Western Connecticut, LLC	Ownership	57.911	UnitedHealth Group Incorporated	NO	
		00000	47-4468184				Westgreen Surgical Center, LLC	TX	NI A	SCA Westgreen Holdings, LLC	Ownership	51.001	UnitedHealth Group Incorporated	NO	
		00000	85-3312235				WestHealth JV Holdings, LLC	DE	NI A	SCA West Health Holdings, LLC	Ownership	30.000	UnitedHealth Group Incorporated	NO	2
		00000	37-1763155				WestHealth Surgery Center, LLC	MN	NI A	WestHealth JV Holdings, LLC	Ownership	51.000	UnitedHealth Group Incorporated	NO	2
		00000	45-0636596				WESTMED Practice Partners LLC	DE	NI A	Collaborative Care Holdings, LLC	Ownership	100.000	UnitedHealth Group Incorporated	NO	
		00000	27-4816583	-			Wilson Creek Surgical Center, LLC	TX	NIA	Surgical Care Affiliates, LLC	Influence	0.000	UnitedHealth Group Incorporated	NO	
		00000	85-3366699				Woodbury Surgery Center, LLC	MN	NI A	SCA Woodbury Holdings, LLC	Ownership	51.000	UnitedHealth Group Incorporated	NO	2
		00000	45-4281054				XAS Infusion Suites, Inc.	TX	NI A	Diplomat Pharmacy, Inc.	Ownership	100.000	UnitedHealth Group Incorporated	NO	
		00000	52-2102846				XLHealth Corporation	MD	NI A	United HealthCare Services, Inc	Ownership	100.000	UnitedHealth Group Incorporated	NO	

1	2	3	4	5	6	7	8	9	10	11	12	13	14	15	16
											Туре	If			
											of Control	Control			
											(Ownership,	is		ls an	
						Name of Securities			Relation-		Board,	Owner-		SCA	
						Exchange		Domi-	ship		Management,	ship		Filing	
		NAIC				if Publicly Traded	Names of	ciliary	to		Attorney-in-Fact,	Provide		Re-	
Group		Company	ID	Federal		(U.S. or	Parent, Subsidiaries	Loca-	Reporting	Directly Controlled by	Influence,	Percen-	Ultimate Controlling	quired?	
Code	Group Name	Code	Number	RSSD	CIK	International)	Or Affiliates	tion	Entity	(Name of Entity/Person)	Other)	tage	Entity(ies)/Person(s)	(Yes/No)	*
			98-1107695				XLHealth Corporation India Private Limited		NIA	XLHealth Corporation	Ownership		UnitedHealth Group Incorporated	NO	
			98-1107695				XLHealth Corporation India Private Limited	IND		UnitedHealth International, Inc	Ownership		UnitedHealth Group Incorporated	NO	
			46-3537245				XLHome Michigan, P.C.	MI		Physician(s) Owned	Influence		UnitedHealth Group Incorporated	NO	1
			45-5530241				XLHome Northeast, P.C.	NJ		Physician(s) Owned	Influence		UnitedHealth Group Incorporated	NO	1
			46-2931689				XLHome Oklahoma, Inc.	OK		Physician(s) Owned	Influence		UnitedHealth Group Incorporated	NO	1
			27-3543997				XLHome, P.C.	MD		Physician(s) Owned	Influence		UnitedHealth Group Incorporated	NO	1
		00000	81-2385235				Xplor Counseling, LLC	. HI	NI A	Refresh Mental Health, Inc.	Ownership	100.000	UnitedHealth Group Incorporated	NO	

Asterisk	Explanation
1	Represents a physician or physicians' owned entity (with respect to the ultimate controlling entity), where the entity is deemed to be influenced by the ultimate controlling entity.
2	Represents a minority-owned entity (with respect to the controlling entity), where the entity is deemed to be influenced by the ultimate controlling entity.
3	TBD - Additional ownership information will be disclosed in a future reporting period.

SUPPLEMENTAL EXHIBITS AND SCHEDULES INTERROGATORIES

The following supplemental reports are required to be filed as part of your statement filing. However, in the event that your company does not transact the type of business for which the special report must be filed, your response of NO to the specific interrogatory will be accepted in lieu of filing a "NONE" report and a bar code will be printed below. If the supplement is required of your company but is not being filed for whatever reason enter SEE EXPLANATION and provide an explanation following the interrogatory questions.

	<u></u>	Response
1.	Will the Medicare Part D Coverage Supplement be filed with the state of domicile and the NAIC with this statement?	NO NO
	AUGUST FILING	
2.	Will the regulator-only (non-public) Communication of Internal Control Related Matters Noted in Audit be filed with the state of domicile and electronically with the NAIC (as a regulator-only non-public document) by August 1? The response for 1st and 3rd quarters should be N/A. A NO response resulting with a bar code is only appropriate in the 2nd quarter.	YES
	Explanation:	
1.	No Business Written	
1.	Bar Code: Medicare Part D Coverage Supplement [Document Identifier 365]	

OVERFLOW PAGE FOR WRITE-INS

NONE

SCHEDULE A - VERIFICATION

Real Estate

		1	2
			Prior Year Ended
		Year to Date	December 31
1.	Book/adjusted carrying value, December 31 of prior year		
2.	Cost of acquired:		
	2.1 Actual cost at time of acquisition		
	2.2 Additional investment made after acquisition		
3.	Current year change in encumbrances		
4.	Total gain (loss) on disposals		
5.	Deduct amounts received on disposals		
6.	Total foreign exchange change in book/adjusted rying		
7.	Deduct current year's other than temporary impailment recognized		
8.	Deduct current year's depreciation		
9.	Book/adjusted carrying value at the end of current period (Lines 1+2+3+4-5+6-7-8)		
10.	Deduct total nonadmitted amounts		
11.	Statement value at end of current period (Line 9 minus Line 10)		

SCHEDULE B - VERIFICATION

Mortgage Loans

	wortgage Loans	I .	T
		1	2
			Prior Year Ended
		Year to Date	December 31
1.	Book value/recorded investment excluding accrued interest, December 31 of prior year		
2.	Cost of acquired:		
	2.1 Actual cost at time of acquisition		
	2.2 Additional investment made after acquisition		
3.	Capitalized deferred interest and other		
4.	Accrual of discount		
5.	Unrealized valuation increase (decrease)		
6.	Total gain (loss) on disposals		
7.	Deduct amounts received on disposals		
8.	Deduct amortization of premium and mortgage in est premium and mitme eesees		
9.	Total foreign exchange change in book value/recessed invocahent exchange accrued interest		
10.	Deduct current year's other than temporary impairment recognized		
11.	Book value/recorded investment excluding accrued interest at end of current period (Lines 1+2+3+4+5+6-7-8+9-10)		
12.	Total valuation allowance		
13.	Subtotal (Line 11 plus Line 12)		
14.	Deduct total nonadmitted amounts		
15.	Statement value at end of current period (Line 13 minus Line 14)		

SCHEDULE BA - VERIFICATION

Other Long-Term Invested Assets

		1	2
			Prior Year Ended
		Year to Date	December 31
1.	Book/adjusted carrying value, December 31 of prior year		
2.	Cost of acquired:		
	2.1 Actual cost at time of acquisition		
	2.2 Additional investment made after acquisition		
3.	Capitalized deferred interest and other		
4.	Accrual of discount		
5.	Unrealized valuation increase (decrease)		
6.	Total gain (loss) on disposals		
7.	Deduct amounts received on disposals		
8.	Deduct amortization of premium and depreciation		
9.	Total foreign exchange change in book/adjusted carrying value		
10.	Deduct current year's other than temporary impairment recognized		
11.	Book/adjusted carrying value at end of current period (Lines 1+2+3+4+5+6-7-8+9-10)		
12.	Deduct total nonadmitted amounts		
13.	Statement value at end of current period (Line 11 minus Line 12)		

SCHEDULE D - VERIFICATION

Bonds and Stocks

		1	2
			Prior Year Ended
		Year to Date	December 31
1.	Book/adjusted carrying value of bonds and stocks, December 31 of prior year	252,228,028	264,362,285
2.	Cost of bonds and stocks acquired	23,628,819	53, 113, 133
3.	Accrual of discount	22,242	76,625
4.	Unrealized valuation increase (decrease)	(264, 162)	28,083
5.	Total gain (loss) on disposals		1,594,337
6.	Deduct consideration for bonds and stocks disposed of	13,758,336	64,903,387
7.	Deduct amortization of premium	882,218	2,084,241
8.	Total foreign exchange change in book/adjusted carrying value	0	0
9.	Deduct current year's other than temporary impairment recognized		0
10.	Total investment income recognized as a result of prepayment penalties and/or acceleration fees		
11.	Book/adjusted carrying value at end of current period (Lines 1+2+3+4+5-6-7+8-9+10)	261,248,256	252,228,028
12.	Deduct total nonadmitted amounts	0	0
13.	Statement value at end of current period (Line 11 minus Line 12)	261,248,256	252,228,028

SCHEDULE D - PART 1B

Showing the Acquisitions, Dispositions and Non-Trading Activity
During the Current Quarter for all Bonds and Preferred Stock by NAIC Designation

Duning t	the Current Quarter for	2	3	4	5	6	7	8
	Book/Adjusted	2	J J	7	Book/Adjusted	Book/Adjusted	Book/Adjusted	Book/Adjusted
	Carrying Value	Acquisitions	Dispositions	Non-Trading Activity	Carrying Value	Carrying Value	Carrying Value	Carrying Value
NAIO Designation	Beginning	During	During	During Current Quarter	End of	End of	End of	December 31
NAIC Designation	of Current Quarter	Current Quarter	Current Quarter	Current Quarter	First Quarter	Second Quarter	Third Quarter	Prior Year
BONDS								
1. NAIC 1 (a)	249,920,315	9,546,234	4,339,856	1,195,390	249,920,315	256,322,083	0	243,987,825
2. NAIC 2 (a)	6,538,681	0	0	(1,612,503)	6,538,681	4,926,178	0	8,240,209
3. NAIC 3 (a)	0	0	0	0	0	0	0	0
4. NAIC 4 (a)	0	0	0	0	0	0	0	0
5. NAIC 5 (a)	0	0	0	0	0	0	0	0
6. NAIC 6 (a)	0	0	0	0	0	0	0	۰
			•	(447, 440)	ū	<u> </u>		050 000 004
7. Total Bonds	256,458,996	9,546,234	4,339,856	(417, 113)	256,458,996	261,248,261	0	252,228,034
PREFERRED STOCK								
8. NAIC 1	0	0	0	0	0	0	0	0
9. NAIC 2	0	0	0	0	0	0	0	0
10. NAIC 3	0	0	0	0	0	0	0	0
11. NAIC 4	0	0	0	0	0	0	0	0
12. NAIC 5	0	0	0	0	0	0	0	0
13. NAIC 6	0	0	0	0	0	0	0	0
14. Total Preferred Stock	0	0	0	0	0	0	0	0
		0.540.004	•	(447 440)	ū	001 040 001		050 000 004
15. Total Bonds and Preferred Stock	256,458,996	9,546,234	4,339,856	(417, 113)	256,458,996	261,248,261	0	252,228,034

(a) Book/Adjusted Carrying Value column for the end of the current reporting period includes the following amount of short-term and cash equivalent bonds by NAIC designation:

NAIC 1 \$ ______0; NAIC 2 \$ _____0; NAIC 3 \$ _____0 NAIC 4 \$ _____0; NAIC 5 \$ _____0; NAIC 6 \$ _____0

SCHEDULE DA - PART 1

Short-Term Investments

1 2 3 4 5
Paid for
Actrued Interest Collected Year-to-Date

7709999999 Totals

Short-Term Investments

4 5
Paid for
Accrued Interest Year-to-Date

XX

SCHEDULE DA - VERIFICATION

Short-Term Investments

		1	2
		Year To Date	Prior Year Ended December 31
1.	Book/adjusted carrying value, December 31 of prior year	0	0
2.	Cost of short-term investments acquired	0	556,531
3.	Accrual of discount	0	0
4.	Unrealized valuation increase (decrease)	0	0
5.	Total gain (loss) on disposals	0	0
6.	Deduct consideration received on disposals	0	550,000
7.	Deduct amortization of premium	0	6,531
8.	Total foreign exchange change in book/adjusted carrying value	0	0
9.	Deduct current year's other than temporary impairment recognized	0	0
10.	Book/adjusted carrying value at end of current period (Lines 1+2+3+4+5-6-7+8-9)	0	0
11.	Deduct total nonadmitted amounts	0	0
12.	Statement value at end of current period (Line 10 minus Line 11)	0	0

Schedule DB - Part A - Verification - Options, Caps, Floors, Collars, Swaps and Forwards NONE

Schedule DB - Part B - Verification - Futures Contracts

NONE

Schedule DB - Part C - Section 1 - Replication (Synthetic Asset) Transactions (RSATs) Open **NONE**

Schedule DB-Part C-Section 2-Reconciliation of Replication (Synthetic Asset) Transactions Open **NONE**

Schedule DB - Verification - Book/Adjusted Carrying Value, Fair Value and Potential Exposure of Derivatives

NONE

SCHEDULE E - PART 2 - VERIFICATION

(Cash Equivalents)

	(Cash Equivalents)	1	2
		Year To Date	Prior Year Ended December 31
1.	Book/adjusted carrying value, December 31 of prior year	111,407,214	89,277,958
2.	Cost of cash equivalents acquired	340,822,636	1,809,524,488
3.	Accrual of discount	0	0
4.	Unrealized valuation increase (decrease)	0	0
5.	Total gain (loss) on disposals	0	0
6.	Deduct consideration received on disposals	372,566,806	1,787,395,232
7.	Deduct amortization of premium	0	0
8.	Total foreign exchange change in book/adjusted carrying value	0	0
9.	Deduct current year's other than temporary impairment recognized	0	0
10.	Book/adjusted carrying value at end of current period (Lines 1+2+3+4+5-6-7+8-9)	79,663,044	111,407,214
11.	Deduct total nonadmitted amounts	0	0
12.	Statement value at end of current period (Line 10 minus Line 11)	79,663,044	111,407,214

Schedule A - Part 2 - Real Estate Acquired and Additions Made **NONE**

Schedule A - Part 3 - Real Estate Disposed **NONE**

Schedule B - Part 2 - Mortgage Loans Acquired and Additions Made **N O N E**

Schedule B - Part 3 - Mortgage Loans Disposed, Transferred or Repaid

NONE

Schedule BA - Part 2 - Other Long-Term Invested Assets Acquired and Additions Made NONE

Schedule BA - Part 3 - Other Long-Term Invested Assets Disposed, Transferred or Repaid NONE

SCHEDULE D - PART 3

Show All Long-Term Bonds and Stock Acquired During the Current Quarter

			SHOW All L	ong-Term Bonds and Stock Acquired During the Current Quarter					
1	2	3	4	5	6	7	8	9	10
									NAIC
									Designation,
									NAIC
									Designation
									Modifier
									and
									SVO
					Number of			Paid for Accrued	Admini-
CUSIP			Date		Shares of			Interest and	strative
Identification	Description.	F		Name of Vanden		A -+1 O+	D \/-I		
	Description Description	Foreign	Acquired	Name of Vendor	Stock	Actual Cost	Par Value	Dividends	Symbol
	GNMA Pool MA7991 MBS		04/14/2022 06/30/2022	Goldman Sachs Asset Managment		1,029,844	1,000,000	2,125 1,293	
	US Treasury Note		06/30/2022	Citadel Securities			900,000 600,000		1.A FE
	US Treasury Note 3.250% 06/30/27		06/30/2022	Citadel Securities		1.010.746	1,000,000		1.4
	ubtotal - Bonds - U.S. Governments			ortager occurres		3,263,354	3,500,000	5,709	
	FNMA Pool BV2562 MBS 4.500% 07/01/52		06/29/2022	Harris Nesbitt Corp		5,203,334	700,000	2.538	
	LOUISIANA ST LOC LODA 2022-ELL A1 ABS 3.615% 02/01/29			JP Morgan Chase		1,600,000	1,600,000		1.A FE
	MET WASHINGTON D Rev Bond Non Call 5.000% 10/01/30			JP Morgan Chase		238,534	215.000		1.D FE
	MET WASHINGTON D Rev Bond Non Call 5.000% 10/01/31			JP Morgan Chase		228,386	205,000		1.D FE
	MET WASHINGTON D Rev Bond Non Call 5.000% 10/01/32			JP Morgan Chase		117,485	105,000		1.D FE
	MINNESOTA ST HSG Rev Bond Call 4.337% 01/01/47			RBC Capital Markets		800,000	800,000		1.B FE
	NEW YORK ST DORM Rev Bond Cont Call 5.000% 10/01/34		05/13/2022	National Financial Services Co		1,940,027	1,785,000	0	1.D FE
0909999999. S	ubtotal - Bonds - U.S. Special Revenues					5,624,241	5,410,000	2,538	XXX
	AMAZON.COM INC Corp Note Call MW 3.300% 04/13/27		04/11/2022	JP Morgan Chase		658,640	660,000	0	1.D FE
1109999999. S	ubtotal - Bonds - Industrial and Miscellaneous (Unaffiliated)					658,640	660,000	0	XXX
2509999997. T	otal - Bonds - Part 3					9,546,235	9,570,000	8,247	XXX
2509999998. T	otal - Bonds - Part 5					XXX	XXX	XXX	XXX
2509999999. T	otal - Bonds					9,546,235	9,570,000	8,247	XXX
4509999997. T	otal - Preferred Stocks - Part 3					0	XXX	0	XXX
4509999998. T	otal - Preferred Stocks - Part 5					XXX	XXX	XXX	XXX
	otal - Preferred Stocks					0	XXX	0	XXX
5989999997. T	otal - Common Stocks - Part 3					0	XXX	0	XXX
	otal - Common Stocks - Part 5					XXX	XXX	XXX	XXX
	otal - Common Stocks					0	XXX	0	XXX
	otal - Preferred and Common Stocks					0	XXX	0	XXX
6009999999 - 1						9,546,235	XXX	8.247	XXX
000000000000	- Cuis					3,340,200	/V/\	0,247	////

SCHEDULE D - PART 4

					Show All Lo	ng-Term Bo	nds and Stoc	k Sold, Red	leemed or C	Otherwise	Disposed o	of During tl	he Current	Quarter							
1	2	3	4	5	6	7	8	9	10	Cl	nange In Boo	ok/Adjusted	Carrying Va	lue	16	17	18	19	20	21	22
										11	12	13	14	15							NAIC
																					Desig-
																					nation,
																					NAIC
													Total	Total							Desig-
												Current	Change in	Foreign					Bond		nation
												Year's	Book/	Exchange	Book/				Interest/		Modifier
									Prior Year		Current	Other Than		Change in	Adjusted	Foreign			Stock	Stated	and
									Book/	Unrealized	Year's	Temporary	Carrying	Book	Carrying	Exchange	Realized		Dividends	Con-	SVO
CUSIP					Number of				Adjusted	Valuation	(Amor-	Impairment	t Value	/Adjusted	Value at	Gain	Gain	Total Gain	Received	tractual	Admini-
Ident-		For-	Disposal	Name	Shares of	Consid-		Actual	Carrying	Increase/	tization)/	Recog-	(11 + 12 -	Carrying	Disposal	(Loss) on	(Loss) on	(Loss) on	During	Maturity	strative
ification	Description	eian	_'	of Purchaser	Stock	eration	Par Value	Cost	Value	(Decrease)	,	nized	13)	Value	Date	Disposal	Disposal	Disposal	Year	Date	Symbol
36179Q-JS-1	GNMA Pool MA2073 MBS 3.500% 07/20/44	cigii	_06/01/2022	Pavdown	Olock	29,229	29,229	30,548	30,513	(Decrease)	(1,284)	n n	(1,284)	Value ∩	29,229	Disposai	Disposai	Пороза	1 Cai	07/20/2044	1 4
	GNMA Pool MA7991 MBS 4.500% 04/20/52		06/01/2022 _	Paydown		5,513	5,513	5,677	0,00,010	0	(165)	0	(1,204)	0	5,513	0	0	0	32	04/20/2052	1.A
	GNMA Pool MA7475 MBS 4.000% 07/20/51		06/01/2022	Paydown		35,640		37,024	0	0	(1,384)	0	(1,384)	0	35,640	0	0	0	286	07/20/2051	1.A
3622A2-Z8-8	GNMA Pool 784367 MBS 4.000% 03/15/44		06/01/2022 .	Paydown		32, 107	32, 107	34, 109	34,037	0	(1,930)	0	(1,930)	0	32, 107	0	0	0	528	03/15/2044	1.A
38383G-AV-3	GNMA GNR 2022-10 UH ABS 2.500% 12/20/51		06/01/2022 _	Paydown		9,825	9,825	9,905	0	0	(80)	0	(80)	0	9,825	0	0	0	65	12/20/2051	1.A
	99. Subtotal - Bonds - U.S. Governme	nts		T		112,314	112,314	117,263	64,550	0	(4,843)	0		0	112,314	0	0	0	1,329	XXX	XXX
3128MJ-UX-6	FHLMC Pool G08597 MBS 3.500% 07/01/44		06/01/2022 _	Paydown		6,884	6,884	7,054	7,047	ō	(163)	0	(163)	0	6,884	0		0	97	07/01/2044	1.A
3128MM-K2-8 31329N-GA-0	FHLMC Pool G18312 MBS	-	06/01/2022 _ 06/01/2022 _	Paydown		7,886 14,212	7,886 14,212	8,423 14,960	8,078 14.938	·0	(192)	ļ0	(192)	0	7,886	0	<u>0</u>	0	131 220	06/01/2024 07/01/2046	1.8
31329N-GA-U	FHLMC POOL ZA4693 MBS 3.500% 07/01/46 FHLMC Pool ZA7155 MBS 4.000% 06/01/49		06/01/2022 .	Paydown		14,212	23,214	14,960	14,938	n	(726)	n	(726)	n	14,212	U	n	n	399	06/01/2046	1 A
31329Q-WE-7	FHLMC Pool ZA6945 MBS 4.000% 05/01/49		06/01/2022 _	Paydown		44,430	44,430	46,371	46,355	0	(1,925)	0	(1,925)	0	44,430	0	0	0	658	05/01/2049	1.A
	FHLMC Pool ZS9382 MBS 3.000% 09/01/43		_06/01/2022	Paydown		73,621	73,621	79,994		0	(6, 189)	0	(6, 189)	0	73,621	0	0	0	896	09/01/2043	1.A
	FHLMC Pool ZT0534 MBS 3.500% 12/01/47		06/01/2022 .	Paydown		30,467	30,467		33, 189	0	(2,722)	0	(2,722)	0	30,467	0	0	0	430	12/01/2047	1.A
3132AD-ME-5	FHLMC Pool ZT1257 MBS 3.000% 01/01/46		06/01/2022 .	Paydown		35, 165	35, 165	38,371	38,278	0	(3, 112)	0	(3, 112)	0	35, 165	0	0	0	436	01/01/2046	1.A
3132AD-TZ-1 3132DM-RT-4	FHLMC Pool ZT1468 MBS 3.000% 11/01/46 FHLMC Pool SD0498 MBS 3.000% 06/01/44		06/01/2022 . 06/01/2022 .	Paydown		28,297 27,554	28,297 27,554	30,839 29,971	30,794 29,922		(2,497)		(2,497)	0	28,297 27,554	0		0	363	11/01/2046 06/01/2044	1.A
3132H4-CQ-2	FHLMC Pool SD0498 MBS 3.000% 06/01/44 FHLMC Pool U90979 MBS 3.500% 07/01/42		06/01/2022	Paydown Paydown Paydown				35, 127	35,096	u	(2,306)	0 n	(1,236)	u		0	n	o	460	07/01/2044	1.4
3132H7-DU-5	FHLMC Pool U99114 MBS 3.500% 02/01/44		06/01/2022	Paydown		45, 125	45,125	46,817	46,779	0	(1,654)	0	(1,654)	0	45, 125	0	0	0		02/01/2044	1.A
3132L8-SW-8	FHLMC Pool V83233 MBS 4.000% 06/01/47		06/01/2022 _	Paydown		9,642	9,642	9,957	9,944	0	(301)	0	(301)	0	9,642	0	0	0	154	06/01/2047	1.A
3132L9-Y8-2	FHLMC Pool V84335 MBS 4.500% 06/01/48		06/01/2022 _	Paydown		16,059	16,059	16,548	16,543	0	(484)	0	(484)	0	16,059	0	0	0	272	06/01/2048	1.A
31335A-5Z-7	FHLMC Pool G60864 MBS 3.000% 02/01/47	.	06/01/2022 .	Paydown		17,398	17,398	18,657	18,627	0	(1,229)	0	(1,229)	0	17,398	0	0	0	208	02/01/2047	1.A
31335A-U5-5 31335A-WT-1	FHLMC Pool G60604 MBS 3.500% 10/01/45 FHLMC Pool G60658 MBS 3.500% 07/01/46		06/01/2022 .	Paydown Paydown		12,814	12,81418,427	13,240 20,453	13,219		(405)		(405)	0	12,814	0	0	0	184 262	10/01/2045 07/01/2046	1.A
31335A-WU-8	FHLMC Pool G60659 MBS 3.500% 07/01/46		06/01/2022	Pavdown		10,168	10, 168	10,233			(62)	n	(62)	0	10.168	0	n	o	143	07/01/2046	1.Α
31335B-C9-5	FHLMC Pool G60996 MBS 3.500% 05/01/47		06/01/2022	Paydown		43, 109	43,109	44,742	44,684	0	(1,575)	0	(1,575)	0	43,109	0	0	0	618	05/01/2047	1.A
31335B-DF-0	FHLMC Pool G61002 MBS 4.000% 05/01/47		06/01/2022 .	Paydown		28,937	28,937	30,752	30,707	0	(1,770)	0	(1,770)	0	28,937	0	0	0	476	05/01/2047	1.A
3133AX-X6-4	FHLMC Pool QD1601 MBS 2.500% 12/01/51		06/01/2022 _	Paydown		10,425	10,425	10,731	10,727	0	(302)	0	(302)	0	10,425	0	0	0	95	12/01/2051	1.A
3133KL-A7-2	FHLMC Pool RA4530 MBS 2.500% 02/01/51		06/01/2022 _	Paydown		9, 101	9, 101	9,499	9,494	0	(392)	0	(392)	0	9, 101	0	0	0	96	02/01/2051	1.A
3136AD-EF-2 3138A5-ZL-9	FNMA FNR 2013-36 AG RMBS 3.000% 12/25/36 FNMA Pool AH4346 MBS 3.500% 02/01/26		06/01/2022 .	Paydown Paydown Paydown		13,380 11,522	13,38011,522	14, 109 12, 073	13,422		(42)	U	(42)		13,380 11,522				166 171	12/25/2036 02/01/2026	1.4
3138A6-AK-6	FNMA Pool AH4509 MBS 3.500% 01/01/26		06/01/2022	Paydown		12,334	12,334	12,472	12,382	0	(48)	0	(48)	0	12,334	0	0	0	180	01/01/2026	1.A
3138AW-NM-1	FNMA Pool AJ4895 MBS 4.000% 01/01/42		_06/01/2022	Paydown		65,398	65,398	69,225	69,093	0	(3,695)	0	(3,695)	0	65,398	0	0	0	1,061	01/01/2042	1.A
3138E0-RK-7	FNMA Pool AJ7689 MBS 4.000% 12/01/41		06/01/2022 _	Paydown		13,942	13,942	14,542	14,505	0	(563)	0	(563)	0	13,942	0	0	0	224	12/01/2041	1.A
3138E5-G4-4	FNMA Pool AK1118 MBS 3.500% 02/01/42		06/01/2022 .	Paydown		5,489	5,489	5,773	5,763	ō	(274)	F0	(274)	0	5,489	0	F0	0	80	02/01/2042	1.A
3138EH-BN-1 3138EJ-XZ-6	FNMA Pool AL0944 MBS 3.000% 11/01/26 FNMA Pool AL2495 MBS 4.000% 03/01/42		06/01/2022 _ 06/01/2022 _	Paydown Paydown		15,976 5,250	15,976 5,250	16,576 5,590		0	(283)	0	(283)	0	15,976 5,250	0	0	0	196	11/01/2026 03/01/2042	Ι.Α 1 Δ
3138EK-2D-6	FNMA Pool AL3471 MBS		06/01/2022 _	Paydown		5,250	5,250	5,590	5,570	n	(668)	n	(668)	0		0	0	n	185	12/01/2042	1.A
3138EQ-FH-0	FNMA Pool AL7367 MBS 4.500% 01/01/42		06/01/2022	Paydown		23,546	23,546	25,515	25,390	0	(1,844)	0	(1,844)	0	23,546	0	0	0	457	01/01/2042	1.A
3138EQ-KY-7	FNMA Pool AL7510 MBS 3.500% 10/01/45		06/01/2022	Paydown		31,912	31,912	34,877	34,793	0	(2,881)	0	(2,881)	0	31,912	0	0	0	434	10/01/2045	1.A
3138EQ-RU-8	FNMA Pool AL7698 MBS 3.500% 11/01/45		06/01/2022 .	Paydown		44, 168	44, 168	48,381	48,265	0	(4,097)	0	(4,097)	0	44, 168	0	0	0	619	11/01/2045	1.A
3138ER-2F-6 3138ER-NX-4	FNMA Pool AL9773 MBS 3.000% 01/01/47		06/01/2022 _	Paydown		10,068	10,068	10 , 124 17 ,546	10,120	ļ	(52)	łō	(52)	ļō	10,068	0	}ō		136 235	01/01/2047	1.A
3138ER-NX-4	FNMA Pool AL9405 MBS 3.500% 06/01/44 FNMA Pool AL9506 MBS 3.000% 11/01/46		06/01/2022 .	Paydown		16,685 6.176	6,685	6,113	17,519		(833)	<u>0</u>	(833)	0 n	16,685 6,176	0	0		235	06/01/2044 11/01/2046	1 4
3138ER-TY-6	FNMA Pool AL9566 MBS 3.500% 06/01/46		06/01/2022 _	Paydown		21,598	21,598	23,738	23,703	0	(2, 104)	0	(2, 104)	0	21,598	0	0	0	312	06/01/2046	1.A
3138MK-4P-8	FNMA Pool AQ4429 MBS 3.500% 11/01/42		_06/01/2022	Paydown		4,076	4,076	4,285	4,273	0	(197)	0	(197)	0	4,076	0	0	0	59	_11/01/2042	1.A
3138WA-GA-9	FNMA Pool AS1092 MBS 4.000% 11/01/43		06/01/2022 .	Paydown		49,871	49,871	52,918	52,838	0	(2,966)	٥	(2,966)	0	49,871	0	0	0	798	11/01/2043	1.A
3138WH-KJ-0	FNMA Pool AS7496 MBS 3.000% 07/01/46		06/01/2022 .	Paydown		24,476	24,476	24,382	24,385	0	91	0	91	0	24,476	0	0	0	301	07/01/2046	1.A
3138WH-LN-0 3138X0-MT-2	FNMA Pool AS7532 MBS 3.000% 07/01/46 FNMA Pool AU1269 MBS 3.000% 07/01/28		06/01/2022 _ 06/01/2022 _	Paydown		20,369 25,726	20,369 25,726	20,291 26,431	20,293 26,117	ļ	76	ō	76	ļ	20,369 25,726	0	}ō	0	247 342	07/01/2046 07/01/2028	. I.A
3138XU-M1-2 3138XT-AS-4	FNMA Pool AU1269 MBS 3.000% 07/01/28 FNMA Pool AW3616 MBS 4.000% 06/01/44		06/01/2022 .	Paydown Paydown Paydown		25,726	25,726	25,431	25,117		(392)		(392)	U	25,726	0			342	07/01/2028 06/01/2044	1 4
3138Y1-7A-7	FNMA Pool AX0888 MBS 4.000% 06/01/44		06/01/2022 .	Paydown		20,668	20,668	25,457	21,892	n	(1,421)	n	(1,421)	n	20,668	0	n	0	300	10/01/2044	1.A
3138YV-6F-1	FNMA Pool AZ4469 MBS 3.500% 08/01/45		06/01/2022 _	Paydown		14,769	14,769	15,295	15,264	0	(495)	0	(495)	0	14,769	0	0	0	197	08/01/2045	1.A
3140F0-JG-0	FNMA Pool BC4762 MBS 3.500% 10/01/46		06/01/2022 _	Paydown		18,708	18,708	20,734	20,699	0	(1,991)	0	(1,991)	0	18,708	0	0	0	272	. 10/01/2046	1.A
21/000-00-2	ENIMA Pool BD2722 MBC 2 500% 09/01/46	1	06/01/2022	Paydown	1	20 010	20 010	21 560	21 504		(1 504)		(1.504)		20 010				451	08/01/20/6	

SCHEDULE D - PART 4

Show All Long-Term Bonds and Stock Sold.	Redeemed or Otherwise Disposed	of During the Current Quarter

					Show All Lo	ng-Term Bo	nds and Stoc	k Sold, Red	eemed or C	Otherwise I	Disposed o	of During th	he Current	Quarter							
1	2	3	4	5	6	7	8	9	10				Carrying Val		16	17	18	19	20	21	22
										11	12	13	14	15							NAIC
																					Desig-
																					nation,
																					NAIC
													Total	Total							Desig-
												Current	Change in	Foreign					Bond		nation
												Year's	Book/	Exchange	Book/				Interest/		Modifier
									Prior Year		Current	Other Than		Change in	Adjusted	Foreign			Stock	Stated	and
									Book/	Unrealized	Year's	Temporary	,	Book	Carrying	Exchange	Realized		Dividends	Con-	SVO
CUSIP					Number of				Adjusted	Valuation	(Amor-	Impairment	t Value		Value at	Gain	Gain	Total Gain	Received	tractual	Admini-
Ident-		For-	Disposal	Name	Shares of	Consid-		Actual	Carrying	Increase/	`		(11 + 12 -	/Adjusted	Disposal	(Loss) on	(Loss) on	(Loss) on	During	Maturity	strative
ification	Description		Disposar	of Purchaser	Stock	eration	Par Value	Cost	Value		tization)/	Recog-	`	Carrying Value	Disposal	Disposal	Disposal	Disposal	Year	Date	Symbol
3140FE-5W-0		eign			SIUCK		16.624			(Decrease)	Accretion	nized	13)	value	16.624	Disposai	Disposai	Disposai		04/01/2047	Syllibol
3140FE-5W-0 3140FX-GJ-5	FNMA Pool BD7160 MBS		.06/01/2022 .06/01/2022	Paydown Paydown		16,624 26,901		18,143 . 28,161	18 , 108 28 , 124		(1,484)		(1,484)	0	26.901		0		263 394	04/01/204/	. I.A
3140FX-L7-5	FNMA Pool BF0349 MBS 4.500% 11/01/41		.06/01/2022	Paydown		32,252	32,252	35,084	34,992		(2,741)	0	(2,741)	o	32,252	0	0	n	583	11/01/2031	1 A
3140J6-CK-1	FNMA Pool BM1873 MBS 3.500% 09/01/47		.06/01/2022	Paydown		15,700	15,700	15,619	15,621	0	80	0	80	0	15,700	0	0	0	218	09/01/2047	1.A
3140J7-2D-6	FNMA Pool BM3471 MBS 3.500% 01/01/48		.06/01/2022	Paydown		13,236	13,236	14,383	14,366	0	(1,130)	0	(1,130)	0	13,236	0	0	0	204	01/01/2048	1.A
3140J7-6D-2	FNMA Pool BM3567 MBS 4.000% 09/01/47		.06/01/2022	Paydown		14,459	14,459	14,799	14,786	0	(327)	0	(327)	0	14,459	0	0	0	225	09/01/2047 _	1.A
3140J7-UN-3	FNMA Pool BM3288 MBS 3.500% 12/01/46		.06/01/2022	Paydown	-	17,557	17,557	19, 176	19, 142	0	(1,584)	0	(1,584)	0	17,557	0	0	0	250	12/01/2046 _	_ 1.A
3140J8-A7-8	FNMA Pool BM3629 MBS 3.500% 03/01/48		.06/01/2022	Paydown		16,299	16,299	17,178	17, 154	0	(855)	0	(855)	o	16,299	0	ļ0	0	233	03/01/2048	. 1.A
3140J8-BR-3 3140J9-5G-2	FNMA Pool BM3647 MBS		.06/01/2022	Paydown		15,309 34,931	15,309	16,081 37.988	16,053	0	(744)	0	(744)	0	15,309 34,931	0			287 487	02/01/2047 12/01/2046	1.A
3140J9-56-2	FNMA Pool BM4848 MBS 4.000% 12/01/48		.06/01/2022	Paydown Paydown			26,348	28,098			(1,677)		(3,002)	0	34,931	0	0		437	12/01/2046	
3140J9-LN-9	FNMA Pool BM4832 MBS 3.000% 12/01/47		.06/01/2022	Paydown		27,754	27,754	30,165	30,127	0	(2,374)	0	(2,374)	0	27,754	0	0	0	353	12/01/2047	1 A
3140J9-VV-0	FNMA Pool BM5127 MBS 3.500% 03/01/47		06/01/2022	Paydown		36,506		39.964	39,910	0	(3,404)	0	(3,404)	0	36.506	0	0	0		03/01/2047	1.A
3140JA-PW-2	FNMA Pool BM5836 MBS 3.000% 09/01/46		06/01/2022	Paydown		50,260	50,260	51,147	51,128	0	(868)	0	(868)	0	50,260	0	0	0	642	09/01/2046	1.A
	FNMA Pool BU0184 MBS 2.000% 10/01/51		.06/01/2022	Paydown		12,504	12,504	12,553	12,552	0	(48)	0	(48)	0	12,504	0	0	0	91	10/01/2051	1.A
3140Q8-WW-1	FNMA Pool CA1560 MBS 4.500% 04/01/48		.06/01/2022	Paydown		45,818	45,818	48,059	47,965	0	(2, 147)	0	(2, 147)	0	45,818	0	0	0		04/01/2048	1.A
31400L-YS-9	FNMA Pool CB1620 MBS 2.000% 09/01/51		.06/01/2022	Paydown		15,254	15,254	15,302	15,302	0	(47)	0	(47)	0	15,254	0	0	0	136	09/01/2051	. 1.A
3140QM-KC-7	FNMA Pool CB2090 MBS 2.500% 11/01/51		.06/01/2022	Paydown		12,434	12,434 7,162	12,764	12,761	0	(326)	0	(326)	0	12,434 7.162	0	0	0	120 64	11/01/2051	1.A
3140QN-B6-8 3140X4-F5-0	FNMA Pool CB2760 MBS 3.500% 02/01/52 FNMA Pool FM1087 MBS 3.500% 06/01/47		.06/01/2022 .06/01/2022	Paydown		7, 162 19, 413	19,413	7,430 L	0 21,377		(269)		(269)						283	02/01/2052 06/01/2047	1.A
3140X4-YS-9	FNMA Pool FM1620 MBS 4.000% 09/01/46		.06/01/2022	Paydown		19,413	19,413	20,627	20,604		(1,357)	n	(1,357)	 0	19,247	0	0	0	300	00/01/2047	1 A
3140X6-RR-4	FNMA Pool FM3195 MBS 3.500% 11/01/45		06/01/2022	Pavdown	-	18.911	18,911	20,941	20,881	0	(1,970)	0	(1,970)	0	18.911	0	0	0	272	11/01/2045	1.A
3140X7-BJ-7	FNMA Pool FM3640 MBS 4.000% 12/01/47		06/01/2022	Paydown		27,586	27,586	29,987	29,956	0	(2,370)	0	(2,370)	0	27,586	0	0	0	444	12/01/2047	1.A
3140X7-P9-4	FNMA Pool FM4047 MBS 3.500% 09/01/46		.06/01/2022	Paydown		30,357	30,357			0	(3,068)	0	(3,068)	٥	30,357	0	0	0	440	09/01/2046	1.A
3140X8-P3-5	FNMA Pool FM4941 MBS 3.000% 02/01/47		.06/01/2022	Paydown		12,359	12,359	13, 186	13, 172	0	(812)	0	(812)	0	12,359	0	0	0	151	02/01/2047	1.A
3140XG-BP-3	FNMA Pool FS094 MBS 4.000% 03/01/52		.06/01/2022	Paydown		56,781	56,781	58,130	0	0	(1,349)	0	(1,349)	0	56,781	0	0	0	364	03/01/2052	. 1.A
3140XG-JV-2 31410L-C5-9	FNMA Pool FS1175 MBS 3.500% 03/01/52 FNMA Pool 890292 MBS 4.500% 01/01/41		.06/01/2022 .06/01/2022	Paydown		42,972 5,257	42,972	43,583 L	0 5,658		(611)	0	(611)		42,972 5,257	0			259 97	03/01/2052 01/01/2041	- I.A
31410L-US-9	FNMA Pool 890292 MBS		.06/01/2022	Paydown		21, 101	21, 101	22,205	22,188		(401)	0 n	(401)						97	01/01/2041	1.A
31416W-T3-6	FNMA Pool AB1469 MBS 4.500% 09/01/40		.06/01/2022	Paydown		8.567	8.567	9.353	9.309	0	(742)	0	(742)	0	8.567	0	0	0	156	09/01/2040	1.A
	FNMA Pool AB1656 MBS 4.000% 10/01/40		06/01/2022	Paydown		5,738	5,738	6,092	6,069	0	(331)	0	(331)	0	5,738	0	0	0	107	. 10/01/2040	1.A
31417A-P6-0	FNMA Pool AB4044 MBS 3.500% 12/01/41		06/01/2022	Paydown		40,612	40,612	42,288	42,210	0	(1,598)	0	(1,598)	0	40,612	0	0	0	599	12/01/2041 _	1.A
31417B-HL-4	FNMA Pool AB4734 MBS 3.000% 03/01/27		.06/01/2022	Paydown	-	32,923	32,923	34,425	33,684	0	(761)	0	(761)	0	32,923	0	0	0	433	03/01/2027	. 1.A
31418E-BT-6	FNMA Pool MA4549 MBS 3.000% 02/01/52		.06/01/2022	Paydown		11, 165	11, 165	11,510	0	0	(345)	0	(345)	0	11, 165	0	0	0	112	02/01/2052	. 1.A
31418P-S7-1 31419A-U8-8	FNMA Pool AD2341 MBS		.06/01/2022 .06/01/2022	Paydown		3,358 20,719	3,358 20,719	3,594 22,053	3,575 21,965	0	(217)		(217)	0	3,358 20,719				60 369	03/01/2040 11/01/2040	1.A
	FNMA Pool AE0606 MBS		.06/01/2022	Paydown Paydown		5.598	5.598	5.650			(1,246)		(1,246)		5.598				75	08/01/2025	1 A
	FNMA Pool AE2759 MBS 3.500% 08/01/26		.06/01/2022	Paydown		1,880	1,880	1,929	1,903	0	(22)	0	(22)	0	1,880	0	0	0	27	08/01/2026	
	MICHIGAN ST FIN Rev Bond Cont Call 5.000%		,, LVLL			1,000			,,,,,,,,,,,,,,,,,,,,,,,,,,,,,,,,,,		(22)		(22)		,,,,,,,,,,,,,,,,,,,,,,,,,,,,,,,,,,,,,,,						
59447P-7Q-8	12/01/30		.06/01/2022	Call 100.0000		240,000	240,000	268,615	241,812	0	(1,812)	0	(1,812)	0	240,000	0	0	0	6,000	12/01/2030 _	1.D FE
	VIRGINIA ST CMWL Rev Bond Non Call 5.000%																				
927793-C8-0	05/15/22		.05/15/2022	Maturity		195,000	195,000	221,302	197,281	0	(2,281)	0	(2,281)	0	195,000	0	0	0	4,875	05/15/2022	1.B FE
090999999	99. Subtotal - Bonds - U.S. Special Re	venues	3			2,344,810	2,344,810	2,510,157	2,332,992	0	(108,826)	0	(108,826)	0	2,344,810	0	0	0	37,605	XXX	XXX
	Ally Auto Receiv ALLYA 2019-3 A3 ABS 1.930%			L .																	I
02007R-AC-3	05/15/24		.06/15/2022	Paydown		97,424	97,424	97,421	97,422	0	3	0	3	0	97 , 424	0	0	0	<i>7</i> 76	05/15/2024	1.A FE
001010 40 7	BENCHMARK MORTGA BMARK 2018-B2 A2 CMBS	1 1.	00 /04 /0000	Dd		170 100	170 100	104 504	100 774	_	(4.644)		(1.011)	_	170 100	_			0.004	00/15/0051	1 1 50
08161C-AB-7	3.662% 02/15/51 BMW Vehicle Owne BMWOT 2020-A A3 ABS 0.480%		.06/01/2022	Paydown	-	179, 160	179, 160	184,534	180,774	0	(1,614)	l0	(1,614)	0	179, 160	l0	l	l	3,281	02/15/2051	1.A FM
09661R-AD-3	10/25/24	I I,	06/25/2022	Pavdown		22,213	22,213	22,211	22,212	n	1	n	1	n	22.213	n	n	n	44	10/25/2024	1.A FE
0000 III ND-0	CD COMMERCIAL MO CD 2017-CD4 A2 CMBS 3.030%			,						0	·'	Ī	ļ'				1				
12515D-AN-4	05/10/50	L	.06/01/2022	Paydown		100,327	100,327	103,336	100,433	0	(107)	0	(107)	٥	100,327	0	0		1,013	05/10/2050	1.A FM
	CFCRE Commercial CFCRE 2016-C4 AHR CMBS			,							,										
12531Y-AP-3	3. 121% 05/10/58	1 1	06/01/2022	Pavdown		3.791	3,791	3,675	3.753	0	38	0	38	0	3.791	0	0	0	50	05/10/2058	1.A FM

SCHEDULE D - PART 4

					Show All Lo	ng-Term Bo	nds and Stoc	k Sold, Red	eemed or ()therwise l	Disposed (of During ti	ne Current	Quarter							
1	2	3	4	5	6	7	8	9 10 Change In Book/Adjusted Carrying Value					lue	16	17	18	19	20	21	22	
										11	12	13	14	15							NAIC
																					Desig-
																					nation,
																					NAIC
													Total	Total							Desig-
												Current	Change in	Foreign					Bond		nation
												Year's	Book/	Exchange	Book/				Interest/		Modifier
									Prior Year		Current	Other Than		Change in	Adjusted	Foreign			Stock	Stated	and
									Book/	Unrealized	Year's	Temporary	,	Book	Carrying	Exchange	Realized		Dividends	Con-	SVO
CUSIP					Number of				Adjusted	Valuation	(Amor-	Impairment		/Adjusted	Value at	Gain	Gain	Total Gain	Received	tractual	
Ident-		For-	Disposal	Name	Shares of	Consid-		Actual	Carrying	Increase/	tization)/	Recog-	(11 + 12 -	Carrying	Disposal	(Loss) on		(Loss) on	During	Maturity	
ification	Description	eign		of Purchaser	Stock	eration	Par Value	Cost	Value	(Decrease)	Accretion	nized	13)	Value	Date	Disposal	Disposal	Disposal	Year	Date	Symbol
moduon	COMM MORTGAGE TR COMM 2015-CR23 A2 CMBS	Oigii	Buto	or r drondoor	Otook	oration	1 di Valdo	0001	valuo	(Decrease)	71001011011	HIZCG	10)	Value	Buto	Diopodai	Біоросаі	Вюроса	rour	Date	Cymbol
12593A-AX-3	2.852% 05/10/48		06/01/2022	Paydown		310	310	319	311	0	(1)	0	(1)	0	310	0	0	0	6	05/10/2048	1.A FM
	CITIGROUP COMMER CGCMT 2016-GC37 AAB CMBS																1				
17290X-AU-4	3.098% 04/10/49	.	06/01/2022	Paydown		39,967	39,967	41,164	40,267	0	(300)	0	(300)	0	39,967	0	0	0	516	04/10/2049	1.A FM
000440 44 0	DT Auto Owner Tr DTAOT 2021-1A A ABS Prv Plc		00 /45 /0000	Davidania		00.400	20, 402	00 470	00.470	_	_		_	_	00 400	_		_		04/45/0005	1 4 55
∠3344G-AA-9	0.350% 01/15/25 Dell Equipment F DEFT 2019-2 A3 ABS Prv Plc		06/15/2022	Paydown		36,480	36,480	36,478	36,479	l	1	l		0	36,480	0	0	l0	53	01/15/2025	1.A FE
24703K-AC-9	1.910% 10/22/24		06/22/2022	Paydown		55,229	55,229	55,227	55,227	n	2	0	2	0	55, 229	0	0	n	431	10/22/2024	1.A FE
	JPMBB COMMERCIAL JPMBB 2015-C32 A2 CMBS				-																
46590J-AT-4	2.816% 11/15/48		06/01/2022	Paydown		131,438	131,438	135,380	134,439	0	(3,001)	0	(3,001)	0	131,438	0	0	0	2,645	11/15/2048	1.A FM
	JPMDB COMMERCIAL JPMDB 2017-C5 A4 CMBS									_		_		_		_	_				
46590T-AD-7	3.414% 03/15/50		04/01/2022	Paydown		2,612	2,612	2,638	2,619	0	(8)	0	(8)	0	2,612	0	0	0	78	03/15/2050	1.A FM
46630N_AP_6	JPMBB COMMERCIAL JPMBB 2013-C12 A4 CMBS 3.363% 07/15/45		06/01/2022	Pavdown		68,028	68,028	68,708	68,022	0	6	0	6	0	68,028	0	0		969	_07/15/2045	1 A EM
	JP MORGAN CHASE JPMCC 2014-C20 A4A1 CMBS		90/01/2022	. i ayuumi																917 10/2040	1.0 1
46642C-BH-2	3.538% 07/15/47		06/01/2022	Paydown		82, 123				0	(1,276)	0	(1,276)	0	82,123	0	0	0	1,448	07/15/2047	1.A FM
	MBALT 2021-A A4 MBALT 2021-A A3 ABS 0.250%			,																	
58770G-AC-4			06/15/2022	Paydown		18,829	18,829	18,827	18,828	0	1	0	1	0	18,829	0	0	0	23	01/16/2024	1.A FE
61744Y-AH-1	MORGAN STANLEY Corp Note Non Call 2.750%		05 /40 /0000	Made and desir		ECE 000	ECE 000	ECO 040	EC4 004		00		96	0	ECE 000				7 700	05/10/0000	10.55
b 1/44Y-AH-1	PUBLIC SERV COLO Corp Note Call MW 10BP		05/19/2022	Maturity		565,000	565,000	563,819	564,904		96		96		565,000				7 , 769	05/19/2022	I.G FE
744448-CF-6	2.250% 09/15/22		06/15/2022	Call 100.0000		390,000	390,000	389,618	389,970	0	19	0	19	0	389,989	0	11	11	6,581	09/15/2022	1.F FE
	Tesla Auto Lease TESLA 2020-A A3 ABS Prv Pic					,	,												, ,		
88167H-AC-0	0.680% 12/20/23		06/20/2022	Paydown		10,084	10,084	10,082	10,083	٥	1	0	1	٥	10,084	0	0	0	31	12/20/2023	1.A FE
000000 15 4	WF-RBS COMMERCIA WFRBS 2013-C14 ASB CMBS		00 (04 (0000			00.440	20 440	24 242	00 504		(00)		(00)		20 440				201	00 (45 (00 40	
92890P-AF-1	2.977% 06/15/46		06/01/2022	Paydown		23,442	23,442	24,342	23,524		(82)	0	(82)	0	23,442	0	0	0	291	06/15/2046	1.A FM
95000P-AF-1	3.615% 12/15/49		06/01/2022	Paydown		39,013	39,013	40, 183	39,363	0	(350)	0	(350)	0	39,013	0	0	0	632	12/15/2049	1.A FM
	VOYA CLO LTD VOYA 2015-1A A1R CLO Prv Plc										,		(000)		20,010					1112/ 10/ 20 10	
92914N-AJ-0	1.944% 01/18/29	D	04/18/2022	Paydown		17,275	17,275	17,275	17,275	0	0	0	0	0	17,275	0	0	0	94	01/18/2029	1.A FE
110999999	99. Subtotal - Bonds - Industrial and M	/liscell	laneous (Un	affiliated)		1,882,745	1,882,745	1,901,761	1,889,304	0	(6,571)	0	(6,571)	0	1,882,734	0	11	11	26,731	XXX	XXX
250999999	97. Total - Bonds - Part 4					4,339,869	4,339,869	4,529,181	4,286,846	0	(120,240)	0	(120,240)	0	4,339,858	0	11	11	65,665	XXX	XXX
250999999	98. Total - Bonds - Part 5					XXX	XXX	XXX	XXX	XXX	XXX	XXX	XXX	XXX	XXX	XXX	XXX	XXX	XXX	XXX	XXX
250999999	99. Total - Bonds					4.339.869	4,339,869	4,529,181	4.286.846	0	(120,240)	0	(120,240)	0	4.339.858	0	11	11	65,665	XXX	XXX
	97. Total - Preferred Stocks - Part 4					0	XXX	0	0	0	0	0	0	0	0	0	0	0		XXX	XXX
	98. Total - Preferred Stocks - Part 5					XXX	XXX	XXX	XXX	XXX	XXX	XXX	XXX	XXX	XXX	XXX	XXX	XXX	XXX	XXX	XXX
	99. Total - Preferred Stocks					0	XXX	0	0	0	n	0	0		0	0	0	0	0	XXX	XXX
	97. Total - Common Stocks - Part 4					0	XXX	0	0	0	0	0	0	0	0	0	0	0	·	XXX	XXX
	98. Total - Common Stocks - Part 5					XXX	XXX	XXX	XXX	XXX	XXX	XXX	XXX	XXX	XXX	XXX	XXX	XXX	XXX	XXX	XXX
	99. Total - Common Stocks					^~~	XXX	0		0	0	7///	0		0	^///	^///	0	0	XXX	XXX
	99. Total - Common Stocks 99. Total - Preferred and Common Sto	aaka				U	XXX	0	0	0	0	0			0	0	1 0	0		XXX	XXX
600999999		JUKS				4 000 000	XXX	•	4 000 010		, ,	0	(400,040)	-		0	0		0	XXX	XXX
00099999	aa - Tolais					4,339,869	۸۸۸	4,529,181	4,286,846	0	(120,240)	0	(120,240)	0	4,339,858	0	11	11	65,665	٨٨٨	\XX

Schedule DB - Part A - Section 1 - Options, Caps, Floors, Collars, Swaps and Forwards Open NONE

Schedule DB - Part B - Section 1 - Futures Contracts Open NONE

Schedule DB - Part B - Section 1B - Brokers with whom cash deposits have been made **NONE**

Schedule DB - Part D - Section 1 - Counterparty Exposure for Derivative Instruments Open NONE

Schedule DB - Part D-Section 2 - Collateral for Derivative Instruments Open - Pledged By **NONE**

Schedule DB - Part D-Section 2 - Collateral for Derivative Instruments Open - Pledged To NONE

Schedule DB - Part E - Derivatives Hedging Variable Annuity Guarantees

NONE

Schedule DL - Part 1 - Reinvested Collateral Assets Owned NONE

Schedule DL - Part 2 - Reinvested Collateral Assets Owned NONE

SCHEDULE E - PART 1 - CASH

	2							
1		3	4	4 5 Book Balance at End of Each Mor During Current Quarter				9
			Amount of	Amount of	6	7	8	1
			Interest Received	Interest Accrued				
		Rate of	During Current	at Current				
Depository	Code	Interest	Quarter	Statement Date	First Month	Second Month	Third Month	*
Bank of America Charlotte, NC		0.000	0	0	(199,514)	(776,677)	(311,481)	XXX
JPMorgan Chase New York, NY		0.000	0	0	9,853	9,873	9,873	.xxx.
Bank of New York Mellon New York, NY		0.000	0	0	1,216	1,118	838	.XXX
0199998. Deposits in 0 depositories that do not						-		
exceed the allowable limit in any one depository (See								
instructions) - Open Depositories	XXX	XXX	0	0	0	0	0	XXX
0199999. Totals - Open Depositories	XXX	XXX	0	0	(188,445)	(765,686)	(300,770)	XXX
0299998. Deposits in 0 depositories that do not								
exceed the allowable limit in any one depository (See			_	_	_	_	_	
instructions) - Suspended Depositories	XXX	XXX	0	0	0	0	0	XXX
0299999. Totals - Suspended Depositories	XXX	XXX	0	0	0	0	0	XXX
0399999. Total Cash on Deposit	XXX	XXX	0	0	(188,445)	(765,686)	(300,770)	XXX
0499999. Cash in Company's Office	XXX	XXX	XXX	XXX	0	0	0	XXX
								1
								1
								1
								1
								*
								†
0599999. Total - Cash	XXX	XXX	0	0	(188,445)	(765,686)	(300,770)	XXX

SCHEDULE E - PART 2 - CASH EQUIVALENTS

Show Investments	0,4,5004	$L^{n}d$ of	Currant	Ougher	
Show investments	CWHEO	F1101 ()1	Cameni	Chanei	

1 2 3	4	5	6	7 Book/Adjusted	8 Amount of Interest	9 Amount Received
CUSIP Description Code	Date Acquired	Rate of Interest	Maturity Date	Carrying Value	Due and Accrued	During Year
0109999999. Total - U.S. Government Bonds				0	0	0
0309999999. Total - All Other Government Bonds				0	0	0
0509999999. Total - U.S. States, Territories and Possessions Bonds				0	0	0
0709999999. Total - U.S. Political Subdivisions Bonds				0	0	0
0909999999. Total - U.S. Special Revenues Bonds				0	0	0
1109999999. Total - Industrial and Miscellaneous (Unaffiliated) Bonds				0	0	0
1309999999. Total - Hybrid Securities				0	0	0
1509999999. Total - Parent, Subsidiaries and Affiliates Bonds				0	0	0
190999999. Subtotal - Unaffiliated Bank Loans				0	0	0
2419999999. Total - Issuer Obligations				0	0	0
2429999999. Total - Residential Mortgage-Backed Securities				0	0	0
2439999999. Total - Commercial Mortgage-Backed Securities				0	0	0
2449999999. Total - Other Loan-Backed and Structured Securities				0	0	0
2459999999. Total - SVO Identified Funds				0	0	0
2469999999. Total - Affiliated Bank Loans				0	0	0
2479999999. Total - Unaffiliated Bank Loans				0	0	0
2509999999. Total Bonds				0	0	0
25160K-20-7 DEUTSCHE GOV MMKT Gov Series Ins Shares	01/07/2022	0.000		1	0	0
31607A-70-3 Fidelity FIDELITY GOVT MMKT FRGXX	06/01/2022	0.000		14,221	0	
31846V-56-7 First Ámerican Government Obligations Fund Z	06/01/2022 06/27/2022	0.000		121,672 11.339.328		180
8309999999. Subtotal - All Other Money Market Mutual Funds				11,475,222		14,051
UtC Liquidity Pool Pro Rata Share Portion.	06/30/2022	0.000		68, 187, 822	0	14,051
8409999999. Subtotal - Qualified Cash Pools Under SSAP No. 2R	307 007 2022			68. 187. 822	0	100,101
Constitution of the Consti				30, 107, 322		100,101
			-			
			-			
8609999999 - Total Cash Equivalents				79,663,044	0	114, 152